SOONER FOOTBALL GAME NOTES



Kenny Mossman, Sr. Associate AD for Communications 180 W. Brooks Suite 2525, Norman, OK 73019 O: (405) 325-8231 | C: (405) 249-5891 | F: (405) 325-7623 kmossman@ou.edu | www.SoonerSports.com

2006 OU SCHEDULE

| 09.02 | UAB | TBS | W, 24-17 | |
|---|-------------------|-----|------------|--|
| 09.09 | WASHINGTON | ABC | W, 37-20 | |
| 09.16 | at Oregon | ABC | L, 34-33 | |
| 09.23 | MIDDLE TENN. | PPV | W, 59-0 | |
| 10.07 | Texas (at Dallas) | ABC | L, 28-10 | |
| 10.14 | IOWA STATE | FSN | 11:30 a.m. | |
| 10.21 | COLORADO | FSN | 6 p.m. | |
| 10.28 | at Missouri | tba | tba | |
| 11.04 | at Texas A&M | tba | tba | |
| 11.11 | TEXAS TECH | tba | tba | |
| 11.18 | at Baylor | tba | tba | |
| 11.25 | at Oklahoma State | FSN | 1:30 p.m. | |
| All starting times are for site of game | | | | |

OKLAHOMA COACHES

| Bob Stoops (f) | Head Coach |
|-----------------------------|------------------|
| Brent Venables (f) | Assoc. HC/DC/LB |
| Kevin Wilson (p) | OC/TE/FB |
| Bobby Jack Wright (p) | Asst HC/Co-DC/DB |
| Kevin Sumlin (p) | Co-OC/WR |
| Cale Gundy (f) | RC/RB |
| Josh Heupel (f) | QB |
| James Patton (f) | OL |
| Jackie Shipp (f) | DL |
| Chris Wilson (p) | DE |
| Game location: f - field, p | - press box |

TELEVISION/FSN

Joel Meyers, play-by-play Dave Lapham, anaylst Jim Knox, sideline



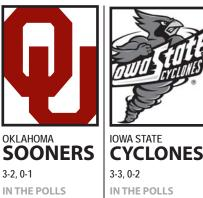
RADIO/SOONERNETWORK

Bob Barry, Sr., play-by-play Merv Johnson, analyst Mark Rodgers, sideline Michael Dean, producer Sirius Satellite Radio, channel 123

DID YOU KNOW

OU has won all seven of its Big 12 home openers under Bob Stoops. Three of those seven triumphs came over teams from the Big 12 North.

Sooners Host Big 12 Home Opener; **Iowa State Makes First Visit Since 2002**



22 USA Today/Coaches NR USA Today/Coaches 23 Associated Press NR Associated Press

LEADERS Rushing: S. Hicks 84/384/2 Passing: P. Thompson Passing: B. Meyer 112-188-5/1,448/8 Receiving: J. Iglesias Receiving: A. Flynn 26/324/0 Tackles: R. Alexander Tackles: A. Bowen 86 TT/2 TFL/1 INT



SETTING THE SCENE

Date: Saturday, Oct. 14, 2006 Location: Norman, Okla Kickoff: 11:30 a.m., CDT Stadium: Gaylord Family - Oklahoma Memorial Stadium Capacity: 82,112 Pre-Game: Pride of Oklahoma Marching Band Halftime: Men's Golf Big 12 title recognition Game Sponsor: Oklahoma Highway Safety

PLAYER TO WATCH

WR Juaquin Iglesias has emerged as a great complement to fellow receiver Malcolm Kelly. Iglesias tops the team with 21 receptions (four or more in four straight games), while Kelly leads the team in receiving yards with 410. Both Iglesias and Kelly are sophomores.

THE GAME

LEADERS

142/752/8

21/257/1

76-125-5/1,139/8

41 TT/5.5 TFL/1 Sack

Rushing: A. Peterson

Oklahoma plays its first Big 12 Conference home game of the season when it hosts lowa State. Both teams are coming off setbacks. The Sooners dropped a 28-10 decision to Texas at Dallas last Saturday, while Iowa State lost at Nebraska, 28-14.

THE SERIES

Oklahoma leads its series with Iowa State, 65-5-2, including a 33-3-1 mark in Norman. The Sooners have reeled off nine straight wins over the Cyclones, eight straight at home. The two teams played to a 7-7 tie on Owen Field in 1981. Iowa State's last win in Norman came in 1990.

THE COACHES

Oklahoma: Bob Stoops (Iowa '83) is 78-18 in his eighth season with the Sooners. He is 4-3 in bowls, 3-2 in January Bowls, 2-2 in BCS games, 49-11 vs. the Big 12, 27-8 vs. the Big 12 South, 22-3 vs. the Big 12 North, 3-1 in the Big 12 title game, 29-7 vs. non-conference opponents, 44-2 at home, 21-9 on the road, 13-7 on neutral fields and 22-9 vs. ranked opponents. He is 3-0 vs. Iowa State. Texas: Dan McCarney (Iowa '75) is 55-80 in his 12th season at Iowa State. He is 0-5 vs. OU.

THE PROGRAM

■ Oklahoma's all-time record is 760-291-53. ■ The Sooners own seven national championships (1950, 1955, 1956, 1974, 1975, 1985, 2000). ■ OU has 39 bowl appearances (No. 7 nationally) with 24 victories (No. 3 nationally). ■ Oklahoma has won 39 conference titles. ■ Since WWI, Oklahoma is the most successful college football program with 515 victories. ■ Some 141 All-Americans and four Heisman Trophy winners have come from the Oklahoma program.

OU MEDIA RELATIONS STAFF

| Kenny Mossm | an* Sr. Assoc. Athletics Dir. | | | |
|------------------------------|--------------------------------|--|--|--|
| E-mail | kmossman@ou.edu | | | |
| Mike Houck | Assoc. Media Relations Dir. | | | |
| E-mail | mhouck@ou.edu | | | |
| Chris Freet* | Assoc. Media Relations Dir. | | | |
| E-mail | cfreet@ou.edu | | | |
| Craig Moran | Asst. Media Relations Dir. | | | |
| E-mail | cmoran@ou.edu | | | |
| Jessica Summe | ers Asst. Media Relations Dir. | | | |
| E-mail | jlsummers@ou.edu | | | |
| Jared Thompso | on Asst. Media Relations Dir. | | | |
| E-mail | jaredthompson@ou.edu | | | |
| Debbie Copp | Publications Coordinator | | | |
| E-mail | dcopp@ou.edu | | | |
| * denotes mai | n football contacts | | | |
| Office Phone | 405.325.8231 | | | |
| Office FAX | 405.325.7623 | | | |
| Mailing Address | | | | |
| OU Athletics Media Relations | | | | |
| McCasland Center - OMS 2525 | | | | |
| 180 W. Brooks | | | | |
| Norman, OK 73019 | | | | |
| | | | | |

BIG 12 TELECONFERENCE

This call is available to media only each Monday. To receive the parameters, contact Big 12 Conference office at 214.742.1212. Here is the order of participants ...

10:00 -- Mark Mangino, Kansas

- 10:10 -- Bob Stoops, Oklahoma
- 10:20 -- Mike Gundy, Oklahoma State
- 10:30 -- Ron Prince, Kansas State
- 10:40 -- Gary Pinkel, Missouri
- 10:50 -- Mike Leach, Texas Tech
- 11:00 -- Guy Morriss, Baylor
- 11:10 -- Dan McCarney, Iowa State
- 11:20 -- Mack Brown, Texas
- 11:30 -- Dennis Franchione, Texas A&M
- 11:40 -- Dan Hawkins, Colorado
- 11:50 -- Bill Callahan, Nebraska
- Noon -- Selected Student-Athletes

BIG 12 SATELLITE FEED

In cooperation with Fox Sports, the Big 12 provides a weekly highlights uplink each Tuesday from Aug. 29-Dec. 12 from 3:30-4:30 p.m CT. Coordinates are: Galaxy 3C, Transponder 21 (C Band), Frequency 4120 mhz (vertical).



GAME WEEK AVAILABILITY

| Monday* | Tuesday*^# | Wednesday | Thursday | Friday |
|-----------------------|-------------------------|----------------------|-----------------|------------------|
| Bob Stoops on Big 12 | Media luncheon | Coaches only avail- | No availability | No availability. |
| Conference Call | (11:30 a.m.), East Side | able for | | |
| (10:10 a.m.) | Stadium Club. | post-practice | | |
| Offesnive Players and | Defensive Players | interviews | | |
| coaches available | and coaches available | (approx. 6:30 p.m.). | | |
| for post-practice | for post-practice | | | |
| interviews | interviews (approx. | | | |
| (approx 6:15 p.m.). | 6:15 p.m.). | | | |
| | | | | |
| | | | | |

* Some players have evening classes and are not available. ^Coach Stoops' radio show is Tuesday evenings and he generally has little if any post-practice availability at that time. # Players and coaches who appear at the media luncheon on not available after the Tuesday practice.

WEEKLY MEDIA LUNCHEON

Each Tuesday during the season OU hosts a media luncheon inside the Kerr McGee Stadium Club (east side) at Gaylord Family - Oklahoma Memorial Stadium. The luncheon begins at 11:15 a.m., with comments from the head coach of OU's opponent that week (by speaker phone if the coach is available). Lunch is served at 11:30 a.m., and OU head coach Bob Stoops steps to the podium at 12 p.m. A limited number of Sooner players are on hand for interviews.

CREDENTIALS

Requests for credentials are taken online. To receive the link to the web site, e-mail Kenny Mossman at kmossman@ou.edu. Requests must be submitted by a sports director/editor at least eight days prior to the contest. Media attending games will have passes scanned and must show government issued photo identification upon entering the stadium. If the name on the credential and the photo ID do not match, the credential will be voided.

FOR MEDIA ONLY

The University of Oklahoma Athletics Media Relations office operates a media-only website to assist in covering Sooner sports. The site is valuable for reporters, but also to desk personnel needing stock photographs or similar support. For information on accessing the site, contact Kenny Mossman.

PRACTICE

All practice sessions are closed to media and public unless otherwise posted. On days when post-practice interviews are conducted, media should gather outside the practice site 10-15 minutes before the workout is complete. Requests for interviews will be recorded at that time and members of the athletics media relations staff will escort media into the practice facility at the appropriate time.

INTERVIEWS

All interview requests should be submitted to the OU Athletic Media Relations Office ... ■ Head Coach Bob Stoops will do general interviews following practice on Monday. All other requests must be submitted to Kenny Mossman.

■ Assistant Coaches: The coaches are available after the Monday-Wednesday practices (coordinators who appear at the Tuesday luncheon are not available that day).

Players: All interviews with players will take place at the media luncheon or after practice on Monday (offense) and Tuesday (defense). Media should request players at least 24 hours in advance. Those who attend the media luncheon are not available after Tuesday's practice.
 Post-Game: The OU locker room is closed at all times. Head coach Bob Stoops and several Sooners players will be brought to designated areas. After home games, the interview area is the Switzer Center's Red Room, located under the south end zone grandstand.

MEDIA INFORMATION - 2

GENERAL NOTES - 3

TEAM COMPARISON

| | OU | ISU | |
|-----------------------------|----------|--------|--|
| Points Scored | 32.6 | 22.3 | |
| Points Allowed | 19.8 | 28.7 | |
| First Downs | 17.8 | 20.3 | |
| Rushing Yards | 169.0 | 103.7 | |
| Rushing Defense | 128.6 | 145.8 | |
| Passing Yards | 230.8 | 246.0 | |
| Passing Defense | 174.6 | 232.3 | |
| Total Offense | 399.8 | 349.7 | |
| Total Defense | 303.2 | 378.2 | |
| Int. thrown/Opp Int. Thrown | n 5/4 | 5/4 | |
| Sacks by/Allowed | 6/6 | 11/15 | |
| Kickoff Return Avg. | 24.3 | 17.3 | |
| Punt Return Avg. | 13.6 | 18.0 | |
| Fum. Lost/Gained | 9/7 | 3/3 | |
| Penalties | 6.6/45.8 | 5/38.8 | |
| | | | |

OU HONORS GAUTT



This season, Oklahoma honors the late Prentice Gautt. It was 50 years ago this season (1956) that Gautt became the first black football player at OU. Gautt, an Academic All-American during his playing days, went on to a successful career as a college administrator. He wore No. 38 on his jersey at Oklahoma. That number was not issued for this season. The Sooners are wearing a No. 38 decal (pictured below) on their helmets.



ABOUT IOWA STATE

Iowa State will be playing its fourth ranked foe in the last five weeks when it visits Norman.
 The Cyclones jumped out to a 2-0 start with home wins over Toledo (45-43, 3OT) and UNLV (16-10), then dropped games at Iowa (27-17) and Texas (37-14). ISU rebounded with a home victory over I-AA Northern Iowa (28-27) before losing at home to Nebraska last Saturday (28-14).

■ The Iowa State offense is led by quarterback Bret Meyer, who has thrown for 1,448 yards and rushed for 178. He has 24 or more completions to three different receivers, but six of his eight touchdown tosses have gone to WR Todd Blythe. Protecting Meyer has been a bit of an issue as he has been sacked 15 times.

■ PR Ryan Baum is one of the most potent return specialists in the league. He has 11 returns for an average of 18.0 yards per return. He took one back for a touchdown.

■ The Cyclones have attempted only four field goals. That ranks No. 10 in the Big 12.

■ DL Brent Curvey ranks No. 5 in the Big 12 with 4.5 sacks.

TIES WITH THIS WEEK'S OPPONENT

■ Iowa State head coach was on the Iowa staff when Bob Stoops played for the Hawkeyes. Stoops was on the Iowa team from 1979-82 and then served as a graduate and then volunteer assistant from 1993-87. McCarney was at Iowa from 1977-89.

TRENDS

■ In the three games leading up to last Saturday's game against Texas, OU had been a +6 in turnovers. The Sooners were -5 against Texas.

■ In two games since allowing 501 total yards at Oregon, Oklahoma has surrendered a total of just 327 yards in games against Middle Tennessee and Texas. That's an average of just 163.5 yards per game.

OU opponents have only one first down by penalty.

■ After finishing the opener with a deficit of 10:28 in time of possession, the Sooners now have an advantage of 4:17 and have had a TOP advantage in four straight games.

■ Over the last two games, Oklahoma has converted 12-of-25 third downs (48%). In that same span, the Sooner opponents have converted just 4-of-21.

■ One-third of the penalties called against Oklahoma were called in last Saturday's game against Texas. OU was flagged 11 times and has now been whistled 33 times this season. The average per game was just 5.5 per game before that contest in Dallas.

STREAKING AGAINST THE NORTH

Oklahoma has swept its three regular season games against Big 12 North Division teams in four consecutive seasons. The regular season streak against the North stands at 12 games while the overall streak, including the Big 12 title game stands at six.

Under Bob Stoops, OU is 22-3 against the North.

■ Stoops' home mark against the North stands at 11-0. Oklahoma scored more than 30 points in 10 of those games and won 10 by double digits.

HOME FIELD HONCHOS

Oklahoma is 44-2 at Gaylord Family - Oklahoma Memorial Stadium under Bob Stoops and has won its last eight in a row and 27 of its last 28 in the venue. The two longest home field winning streaks under Stoops were 19 and 17 games.

TRUE FROSH SEEING TIME

Last season, Oklahoma ranked No. 7 nationally by playing 12 true freshmen. Through four games this season, seven true freshman have made it to the field. Those seven are C Chase Beeler (the only one with a start, Middle Tennessee), OT Corey Brandon, WR Brandon Caleb, DB Quinton Carter, TE Jermaine Gresham, WR Adron Tennell and OT Trent Williams. Twenty-one of the 51 players (41%) who saw action against Texas have at least two years of eligibility remaining.

GENERAL NOTES - 4

WATCH FOR THESE GUYS

| Sooners on awards watch lists thus far | | | |
|--|----------------------------|--|--|
| Bednarik Award | Rufus Alexander | | |
| Butkus Award | Rufus Alexander | | |
| Hendricks Award | C.J. Ah You, Larry Birdine | | |
| Lott Award | Rufus Alexander | | |
| Lombardi Award | Rufus Alexander | | |
| Maxwell Award | Adrian Peterson | | |
| Nagurski Award | Rufus Alexander | | |
| Thorpe Award | Reggie Smith | | |
| Walker Award | Adrian Peterson | | |
| | | | |

NUMBER CHANGES

Several Oklahoma players have changed jersey numbers since the media guide was issued. Here is the list of changes ...

| | New | Old | _ |
|------------------|-----|-----|---|
| Chris Brown | 29 | 24 | |
| Alan Davis | 32 | 95 | _ |
| Jermaine Gresham | 18 | 2 | - |
| Joey Halzle | 15 | 11 | |
| Manuel Johnson | 1 | 6 | |
| Mossis Madu | 17 | 13 | _ |
| DeMarco Murray | 7 | 3 | |
| Dane Zaslaw | 45 | 40 | |
| | | | |

ALL-TIME AP POLL LEADERS

A look at the teams that have been ranked the in the ADU Libert.

| most times in the AP's weekly to | ор 25 |
|----------------------------------|-------------------|
| Michigan | 734 |
| Ohio State | 708 |
| Notre Dame | 693 |
| OKLAHOMA* | 633 |
| Nebraska | 628 |
| USC | 628 |
| Texas | 612 |
| Alabama | 606 |
| Tennessee | 538 |
| Penn State | 537 |
| Oklahoma and Natro Dama are tio | for most wooks at |

Oklahoma and Notre Dame are tied for most weeks at No. 1 (95).

ACTIVE OU STREAKS 97 - Games in which OLL scored a touchdown

24,038 - Combined population of the four towns that produced OU's four Heisman winners. 140 - National TV games that showed OU. 121 - Number of games OU scored 50 points. 63 - National award winners produced by OU. 40 - Game in Stoops era won by 20 or more pts. 28 - OU seasons with 10 or more victories. 18 - Number of states represented on OU roster.

THE SOONERS BRIEFLY

Oklahoma was tabbed to win the Big 12's South Division in a preseason polling of league media. Sooner players Adrian Peterson, a running back, and Rufus Alexander, a linebacker, were selected as the league's preseason offensive and defensive players of the year, respectively.

■ This Sooner team has just 11 seniors, the lowest number of Bob Stoops' tenure. The previous low was 12 by the 2001 squad.

■ There are 24 players on this team with previous experience as a starter for OU. That's up from seven over the same time last season.

■ Last season, OU was 8-4 overall and 6-2 in the Big 12 South. The Sooners played the most difficult schedule in NCAA Division I-A as the opponents were a combined 84-38. The 2005 season culminated with OU's win over then-No. 6 Oregon in the Holiday Bowl, 17-14.

OKLAHOMA'S MOST RECENT GAME

Oklahoma dropped a 28-10 decision to Texas at Dallas last Saturday ...

■ Oklahoma turned the ball over five times and committed 11 penalties. Those deficiencies mitigated the fact that the Sooners posted 333 total yards to just 232 for the Longhorns. OU had lost just four fumbles through their first four games, but coughed up three vs. Texas. OU led 10-7 at halftime.

Against a defense that was surrendering less than 37 rushing yards per game, Adrian Peterson carried 25 times for 109 yards.

Paul Thompson threw two interceptions, but they came on OU's last two possessions when the Sooners were attempting to rally in a short time frame. Otherwise, the senior hit on 15-of-27 passes for 209 yards.

The Sooner defense played well for the most part. The unit was spearheaded by DE C.J. Ah You, who had six tackles, his cumulative total over the first four games of the season.

CROWDED HOUSE

With 253,458 in attendance for the first three home games of 2006, Oklahoma has now drawn 3,560,266 for Bob Stoops' 46 home games (started in 1999). All 46 have been sold out. OU has exceeded its listed capacity of 82,112 in 20 consecutive games. Since Stoops became the head coach, Oklahoma has increased the seating capacity of Gaylord Family - Oklahoma Memorial Stadium by 9,347 seats. **OPEN TO CHANGE**

TAKING A DIFFERENT POSITION

During Bob Stoops' tenure 14 players have moved from one position to earn a starting job at another. Perhaps most notable of those was OT Jammal Brown who moved from the defensive line. He went on to win the 2004 Outland Trophy and was a first-round draft pick of the New Orleans Saints. Like Brown, eight of those who have moved went from one side of the ball to the other. This team includes 10 players who have switched positions since arriving at Oklahoma.

| | Began as | Became |
|----------------------|------------|--------------|
| Lewis Baker* | LB | SS |
| Alan Davis | DE | FB |
| Brody Eldridge | DE | TE |
| Lendy Holmes | WR | CB |
| Allen Patrick | DB | RB |
| lan Pleasant | LB | FB |
| Paul Thompson# | QB | WR |
| Brian Simmons | DL | OL |
| D.J. Wolfe | RB | CB |
| Dane Zaslaw | LB | FB |
| * Baker has since re | | R., # Thomp- |
| son has since return | ned to QB. | |

STOOPS' COACHING TREE


There are four head coaches currently on the Division I-A level that were hired from Bob Stoops' Oklahoma staff -- Mike Leach at Texas Tech, Mark Mangino at Kansas, Mike Stoops at Arizona and Chuck Long at San Diego State.

OKLAHOMA TACKLES FULL SLATE OF I-A FOES ... AGAIN

For the seventh straight season OU is playing a schedule comprised entirely of NCAA Division I-A opponents. The Sooners have played exclusive I-A since Bob Stoops' opener in 1999 (49-0 over I-AA Indiana State).

This season, OU is the only program in the Big 12 with a full I-A slate. At present, the Sooners have played the 15th-most difficult schedule in I-A. That rank second in the Big 12 to Texas Tech.

THE SOONER OFFENSE - 5



PETERSON RUSHES TO TOP

| Rushi 1. Billy 2. Joe 3. Ste 4. Que | <i>he ranks on OU's career lists</i> ng Yards y Sims (1975-79) • Washington (1972-75) ve Owens (1967-69) entin Griffin (1999-2002) RIAN PETERSON (2004-) | No. 4,1 4,0 4,0 3,9 3,7 | 18 71 41 38 |
|---|--|---|--|
| Joe Ste Silly De' | Irpose Yards Washington (1972-75) ve Owens (1967-69) y Sims (1975-79) Mond Parker (1996-98) RIAN PETERSON (2004-) | No. 5,88 4,30 4,24 4,12 4,00 | 31 52 49 29 |
| 1. Ste 2. Que | ng Attempts ve Owens (1967-69) entin Griffin (1999-2002) RIAN PETERSON (2004-) | 74 | 4 58 44 99 |
| 1. Ste | ard Games ve Owens (1967-69) RIAN PETERSON (2004-) | | 2 23 21 |
| 1. Billy 2. AD | ard Games y Sims (1975-79) RIAN PETERSON (2004-) Mond Parker (1996-98) | No. | 2 7 5 5 |
| Ste Gree Kej J.C AD | ng Touchdowns ve Owens (1967-69) •g Pruitt (1970-72) uan Jones (2002-05) . Watts (1976-80) RIAN PETERSON (2004-) ve Davis (1973-75) | | 9 57 38 36 35 34 34 |
| | AD'S LONGEST PLAYS | | |

84 vs. Oklahoma State, 2005 (TD) 80 vs. Oklahoma State, 2004 (TD) 71 vs. Oklahoma State, 2005 (TD) 69 vs. UAB, 2006 (TD)* 61 vs. Texas Tech, 2004 59 vs. Texas, 2006# 58 vs. Nebraska, 2005 * Reception, # Kickoff Return

ABOUT THE OFFENSE

Under Stoops, OU has produced its career leader in passing and receiving, while producing the fourth-ranked rusher in school history and the record-holder for single season rushing.

- Oklahoma has scored at least one touchdown in every game dating back to Nov. 7, 1998.
- On Stoops' watch, OU has 29, 200-yard rushing games with 24 over the last five years.
- Also under their current head coach, the Sooners have 97 touchdowns of 25-plus yards and 213 scoring drives that lasted less than two minutes.

PETERSON CHALLENGES MARK

RB Adrian Peterson, the No. 2 rusher in Division I-A, is pursuing OU's career rushing mark. That honor now resides with Billy Sims, who ran for 4,118 yards from 1975-79. Peterson

entered 2006 with 3,033 yards, the best two-year total in school history. He is 333 yards shy of Sims' mark now.

■ The nation's No. 4 rusher (150.4/game) and the only one of the top five that has not played against a I-AA opponent. The five opponents on OU's schedule average No. 43 in rushing defense. That doesn't sound very impressive but the national leader has faced defenses that average No. 88.

Last season, he gained 1,104 yards despite missing all or parts of four games with an ankle

QUARTER FLASH

A look at Peterson's rushing by quarter over his career and this season ...

| | Career | 2006 |
|---------------------|-----------------------|---------------|
| First Quarter | 781 (20.6%) | 159 (21.1%) |
| Second Quarter | 688 (18.2%) | 152 (20.2%) |
| Third Quarter | 1,293 (34.2%) | 209 (27.8%) |
| Fourth Quarter | 1,023 (27.0%) | 232 (30.9%) |
| Peterson has gaine | ed 2,316 (61.1%) a | of his career |
| yards in the second | d half. This seaso | n, he has 403 |
| (62.7%) of his yard | Is after the intermis | ssion. |
| | | |

injury. During that stretch, he got 16 carries for 57 yards. He still finished second in Big 12 rushing and was ahead of every other RB in the league (Missouri QB Brad Smith was the leader).

THOMPSON BACK AT QB

Paul Thompson, who moved to WR last season, did not return to the QB role until Aug. 3, but is off to a good start nevertheless.

■ He has completed 60.8% of his passes with eight touchdowns and five interceptions. His average per completion is 15.0 yards.

Over the last 45 years, most of which were run-dominated, there have been only four in which a Sooner QB completed 60% of his passes -- two by Jason White and two by Josh Heupel.

SUPER SOPHS CATCHING ON

Two sophomores are leading a solid receiving corps ...

■ Malcolm Kelly went over 500 career receiving yards with six catches for a career-high 121 yards against Washington. He has three touchdown grabs over the last two games. Ranks No. 23 nationally with 82.0 yards/game, No. 5 in yards per reception, 21.6.

Juaquin Iglesias has 21 catches for 257 yards and has four or more receptions in four straight games.

THE RETURN OF THE TIGHT END

OU's tight ends have 12 receptions for 207 yards. Eight of those grabs and 120 of those yards belong to junior Joe Jon Finley. He had 13 catches for 150 yards in 2005.

■ Last season, the Sooner tight ends had 20 catches for 260 yards, an average 1.6 receptions for 21.7 yards per game. This year's per game averages are 2.4 for 41.4, respectively.

TRENCH TALK

Oklahoma lost four seniors (two were drafted) who gobbled up a 41 starts last season in the offensive line, but there are returnees who either started or saw extensive action ...

Oklahoma's offensive line is young my any standard with four sophomore starters, but that fact is magnified by the fact that none of the four redshirted. Of the nine players who have seen action on the line this year, all but one have at least two years of eligibility remaining.

Chase Beeler became the second true freshman in as many seasons to play center when he saw action at Oregon. He started the Middle Tennessee game.

THE SOONER DEFENSE - 6

STOOPS ERA DEFENSIVE TD'S

2006

Zach Latimer 22-yd. INT vs. Middle Tennessee

2005

Chijioke Onyenegecha D.J. Wolfe Clint Ingram

2004 Lance Mitchell

2003

Eric Bassey Jonathan Jackson Derrick Strait 34-yd. INT vs. UCLA 21-yd. INT vs. Texas 17-yd. FR vs. Texas A&M

63-vd.INT vs. Neb.

65-yd. INT vs. Kansas

48-yd. INT vs. Tulsa

28-yd. FR vs. Kansas

2002

Eric Bassey Antonio Perkins Michael Hawkins Derrick Strait 45-yd. FR vs. Alabama 50-yd. INT vs. UTEP 45-yd. INT vs. UTEP 75-yd. INT vs. Baylor


2001

Rocky Calmus Derrick Strait Cory Heinecke Roy Williams Teddy Lehman 14-yd. FR vs. North Carolina 47-yd. INT vs. North Carolina 69-yd. FR vs. Air Force 18-yd. FR vs. Kansas St. 2-yd. INT vs. Texas

2000

Roy Williams Rocky Calmus Derrick Strait Torrance Marshall J.T. Thatcher 35-yd. INT vs. UTEP 41-yd. INT vs. Texas 32-yd. INT vs. Nebraska 41-yd. INT vs. TAMU 85-yd. INT vs. Texas Tech

1999 Mike Woods 43-yd. INT vs. Oklahoma St.



ABOUT THE DEFENSE

■ Oklahoma has forced at least one turnover in 85 of Bob Stoops' 96 games and has at least one interception in 62 of the last 83. OU has multiple picks in 22 of its last 52 outings.

■ Opponents completed 50 percent or more of their passes in less than half of their games against Stoops-coached teams -- 45 times in 96 games.

■ Oklahoma has nine shutouts under its current head coach. During that time period, the opponents failed to score more than seven points 27 times. Foes have scored less than 14 points 49 times against OU in the Stoops era.

■ With 11 starters in 12 games last season there were 132 combined starting assignments. Ninety-six of those return among the personnel on hand for the 2006 season.

END ALL, BE ALL

A look at one of OU's deepest positions, defensive end ... ■ C.J. Ah You was the consensus Big 12 Defensive Newcomer of the Year in 2005. He also captured Defensive MVP honors at the Pacific Life Holiday Bowl.

■ Calvin Thibodeaux started every game last season and led the team with 10 sacks.

■ Larry Birdine missed the first 11 games in '05 with a biceps injury, but is still on the Hendricks Watch List. In 2004, he did not start a game while working behind Dan Cody and Jonathan Jackson, yet finished No. 3 in the Big 12 with seven sacks.

■ John Williams is thought to have huge upside. After redshirting in 2004, he had four tackles, a sack and a fumble recovery before injuring a knee in the 2005 opener vs. TCU. He missed the rest of the season.

■ Alonzo Dotson is the nephew of former Baylor and Green Bay Packers great Santana Dotson. He sat out last season but will see playing time in 2006.

RIP AND RUN

Last year, Oklahoma returned its 13 interceptions for 220 yards, an average of 16.9 yards per return. Three of the 13 went for touchdowns. The return average was the third-highest in the Stoops era. The 2003 team set the standard with a 21.5-yard average on 24 picks. This year, the four interceptions have gone for 8.2 yards and one TD.

AMONG THE NATION'S BEST

Oklahoma's 2005 defense ranked No. 13 in total yards. The Sooners have been among the nation's top 20 in total defense in each of Bob Stoops' seven seasons in Norman.
 Last year's team was No. 4 nationally against the rush (90.6). That was the best ranking by a Sooner defense in Stoops' tenure. The 2005 team had four of the 12 best performances against the rush under Stoops. The best outing came against Kenzen when the Jackwarks against 11 words. Okla

against Kansas when the Jayhawks got just 11 yards. Oklahoma State got 13, Nebraska 16 and Kansas State 22.

POINT(S) WELL TAKEN

In the five years before Bob Stoops arrived, Oklahoma gave up an average of 27.08 points per game. Over the last five seasons, the Sooners have surrendered on average just 16.06.



BUTKUS AWARD NO. 5? Oklahoma linebacker Rufus Alexander is vying to become the Sooners' fifth Butkus Award winner.

With Brian Bosworth winning two, Rocky Calmus one and Teddy Lehman one, OU can lay claim to the title "Linebacker U.," as no other school in the country can lay claim to so many Butkus winners.

Alexander has 41 tackles thus far along with two fumbles forced, one fumble recovery, two pass break-ups and one sack.

He now has 218 career tackles and is No. 20 spot on the school's career tackle list for linebackers. He needs just two to move past Lance Mitchell for the 19th spot.

When Alexander recorded five tackles for loss in this year's game against Middle Tennessee, he tied an OU record held by Teddy Lehman, Jimmy Wilkerson, Brian Bosworth, Tony Casillas, keith Gary and Greg Sellmeyer.

NOWHERE TO RUN

| Best defensive games against | | | |
|------------------------------|---------|------|--|
| the rush of the S | toops e | ra | |
| Texas Tech | -7 | 2001 | |
| Texas | -7 | 2000 | |
| Colorado | -4 | 2004 | |
| Kansas State | 1 | 2004 | |
| Washington St. | 4 | 2002 | |
| Kansas | 11 | 2005 | |
| TexasTech | 12 | 2002 | |
| Vebraska | 16 | 2005 | |
| owa State | 17 | 2002 | |
| Texas Tech | 21 | 2000 | |
| Middle Tenn. | 22 | 2006 | |
| Kansas State | 22 | 2005 | |
| Texas A&M | 22 | 2003 | |
| Baylor | 26 | 2004 | |
| Texas | 27 | 2001 | |
| | | | |

THE SOONER SPECIAL TEAMS - 7

SPECIALTIES

A look at the special teams touchdowns and other notable special teams plays during the Stoops era ... 2006

- Reggie Smith 61-yard PR vs. Middle Tenn. (TD)
- Jason Carter blocked punt vs. Washington.
 2005
- Faked FG vs. Nebraska with H Cody Freeby

pitching to K Garrett Hartley for a six-yard rush (first down).

- Faked FG vs. Kansas with H Cody Freeby passing
- to Russell Dennison for four yards (first down).

• Faked punt vs. Texas with J.D. Runnels running six yards (first down).

2004

- Mark Clayton 50-yard PR vs. Oklahoma St. (TD)
- Antonio Perkins 51-yard PR vs. Houston (TD)
 2003
- Trey DiCarlo recovered his own onside kick in the second quarter at Colorado.
- Antonio Perkins 69-yard PR vs. Missouri (TD)
- Mark Bradley 100-yard KOR vs. Iowa State (TD) • Antonio Perkins three PR for TD (74, 84, 65) vs.
- UCLA
- Faked PAT vs. Fresno St. with Matt McCoy rushing, (2 pt.)
- Blake Ferguson 22-yard pass to Michael Thompson vs. Alabama, 2003 (first down, eventual TD)
 2002
- Antonio Perkins 51-yard PR vs. Wash. St. (TD)
- Will Peoples recovered blocked punt vs. Texas Tech (TD)
- Terrance Simms recovered blocked punt vs. Iowa St. (TD)
- Chris Chester 14-yard pass from holder Matt Mc-
- Coy vs. Missouri on a faked field goal (TD)
- Antonio Perkins 82-yard PR vs. UTEP (TD)
- Antonio Perkins 91-yard PR vs. Tulsa (TD)
 2001

• K Tim Duncan 10-yard run vs. Texas A&M on a faked FG (TD)

- Hunter Wall 33-yard pass from Antwone Savage vs. Kansas State on a faked punt (TD)
- Antwone Savage 88-yard KOR vs. North Carolina (TD)

2000

- J.T. Thatcher 60-yard PR vs. Baylor (TD)
- J.T. Thatcher 66-yard PR vs. Arkansas St. (TD) 1999
- Brandon Daniels 89-yd. KOR at Notre Dame (TD)
- K Tim Duncan 4-yard pass from Patrick Fletcher vs. Texas on a faked FG (TD)
- Seth Littrell 41-yard run on a faked punt vs. Texas A&M (first down, eventual field goal)
- Jarrail Jackson 70-yard PR vs. Missouri (TD)
- J.T. Thatcher 81-yard PR vs. Okla. St. (TD)

ABOUT THE SPECIAL TEAMS

Oklahoma's special teams under Bob Stoops ...

■ There have been 23 special teams TD, including 16 in the last 49 regular season games. Those 16 came via five different kinds of plays -- 10 punt returns, two faked FG, two blocked punts, a kickoff return and a faked punt. The special teams also own one safety in that span.

- In total, OU has returned five kickoffs and 13 punts for TD on Stoops's watch (since 1999).
 The Second have blocked 10 kickoffs
- The Sooners have blocked 19 kicks.
- Last season OU ran a trick play, blocked a kick or tackled a punter in five of the 12 games.

MANY HAPPY RETURNS

Information on returns during the Stoops era ...

- Kickoff Returns -- 43 returns of 25 yards or more with five touchdowns.
- Punt Returns -- 43 returns of 15 or more yards with 14 touchdowns.
- Interceptions Returns -- 54 returns of 10 or more yards with 15 touchdowns.
- Fumble Returns -- Three returns of 15 or more yards with three touchdowns.

THE 2006 RETURN GAME

Oklahoma is averaging 24.3 yards on kickoff returns and 13.6 on punt returns. Last season, the Sooners averaged 18.2 yards on kickoff returns and 7.4 on punt returns.

■ Reggie Smith has 15 punt returns for a 13.6-yard average. In the Washington game, he picked up an 82-yard punt and returned it 62 yards. He has two of 25 yards or longer. At Oregon, he had a 55-yard kickoff return. He had a 61-yard return for a touchdown against Middle Tennessee. Smith ranks No. 18 nationally in punt returns.

■ Juaquin Iglesias has been an effective kickoff returner with four for a 31.8-yard average. All four of his returns totaled between 31 and 33 yards.

■ Oklahoma's coverage teams have been good, allowing just 6.2 yards on punt returns and 20.0 on kickoff returns.

THE LONG AND SHORT OF THE PUNTING GAME

- Michael Cohen is handling the long punts for OU and Mike Knall the short ...
- Cohen got all of the punts against Washington and has six of OU's seven on the season. He is averaging 41.2 yards with two downed inside the 20 (one at the 1).

■ Knall had two punts inside the 30 vs. Middle Tennessee (one at three, one at the 15). He added another against Texas.

MCEACHERN GETS A GRIP

Back-up QB Hays McEachern, whose father played at Texas and whose mother was a cheerleader for the Longhorns, is the holder. He is the first QB to hold since Patrick Fletcher in 2000.

CRIMSON SNAPPER

OU lost Jacob Rice to graduation. He was the long snapper for all 52 games of his career. Derek Shaw has taken over the duties. The true freshman is perfect in 49 snaps this season.

SOONERS HAVE HART-LEY

K Garrett Hartley is in his third season in the starter's role. He won the job in the regular season finale of his true freshman season (2004) ...

■ Hartley is 10-of-11 on field goal attempts and 19-of-19 on PATs this season. He has kicked off 34 times (one sky kick) with 15 touchbacks.

- He made a career-high four field goals at Oregon.
- Last season, Hartley had 67 kickoffs (including squibs) with 33 touchbacks for an average of 58.5 yards per kick. He had five touchbacks vs. Kansas State, three against Texas (on four kicks) and Texas A&M.
- His 52-yard FG at Texas last year was the longest ever by a Sooner
- against the Longhorns. It also was his career best. He made 50-yarders against Nebraska and TCU.

Last season, Hartley made 14-of-22 field goals and 37-of-38 PATs.



Lightest

Youngest

Oldest

WR Russell English, 170

OL Trent Williams, 7/19/88

DE C.J. Ah You, 7/7/82

PLAYER NOTES - 8

| BIGGER, STRONGER, FASTER A look at the leaders in conditioning tests this fall. | DE C.J. Ah You: Season high six tackles vs. Texas consensus Big 12 Defensive Newcomer of the Year and Defensive MVP of the Pacific Life Holiday Bowl last season his family prepared a Hawaiian BBQ following the spring game. |
|---|--|
| Boldface indicates team best | pared a nawalian bbg following the spring game. |
| Bench Press OL: Chase Beeler, 420 pounds TE/FB: Joe Jon Finley, 420 RB: Jacob Gutierrez, 430 | LB Rufus Alexander: Preseason Big 12 Defensive Player of the Year tops Oklahoma with 41 total tackles and was in double digits in the first two games forced fumbles in each of the last two games tied school record for TFL with five vs. Middle Tennessee. |
| QB: Paul Thompson, 365 WR: Fred Strong, 315 | LB Lewis Baker: Recovered a fumble at Oregon. |
| DT: DeMarcus Granger, 420 DE: John Williams, 430 | C Chase Beeler: Started for an injured Jon Cooper vs. Middle Tennessee |
| LB: Rufus Alexander, 420 DB: Keenan Clayton, 365 | DT Cory Bennett: Started the UAB game and logged a career-high six tackles. |
| Vertical Jump OL: Brandon Walker, 30 inches TE/FB: Joe Jon Finley, 34 | DE Larry Birdine: Missed the first 11 games last season with a torn left biceps muscle, but came back to play in the Holiday Bowl got the first sack Oregon allowed this season. |
| RB: Adrian Peterson, 39.5 QB: Paul Thompson, 36 WR: Juaquin Iglesias, 36 | OT Branndon Braxton: The starter at right tackle, he started three games at that position last year from the same hometown as Bob Stoops Youngstown, Ohio. |
| DT: Adrian Taylor, 35 DE: Auston English, 35 LB: Demarrio Pleasant, 36.5 | DB Jason Carter : Got his second career blocked punt when he got one against Washington started at Oregon and recorded a career-best 10 tackles. |
| DB: Marcus Walker, 38.5* * <i>Reggie Smith 38, Keenan Clayton 37.5</i> | FB Matt Clapp: OU opened in double TEs for the opener, but Clapp got most of the reps at FB missed three games with an injury then was back for the Texas game. |
| Power Clean OL: Chris Messner, 325 pounds TE/FB: Matt Clapp, Joe Jon Finley, 345 | SS Keenan Clayton: Started the first two games at strong safety. |
| RB: Allen Patrick, 310 QB: Paul Thompson, 320 WR: Quentin Chaney, 325 | DT Steven Coleman: Stellar off-season vaulted him well into the four-man rotation got first career sack (15 yards) and career-high four tackles against Texas. |
| DT: Cory Bennett, 430 DE: C.J. Ah You, 360 LB: Rufus Alexander, 340 | P Michael Cohen: The long-range punter, he had no attempts vs. Middle Tennessee has at least one 50-yard boot in three games played. |
| DB: Keenan Clayton, 375 40-Yard Dash | C Jon Cooper: Started first three games then missed the Middle Tennessee game due to injury regained starting role for Texas game. |
| OL: Chris Messner, 5.05 seconds TE/FB: Ian Pleasant, 4.67 RB: Adrian Peterson, 4.37 QB: Paul Thompson, 4.58 | TE Joe Jon Finley: Has added 41 pounds since coming to OU career-high four receptions and one touchdown against UAB. |
| WR: Juaquin Iglesias, 4.45 DT: Cory Bennett, 4.85 | DT DeMarcus Granger: Two stops in each of the first three games. |
| DE: C.J. Ah You, 4.70 LB: Lewis Baker, Zach Latimer, 4.56. DB: Marcus Walker, 4.46 | TE Jermaine Gresham: Had a 22-yard TD reception against Middle Tennessee a 41-yard reception against Texas. |
| EXTREMES | RB Jacob Gutierrez: Knee injury suffered in the Holiday Bowl kept him out of spring practice rushed for 173 yards against Baylor last season. |
| TallestOL C. Brandon, TE J. Gresham, 6-7ShortestRB Jacob Gutierrez, 5-6HeaviestOL George Robinson, 330 | QB Joey Halzle: Mid-year transfer who has displayed an accurate throwing touch. |

DB Nic Harris: Two interceptions at Oregon, the first of the season for the Ducks ... also got a pick against Middle Tennessee.

K Garrett Hartley: See notes elsewhere in this release.

DB Lendy Holmes: Switched from WR to CB in the spring ... got first CB start at Oregon.

PLAYER NOTES - 9

WR Juaquin Iglesias: Five grabs against Washington for 44 yards ... averaged 33 yards on **OKLAHOMA CAPTAINS** kickoff returns against UAB and caught two passes for 10 yards ... five catches for 78 yards at DE C.J. Ah You Oregon ... four catches for 56 yards and one TD vs. Middle Tennessee ... five for 69 vs. Texas. LB Rufus Alexander OT Chris Messner WR Manuel Johnson: Missed opener with an ankle injury, then had one grab for six yards vs. **QB** Paul Thompson Washington ... two catches vs. Middle Tennessee ... career high five catches (69 yards) and first career rush against Texas (9 yards). **PRESEASON HONOREES** Oklahoma players who received preseason honors... WR Malcolm Kelly: Had six grabs for 121 yards vs. Washington ... three for 66 at Oregon with HEAD COACH BOB STOOPS a 31-yard TD ... career-high five receptions for 164 yards and one TD vs. Middle Tennessee The Sporting News Best Coach in the Big 12 -- set an OU guarter record with 134 receiving yards (on three catches) in the first. C.J. AH YOU LB Zach Latimer: Second on the team with 33 tackles ... forced a fumble vs. Washington ... The Sporting News Top Defensive Ends - No. 11 The Sporting News Preseason 1st-team All-Big 12 returned an interception 22 yards for a touchdown vs. Middle Tennessee ... also had two sacks Athlon Sports Preseason 3rd-team All-Big 12 vs. the Blue Raiders. Street and Smith's All-American, 2nd team 2006 Hendricks Award Preseason Watch List LB Curtis Lofton: Challenging on the strong side. **RUFUS ALEXANDER** 2006 Athlon Sports All-America Defense OL Chris Messner: Starter at left tackle ... he started at right tackle most of last season when The Sporting News Biggest Hitters List he pulled down the line's highest grade ... played some center vs. Middle Tennessee. The Sporting News Top OLB - No. 2 The Sporting News Preseason 1st-team All-Big 12 The Sporting News Defensive POY in the Big 12 RB Allen Patrick: Back-up at running back, who is a good receiver and elusive runner ... will Street and Smith's All-American, 2nd team likely see action in a kickoff return role ... has two tackles and one punt downed at the one yard-Athlon Sports Preseason 1st-team All-Big 12 line in special teams play ... career-high 52 rushing yards vs. Middle Tennessee. Bronko Nagurski Trophy Preseason Watch List Chuck Bednarik Preseason Watch List DT Carl Pendleton: Part of a four-game rotation at defensive tackle. LARRY BIRDINE Hendricks Award Preseason Watch List RB Adrian Peterson: See information listed earlier in the release. Athlon Preseason 1st-team All-Big 12 LB Demarrio Pleasant: The starter at strong side linebacker ... made one start last season in JERMAINE GRESHAM Athlon Big 12 Impact Newcomers - No. 7 which he registered 10 tackles at UCLA ... recovered a fumble against Washington. MALCOLM KELLY FB Ian Pleasant: Not related to Demarrio Pleasant ... first career reception at Oregon when he The Sporting News Preseason 2nd-team All-Big 12 had two for 13 yards. **7ACH LATIMER** OL George Robinson: Soph who could play guard or tackle ... made first start in opener. Athlon Sports Preseason 2nd-team All-Big 12 **GERALD MCCOY** CB Reggie Smith: Has started for OU at CB, SS, PR and KR ... started 10 games at SS last CSTV Impact Newcomers in the Big 12 season as a true freshman ... had a 62-yard punt return against Washington on a punt that The Sporting News Newcomers to Watch traveled 82 yards ... 55-yard KO return and two PBU at Oregon ... 61-yard punt return for TD vs. The Sporting News Big 12 Defensive NOY Athlon Big 12 Impact Newcomers - No. 1 Middle Tennessee ... has one reception for 12 yards. CHRIS MESSNER WR Fred Strong: First three catches of career in the opener ... four in first start (Washington). Athlon Sports Preseason 2nd-team All-Big 12 DE Calvin Thibodeaux: Season-high five tackles vs. Washington and Texas. CARL PENDLETON Athlon Sports 3rd-team All-Big 12 QB Paul Thompson: See notes earlier in the release. **GEORGE ROBINSON** Athlon Sports Rising Star CB Marcus Walker: Has battled back from two shoulder surgeries and will be a factor at CB ... he has four career starts there ... career-high four PBU at Oregon. **REGGIE SMITH** Athlon Preseason 3rd-team All-Big 12 Athlon Preseason 1st-team Defense All-Big 12 FS Darien Williams: Career-high 13 tackles vs. Washington. Athlon Preseason 3rd-team Specialist All-Big 12 CB D.J. Wolfe: Recovered a fumble vs. UAB ... started the first two games, then lost his job only to regain it against Texas.

OFFENSE

| POS. | NO. | NAME | HT. | WT. | CL. | | CGP | HOMETOWN |
|---------|-----------------------------------|--------------------------------|-------------------|-------------------|--------------------|---------------|-----------------|--|
| LT | 79 | Chris Messner*** | 6-6 | 280 | Sr. | 5 | 34 | Frederick, Okla. |
| 10 | 70 | Cory Brandon | 6-7 | 271 | Fr. | 2 | 2 | Corsicana, Texas |
| LG | 72 | George Robinson* | 6-5 | 330 | So. | 5 | 15 2 | Atlanta, Ga. |
| С | 77 50 | Sherrone Moore Jon Cooper* | 6-3 6-2 | 297 285 | Jr. So. | 3 | 3 12 | Derby, Kan. Fort Collins, Colo |
| C | 1 | | Jenks, Okla. | | | | | |
| RG | 73 | Brandon Walker | 6-3 | 306 | So. | 5 | 5 | Detroit, Mich. |
| NO | 74 Brian Simmons 6-4 293 RFr. 1 1 | | Raleigh, NC | | | | | |
| RT | 76 | Branndon Braxton* | 6-6 | 312 | So. | 5 | 17 | Youngstown, Ohio |
| | 71 | Trent Williams | 6-5 | 321 | Fr. | 2 | 2 | Longview, Texas |
| TE | 19 | Joe Jon Finley** | 6-6 | 260 | Jr. | 5 | 28 | Arlington, Texas |
| | 18 | Jermaine Gresham OR | 6-7 | 250 | Fr. | 5 | 5 | Ardmore, Okla. |
| | 83 | Brody Eldridge | 6-5 | 248 | RFr. | 5 | 5 | La Cygne, Kan. |
| WR | 4 | Malcolm Kelly* | 6-4 | 217 | So. | 5 | 16 | Longview, Texas |
| | 1 | Manuel Johnson* | 5-11 | 177 | <u>So.</u> | 3 | 13 | Gilmer, Texas |
| WR | 9 | Juaquin Iglesias | 6-1 | 201 | So. | 5 | 17 | Killeen, Texas |
| 0.0 | 81 | Fred Strong | 6-1 | 197 | So. | 3 | 3 | Austin, Texas |
| QB | 12 15 | Paul Thompson*** | 6-4 | 214 | Sr. | 5 1 | 28 | Leander, Texas |
| FB | 15 34 | Joey Halzle Matt Clapp* | 6-3 6-2 | 198 244 | So. So . | 1 | 1 11 | Huntington Beach, Calif. |
| ĽD | 34 83 | Brody Eldridge | 6-2 6-5 | 244 248 | 50. RFr. | 2 5 | 5 | Phoenix, Ariz. La Cygne, Kan. |
| RB | 28 28 | Adrian Peterson** | 6-0 6-2 | 248 218 | Jr. | ວ 5 | 5 28 | Palestine, Texas |
| ND | 20 23 | Allen Patrick* | 6-0 | 190 | Jr. | 5 | 20 15 | Conway, S.C. |
| | 20 | | 50 | 170 | JI. | J | 10 | Johnuy, J.O. |
| DEFE | ENSE | | | | | | | |
| DE | 92 | Larry Birdine*** | 6-3 | 258 | Sr. | 5 | 33 | Lawton, Okla. |
| | 58 | Calvin Thibodeaux*** | 6-1 | 248 | Sr. | 5 | 36 | Houston, Texas |
| DT | 90 | Steven Coleman** | 6-4 | 299 | Jr. | 5 | 28 | Dallas, Texas |
| | 68 | Carl Pendleton** | 6-5 | 269 | Jr. | 5 | 30 | Sapulpa, Okla. |
| DT | 97 | Cory Bennett* | 6-2 | 278 | So. | 5 | 16 | San Antonio, Texas |
| | 96 | DeMarcus Granger | 6-3 | 300 | RFr. | 5 | 4 | Dallas, Texas |
| DE | 99 | C.J. Ah You* | 6-4 | 275 | Sr. | 5 | 17 | Highland, Utah |
| | 91 | Alonzo Dotson | 6-3 | 252 | Jr. | 3 | 6 | Houston, Texas |
| SLB | 51 | Demarrio Pleasant** | 6-2 | 231 | Jr. | 5 | 24 | Lewisville, Texas |
| | 40 | Curtis Lofton* | 6-0 | 235 | So. | 5 | 15 | Kingfisher, Okla. |
| MLB | 46 | Zach Latimer*** | 6-1 | 234 | Sr. | 5 | 32 | Denver, Colo. |
| | 40 | Curtis Lofton* | 6-0 | 235 | So. | 5 | 15 | Kingfisher, Okla. |
| WLB | 42 | Rufus Alexander** | 6-1 | 230 | Sr. | 5 | 30 | Baton Rouge, La. |
| СВ | 16 24 | Lewis Baker** Marcus Walker | 6-2 5-10 | 210 197 | Jr. Jr. | 5 5 | 28 16 | Carrollton, Texas |
| CD | 24 11 | | 5-10 6-1 | 197 196 | So. | э 5 | 10 14 | Waco, Texas Dallas, Texas |
| SS | 3 | Lendy Holmes* Reggie Smith* | <u>6-1</u> | 190 197 | <u>S0.</u> | 5 | 17 | Edmond, Okla. |
| 55 | 6 | Jason Carter | 5-10 | 199 | 30. Sr. | 5 | 44 | Tulsa, Okla. |
| FS | 41 | Darien Williams** | 6-0 | 197 | Jr. | 5 | 23 | Mesquite, Texas |
| 13 | 20 | Quinton Carter | 6-1 | 190 | Fr. | 2 | 23 | Las Vegas, Nev. |
| СВ | 25 | D.J. Wolfe** | 6-0 | 196 | Jr. | 4 | 29 | Lawton, Okla. |
| | 11 | Lendy Holmes* | 6-1 | 196 | So. | 5 | 15 | Dallas, Texas |
| NB | 5 | Nic Harris* | 6-3 | 226 | So. | 5 | 15 | Alexandria, La. |
| | 11 | Lendy Holmes | 6-1 | 196 | So. | 5 | 15 | Dallas, Texas |
| | | | | | | | | |
| SPEC | | | | | | | | |
| Κ | 10 | Garrett Hartley** | 5-9 | 198 | Jr. | 5 | 20 | Southlake, Texas |
| _ | 7 | Blake Baublets | 5-11 | 175 | Fr. | - | - | McKinney, Texas |
| Р | 31 | Michael Cohen OR | 6-0 | 205 | Jr. | 4 | 4 | Houston, Texas |
| 1/10 | 13 | Mike Knall | 5-9 | 178 | <u>So.</u> | 3 | 3 | Scottsdale, Ariz. |
| KR | 28 | Adrian Peterson** | 6-2 | 218 | Jr. | 5 | 28 | Palestine, Texas |
| | 9 | Juaquin Iglesias* | 6-1 | 201 | So. | 5 | 17 | Killeen, Texas |
| KR | 3 | Reggie Smith* | 6-1 | 197 | So. | 3 | 17 | Edmond, Okla. |
| 00 | 23 | Allen Patrick* | 6-0 | 191 | Jr. | 3 | 14 | Conway, SC |
| PR | 3 | Reggie Smith* | 6-1 | 197 | So. | 5 | 17 | Edmond, Okla. |
| | 9 | Juaquin Iglesias* | 6-1 | 201 | So. | 5 | | Killeen, Texas |
| | | Hays McEachern* | 5-11 | 180 | So. | 5 | 6 | Austin, Texas |
| Н | 16 | | EO | 170 | | | | |
| H LS | 16 13 52 | Mike Knall Derek Shaw | 5-9 6-1 | 178 210 | So. Fr . | 3 | 3 5 | Scottsdale, Ariz. Sand Springs, Okla. |

DEPTH CHART - 10

| CTADT CUADT | | | |
|-------------------|---------------------|-------------|-----------|
| START CHART | | | |
| Offense | 2006 | Streak | Career |
| Player | 2006 5 | 10 | 21 |
| Peterson (RB) | - | - | |
| Messner (LT) | 5 | 15 | 15 |
| Kelly (WR) | 5 | 10 | 13 |
| Braxton (RT) | 5 | 5 | 9 |
| Iglesias (WR) | 5 | 7 | 9 |
| Thompson (QB, WR) | 5 | 5 | 9 |
| Finley (TE) | 5 | 5 | 7 |
| Cooper (C) | 4 | 1 | 6 |
| Robinson | 5 | 5 | 5 |
| B. Walker | 5 | 5 | 5 |
| Eldridge (TE) | 3 | 3 | 3 |
| Gutierrez (RB) | - | - | 2 |
| Pleasant (FB) | 1 | - | 1 |
| Strong | 1 | - | 1 |
| Beeler (C) | 1 | - | 1 |
| | | | |
| Defense | | | |
| Player | 2006 | Streak | Career |
| Alexander (LB) | 5 | 18 | 27 |
| Pendleton (DT) | 2 | - | 20 |
| Ah You (DE) | 5 | 17 | 17 |
| Latimer (LB) | 5 | 17 | 17 |
| Smith (SS/CB) | 5 | 17 | 17 |
| Wolfe (DB) | 3 | 15 | 15 |
| | - | | |
| Thibodeaux (DE) | | - | 12 |
| D. Williams (FS) | 5 | 7 | 10 |
| Baker (SS) | - | - | 7 |
| Birdine (DE) | 5 | 5 | 6 |
| Bennett (DT) | 4 | 4 | 5 |
| Pleasant (LB) | 4 | 2 | 5 |
| M. Walker (DB) | 2 | 2 | 4 |
| Coleman (DT) | 3 | 3 | 3 |
| Harris (S) | 1 | - | 3 |
| Clayton | 2 | - | 2 |
| Holmes (CB) | 2 | 2 | 2 |
| Carter (S) | 1 | - | 1 |
| | | | |
| Specialists | | | |
| Player | 2006 | Streak | Career |
| Hartley (K) | 5 | 18 | 18 |
| Shaw (LS) | 5 | 5 | 5 |
| Cohen (P) | 4 | 4 | 4 |
| Knall (P) | 1 | 1 | 1 |
| | 1 | I | 1 |
| | | | |
| PRONUNCIATIO | NS | | |
| C.J. Ah You | - | | I-U |
| Jacob Gutierrez | | GOO-t | ee-air-ez |
| Joey Halzle | | | ALLZ-lee |
| Juaquin Iglesias | \ <u>\</u> \Δμ | keen EE-gla | |
| Mike Knall | v <i>v i</i> -ti I- | NUCH LL-YIA | NALL |
| | | | INALL |

| Succes Guildings | 000 100 411 02 |
|-------------------|-------------------------|
| Joey Halzle | HALLZ-lee |
| Juaquin Iglesias | WAH-keen EE-glay-see-us |
| Mike Knall | NALL |
| Mossis Madu | Moses MUH-doo |
| Hays McEachern | mack-EECH-urn |
| Sherrone Moore | SHUH-rone |
| Laenar Nixon | LUH-nar |
| Demarrio Pleasant | DUH-mar-ee-oh |
| Adron Tennell | A-dron TUH-nell |
| Calvin Thibodeaux | TIB-uh-doh |
| | |

BOB STOOPS - 11

STOOPS QUICKLY

| - | |
|-------------|----------------------------|
| Birthdate | Sept. 9, 1960 |
| Hometown | Youngstown, Ohio |
| High School | Cardinal Mooney, '78 |
| College | B.A., Marketing |
| | University of Iowa, '83 |
| Family | wife, Carol |
| | daughter, Mackenzie |
| | twin sons, Drake and Isaac |
| | |

COACHING HISTORY

| 1999-Prese | ent Oklahoma, head coach |
|------------|--------------------------------------|
| 1996-98 | Florida, Asst. Head Coach/Def. Coor. |
| 1991-95 | Kansas State, Co-Defensive Coor. |
| 1989-90 | Kansas State, Defensive Backs |
| 1988 | Kent State, Assistant Coach |
| 1985-87 | Iowa, Volunteer Coach |
| 1981-84 | Iowa, Graduate Asst. Coach |

HONORS

| 2003 Bobby Dodd National Coach of the Year |
|--|
| 2003 Walter Camp National Coach of the Year |
| 2003 Woody Hayes National Coach of the Year |
| 2003 AFCA Region IV Co-Coach of the Year |
| 2003 Consensus Big 12 Coach of the Year |
| 2002 AFCA Region IV Co-Coach of the Year |
| 2001 Hula Bowl Head Coach |
| 2000 Associated Press National Coach of the Year |
| 2000 Walter Camp National Coach of the Year |
| 2000 George Munger Award (Maxwell FC) |
| 2000 Woody Hayes National Coach of the Year |
| 2000 Football News Coach of the Year |
| 2000 Consensus Big 12 Coach of the Year |
| 2000 Eddie Robinson/FWAA Coach of the Year |
| 2000 Bear Bryant Coach of the Year |
| |

STOOPS AT OKLAHOMA

| Year | Record | Bowl | | |
|--|---|--------------|--|--|
| 2006 | 3-1 | | | |
| 2005 | 8-4 | Holiday | | |
| 2004 | 12-1# | Orange | | |
| 2003 | 12-2* | Sugar | | |
| 2002 | 12-2# | Rose | | |
| 2001 | 11-2 | Cotton | | |
| 2000 | 13-0! | Orange | | |
| 1999 | 7-5 | Independence | | |
| ! National Champion, Big 12 Champion, Big 12 South | | | | |
| Champion; # | Champion; # Big 12 Champion, Big 12 South Champion; * | | | |

Champion; # Big 12 Champion, Big 12 South Champion; Big 12 South Champion History is one tough customer at Oklahoma. The tradition, so rich and so long-standing, is as daunting as it is impressive. To be among the best at Oklahoma is to be among the best in college football.

Such dramatics are lost on Bob Stoops. The Sooner head coach befriended the would-be albatross of OU's successful past from his first

day on campus and remains steadfastly focused on tomorrow and the championship it holds.

It falls then to the observers and experts of the game to define Stoops' impact. Rarely have the pundits had it so easy.

Under Stoops, Oklahoma has won 78 games (78-18), spent 69 consecutive weeks in the national rankings, played in seven bowl games, four of the BCS variety, and captured three Big 12 crowns. His 2000 team won the national champion-

ship. On a playing field leveled by scholarship limits and parity, this era stares down the Oklahoma standard and does not blink.

The achievement dulls the memory of what Stoops inherited. When he arrived in Norman, the proud Sooner program was five years removed from a winning record, four from bowl play. Those atypical days of angst are so forgotten now that they might as well be mentioned with the land rush and dust bowl.

Stoops has been characterized as a grounded family man, brilliant big-game coach, relentless recruiter, disciplined leader and a person with uncommon perspective. His success emanates from a disciplined style true to his roots in the Steel Valley of Ohio, but he is far from inflexible. The principles to which he holds are the tried and true axioms of the sport ... mixed with cutting edge strategy and an appreciation for the calculated risk.

During his time, OU has produced recordsetting passers and receivers, three 1,000-yard rushers, suffocating defense and special teams units that rank among the most dynamic in the land. Every facet has been impacted.

His players have snagged 16 national awards, including the 2003 Heisman Trophy won by Jason White. There have been 54 academic honorees, 47 All-Big 12 players, 21 All-Americans and 29 NFL draft choices.

Stoops has won a total of 10 national coach of the year awards



12 Coach of the year in three of his six campaigns in Norman. This is one of

and has been Big

the finest coaches in the history of one of college football's most storied traditions.

The son of a coach, Stoops was a four-year starter at Iowa. He began his coaching career in 1983 as a volunteer in the Hawkeye program under Hayden Fry. He worked through the ranks until he became co-defensive coordinator at Kansas State (1991-

95).

With the Wildcats, he played a key role in their impressive turnaround. During his final four seasons there, K-State was 35-12 with three bowl appearances. Eventually, he left for Florida and a three-year stint as Steve Spurrier's defensive coordinator. In 1996, he was part of a national championship team. It was with the Gators that the spotlight found Stoops and made him one of the hottest names in the profession.

Stoops, who was born Sept. 9, 1960, in Youngstown, Ohio, graduated from Iowa in 1983 with a degree in marketing. He and his wife, Carol, have three children: daughter, Mackenzie, and twin sons, Drake and Isaac.

STOOPS VS. RANKED FOES

Bob Stoops' teams are a sterling 22-9 against ranked opponents. His Sooners are 13-3 top 10 foes.

C.J. AH YOU

| Tackles 8, Texas, 2006 |
|---------------------------------|
| Tackles for loss |
| Sacks 2, Oregon, 2005 |
| PBU |
| Fumble recoveries1, Tulsa, 2005 |
| Fumbles forced 2, Baylor, 2005 |

RUFUS ALEXANDER

| Tackles | 13, Nebraska, 2005 |
|-------------------|---------------------------|
| Tackles for loss | 5, Middle Tennessee, 2006 |
| Sacks | 3, Nebraska, 2005 |
| Interceptions | 1, Kansas, 2004, 2005 |
| PBU | 2, twice |
| Fumble recoveries | 1, several |
| Fumbles forced | 1, several |

LEWIS BAKER

| Tackles |
|----------------------------------|
| Tackles for loss1, twice |
| Sacks 1, Kansas, 2005 |
| Fumble recoveries1, Oregon, 2006 |

CORY BENNETT

| Tackles | . 6, UAB, 2006 |
|------------------|--------------------|
| Tackles for loss | 1, several |
| Sacks | 1, twice |

LARRY BIRDINE

| Tackles |
|---|
| Tackles for loss |
| Sacks |
| Passes defended 1, several |
| Fumble recoveries 1, Kansas State, 2004 |
| Fumbles forced 1, Oregon, 2006 |

JASON CARTER

| JAJON CANTER | |
|------------------|--------------------|
| Tackles | . 10, Oregon, 2006 |
| Interceptions 1, | , Texas Tech, 2005 |
| PBU | 1, Oregon, 2006 |

KEENAN CLAYTON

| Tackles |
|-------------------------------|
| Tackles for Loss 1, UAB, 2006 |
| PBU 1, UAB, 2006 |

MICHAEL COHEN

| Punts | 5, Oregon, 2006 |
|-----------------|--------------------|
| Punting Average | 45.6, Oregon, 2006 |
| Longest Punt | 55, Oregon, 2006 |

STEVEN COLEMAN

| STEVEN COLEMAN | |
|--------------------|----|
| Tackles | 06 |
| Tackles for loss | 90 |
| Sacks 1, Texas, 20 | 90 |

JOE JON FINLEY

| Receptions | |
|---------------------------------|--|
| Receiving yards | |
| Touchdown receptions 1, several | |
| Long reception | |

DEMARCUS GRANGER

| DEMARCOS GRANGER | |
|-------------------------------|-----|
| Tackles | ice |
| Tackles for loss1, Oregon, 20 | 06 |

JERMAINE GRESHAM

| Receptions | everal |
|-----------------------------------|--------|
| Receiving yards 41, Texas | , 2006 |
| TD receptions 1, Middle Tennessee | , 2006 |
| Long reception | , 2006 |

JACOB GUTIERREZ

| Rushes | |
|--------------------------------|--|
| Rushing yards | |
| Rushing touchdowns | |
| Receptions | |
| Receiving yards 7, Texas, 2005 | |

GARRETT HARTLEY Field acals made

| C, CC L L L L L L L L L L L L L L L L L | |
|---|------------------|
| Field goals made | 4, Oregon, 2006 |
| Field goals attempted | 5, Oregon, 2006 |
| Long field goal | 52, Texas, 2005 |
| PAT made | , Colorado, 2004 |
| PAT attempted6 | , Colorado, 2004 |
| | |

NIC HARRIS

| Tackles | 8, Oregon, 2006 |
|------------------|---------------------|
| Tackles for loss | 2, Washington, 2006 |
| Sacks 1, | Kansas State, 2005 |
| Interceptions | 2, Oregon, 2006 |

JUAQUIN IGLESIAS

MANUEL JOHNSON

| MANUEL JOHNSON | |
|-----------------|--------------------------|
| Receptions | 5, Texas, 2006 |
| Receiving yards | |
| Long reception | 55, Oklahoma State, 2005 |

MALCOLM KELLY

| MALCOLINI KELLI | |
|-----------------|------------------------------|
| Receptions | |
| Receiving yards | 164, Middle Tennessee, 2006 |
| TD receptions | 2, Washington, 2006 |
| Long reception | . 73, Middle Tennessee, 2006 |

MIKE KNALL

| Punts | |
|-----------------|---|
| Punting Average |) |
| Longest Punt |) |

ZACH LATIMER

| Tackles | 15, TCU, 2005 |
|------------------------|--------------------|
| Tackles for loss | 2, twice |
| Sacks 2, Okl | lahoma State, 2005 |
| Interceptions 1, Middl | le Tennessee, 2006 |

CURTIS LOFTON

| Tackles | | | | | | | | | | | | | 1 | , | se | ve | rai | |
|------------------|--|--|--|--|---|----|---|----|---|----|-----|-----|----|---|----|----|-----|--|
| Tackles for Loss | | | | | | | | | | | | | 1 | , | se | ve | ral | |
| Forced Fumble . | | | | | 1 | Ι, | ľ | Λi | C | ld | lle |) [| Ге | n | ne | SS | ee | |

ALLEN PATRICK

| Rushes |
|--|
| Rushing yards 52, Middle Tennessee, 2005 |
| Rushing touchdowns 1, Texas A&M, 2005 |
| Receptions |
| Receiving yards 12, Baylor, 2005 |
| Kickoff returns |
| Longest kickoff return 22, Texas A&M, 2005 |
| Longest kickoli return |

CARL PENDLETON

| Tackles | 4, Texas, 2004 |
|------------------|--------------------|
| Tackles for loss | 1, several |
| Sacks | 1, twice |

ADRIAN PETERSON

| Rushing attempts | 36, Kansas State, 2004 |
|--------------------|----------------------------|
| Rushing yards | 249, Oklahoma State, 2004 |
| Rushing touchdowns | |
| Longest rush | . 84, Oklahoma State, 2005 |
| Longest TD rush | . 84, Oklahoma State, 2005 |
| Receptions | 2, several |

CAREER BESTS - 12

| Receiving yards 69, UAB, 2005 |
|-----------------------------------|
| Longest reception |
| Touchdown receptions 1, UAB, 2006 |
| Kickoff returns 4, Texas, 2006 |
| Longest kickoff return |

DEMARRIO PLEASANT

| Tackles | 10, UCLA, 2005 |
|------------------------|------------------|
| Tackles for Loss | . 2, UCLA, 2005 |
| Fumble recoveries 1, V | Vashington, 2006 |

REGGIE SMITH

| Tackles |
|--|
| Sacksna |
| Fumble recoveries1, Baylor, 2005 |
| Interceptions 1, Kansas State, 2005 |
| PBU |
| Punt returns |
| Longest punt return 62, Washington, 2006 |

FRED STRONG

| Receptions | 4, Washington, 2006 |
|-----------------|----------------------|
| Receiving yards | 45, Washington, 2006 |
| Long reception | 25, Washington, 2006 |

CALVIN THIBODEAUX

| Tackles |
|-------------------------------|
| Tackles for loss |
| Sacks |
| Fumble recoveries1, twice |
| Fumbles forced 1, Texas, 2005 |

PAUL THOMPSON

| Completions | 21, Washington, 2006 |
|--------------------|---------------------------|
| Attempts | 33, Washington, 2005 |
| Passing yards | 272, Washington, 2006 |
| TD passes | 3, Middle Tennessee, 2006 |
| Rushing attempts | 7, Oregon, 2006 |
| Rushing yards | 79, Texas A&M, 2003 |
| Longest rush | 50, Fresno State, 2003 |
| Rushing touchdowns | 2, Texas A&M, 2003 |
| | |

MARCUS WALKER

| Tackles | 5, Nebraska, 2004 |
|---------|-------------------|
| PBU | 4, Oregon, 2006 |

DARIEN WILLIAMS

| Tackles | 13, Washington, 2006 |
|------------------|-----------------------|
| Tackles for loss | 1, several |
| Fumbles forced | 1, UAB, 2006 |
| Fumble recovered | |
| PBU | . 1, Washington, 2006 |

D.J. WOLFE

| Tackles |
|------------------------------------|
| Interceptions1, Kansas, 2005 |
| Longest INT return |
| TFL |
| Sacks |
| Fumbles forced |
| Fumbles recovered 1, UAB, 2006 |
| Rushing attempts 13, Houston, 2004 |
| Rushing yards 63, Houston, 2004 |
| Receptions 2, Houston, 2004 |
| Receiving yards 31, Houston, 2004 |

LAST TIME IT HAPPENED - 13

OKLAHOMA INDIVIDUAL Rushed for 100 yards 109, Adrian Peterson vs. Texas, 10/7/06 Rushed for 200 yards 211, Adrian Peterson vs. Oregon, 9/16/06 Passed for 200 yards 209, Paul Thompson vs. Texas, 10/7/06 Passed for 300 yards 383, Jason White vs. Nebraska, 11/13/04 Passed for 400 yards 429, Josh Heupel at Louisville, 9/25/99 Had 100 yards receiving 164, Malcolm Kelly vs. Middle Tennessee, 9/23/06 Returned a punt for a touchdown Reggie Smith vs.Middle Tennessee, 9/23/06 (61 yds) Returned a kickoff for a touchdown Mark Bradley at Iowa State, 10/4/03 (100 yards) Returned an interception for a touchdown Zach Latimer vs. Middle Tennessee, 9/23/06 (22 yds) Returned a fumble for a touchdown Lance Mitchell vs. Kansas, 10/23/04 (28 yards) Returned a blocked field goal for a touchdown Darryl Bright vs. Texas Tech, 11/21/98 (48 yards) Returned a blocked punt for a touchdown Will Peoples vs. Texas Tech, 11/23/02 Rushed for three touchdowns 3, Adrian Peterson vs. Middle Tennessee, 9/23/06 Threw three touchdown passes 3, Paul Thompson vs. Middle Tennessee, 9/23/06 Caught three touchdown passes 3, Mark Bradley at Oklahoma State, 10/30/04 Kicked three field goals 4, Garrett Hartley vs. Oregon, 9/16/06 Had a 70-yard run from scrimmage 84, Adrian Peterson vs. Oklahoma State, 11/26/05 Had a 70-yard pass completion 73, Thompson to Kelly vs. Middle Tennessee, 9/23/06 Had 20 tackles 22, Rocky Calmus at Colorado, 10/30/99 Had 50-vard field goal 52, Garrett Hartley vs. Texas, 10/15/05 Had a 70-yard punt 73, Cody Freeby vs. Texas Tech, 11/19/05 **OKLAHOMA TEAM** 400 yards rushing

411 vs. Louisville, 9/27/97 300 yards rushing 302 at Baylor, 11/20/04 400 yards passing 413 vs. Nebraska, 11/13/03 300 yards passing 413 vs. Nebraska, 11/13/04 500 yards total offense 509 at Texas A&M, 11/12/05 30 first downs 33 vs. Texas A&M, 11/8/03 50 points 59 vs. Middle Tennessee, 9/23/06 Scored a safety vs. Texas A&M. 11/12/05 Posted a shutout 59-0 vs. Middle Tennessee, 9/23/06 Held an opponent under 100 yards rushing 22 vs. Middle Tennessee, 9/23/06 Held an opponent under 100 yards passing 73 vs. Middle Tennessee, 9/23/06 Held an opponent between 100 & 200 total yards 156 at Baylor, 11/20/04 Held an opponent under 100 total yards 95 vs. Middle Tennessee, 9/23/06 Blocked a punt vs. Washington, 9/9/06 Blocked a field goal vs. Oregon, 9/18/04 Blocked an extra point attempt at Colorado, 10/16/03

OPPONENT INDIVIDUAL Rushed for 100 yards 144, Jonathan Stewart, Oregon, 9/16/06 Rushed for 200 yards 213, Brad Smith, Missouri, 10/5/02 Passed for 200 yards 341, Dennis Dixon, Oregon, 9/19/06 Passed for 300 yards 341, Dennis Dixon, Oregon, 9/19/06 Passed for 400 yards 454, Steve Walsh, BYU, 12/29/94 Had 100 yards receiving 177, Jaison Williams, Oregon, 9/16/06 Returned a punt for a touchdown 80, Jeremy Bloom, Colorado, 12/7/02 Returned a kickoff for a touchdown 98, Shaun Rochon, Baylor, 10/22/05 Returned an interception for a touchdown 27, Brandon Archer, Kansas State, 10/16/04 Returned a fumble for a touchdown Aaron Ross, Texas, 10/7/06 (3 yards) Returned a blocked punt for a touchdown Lance Taylor, Alabama, 9/7/02 (8 yards) Rushed for three touchddowns 3, Ell Roberson, Kansas State, 9/29/01 Threw three touchdown passes 3, Shawn Bell, Baylor, 10/22/05 Caught three touchdown passes 3, Steve Smith, USC, 1/04/05 Kicked three field goals 3, Todd Pegram, Texas A&M, 11/12/05 Had a 70-yard run from scrimmage 80, Jammal Charles, Texas, 10/8/05 Had a 70-yard pass completion 73, Allen Webb to Jordy Nelson, KSU, 10/1/05 50-yard field goal 51, Justin Medlock, UCLA, 9/17/05 **OPPONENT TEAM** 400 yards rushing

409, Nebraska, 11/1/97 **300 yards rushing** 314, Colorado, 10/16/93 400 yards passing 485, Baylor, 12/29/94 300 yards passing 343, Oregon, 9/16/06 500 yards total offense 501, Oregon, 9/16/06 30 first downs 30, Iowa State, 11/13/99 50 points 55, USC, 1/4/05 Scored a safety Kansas State, 9/29/01 Posted a shutout 29-0, Texas A&M, 11/7/98 Held OU under 100 yards rushing 77, Texas, 10/8/05 Held OU under 100 yards passing 94 vs. Texas, 10/8/05 Held OU under 200 total yards 171 vs. Texas, 10/8/05 Blocked a punt Fresno State, 9/13/03 (twice) Blocked a field goal attempt Oregon, 9/16/06

OU SITUATIONAL STATS

| Playing at home | 3-0 |
|--|-----|
| Playing on the road | 0-1 |
| Playing on a neutral field | 0-1 |
| Playing at night | 2-0 |
| Playing during the day | 1-2 |
| OU scores on first possession | 1-0 |
| Opponent scores on first possession | 1-1 |
| OU scores first | 2-0 |
| Opponent scores first | 1-2 |
| OU leads after 1st quarter | 2-0 |
| Opponent leads after 1st quarter | 0-2 |
| Teams are tied after 1st quarter | 1-0 |
| OU leads at halftime | 1-1 |
| Opponent leads at halftime | 0-1 |
| Teams are tied at halftime | |
| OU leads after 3rd quarter | 3-1 |
| Opponent leads after 3rd quarter | 0-1 |
| Game goes to overtime | |
| OU has more total yards | 3-1 |
| Opponent has more total yards | |
| OU has more rushing yards | |
| Opponent has more rushing yards | |
| OU has more passing yards | |
| Opponent has more passing yards | |
| OU has more turnovers | |
| Opponent has more turnovers | |
| Teams have equal turnovers | |
| OU has more penalties | |
| Opponent has more penalties | |
| Teams have equal penalties | |
| OU has more time of possession | |
| Opponent has more time of possession | |
| OU has 100-yard rusher | |
| Opponent has 100-yard rusher | |
| OU scores at least 20 points | |
| Opponent scores at least 20 points | |
| OU throws for 300 yards | |
| Opponent throws for 300 yards | |
| Playing on natural grass | |
| Playing on artificial surface | |
| OU defense scores | |
| Opponent defense scores | |
| OU returns KO/Punt for touchdown | |
| Opponent returns KO/Punt for touchdown | |
| | 20 |

SOONER ROSTER - 14

| No. | Name | Pos. | Ht. | Wt. | Yr. | Hometown (Prev School) | 63 |
|-----|-------------------|------|------|-----|------|--|----|
| 99 | Ah You, C.J. | DE | 6-4 | 275 | Sr. | Highland, Utah (Snow CC) | 9 |
| 42 | Alexander, Rufus | LB | 6-1 | 230 | Sr. | Baton Rouge, La. (Christian Life Acad.) | 2 |
| 84 | Allgood, Ryan | TE | 6-4 | 242 | Fr. | Grove, Okla. (Grove HS) | 62 |
| 20 | Anderson, Rocky | RB | 5-11 | 187 | Fr. | Concordia, Kan. (Concordia HS) | 55 |
| 60 | Bailey, Curtis | OL | 6-6 | 317 | Fr. | Dallas, Texas (Carter HS) | 1 |
| 16 | Baker, Lewis | LB | 6-2 | 210 | Jr. | Carrollton, Texas (Hebron HS) | 85 |
| 44 | Beal, Jeremy | DE | 6-4 | 254 | Fr. | Carrollton, Texas (Creekview HS) | 66 |
| 75 | Beeler, Chase | OL | 6-3 | 276 | Fr. | Jenks, Okla. (Jenks HS) | 4 |
| 97 | Bennett, Cory | DT | 6-2 | 278 | So. | San Antonio, Texas (Roosevelt HS) | 13 |
| 92 | Birdine, Larry | DE | 6-3 | 258 | Sr. | Lawton, Okla. (Eisenhower HS) | 46 |
| 78 | Blackard, Billy | DT | 6-3 | 275 | RFr. | Claremore, Okla. (Claremore HS) | 40 |
| 7 | Baublets, Blake | К | 5-11 | 175 | Fr, | McKinney, Texas (North HS) | 94 |
| 27 | Bothun, Garrett | WR | 5-9 | 173 | Jr. | Rowlett, Texas (Rowlett HS) | 17 |
| 26 | Bowers, Brett | DB | 6-0 | 203 | So. | Jacksonville, Fla. (Trinity Christian Academy) | 93 |
| 14 | Bradford, Sam | QB | 6-5 | 197 | Fr. | Oklahoma City, Okla. (Putnam City North HS) | 16 |
| 70 | Brandon, Cory | OL | 6-7 | 271 | Fr. | Corsicana, Texas (Corsicana HS) | 88 |
| 76 | Braxton, Branndon | OL | 6-6 | 312 | So. | Youngstown, Ohio (Ursuline HS) | 79 |
| 29 | Brown, Chris | RB | 5-10 | 190 | Fr. | Alexandria, La. (Alexandria HS) | 89 |
| 8 | Caleb, Brandon | WR | 6-1 | 196 | Fr. | Atlanta, Ga. (Fork Union Military Acad.) | 77 |
| 18 | Carter, Cortney | DB | 5-10 | 180 | So. | Dallas, Texas (Duncanville HS) | 89 |
| 6 | Carter, Jason | DB | 5-11 | 190 | Sr. | Tulsa, Okla. (Jenks HS) | 7 |
| 20 | Carter, Quinton | DB | 6-1 | 190 | Fr. | Las Vegas, Nev. (Cheyenne HS) | 4 |
| 84 | Chaney, Quentin | WR | 6-4 | 213 | So. | Tulsa, Okla. (Washington HS) | 5 |
| 34 | Clapp, Matt | FB | 6-2 | 244 | So. | Phoenix, Ariz. (Paradise Valley HS) | 82 |
| 22 | Clayton, Keenan | DB | 6-1 | 210 | RFr. | Sulphur Springs, Texas (Sulphur Springs HS) | 23 |
| 31 | Cohen, Michael | Ρ | 6-0 | 205 | Jr. | Houston, Texas (Kilgore College) | 68 |
| 90 | Coleman, Steven | DT | 6-4 | 299 | Jr. | Dallas, Texas (Skyline HS) | 53 |
| 50 | Cooper, Jon | OL | 6-2 | 285 | So. | Fort Collins, Colo. (Fort Collins HS) | 28 |
| 39 | Cox, Collin | WR | 6-1 | 187 | RFr. | Rowlett, Texas (Rowlett HS) | 51 |
| 48 | Crow, Brandon | LB | 6-1 | 220 | Fr. | Comanche, Okla. (Comanche HS) | 49 |
| 87 | Cummings, Aaron | TE | 6-4 | 244 | RFr. | Marlow, Okla. (Bray-Doyle HS) | 8 |
| 31 | Custar, Lance | FB | 6-1 | 215 | So. | Norman, Okla. (Norman HS) | 72 |
| 36 | Dailey, John | DB | 5-11 | 205 | Sr. | Lawton, Okla. (Lawton HS) | 30 |
| 32 | Davis, Alan | FB | 6-2 | 253 | So. | Colleyville, Texas (Heritage HS) | 52 |
| 91 | Dotson, Alonzo | DE | 6-3 | 252 | Jr. | Alief, Texas (Hastings HS) | 74 |
| 83 | Eldridge, Brody | TE | 6-5 | 258 | RFr. | La Cygne, Kan. (Prairie View HS) | 85 |
| 33 | English, Auston | DE | 6-3 | 257 | So. | Canadian, Texas (Canadian HS) | 35 |
| 22 | English, Russell | WR | 5-8 | 170 | So. | Dallas, Texas (Highland Park HS) | 3 |
| 19 | Finley, Joe Jon | TE | 6-6 | 260 | Jr. | Arlington, Texas (Arlington HS) | 81 |
| 15 | Franks, Dominique | DB | 5-11 | 183 | Fr. | Tulsa, Okla. (Union HS) | 54 |
| 52 | Gove, Derrek | RB | 5-9 | 180 | RFr. | Carrolton, Texas (Creekview HS) | 86 |
| 96 | Granger, DeMarcus | DT | 6-3 | 300 | RFr. | Dallas, Texas (Kimball HS) | 80 |
| 18 | Gresham, Jermaine | TE | 6-6 | 250 | Fr. | Ardmore, Okla. (Ardmore HS) | 58 |
| 21 | Gutierrez, Jacob | RB | 5-6 | 187 | Jr. | San Antonio, Texas (Madison HS) | 12 |
| 15 | Halzle, Joey | QB | 6-3 | 198 | So. | Huntington Beach, Calif. (Golden West CC) | 73 |
| 5 | Harris, Nic | DB | 6-3 | 226 | S0. | Alexandria, La. (Alexandria HS) | 24 |
| 10 | Hartley, Garrett | К | 5-9 | 198 | Jr. | Southlake, Texas (Southlake Carroll HS) | 34 |
| 13 | Hayes, Michael | DB | 5-10 | 190 | Fr. | Altus, Okla. (Altus HS) | 14 |
| 40 | Heath, Brad | FB | 6-2 | 220 | S0. | Bedford, Texas (Trinity JC) | 41 |
| 57 | Hesse, Brock | LB | 6-0 | 220 | RFr. | Mesquite, Texas (Poteet HS) | 98 |
| 11 | Holmes, Lendy | DB | 6-1 | 196 | S0. | Dallas , Texas (South Oak Cliff HS) | 71 |
| 64 | Howard, Zac | OL | Fr. | 6-0 | 245 | Shawnee, Okla. (Shawnee HS) | 25 |
| 17 | Huggins, Eric | WR | 6-3 | 195 | RFr. | Conway, S.C. (Conway HS) | 45 |
| 1 | | | | | | | 1 |

| 63 | Hughey, Noah | С | 6-3 | 268 | Fr. | El Reno, Okla. (Redlands CC) |
|----|--------------------|----|------|-----|------|--|
| 9 | Iglesias, Juaquin | WR | 6-1 | 201 | So. | Killeen, Texas (Killeen HS) |
| 2 | Jackson, Brian | DB | 6-1 | 190 | RFr. | De Soto, Texas (De Soto HS) |
| 62 | Jimoh, Tola | DE | 6-0 | 220 | RFR. | Broken Arrow, Okla. (Union HS) |
| 55 | Johnson, Kyle | DS | 6-3 | 230 | So. | Konawa, Okla. (Konawa HS) |
| 1 | Johnson, Manuel | WR | 5-11 | 177 | So. | Gilmer, Texas (Gilmer HS) |
| 85 | Johnson, Tim | DE | 6-5 | 265 | Jr. | Homewood, III. (Northeastern Okla. JC) |
| 66 | Jones, Kevin | OL | 6-4 | 280 | So. | Little Ax, Okla. (East Central Coll.) |
| 4 | Kelly, Malcolm | WR | 6-4 | 217 | So. | Longview, Texas (Longview HS) |
| 13 | Knall, Mike | Ρ | 5-9 | 178 | So. | Scottsdale, Ariz. (Chaparral HS) |
| 46 | Latimer, Zach | LB | 6-1 | 234 | Sr. | Denver, Colo. (Gateway HS) |
| 40 | Lofton, Curtis | LB | 6-0 | 235 | So. | Kingfisher, Okla. (Kingfisher HS) |
| 94 | Macon, Pryce | DE | 6-1 | 260 | Fr. | Corpus Christi, Texas (Carroll HS) |
| 17 | Madu, Mossis | RB | 5-11 | 190 | Fr. | Norman, Okla. (Norman HS) |
| 93 | McCoy, Gerald | DT | 6-4 | 289 | Fr. | Oklahoma City, Okla. (Southeast HS) |
| 16 | McEachern, Hays | QB | 5-11 | 180 | So. | Austin, Texas (Austin HS) |
| 88 | Mensik, Eric | ΤE | 6-5 | 246 | Fr. | Rosenberg, Texas (Terry HS) |
| 79 | Messner, Chris | OL | 6-6 | 280 | Sr. | Frederick, Okla. (Frederick HS) |
| 89 | Moore, Cordero | DT | 6-2 | 297 | RFr. | Mesquite, Texas (Horn HS) |
| 77 | Moore, Sherrone | OL | 6-3 | 297 | Jr. | Derby, Kan. (Butler County CC) |
| 89 | Mokate, Taylor | ΤE | 6-3 | 220 | Fr. | Dallas, Texas (Lake Highlands HS) |
| 7 | Murray, DeMarco | RB | 6-0 | 191 | Fr. | Las Vegas, Nev. (Bishop Gorman Acad.) |
| 4 | Nelson, Jonathan | DB | 5-11 | 176 | Fr. | Mansfield, Texas (Summitt HS) |
| 5 | Nimmo, John | QB | 6-1 | 198 | Fr. | Ponca City, Okla. (Ponca City HS) |
| 82 | Nixon, Laenar | DE | 6-3 | 221 | Sr. | Miami, Fla. (Carol City HS) |
| 23 | Patrick, Allen | RB | 6-0 | 191 | Jr. | Conway, S.C. (Independence CC) |
| 68 | Pendleton, Carl | DT | 6-5 | 269 | Jr. | Sapulpa, Okla. (Sapulpa HS) |
| 53 | Petersen, Kyle | LB | 6-2 | 223 | So. | Plano, Texas (Plano West HS) |
| 28 | Peterson, Adrian | RB | 6-2 | 218 | Jr. | Palestine, Texas (Palestine HS) |
| 51 | Pleasant, Demarrio | LB | 6-2 | 231 | Jr. | Lewisville , Texas (Lewisville HS) |
| 49 | Pleasant, Ian | FB | 5-10 | 215 | Jr. | Alexandria, Va. (West Hills CC) |
| 8 | Reynolds, Ryan | LB | 6-1 | 237 | So. | Las Vegas, Nev. (Bishop Gorman Acad.) |
| 72 | Robinson, George | OL | 6-5 | 330 | So. | Atlanta, Ga. (Washington HS) |
| 30 | Robinson, Lamont | LB | 6-0 | 227 | RFr. | Salem, N.J. (Salem HS) |
| 52 | Shaw, Derek | DS | 6-1 | 210 | Fr. | Sand Springs, Okla. (Charles Page HS) |
| 74 | Simmons, Brian | OL | 6-4 | 293 | RFr. | Raleigh, N.C. (Hargrave Acad.) |
| 85 | Smith, Kolby | ΤE | 6-2 | 241 | So. | Pender, Neb. (Pender HS) |
| 35 | Smith, Jake | LB | 6-2 | 218 | RFr. | Tulsa, Okla. (Jenks HS) |
| 3 | Smith, Reggie | DB | 6-1 | 197 | So. | Edmond, Okla. (Sante Fe HS) |
| 81 | Strong, Fred | WR | 6-1 | 197 | So. | Austin, Texas (Stephen F. Austin HS) |
| 54 | Taggart, Tommy | OL | 6-3 | 285 | So. | Bedford, Texas (Midwestern St.) |
| 86 | Taylor, Adrian | DT | 6-4 | 293 | Fr. | Mansfield, Texas (Mansfield HS) |
| 80 | Tennell, Adron | WR | 6-4 | 184 | Fr. | Irving, Texas (Irving HS) |
| 58 | Thibodeaux, Calvin | DE | 6-1 | 248 | Sr. | Houston, Texas (Westbury HS) |
| 12 | Thompson, Paul | QB | 6-4 | 214 | Sr. | Leander, Texas (Leander HS) |
| 73 | Walker, Brandon | OL | 6-3 | 306 | So. | Detroit, Mich. (Coffeyville CC) |
| 24 | Walker, Marcus | DB | 5-11 | 192 | Jr. | Waco, Texas (Waco HS) |
| 34 | Weyand, Ben | DE | 6-3 | 242 | RFr. | Frisco, Texas (Frisco HS) |
| 14 | Whitson, Carter | WR | 5-11 | 190 | RFr. | Broken Arrow, Okla., (Broken Arrow HS) |
| 41 | Williams, Darien | DB | 6-0 | 197 | Jr. | Mesquite, Texas (North Mesquite HS) |
| 98 | Williams, John | DE | 6-5 | 249 | Jr. | Houston, Texas (Lamar HS) |
| 71 | Williams, Trent | OL | 6-5 | 321 | Fr. | Longview, Texas (Longview HS) |
| 25 | Wolfe, D.J. | DB | 6-0 | 196 | Jr. | Lawton, Okla. (Eisenhower HS) |
| 45 | Zaslaw, Dane | FB | 6-1 | 237 | Jr. | Edmond, Okla. (Memorial HS) |
| | | | | | | · / |

Oklahoma

| Qtr. | Opponent | Time | Scoring Play | Conversion | Play-Yards | TOP | Score |
|------|------------|-------|-------------------------------------|--------------|------------|------|-------|
| 1 | UAB | 8:12 | Finley 21-yard pass from Thompson | Hartley kick | 2-46 | :37 | 7-0 |
| 3 | UAB | 10:32 | Peterson 4-yard run | Hartley kick | 6-39 | 2:20 | 14-7 |
| 3 | UAB | 3:39 | Peterson 69-yard pass from Thompson | Hartley kick | 1-69 | :25 | 21-17 |
| 4 | UAB | 14:13 | Hartley 30-yard field goal | | 5-24 | 1:58 | 24-17 |
| 1 | Washington | 5:46 | Kelly 7-yard pass from Thompson | Hartley kick | 4-22 | 2:06 | 7-7 |
| 2 | Washington | 8:58 | Hartley 44-yard field goal | | 9-36 | 3:22 | 10-10 |
| 2 | Washington | :49 | Hartley 37-yard field goal | | 12-55 | 2:31 | 13-13 |
| 3 | Washington | 11:15 | Kelly 35-yard pass from Thompson | Hartley kick | 7-69 | 1:46 | 20-13 |
| 3 | Washington | 7:02 | Hartley 30-yard field goal | | 5-13 | 2:01 | 23-13 |
| 3 | Washington | :56 | Peterson 17-yard run | Hartley kick | 6-92 | 2:13 | 30-13 |
| 4 | Washington | 2:48 | Peterson 1-yard run | Hartley kick | 9-80 | 4:47 | 37-13 |
| 1 | Oregon | 2:28 | Hartley 41-yard field goal | | 9-44 | 4:40 | 3-'0 |
| 2 | Oregon | 2:01 | Hartley 20-yard field goal | | 7-17 | 4:18 | 6-10 |
| 3 | Oregon | 8:50 | Thompson 1-yard run | Hartley kick | 5-47 | 2:34 | 13-13 |
| 3 | Oregon | 3:48 | Kelly 31-yard pass from Thompson | Hartley kick | 6-73 | 2:55 | 20-13 |
| 4 | Oregon | 12:19 | Peterson 17-yard run | Hartley kick | 7-70 | 2:30 | 27-20 |
| 4 | Oregon | 6:46 | Hartley 20-yard field goal | | 9-32 | 4:50 | 30-20 |
| 4 | Oregon | 3:12 | Hartley 22-yard field goal | | 7-57 | 4:59 | 33-2 |
| 1 | M. Tenn. | 10:54 | Hartley 28-yard field goal | | 7-27 | 2:33 | 3-0 |
| 1 | M. Tenn. | 6:37 | Kelly 18-yard pass from Thompson | Hartley kick | 5-48 | 1:39 | 10-0 |
| 1 | M. Tenn. | 3:28 | Peterson 3-yard run | Hartley kick | 3-76 | :35 | 17-0 |
| 1 | M. Tenn. | 2:58 | Latimer 22-yard interception return | Hartley kick | - | - | 24-0 |
| 2 | M. Tenn. | 14:56 | Peterson 2-yard run | Hartley kick | 5-62 | 1:13 | 31-0 |
| 2 | M. Tenn. | 5:22 | Gresham 22-yard pass from Thompson | Hartley kick | 9-52 | 4:26 | 38-0 |
| 2 | M. Tenn. | 2:32 | Peterson 7-yard run | Hartley kick | 5-24 | 2:38 | 45-0 |
| 3 | M. Tenn. | 12:37 | Iglesias 15-yard pass from Thompson | Hartley kick | 5-67 | 2:06 | 52-0 |
| 4 | M. Tenn. | 12:55 | Smith 61-yard punt return | Hartley kick | - | - | 59-0 |
| 2 | Texas | 7:41 | Peterson 29-yard run | Hartley kick | 3-75 | :51 | 7-7 |
| 2 | Texas | :04 | Hartley 35-yard field goal | | 9-63 | 5:30 | 7-10 |

Opponent

| Qtr. | Opponent | Time | Scoring Play | Conversion | Play-Yards | TOP | Score |
|------|------------|-------|--------------------------------------|-----------------|------------|------|-------|
| 2 | UAB | 7:17 | White 5-yard run | Mullins kick | 15-80 | 7:26 | 7-7 |
| 3 | UAB | 7:37 | White 24-yard reception | Waters kick | 6-74 | 2:46 | 14-14 |
| 3 | UAB | 4:16 | Swayze 32-yard field goal | | 5-29 | 2:29 | 17-14 |
| 1 | Washington | 12:16 | James 54-yard run | Braunstein kick | 1-54 | :15 | 7-0 |
| 2 | Washington | 13:06 | Braunstein 32-yard field goal | | 9-47 | 3:22 | 10-7 |
| 2 | Washington | 3:31 | Braunstein 24-yard field goal | | 13-73 | 5:21 | 13-10 |
| 4 | Washington | 1:27 | Shackelford 2-yard pass from Bonnell | Braunstein kick | 6-63 | 1:11 | 20-37 |
| 1 | Oregon | 13:39 | Stewart 3-yard run | Martinez kick | 4-76 | 1:21 | 7-0 |
| 1 | Oregon | 7:08 | Martinez 22-yard field goal | | 12-68 | 4:24 | 10-0 |
| 2 | Oregon | 0:00 | Martinez 48-yard field goal | | 10-49 | 2:01 | 13-6 |
| 4 | Oregon | 14:49 | Williams 30-yard pass from Dixon | Martinez kick | 11-87 | 3:59 | 20-20 |
| 4 | Oregon | 1:12 | Dixon 16-yard run | Martinez kick | 8-65 | 2:00 | 27-33 |
| 4 | Oregon | :46 | Paysinger 23-yard pass from Dixon | Martinez kick | 2-52 | :26 | 34-33 |
| 1 | Texas | 7:47 | Young 15-yard run | Johnson kick | 9-62 | 4:42 | 7-0 |
| 3 | Texas | 12:13 | Sweed 33-yard pass from McCoy | Johnson kick | 3-52 | 1:00 | 14-10 |
| 3 | Texas | 2:46 | Shipley 7-yard pass from McCoy | Johnson kick | 11-79 | 5:14 | 21-10 |
| 4 | Texas | 10:37 | Ross 3-yard fumble recovery | Johnson kick | - | - | 28-10 |

| GAME TH | HREE - | TEXAS - (| OCT. 7, 20 |)06 | | | | | | STARTE | RS - <u>16</u> |
|-------------------|---------|-----------|------------|-----------|-------------|----------|-----------|----------|----------|-------------|----------------|
| Offense | WR | LT | LG | С | RG | RT | TE | RB | QB | WR | FL |
| UAB | Kelly | Messner | Robinson | Cooper | Walker | Braxton | Finley | Peterson | Thompson | Eldridge# | Iglesias |
| Washington | Kelly | Messner | Robinson | Cooper | Walker | Braxton | Finley | Peterson | Thompson | Strong | Iglesias |
| Oregon | Kelly | Messner | Robinson | Cooper | Walker | Braxton | Finley | Peterson | Thompson | Pleasant* | Iglesias |
| Middle Tenn. | Kelly | Messner | Robinson | Beeler | Walker | Braxton | Finley | Peterson | Thompson | Eldridge# | Iglesias |
| Texas | Kelly | Messner | Robinson | Cooper | Walker | Braxton | Finley | Peterson | Thompson | Eldridge# | Iglesias |
| Iowa State | | | | | | | | | | | |
| Colorado | | | | | | | | | | | |
| Missouri | | | | | | | | | | | |
| Texas A&M | | | | | | | | | | | |
| Texas Tech | | | | | | | | | | | |
| Baylor | | | | | | | | | | | |
| Okla. State | | | | | | | | | | | |
| *fullback, #tight | t end | | | | | | | | | | |
| | | | | | | | | | | | |
| Defense | DE | DT | DT | DE | SLB | MLB | WLB | СВ | SS | FS | СВ |
| UAB | Birdine | Pendleton | Bennett | Ah You | D. Pleasant | Latimer | Alexander | Smith | Clayton | D. Williams | Wolfe |
| Washington | Birdine | Pendleton | Coleman | Ah You | D. Pleasant | Latimer | Alexander | Smith | Clayton | D. Williams | Wolfe |
| Oregon | Birdine | Coleman | Bennett | Ah You | Harris& | Latimer | Alexander | Smith | Carter | D. Williams | Holmes |
| Middle Tenn. | Birdine | Coleman | Bennett | Ah You | Harris& | Latimer | Alexander | Walker | Smith | D. Williams | Holmes |
| Texas | Birdine | Coleman | Bennett | Ah You | Pleasant | Latimer | Alexander | Walker | Smith | D. Williams | Wolfe |
| Iowa State | | | | | | | | | | | |
| Colorado | | | | | | | | | | | |
| Missouri | | | | | | | | | | | |
| Texas A&M | | | | | | | | | | | |
| Texas Tech | | | | | | | | | | | |
| Baylor | | | | | | | | | | | |
| Okla. State | | | | | | | | | | | |
| & - nickel back | | | | | | | | | | | |
| | | | | | | | | | | | |
| Specialists | KO | РК | Р | Н | PR | KR | KR | LS | | | |
| UAB | Hartley | Hartiley | Cohen | McEachern | Smith | Igelsias | Smith | Shaw | | | |
| Washington | Hartley | Hartiley | Cohen | McEachern | Smith | Igelsias | Smith | Shaw | | | |
| Oregon | Hartley | Hartley | Cohen | McEachern | Smith | Peterson | Smith | Shaw | | | |
| Middle Tenn. | Hartley | Hartley | Cohen | McEachern | Smith | Iglesias | Smith | Shaw | | | |
| Texas | Hartley | Hartley | Cohen | McEachem | Smith | Peterson | Smith | Shaw | | | |
| Iowa State | | | | | | | | | | | |
| | | | | | | | | | | | |
| Colorado | | | | | | | | | | | |

Texas Tech Baylor

Okla. State

Texas A&M

| GAME TH | HREE - T | EXAS - | OCT. 7, | 2006 | | | | | | PLA | YER PAR | RTICIPATION |
|---------------------|-----------------|-------------|-------------|-----------------|--------------|----------|-------|----------|-----|------|---------|-------------|
| Players | UAB | Wash. | Oregon | MT | Texas | lowa St. | Colo. | Missouri | A&M | Tech | Baylor | Okla. St. |
| Ah You | S-DE | S-DE | S-DE | S-DE | S-DE | | | | | | | |
| Alexander | S-WLB | S-WLB | S-WLB | S-WLB | S-WLB | | | | | | | |
| Baker | Х | Х | Х | Х | Х | | | | | | | |
| Beeler | dnp | dnp | Х | S-C | Х | | | | | | | |
| Bennett | S-DT | X | S-DT | S-DT | S-DT | | | | | | | |
| Blackard | dnp | Х | dnp | dnp | dnp | | | | | | | |
| Bowers | dnp | dnp | dnp | dnp | X | | | | | | | |
| Brandon | dnp | dnp | dnp | dnp | Х | | | | | | | |
| Braxton | S-RT | S-RT | S-RT | S-RT | S-RT | | | | | | | |
| Caleb | X | X | X | X | X | | | | | | | |
| 2. Carter | X | X | dnp | dnp | dnp | | | | | | | |
| Chaney | dnp | dnp | dnp | dnp | <u>х</u> | | | | | | | |
| Clapp | <u>х</u> | dnp | dnp | dnp | X X | | | | | | | |
| Clayton | S-SS | S-SS | Х | <u>ипр</u> Х | X | | | | | | | |
| Cohen | <u> </u> | S-P | S-P | S-P | × × | | | | | | | |
| Coleman | <u>З-Р</u> Х | S-P S-DT | S-P S-DT | S-P S-DT | S-DT | | | | | | | |
| Cooper | x S-C | S-DT S-C | S-C | dnp | S-C | | | | | | | |
| Eldridge | S-C S-TE | | | S-TE | S-C S-TE | | | | | | | |
| | S-TE S-TE | x S-TE | x S-TE | S-TE S-TE | S-TE S-TE | | | | | | | |
| inley | | | | | | | | | | | | |
| Granger | Х | X | X | X | Х | | | | | | | |
| Gresham | Х | Х | Х | Х | Х | | | | | | | |
| Gutierrez | Х | Х | X | X | Х | | | | | | | |
| larris | Х | Х | S-NB | S-NB | Х | | | | | | | |
| lartley | S-K | S-K | S-K | S-K | S-K | | | | | | | |
| lolmes | Х | Х | S-CB | S-CB | Х | | | | | | | |
| glesias | S-FL | S-FL | S-FL | S-FL | S-FL | | | | | | | |
| lohnson | dnp | Х | Х | Х | Х | | | | | | | |
| Celly | S-WR | S-WR | S-WR | S-WR | S-WR | | | | | | | |
| Knall | Х | dnp | dnp | Х | Х | | | | | | | |
| atimer | S-MLB | S-MLB | S-MLB | S-MLB | S-MLB | | | | | | | |
| ofton | Х | Х | Х | Х | Х | | | | | | | |
| /IcEachern | S-H | S-H | S-H | S-H | S-H | | | | | | | |
| lessner | S-LT | S-LT | S-LT | S-LT | S-LT | | | | | | | |
| loore | dnp | Х | dnp | Х | Х | | | | | | | |
| Patrick | x | Х | x | Х | Х | | | | | | | |
| Pendleton | S-DT | S-DT | Х | Х | Х | | | | | | | |
| Peterson | S-RB | S-RB | S-RB | S-RB | S-RB | | | | | | | |
| . Pleasant | S-SLB | S-SLB | Х | Х | S-SLB | | | | | | | |
| Pleasant | Х | Х | S-FB | Х | Х | | | | | | | |
| Robinson | S-LG | S-LG | S-LG | S-LG | S-LG | | | | | | | |
| ihaw | S-DS | S-DS | S-DS | S-DS | S-DS | | | | | | | |
| Smith | S-CB | S-CB | S-CB | S-SS | S-SS | | | | | | | |
| Strong | X | S-WR | X | X | dnp | | | | | | | |
| ennell | X X | X | X X | X X | X | | | | | | | |
| hibodeaux | X X | X X | X X | X X | X X | | | | | | | |
| hompson | S-QB | S-QB | S-QB | S-QB | S-QB | | | | | | | |
| B. Walker | S-QB | S-QB | S-RG | S-RG | S-QB | | | | | | | |
| | | | | S-RG S-CB | S-RG S-CB | | | | | | | |
| A. Walker | <u>Х</u> | x S-FS | X | | | | | | | | | |
|). Williams | S-FS | | S-FS | S-FS | S-FS | | | | | | | |
| . Williams | X | X | X | X | Х | | | | | | | |
| . Williams Volfe | dnp | dnp | dnp | dnp | X | | | | | | | |
| Alolto | S-CB | S-CB | dnp | Х | S-CB | | | | | | | |

INDIVIDUAL GAME-BY-GAME STATISTICS - 18

Rushing (Att.-Yards-TD)

| | Iglesias | Johnson | Patrick | P'son | Th'son |
|-------------|----------|---------|----------|----------|----------|
| UAB | - | - | 24-143-1 | 4-6-0 | - |
| Washington | - | - | 32-165-2 | 2-11-0 | - |
| Oregon | 1-2-0 | - | 1-1-0 | 34-211-1 | 7-(-7)-1 |
| M. Tenn. | - | - | 13-52-0 | 27-128-3 | 1-(-5)-0 |
| Texas | - | 1-9-0 | 2-2-0 | 25-109-1 | 7-18-0 |
| Iowa State | | | | | |
| Colorado | | | | | |
| Missouri | | | | | |
| Texas A&M | | | | | |
| Texas Tech | | | | | |
| Baylor | | | | | |
| Oklahoma St | | | | | |

| Kicking | | | | | | |
|--------------|-----|---------------------|-----|-------------------------|----|--------|
| Hartley | FG | FG Seq. | PAT | КО | ΤВ | Ret. |
| UAB | 1-1 | 30g | 3-3 | 65, 65, 64, 65, 65 | 2 | 3-24.3 |
| Washington | 3-3 | 44g, 37g, 30g | 4-4 | 65,65,65,65,65,65,65,37 | 7 | 1-14.0 |
| Oregon | 4-5 | 41g,20g,20g,22g,44b | 3-3 | 65,65,65,52,60,57,65 | 1 | 5-18.4 |
| M. Tenn. | 1-1 | 28g | 8-8 | 65 (5),62,,53,56,62,59 | 4 | 6-18.0 |
| Texas | 1-1 | 35g | 1-1 | | | |
| Iowa State | | | | | | |
| Colorado | | | | | | |
| Missouri | | | | | | |
| Texas A&M | | | | | | |
| Texas Tech | | | | | | |
| Baylor | | | | | | |
| Oklahoma St. | | | | | | |

| Passing (C | ompAttIntYards-TD) | Passing (CompAttIntYards-TD) | | | | | |
|--------------|--------------------|------------------------------|--|--|--|--|--|
| | Thompson | | | | | | |
| UAB | 14-24-2-227-2 | | | | | | |
| Washington | 21-33-2-272-2 | | | | | | |
| Oregon | 13-23-0-174-1 | | | | | | |
| M. Tenn. | 13-18-0-257-3 | | | | | | |
| Texas | 27-15-2-209-0 | | | | | | |
| Iowa State | | | | | | | |
| Colorado | | | | | | | |
| Missouri | | | | | | | |
| Texas A&M | | | | | | | |
| Texas Tech | | | | | | | |
| Baylor | | | | | | | |
| Oklahoma St. | | | | | | | |

| Punting | | | | | | | | |
|------------|-----|------|------|-----|------|------|-----|------|
| Cohen | No. | Avg. | Long | 50+ | I-20 | I-10 | I-5 | Ret. |
| UAB | 3 | 40.7 | 47 | - | 1 | - | - | - |
| Washington | 3 | 44.3 | 53 | 1 | 1 | 1 | 1 | 2-15 |
| Oregon | 5 | 45.6 | 55 | 2 | 1 | 1 | 0 | 3-22 |
| Texas | 4 | 35.0 | 43 | - | 0 | - | - | - |
| Knall | No. | Avg. | Long | 50+ | I-20 | I-10 | I-5 | Ret. |
| UAB | 1 | 38.0 | 38 | - | - | - | - | - |
| M. Tenn | 2 | 28.5 | 31 | - | 2 | 1 | 1 | - |
| Texas | 1 | 30.0 | 30 | - | 1 | - | - | - |

Receiving (Rec.-Yards-TD)

| | Eldridge | Finley | Gresham | Iglesias | Johnson | Kelly | Peterson | Pleasant | Smith | Strong | Tennell | |
|--------------|----------|--------|---------|----------|---------|---------|----------|----------|--------|--------|---------|---|
| UAB | - | 4-79-1 | 1-14-0 | 2-10-0 | - | 3-28-0 | 1-69-1 | - | - | 3-27-0 | - | |
| Washington | - | 2-38-0 | - | 5-44-0 | 1-6-0 | 6-121-2 | 2-6-0 | - | 1-12-0 | 4-45-0 | - | |
| Oregon | 1-10-0 | - | - | 5-78-0 | 1-6-0 | 5-78-1 | - | 2-13-0 | - | 1-1-0 | - | |
| M. Tenn. | - | - | 1-22-1 | 4-56-1 | 2-22-0 | 5-164-1 | 1-(-3)-0 | - | - | - | 1-11 | |
| Texas | - | 2-3-0 | 1-41-0 | 5-69-0 | 4-55-0 | 2-31-0 | 1-10-0 | - | - | - | - | |
| Iowa State | | | | | | | | | | | | |
| Colorado | | | | | | | | | | | | |
| Missouri | | | | | | | | | | | | - |
| Texas A&M | | | | | | | | | | | | |
| Texas Tech | | | | | | | | | | | | |
| Baylor | | | | | | | | | | | | - |
| Oklahoma St. | | | | | | | | | | | | |

| Kickoff Ret | urns (Ret | Yards-TD | Kickoff Returns (RetYards-TD-Long) | | | | | | |
|--------------------|-----------|-----------|------------------------------------|--|--|--|--|--|--|
| | Iglesias | Peterson | Smith | | | | | | |
| UAB | 3-96-0-33 | - | 1-18-0-18 | | | | | | |
| Washington | 1-31-0-31 | - | 1-22-0-22 | | | | | | |
| Oregon | - | 3-68-0-28 | 1-55-0-55 | | | | | | |
| M. Tenn. | - | - | 1-15-0-15 | | | | | | |
| Texas | - | 4-94-0-59 | 1-14-0-14 | | | | | | |
| Iowa State | | | | | | | | | |
| Colorado | | | | | | | | | |
| Missouri | | | | | | | | | |
| Texas A&M | | | | | | | | | |
| Texas Tech | | | | | | | | | |
| Baylor | | | | | | | | | |
| Oklahoma St. | | | | | | | | | |

| | Smith | |
|--------------|---------------|--|
| UAB | 6-67-0-27 | |
| Washington | 3-75-0-62 | |
| Oregon | 1-(-3)-0-(-3) | |
| M. Tenn. | 3-68-1-61 | |
| Texas | 2-(-3)-0-0 | |
| Iowa State | | |
| Colorado | | |
| Missouri | | |
| Texas A&M | | |
| Texas Tech | | |
| Baylor | | |
| Oklahoma St. | | |

INDIVIDUAL GAME-BY-GAME STATISTICS - 19

| | | | | | _ | | | | | | | |
|------------------------|--------|------------|--------|----------|--------|----------|----------|----------|-----|------|--------|-----------|
| Tackles (UT-AT-TT) | UAB | Washington | Oregon | M. Tenn. | Texas | Iowa St. | Colorado | Missouri | A&M | Tech | Baylor | Okla. St. |
| Ah You | 0-1-1 | 2-1-3 | 1-0-1 | 0-1-1 | 3-5-8 | | | | | | | |
| Alexander | 4-6-10 | 5-6-11 | 4-3-7 | 5-3-8 | 2-2-4 | | | | | | | |
| Baker | 1-0-1 | 1-1-2 | 2-0-2 | 2-1-3 | - | | | | | | | |
| Bennett | 3-3-6 | 0-1-1 | 0-3-3 | 1-0-1 | - | | | | | | | |
| Birdine | 4-3-7 | 1-4-5 | 1-1-2 | 0-1-1 | 0-1-1 | | | | | | | |
| J. Carter | - | 2-4-6 | 7-3-10 | 2-0-2 | - | | | | | | | |
| Q. Carter | 0-1-1 | - | - | - | - | | | | | | | |
| Clayton | 1-3-4 | 0-1-1 | - | - | - | | | | | | | |
| Coleman | 0-2-2 | 0-1-1 | 1-0-1 | 0-1-1 | 2-0-2 | | | | | | | |
| Cooper | - | 0-1-1 | - | - | - | | | | | | | |
| Dotson | - | - | 1-0-1 | 0-1-1 | - | | | | | | | |
| Finley | 0 | 0-1-1 | - | - | 0-1-1 | | | | | | | |
| Granger | 0-2-2 | 1-1-2 | 0-2-2 | 1-0-1 | - | | | | | | | |
| Gutierrez | - | 0-1-1 | 1-0-1 | 0-1-1 | - | | | | | | | |
| Harris | 0-3-3 | 3-3-6 | 5-3-8 | 3-0-3 | 4-1-5 | | | | | | | |
| Holmes | - | 1-0-1 | 1-1-2 | 0-3-3 | - | | | | | | | |
| Latimer | 4-6-10 | 5-4-9 | 2-3-5 | 4-0-4 | 3-2-5 | | | | | | | |
| Lofton | 1-0-1 | 0-1-1 | 1-0-1 | 2-3-5 | - | | | | | | | |
| Patrick | 2-0-2 | - | 0-0-0 | 1-0-1 | - | | | | | | | |
| Pendleton | - | - | - | 1-1-2 | 1-1-2 | | | | | | | |
| Pleasant | - | 0-1-1 | 1-0-1 | 0-1-1 | 1-2-3 | | | | | | | |
| Smith | 5-1-6 | 0-1-1 | 4-3-7 | 1-0-1 | 2-1-3 | | | | | | | |
| Thibodeaux | 0-4-4 | 3-2-5 | 1-1-2 | 0-0-0 | 3-2-5 | | | | | | | |
| Walker | - | - | - | 1-0-1 | 0-3-3 | | | | | | | |
| D. Williams | 4-1-5 | 7-6-13 | 1-0-1 | 1-4-5 | 1-0-1 | | | | | | | |
| J.Williams | - | - | - | 0-1-1 | 2-0-2 | | | | | | | |
| Wolfe | 1-3-4 | 1-1-2 | - | 1-0-1 | 1-4-5 | | | | | | | |
| Tackles for Loss-Yards | | | | | | | | | | | | |
| Ah You | - | | 1-1 | - | 2-2 | | | | | | | |
| Alexander | 1-4 | 1-1 | - | 5-8 | - | | | | | | | |
| Baker | - | - | - | 1-2 | - | | | | | | | |
| Birdine | 2-2 | 1-1 | 1-7 | 1-2 | 1-1 | | | | | | | |
| Clayton | 1-1 | - | - | - | - | | | | | | | |
| Coleman | - | - | - 1-4 | - | 2-16 | | | | | | | |
| Granger | - | - | 1-4 | - 1-3 | - 2-10 | | | | | | | |
| Harris | - | 2-11 | 1-1 | 1-3 | - | | | | | | | |
| Holmes | - | Z-11 | 1-5 | 1-4 | - | | | | | | | |
| Latimer | - 1-1 | - 2-4 | 1-1 | 2-18 | | | | | | | | |
| Smith | 1-1 | 1-2 | - | - 2-18 | - | | | | | | | |
| Thibodeaux | | | | | | | | | | | | |
| D.Williams | - | - | 2-4 | - | 3-10 | | | | | | | |
| | - | - | - | 1-1 | - | | | | | | | |
| Wolfe | - | - | - | - | 1-1 | | | | | | | |
| Sacks | | | | | | | | | | | | |
| Alexander | 1-4 | - | - | - | - | | | | | | | |
| Birdine | - | - | 1-7 | - | - | | | | | | | |
| Coleman | - | - | - | - | 1-15 | | | | | | | |
| Harris | - | - | - | 1-4 | - | | | | | | | |
| 1101113 | | | | | | | | | | | | |

| Fumble Recoveries | | | | | | |
|-------------------|----------------------|--|--|--|--|--|
| | Player | | | | | |
| UAB | Wolfe, 1-0 | | | | | |
| Washington | D. Pleasant, 1-0 | | | | | |
| Oregon | Baker, D. Will., 1-0 | | | | | |
| Middle Tennessee | Alex., Holmes, Thib. | | | | | |
| Texas | na | | | | | |
| Iowa State | | | | | | |
| Colorado | | | | | | |
| Missouri | | | | | | |
| Texas A&M | | | | | | |
| Texas Tech | | | | | | |
| Baylor | | | | | | |
| Oklahoma St. | | | | | | |
| | | | | | | |

| d |
|--------------------|
| Player |
| D. Williams, 1 |
| Latimer, 1 |
| Alexander, Birdine |
| Alexander, Lofton |
| na |
| |
| |
| |
| |
| |
| |
| |
| |

| Interceptions | |
|------------------|-----------------|
| | Player |
| UAB | na |
| Washington | na |
| Oregon | Harris, 2 |
| Middle Tennessee | Latimer, Harris |
| Texas | nalowa State |
| Colorado | |
| Missouri | |
| Texas A&M | |
| Texas Tech | |
| Baylor | |
| Oklahoma St. | |
| | |
| | |

| Pass Defle | ections |
|--------------|--------------------------------|
| | Player |
| UAB | Clayton, 1 |
| Washington | Alex. 2, D. Will., Wolfe 1 |
| Oregon Walke | er 4, Smith 2, Benn., Carter 1 |
| Middle Tenn. | Holm. 2, Lat., Har., Wol. |
| Texas | 1, Ah You, Smith, Wolfe |
| Iowa State | |
| Colorado | |
| Missouri | |
| Texas A&M | |
| Texas Tech | |
| Baylor | |
| Oklahoma St. | |
| · | |

MISCELLANEOUS STATISTICS - 20

OU Field Position

| | Drives | Avg. Start | Inside 20 | Past 50 |
|------------------|--------|------------|-----------|---------|
| UAB | 13 | 37 | 0 | 3 |
| Washington | 13 | 32 | 2 | 2 |
| Oregon | 13 | 42 | - | 4 |
| Middle Tennessee | 15 | 49 | 1 | 7 |
| Texas | 12 | 25 | 4 | 1 |
| Iowa State | | | | |
| Colorado | | | | |
| Missouri | | | | |
| Texas A&M | | | | |
| Texas Tech | | | | |
| Baylor | | | | |
| Oklahoma St. | | | | |

| OU Drive Sta | tistic | :S | | | | | |
|------------------|--------|---------|------|-------|------|----|------|
| | No. | 3 & Out | Pct. | Score | Pct. | TD | Pct. |
| UAB | 14 | 3 | .214 | 4 | .286 | 3 | .214 |
| Washington | 13 | 1 | .076 | 7 | .538 | 4 | .308 |
| Oregon | 13 | 3 | .231 | 7 | .538 | 3 | .231 |
| Middle Tennessee | 15 | - | .000 | 9 | .600 | 8 | .533 |
| Texas | 12 | 3 | .250 | 2 | .167 | 1 | .083 |
| Iowa State | | | | | | | |
| Colorado | | | | | | | |
| Missouri | | | | | | | |
| Texas A&M | | | | | | | |
| Texas Tech | | | | | | | |
| Baylor | | | | | | | |
| Oklahoma State | | | | | | | |

| | Inside 20 | TD | Run/Pass | TD Pct. | FG | Score Pct |
|------------------|-----------|----|----------|---------|----|-----------|
| UAB | 3 | 1 | 1/0 | .333 | 1 | .667 |
| Washington | 5 | 3 | 2/1 | .600 | 2 | 1.000 |
| Oregon | 6 | 1 | 1/0 | .167 | 4 | .667 |
| Middle Tennessee | 7 | 5 | 3/2 | .714 | 1 | .857 |
| Texas | 1 | 1 | 0/0 | 1.000 | 1 | 1.000 |
| Iowa State | | | | | | |
| Colorado | | | | | | |
| Missouri | | | | | | |
| Texas A&M | | | | | | |
| Texas Tech | | | | | | |
| Baylor | | | | | | |
| Oklahoma State | | | | | | |

| Goal to Go | | | | | | | | |
|-------------|----------------|----------------|--|--|--|--|--|--|
| Game | OU | Орр. | | | | | | |
| UAB | 1-1 (TD) | 1-1 (TD) | | | | | | |
| Washington | 6-6 (1TD,5FG) | 3-3 (2TD,1FG) | | | | | | |
| Oregon | 3-3 (2FG, 1TD) | 2-2 (1TD, 1TD) | | | | | | |
| M. Tenn. | 4-5 (3TD,FG) | - | | | | | | |
| Texas | - | 1-1 (TD) | | | | | | |
| Iowa State | | | | | | | | |
| Colorado | | | | | | | | |
| Missouri | | | | | | | | |
| Texas A&M | | | | | | | | |
| Texas Tech | | | | | | | | |
| Baylor | | | | | | | | |
| Oklahoma St | | | | | | | | |

| Game | OU | Opp. |
|----------------|-------|------|
| UAB | - | 3 |
| Washington | 7 | 3 |
| Oregon | 16 | - |
| Middle Tenness | ee 21 | - |
| Texas | 0 | 7 |
| lowa State | | |
| Colorado | | |
| Missouri | | |
| Texas A&M | | |
| Texas Tech | | |
| Baylor | | |
| Oklahoma St. | | |

| | Drives | Avg. Start | Inside 20 | Past 50 |
|------------------|--------|------------|-----------|---------|
| UAB | 13 | 25 | 3 | 2 |
| Washington | 14 | 31 | 1 | 1 |
| Oregon | 14 | 25 | 2 | - |
| Middle Tennessee | 15 | 20 | 4 | - |
| Texas | 13 | 33 | 2 | 1 |
| Iowa State | | | | |
| Colorado | | | | |
| Missouri | | | | |
| Texas A&M | | | | |
| Texas Tech | | | | |
| Baylor | | | | |
| Oklahoma St. | | | | |
| | | | | |

| | No. | 3 & Out | Pct. | Score | Pct. | TD | Pct. |
|------------------|-----|---------|------|-------|------|----|------|
| UAB | 13 | 8 | .615 | 3 | .230 | 2 | .153 |
| Washington | 14 | 3 | .214 | 4 | .286 | 2 | .143 |
| Oregon | 14 | 2 | .143 | 6 | .429 | 4 | .286 |
| Middle Tennessee | 15 | 4 | .267 | - | .000 | - | .000 |
| Texas | 13 | 6 | .461 | 3 | .231 | 3 | .231 |
| Iowa State | | | | | | | |
| Colorado | | | | | | | |
| Missouri | | | | | | | |
| Texas A&M | | | | | | | |
| Texas Tech | | | | | | | |
| Baylor | | | | | | | |
| Oklahoma State | | | | | | | |

| Opponent Red Zone Statistics | | | | | | | | | | |
|------------------------------|-----------|----|----------|---------|----|-----------|--|--|--|--|
| | Inside 20 | TD | Run/Pass | TD Pct. | FG | Score Pct | | | | |
| UAB | 2 | 1 | 1/0 | .333 | 1 | .500 | | | | |
| Washington | 4 | 1 | 1/1 | .250 | 2 | .750 | | | | |
| Oregon | 3 | 2 | 1/1 | .667 | 1 | .333 | | | | |
| Middle Tennessee | - | - | - | .000 | - | .000 | | | | |
| Texas | 2 | 2 | 1/1 | 1.000 | 0 | 1.000 | | | | |
| Iowa State | | | | | | | | | | |
| Colorado | | | | | | | | | | |
| Missouri | | | | | | | | | | |
| Texas A&M | | | | | | | | | | |
| Texas Tech | | | | | | | | | | |
| Baylor | | | | | | | | | | |
| Oklahoma State | | | | | | | | | | |

| Thirc | d Dow | 'n | | | | | | | | |
|----------|----------|---------|--------|---------|---------|---------|---------|--------|---------|---------|
| Game | 3-1 | 3-2 | 3-3 | 3-4 | 3-5 | 3-6 | 3-7 | 3-8 | 3-9 | 3-10+ |
| UAB | 1-1/na | na/1-1 | 0-1/na | 1-1/na | na/0-1 | 1-2/1-1 | na/0-1 | na | 0-3/na | 0-3/0-6 |
| Wash. | na/1-1 | na | na/0-1 | 1-1/0-1 | 1-1/na | 1-1/na | 1-1/1-1 | na/1-1 | 0-3/na | 1-5/2-9 |
| Oregon | 1-1/2-2 | 1-2/1-1 | /1-1 | 1-1/2-3 | na | 0-1/0-1 | na | /0-1 | 1-2/0-1 | 1-8/1-3 |
| M. Tenn | . 1-1/na | na/na | 0-1/na | 1-2/0-1 | 1-1/0-1 | na/na | na/na | 0-1/na | na/0-1 | 1-3/1-7 |
| Texas | 1-1/na | 0-1/na | na/0-1 | 0-1/1-3 | na/na | 1-1/na | 0-1/1-1 | 2-2/na | 2-2/0-1 | 0-4/0-3 |
| lowa St. | | | | | | | | | | |
| Colo. | | | | | | | | | | |
| Missour | i | | | | | | | | | |
| A&M | | | | | | | | | | |
| Tech | | | | | | | | | | |
| Baylor | | | | | | | | | | |
| Okla. St | | | | | | | | | | |

GAME SUMMARIES - 21

No. 5/10 Oklahoma 24, UAB 17 Sept. 2 @ Norman, Okla.

NORMAN, Okla. -- Adrian Peterson rushed for one touchdown and caught another as Oklahoma withstood a stubborn UAB team, 24-17. A crowd of 84,555, the largest ever to see an OU opener, witnessed the game.

Like the 2005 opener, when the Sooners lost to TCU, 17-10, Oklahoma committed four turnovers. Peterson had one of those, a fumble, but atoned with a four-yard touchdown run and a 69-yard TD reception.

Paul Thompson got the start at quarterback and was impressive. He completed eight of his first 10 and finished 14-of-24 for 227 yards. He was picked off twice, but also had a pair of scoring tosses.

OU trailed only once, 17-14, but scored on its first play after falling behind on the swing pass from Thompson to Peterson.

The two teams combined for just 110 plays, a record for fewest plays in a game over the last 50 seasons.

| Score by Quarters | 1 | 2 | 3 | 4 | Score |
|-------------------|---|---|----|-----|-------|
| UAB | 0 | 7 | 10 | 0 - | 17 |
| Oklahoma Sooners | 7 | 0 | 14 | 3 - | 24 |

Scoring Summary:

First Quarter

8:12 -- OU -- Finley 21 yd pass from Thompson (Hartley kick), 2-46, TOP 0:37, UAB 0 - OU 7 Second Quarter

7:17 -- UAB -- White 5 yd run (Mullins kick), 15-80, TOP 7:26, UAB 7 - OU 7

Third Quarter

10:32 -- OU -- Peterson 4 yd run (Hartley kick), 6-39, TOP 2:20, UAB 7 - OU 14

7:37 -- UAB -- White 24 yd pass from Hunt (Waters kick), 6-74, TOP 2:46, UAB 14 - OU 14

4:16 -- UAB -- Waters 32 yd field goal, 5-29, TOP 2:29, UAB 17 - OU 14

3:39 -- OU -- Peterson 69 yd pass from Thompson (Hartley kick), 1-69, TOP 0:25, UAB 17 - OU 21 Fourth Quarter

14:13 -- OU -- Hartley 30 yd field goal, 5-24 yards, TOP 1:58, UAB 17 - OU 24

RUSHING: UAB - Hunt 15-65, Burks 13-38, White 9-23, Elliott 1-5, Williams 1-5; OU - Peterson 24-139, Thompson 4-6. **PASSING:** UAB - Hunt 15-9-0-149-1; Williams 2-2-0-20-0. OU - Thompson 24-14-2-227-2.

RECEIVING: UAB - White 4-53-1, Edwards 2-62, Slaughter 2-12, Elliott 1-28, Erwin 1-11, Sigler 1-3, OU - Finley 4-79-1, Kelly 3-28, Strong 3-27, Iglesias 2-10, Peterson 1-69-1, Gresham 1-14. INTERCEPTIONS: UAB - Sanders 1-0, Felder 1-0, OU - na.

TACKLE LEADERS: UAB - Evans, King - 7; OU - Alexander, Latimer - 10 SACKS: UAB - Register 1-3; OU - Alexander 1-4

No. 10/15 Oklahoma 37, Washington 20 Sept. 9 @ Norman, Okla.

NORMAN, Okla. -- Paul Thompson threw for a career-high 227 yards and Adrian Peterson plowed through Washington's defense for 165 more as Oklahoma thwarted Washington before a gathering of 85,577.

Washington scored on its first play from scrimmage, a 54-yard bolt by Kenny James before the teams settled into a tight first half. The score was tied at 13-all at halftime.

The Sooners then put the game away with 24 unanswered points. The flurry started with a 35-yard pass from Thompson to Kelly, their second hook-up of the day for a touchdown.

Garrett Hartley then added the third of his three field goals before Peterson ran in from 17 yards and one yard to settle the issue.

Kelly posted six grabs for a career-high 121 yards. Hartley made all three field goals, all four PAT kicks and launched touchbacks on seven of his eight kickoffs (the exception was a sky kick in the fourth quarter).

FS Darien Williams led OU with 13 tackles. LB Rufus Alexander added 10. LB Zach Latimer had one of the biggest plays when he forced a fumble at the Sooner eight. The Huskies were trying to close to within three points, but saw the opportunity go by the board when LB Demarrio Pleasant fell on the loose ball.

| Score by Quarters | 1 | 2 | 3 4 | | Score |
|-------------------|---|---|------|---|-------|
| Washington | 7 | 6 | 0 7 | - | 20 |
| Oklahoma Sooners | 7 | 6 | 17 7 | - | 37 |

Scoring Summary:

First Quarter

12:16 -- UW -- James 54-yard run (Braunstein kick), 1-54, TOP :57, UW 7, OU 0 5:56 -- OU -- Kelly 7-yard pass from Thompson (Hartley kick), 4-22, TOP 2:06, OU 7, UW 7 Second Quarter

13:06 -- UW -- Braunstein 32-yard field goal, 9-47, TOP 3:22, UW 10, OU 7

8:58 -- OU -- Hartley 44-yard field goal, 9-36, TOP 3:48, OU 1-, UW 10

3:31 -- UW -- Braunstein 24-yard field goal, 13-73, TOP 5:21, UW 13, OU 10

:49 -- OU -- Hartley 37-yard field goal, 12-55, TOP 2:31, OU 13, UW 13

Third Quarter

11:15 -- OU -- Kelly 35-yard pass from Thompson (Hartley kick), 7-69, TOP 1:46, OU 20, UW 13 7:02 -- OU -- Hartley 30-yard field goal, 5-13, TOP 2:01, OU 23, UW 13

:56 -- OU -- Peterson 17-yard run (Hartley kick), 6-92, TOP 2:13, OU 30, UW 13 Fourth Quarter

2:48 -- OU -- Peterson 1-yard run (Hartley kick), 9-80, TOP 4:47, OU 37, UW 13 1:27 -- UW -- Shackelford 2- yard pass from Bonnell (Braunstein kick), 6-63, TOP 1:11, OU 37, UW 20

RUSHING: UW -- Rankin 17-112, James 10-69, Stanback 12-18, Bonnell 1-5. OU -- Peterson 32-165, Thompson 2-11, Strong 1-5. PASSING: UW -- Stanback 9-22-0-139-0, Bonnell 5-7-0-41-1, Rankin 0-1-0-0-0. OU - Thompson 21-33-1-272-2.

RECEIVING: UW - Russo 3-70, Shackelford 3-42, Kirton 3-31, Williams 3-22, Reece 1-9, Rankin 1-6. OU -- Kelly 6-121, Iglesias 5-44, Strong 4-45, Finley 2-38, Peterson 2-6, Smith 1-12, Johnson 1-6. INTERCEPTIONS: UW - White 1-11. OU - na.

TACKLE LEADERS: UW - White - 12; OU - D. Williams - 13 SACKS: UW - Stevens 1-5. OU - na

No. 18/18 Oregon 34, No. 11/15 Oklahoma 33 Sept. 16 @ Eugene, Ore.

NORMAN, Okla. -- It will go down at Oregon as one of the greatest wins in school history. It will go down at Oklahoma as one of the school's most controversial losses.

Several disputed calls down the stretch, including replays, marred a thrilling, offensive slugfest. In particular, the touching of the ball and awarding of possession on an Oregon onside kick with 1:06 remaining drew outcry from Oklahoma and many national media.

The Ducks rallied from a 13-point deficit over the final 3:12, then blocked OU's potential game-winning field goal on the final play.

Adrian Peterson starred for the Sooners. He rushed 34 times for 211 yards and one touchdown in the game. He was particularly impressive in the fourth quarter when he gained 145 yards.

Oklahoma trailed early, then built a 33-20 lead in the fourth quarter. A defense that had played well through the second and third periods, faltered in the fourth and wound up surrendering 501 yards on the day.

| Score by Quarters | 1 | 2 | 3 | 4 | Score |
|-------------------|----|-----|----|----|-------|
| Oklahoma Sooners | 3 | 3 | 14 | 13 | - 33 |
| Oregon Ducks | 10 |) 3 | 0 | 21 | - 34 |

Scoring Summary:

First Quarter

13:39 -- UO -- Stewart 3-yard run (Martinez kick), 4-76, TOP 1:21, UO 7, OU 0 7:08 -- UO -- Martinez 22-yard field goal, 12-68, TOP 4:24, UO 10, OU 0 2:28 -- OU -- Hartley 41-yard field goal, 9-44, TOP 4:40, UO 10, OU 3

Second Quarter

2:01 -- OU -- Hartley 20-yard field goal, 7-17, TOP 4:18, UO 10, OU 6

0:00 -- UO -- Martinez 48-yard field goal, 10-49, TOP 2:01, UO 13, OU 6

Third Quarter

8:50 -- OU -- Thompson 1-yard run (Hartley kick), 5-47, TOP 2:34, OU 13, UO 13

3:48 -- OU -- Kelly 31-yard pass from Thompson (Hartley kick), 6-73, TOP 2:55, OU 20, UO 13 Fourth Quarter

14:49 -- UO -- Williams 30-yard pass from Dixon (Martinez kick), 11-87, TOP 3:59, UO 20, OU 20 12:19 -- OU -- Peterson 17-yard run (Hartley kick), 7-70, TOP 2:30, OU 27, UO 20

6:46 -- OU -- Hartley 20-yard field goal, 9-32, TOP 2:22, OU 30, UO 20

3:12 -- OU -- Hartley 22-yard field goal, 7-57, TOP 2:22, OU 33, UO 20

1:12 -- UO -- Dixon 16-yard run, 8-65, TOP 2:00, OU 33, UO 27

:46 -- UO -- Paysinger 23-yard pass from Dixon, 2-52, TOP 0:26, UO 34, OU 33

RUSHING: OU -- Peterson 34-211, Iglesias 1-2, Patrick 101, Thompson 7-(-7). UO -- Stewart 23-144, Dixon 6-34, Finley 1-0, Leaf 1-(-10) . PASSING: OU -- Thompson 13-23-0-174-1. UO - Dixon 26-41-2-341-2, Leaf 1-1-0-2-0.

RECEIVING: OU -- Iglesias 5-78, Kelly 3-66-1, Pleasant 2-13, Eldridge 1-10, Johnson 1-6, Strong 1-1. UO -- Williams 9-177-1, Rosario 6-46, Stewart 4-33, Kent 3-16, Paysinger 2-58, Finely 2-5, Keeling 1-8. INTERCEPTIONS: OU -- Harris 2-0, UO -- na.

TACKLE LEADERS: OU - Carter - 10; UO - Phillips - 14.

SACKS: OU - Birdine 1-75. UO - Thurmond 1-2, Chung 1-1.

No. 16/17 Oklahoma 59, Middle Tennessee 0 Sept. 23 @ Norman, Okla.

NORMAN, Okla. -- Oklahoma scored on six of its first seven offensive possessions and tacked on a defensive touchdown during that stretch in blowing out Middle Tennessee, 59-0.

It was the worst loss for the Blue Raiders in their Division I era.

Paul Thompson and Malcolm Kelly set the tone for the game, hooking up three times for 134 yards in the first quarter alone. Kelly scored OU's first TD on an 18-yard grab, but also had a 73-yard reception in the period.

The defensive score came when LB Zach Latimer picked off a pass and returned it 22 yards.

The shutout was the first by Oklahoma since 2004 and also held MTSU under 100 total yards.

Adrian Peterson played against a defense that was geared to stop him, but still carried 27 times for 128 yards and three touchdowns. He sat out the fourth quarter.

| Score by Quarters | 1 | 2 | 3 | 4 | Score |
|-------------------|----|-------|---|---|-------|
| Middle Tennessee | 0 | 0 | 0 | 0 | - 0 |
| Oklahoma Sooners | 24 | 4 2 1 | 7 | 7 | - 59 |

Scoring Summary:

First Quarter

10:54 -- OU -- Hartley 28-yard field goal, 7-27, TOP 2:33, OU 3, MT 0

6:37 -- OU -- Kelly 18-yard pass from Thompson (Hartley kick), 5-48, TOP 1:39, OU 10, MT 0

- 3:28 -- OU -- Peterston 3-yard run (Hartley kick), 3-76, TOP :35, OU 17, MT 0
- 2:58 -- OU -- Latimer 22-yard interception return (Hartley kick), OU 24, MT 0

Second Quarter

14:56 -- OU -- Peterson 2-yard run (Hartley kick), 5-62, TOP 1:13, OU 31, MT 0

5:22 -- OU -- Gresham 22-yard pass from Thompson (Hartley kick), 9-52, TOP 4:26, OU 38, MT 0

2:32 -- OU -- Peterson 7-yard run (Hartley kick), 5-24, TOP 2:38, OU 45, MT 0

Third Quarter

12:37 -- OU -- Iglesias 15-yard pass from Thompson (Hartley kick), 5-67, TOP 2:06, OU 52, MT 0 Fourth Quarter

12:55 -- OU -- Smith 61-yard punt return (Hartley kick), OU 59, MT 0

RUSHING: MT -- McNair 9-37, Gee 6-14, Craddock 2-3, Gross 7-(-8), Marks 4-(-24), OU -- Peterson 27-128, Patrick 13-52, Gutierrez 2-17, Thompson 1(-5) . PASSING: MT -- Craddock 3-11-133-0, Marks 3-9-1-40-0; OU -- Thompson 13-18-0-257-3, Halzle 1-2-0-15-0. RECEIVING: MT -- Williams 2-37, Grigsby 2-18, Paschall 1-15, Chicola 1-3; OU -- Kelly 5-164-1,

Iglesias 4-56-1, Johnson 2-22, Gresham 1-22-1, Tennell 1-11, Peterson 1-(-3).

INTERCEPTIONS: MT -- 0, OU -- Latimer 1-22, Harris 1-11.

TACKLE LEADERS: MT -- Sabb 8, OU -- Alexander 8.

SACKS: MT -- Jones 1-5, OU -- Latimer 2-18, Harris 1-4.

No. 7 Texas 28, No. 13/14 Oklahoma 10 Oct. 7 @ Dallas

DALLAS -- Oklahoma outgained by 101 yards, but stymied itself with 11 penalties and five turnovers in dropping a 28-10 decision.

The Sooners fell behind by a 7-0 count, but rallied to take a 10-7 lead at halftime. Following the intermission, OU could mount nothing but mistakes. Four of the turnovers and five of the penalties ensued and the outcome was sealed.

Adrian Peterson rushed 25 times for 109 yards and one touchdown against the nation's No. 3-ranked run defense. Paul Thompson completed 15-of-27 passes for 209 yards. He was picked off twice, but those interceptions came on the last two OU drives when the offense was in desparation mode.

Texas won by playing almost error free. The Longhorns did not commit a turnover and were penalized just three times for 30 yards.

It was the 101st meeting in the series. A crowd of 76,260, the second largest ever to witness the game, was in attendance.

| Score by Quarters | 1 | 2 | 3 | 4 | Score |
|-------------------|---|----|----|---|-------|
| Texas Longhorns | 7 | 0 | 14 | 7 | - 28 |
| Oklahoma Sooners | 0 | 10 | 0 | 0 | - 10 |

Scoring Summary:

First Quarter

7:41 -- UT -- Young 15-yard run (Johnson kick), 9-62, TOP 4:42, UT 7, OU 0 Second Quarter

7:41 -- OU -- Peterson 29-yard run (Hartley kick), 3-75, TOP :51, OU 7, UT 7 :04 -- OU -- Hartley 35-yard field goal, 9-63, TOP 5:30, OU 10, UT 7

Third Quarter

12:13 -- UT -- Sweed 33-yard pass from McCoy (Johnson kick), 3-52, TOP 1:00, UT 14, OU 10 2:46 -- UT -- Shipley 7-yard pass McCoy (Johnson kick), 11-79, TOP 5:14, UT 21, OU 10 Fourth Quarter

10:37 -- UT -- Ross 3-yard fumble return (Johnson kick), UT 28, OU 10

RUSHING: UT -- Charles 12-65, Young 11-60, McCoy 6-11, Pittman 1-(-8); OU -- Peterson 25-109, Thompson 7-18, Johnson 1-9, Allen 2-2. PASSING: UT -- McCoy 11-18-0-108-2; OU -- Thompson 15-27-2-209-0.

RECEIVING: UT -- Sweed 2-38-1, Pittman 2-19, Shipley 2-17-1, Charles 2-7, Cosby 1-16, Young 1-9, Tweedie 1-2; OU -- Iglesias 5-69, Johnson 4-55, Kelly 2-31, Finley 2-3, Gresham 1-41, Peteson 1-10. INTERCEPTIONS: UT -- Ross 2-0, OU -- na.

TACKLE LEADERS: UT -- Bobino 10, OU -- Ah You 8.

SACKS: UT -- Miller, Robinson 1, OU -- Young 1.

2006 Oklahoma Football

Oklahoma Combined Team Statistics (as of Oct 08, 2006)

All games

| RECORD: | | - | ERALL | HOME | AWAY | | UTRAL |
|------------------------------------|--|--------------------|---|----------------------------------|--------------|--------------------|--------------------------------|
| | 1ES | - | -2-0) | (3-0-0) | (0-1-0) | - |)-1-0) |
| CONFERE | ENCE | - | -1-0) | (0-0-0) | (0-0-0) | - |)-1-0) |
| NON-CON | IFERENCE | (3- | -1-0) | (3-0-0) | (0-1-0) | ((| 0-0-0) |
| | OPPONENT | • | SCORE ATTEND | TEAM STATISTIC | CS | OU | OPP |
| | UAB | | 24-17 84555 | FIRST DOWNS | | 89 | 77 |
| Sep 09, 2006 | WASHINGTON | W | 37-20 84577 | Rushing | | 35 | 39 |
| Sep 16, 2006 at | - | | 33-34 59269 | Passing | | 51 | 37 |
| | MIDDLE TENNESSE | | 59-0 84326 | Penalty | | 3 | 1 |
| Oct 07, 2006 vs denotes confere | | L 1 | 10-28 76260 | RUSHING YARDAO Yards gained | | 845 960 | 643 792 |
| denotes contere | nice game | | | Yards lost 1 | - | 115 | 149 |
| USHING G | P Att Gain Loss Net | Avg TD 1 | Long Avg/G | Rushing Atte | | 187 | 172 |
| | | | | Average Per | Rush | 4.5 | 3.7 |
| eterson, Adria | | 5.3 8 | 37 150.4 | Average Per | | 169.0 | 128.6 |
| | 5 16 58 3 55 | 3.4 0 | 15 11.0 | TDs Rushing. | | 9 | 5 |
| | 5 21 74 51 23 | 1.1 1 | 27 4.6 | PASSING YARDAG | | 1154 128-77-5 | 873 |
| • | 5 2 17 0 17 4 1 9 0 9 | 8.5 0 9.0 0 | 15 3.4 9 2.2 | Att-Comp-Int | | 128-77-5 9.0 | 127-69-4 6.9 |
| | 4 1 9 0 9 | 9.0 0 5.0 0 | 9 2.2 5 1.2 | Average Per Average Per | | 9.0 15.0 | 6.9 12.7 |
| | 5 1 2 0 2 | 2.0 0 | 2 0.4 | Average Per | | 230.8 | 174.6 |
| | 4 3 0 18 -18 | -6.0 0 | 0 -4.5 | TDs Passing. | | 230.8 | 1/4.0 |
| | 5 187 960 115 845 | 4.5 9 | 37 169.0 | TOTAL OFFENSE. | | 1999 | 1516 |
| | 5 172 792 149 643 | 3.7 5 | 54 128.6 | Total Plays | | 315 | 299 |
| | | | | Average Per | Play | 6.3 | 5.1 |
| ASSING G | P Effic Cmp-Att-Int | Pct Yds | TD Lng Avg/G | Average Per | | 399.8 | 303.2 |
| | | | | KICK RETURNS: | | 17-413 | 16-320 |
| | 5 150.46 76-125-5 | 60.8 1139 | 8 73 227.8 | PUNT RETURNS: | | 15-204 | 6-37 |
| ····· | 1 113.00 1-2-0 4 0.00 0-1-0 | 50.0 15 0.0 0 | $ \begin{array}{cccccccccccccccccccccccccccccccccccc$ | INT RETURNS: # FUMBLES-LOST. | | 4-33 | 5-11 9-7 |
| | 4 0.00 0-1-0 5 148.70 77-128-5 | 0.0 0 | 8 73 230.8 | FUMBLES-LOST. | | 12-9 33-229 | 9-7 28-216 |
| | 5 121.36 69-127-4 | 54.3 873 | 6 67 174.6 | PUNTS-AVG | | 19-39.4 | 31-41.4 |
| | | | | TIME OF POSSES | | 30:27 | 29:33 |
| ECEIVING G | P No. Yds Avg TD I | long Avg/G | | 3RD-DOWN CONVE | | 24/62 | 20/62 |
| | | | | 4TH-DOWN CONVE | ERSIONS | 4/5 | 1/4 |
| glesias, Juaqu | | 37 51.4 | | | | _ | |
| | 5 19 410 21.6 4 | 73 82.0 | | INTERCEPTIONS | | vg TD Long | |
| | 5 8 120 15.0 1 | 36 24.0 | | Uerria Nia | | 7 0 11 | |
| | 4 8 89 11.1 0 4 8 73 9.1 0 | 20 22.2 25 18.2 | | Harris, Nic Latimer, Zach | | .7 0 11 .0 1 22 | |
| | 5 5 82 16.4 1 | 69 16.4 | | Total | | .2 1 22 | |
| • • • • | 5 3 77 25.7 1 | 41 15.4 | | Opponents | | .2 0 11 | |
| • • • • | 5 2 13 6.5 0 | 11 2.6 | | | _ | | |
| • | 5 1 12 12.0 0 | 12 2.4 | | PUNTING | No. Yds A | vg Long TB | FC I20 Blkd |
| ennell, Adron | 5 1 11 11.0 0 | 11 2.2 | | | | | |
| | 5 1 10 10.0 0 | 10 2.0 | | Cohen, Michael | | .5 55 0 | 5 4 0 |
| | 5 77 1154 15.0 8 | 73 230.8 | | Knall, Mike | | .2 38 1 | 1 3 0 |
| pponents | 5 69 873 12.7 6 | 67 174.6 | | Total | | .4 55 1 | |
| IELD GOALS F | GM-FGA Pct 01-19 20-29 | 30-39 40∙ | -49 50-99 Lg Bl} | | | .4 82 1 | 4 6 1 |
| artley, Garret | 10-11 90.9 0-0 4-4 | 4-4 2· | -3 0-0 44 1 | | | vg TD Long | |
| | ı - | ATs | 1 | Smith, Reggie | | .6 1 62 .6 1 62 | |
| CORING | I | | DXP Saf Points | Total Opponents | | .6 1 62 .2 0 14 | |
| eterson, Adria | 9 0-0 0-0 0-0 | 0 0-0 | 0 0 54 | KICK RETURNS | No. Yds A | vg TD Long | |
| artley, Garret | 0 10-11 19-19 0-0 | 0 0-0 | 0 0 49 | | | | |
| elly, Malcolm | 4 0-0 0-0 0-0 | 0 0-0 | 0 0 24 | Peterson, Adri | | | |
| resham, Jermai | 1 0-0 0-0 0-0 | 0 0-0 | 0 0 6 | Smith, Reggie | | | |
| atimer, Zach | 1 0-0 0-0 0-0 | 0 0-0 | 0 0 6 | Iglesias, Juac | qu 4 127 31 | .8 0 33 | |
| nith, Reggie | 1 0-0 0-0 0-0 | 0 0-0 | 0 0 6 | TEAM | | .0 0 0 | |
| nompson, Paul | 1 0-0 0-0 0-0 | 0 0-0 | 0 0 6 | Total | | .3 0 59 | |
| inley, Joe Jon | 1 0-0 0-0 0-0 | 0 0-0 | 0 0 6 | Opponents | 16 320 20 | .0 0 34 | |
| glesias, Juaqu | $\begin{array}{cccccccccccccccccccccccccccccccccccc$ | 0 0-0 | 0 0 6 | | (Duch Do- | | TD Mot 3 // |
| | 19 10-11 19-19 0-0 12 5-7 12-12 0-0 | 0 0-0 0 0-0 | 0 0 163 0 0 99 | ALL PURPOSE | G Rush Rec | PR KOR | IR Tot Avg/G |
| CORE BY QUARTERS | 1st 2nd 3rd 4th | n Total | | Peterson, Adri Kelly, Malcolm | | 0 162 0 0 | 0 996 199.2 0 410 82.0 |
| | | | | Iglesias, Juac | | 0 127 | 0 386 77.2 |
| alahoma | | | | Smith, Reggie | | 204 124 | 0 340 68.0 |
| pponents | | | | Finley, Joe Jo | | 0 0 | 0 120 24.0 |
| | G Plays Rush Pass Total | Avg/G | | Total Opponents | . 5 845 1154 | 204 413 37 320 | 33 2649 529.8 11 1884 376.8 |
| | | | | CPPOHEILD | | 5, 520 | |
| | | | | | | | |
| hompson, Paul | 5 146 23 1139 1162 | 2 232.4 | | | | | |
| hompson, Paul eterson, Adria | 5 146 23 1139 1162 | 2 150.4 | | | | | |

2006 Oklahoma Football Oklahoma Overall Team Statistics (as of Oct 08, 2006) All games

| TEAM STATISTICS OU OP SCORING | | | 077 |
|---|---------------------------|---------|-------|
| SCORING. 163 99 Points Per Game 32.6 19.8 FIRST DOWNS. 89 77 Rushing. 35 39 Passing. 51 37 Penalty. 3 1 RUSHING YARDAGE. 845 643 Yards gained rushing. 115 149 Rushing Attempts. 187 172 Average Per Rush. 4.5 3.7 Average Per Game. 160.0 128.6 TDS Rushing. 9 5 PASSING YARDAGE. 1154 873 Att-Comp-Int. 122-77-5 127-69-4 Average Per Game. 230.8 174.6 TDS Rushing. 9 5 PASSING YARDAGE. 1154 873 Average Per Cade. 130.8 174.6 TDS Passing. 8 6 TOTAL OFFENSE. 1999 1516 Total Plays. 315 299 Average Per JPay. 6.3 5.1 NUT RETURNS: #-YARDS. 17-413 16-320 <td< td=""><td>TEAM STATISTICS</td><td>OU</td><td>OPP</td></td<> | TEAM STATISTICS | OU | OPP |
| Points Per Game 32.6 19.8 FIRST DOWNS 89 77 Rushing 35 39 Passing 51 37 Penalty 3 1 RUSHING XARDAGE 845 643 Yards gained rushing 960 792 Yards lost rushing 115 149 Rushing Attempts 187 172 Average Per Rush 4.5 3.7 Average Per Game 169.0 128.6 TDS Rushing 9 5 PASSING YARDAGE 1154 873 Att-Comp-Int 128-77-5 127-69-4 Average Per Catch 15.0 12.7 Average Per Catch 15.0 12.7 Average Per Catch 15.0 12.7 Average Per Game 230.8 174.6 TOTAL OFFENSE 1999 1516 Total Plays 6.3 5.1 Average Per Jay 6.3 5.1 Average Per Jay 6.3 5.1 RUR RETURNS: #-YARDS 15-204 6-37 | | | |
| FIRST DOWNS | | | |
| Passing. 51 37 Penalty. 3 1 RUSHING YARDAGE. 845 643 Yards gained rushing. 960 792 Yards lost rushing. 115 149 Rushing Attempts. 187 172 Average Per Rush. 4.5 3.7 Average Per Game. 169.0 128.6 TDS Rushing. 9 5 PASSING YARDAGE. 1154 873 Att-Comp-Int. 128-77-5 127-69-4 Average Per Catch. 15.0 12.7 Average Per Game. 230.8 174.6 TDTAL OFFENSE. 1999 1516 Total Plays. 315 299 Average Per Play. 6.3 5.1 Average Per Play. 6.3 5.11 Average Per Play. 15-204 6-37 INT RETURNS: #-YARDS. 17-413 16-320 PUNT RETURNS: #-YARDS. 15-204 6-37 INT RETURNS: #-YARDS. 15-204 6-37 INT RETURNS: #-YARDS. 13-6 6.2 INT RETURN AVER | | | |
| Penalty | Rushing | 35 | 39 |
| RUSHING YARDAGE. 845 643 Yards gained rushing. 960 792 Yards lost rushing. 115 149 Rushing Attempts. 187 172 Average Per Rush. 4.5 3.7 Average Per Game. 169.0 128.6 TDs Rushing. 9 5 PASSING YARDAGE. 1154 873 Att-Comp-Int. 128-77-5 127-69-4 Average Per Catch. 15.0 12.7 Average Per Game. 230.8 174.6 TDs Passing. 8 6 TOTAL OFFENSE. 1999 1516 Total Plays. 315 299 Average Per Game. 399.8 303.2 KICK RETURNS: #-YARDS 17-413 16-320 PUNT RETURNS: #-YARDS 17-413 16-320 PUNT RETURN XWERAGE 24.3 20.0 PUNT RETURN AVERAGE 8.2 2.2 FUMBLES-LOST. 12-9 9-7 PENALTIES VARDS 19-748 31-1283 Average Per Game. 45.8 43.2 PUN | Passing | 51 | 37 |
| Yards gained rushing. 960 792 Yards lost rushing. 115 149 Rushing Attempts. 187 172 Average Per Rush. 4.5 3.7 Average Per Game 169.0 128.6 TDs Rushing. 9 5 PASSING YARDAGE. 1154 873 Att-Comp-Int. 128-77-5 127-69-4 Average Per Catch. 15.0 12.7 Average Per Came 230.8 174.6 TDs Passing. 8 6 TOTAL OFFENSE. 1999 1516 Total Plays. 315 299 Average Per Game 39.8 303.2 KICK RETURNS: #-YARDS 15-204 6-37 INT RETURNS: #-YARDS 15-204 6-37 INT RETURN AVERAGE 13.6 6.2 PUNT RETURN AVERAGE 13.6 6.2 INT RETURN AVERAGE 13.6 6.2 INT RETURN AVERAGE 33-229 28-216 Average Per Game 45.8 43.2 PUNT RETURN AVERAGE 30:27 29:33 | Penalty | 3 | 1 |
| Yards lost rushing. 115 149 Rushing Attempts. 187 172 Average Per Rush. 4.5 3.7 Average Per Game 169.0 128.6 TDS Rushing. 9 5 PASSING YARDAGE. 1154 873 Att-Comp-Int. 128-77-5 127-69-4 Average Per Catch. 15.0 12.7 Average Per Came 230.8 174.6 TDS Passing. 8 6 TOTAL OFFENSE. 1999 1516 Total Plays. 315 299 Average Per Game 399.8 303.2 KICK RETURNS: #-YARDS 17-413 16-320 PUNT RETURNS: #-YARDS 15-204 6-3 PUNT RETURN AVERAGE. 13.6 6.2 INT RETURN AVERAGE. 13.6 6.2 INT RETURN AVERAGE. 13.6 6.2 INT RETURN AVERAGE. 13.2 2 FUMBLES-LOST. 12-9 9-7 PENALTIES-YARDS. 33-22 22.2 FUMBLES-LOST. 12-9 9-7 PENALTIES-YARDS | | | |
| Rushing Attempts. 187 172 Average Per Rush. 4.5 3.7 Average Per Game. 169.0 128.6 TDS Rushing. 9 5 PASSING YARDAGE. 1154 873 Att-Comp-Int. 128-77-5 127-69-4 Average Per Pass. 9.0 6.9 Average Per Catch. 15.0 12.7 Average Per Game. 230.8 174.6 TDS Passing. 8 6 TOTAL OFFENSE. 1999 1516 Total Plays. 315 299 Average Per Game. 399.8 303.2 KICK RETURNS: #-YARDS. 17-413 16-320 FUNT RETURNS: #-YARDS. 15-204 6-37 INT RETURNS: #-YARDS. 15-204 6-37 INT RETURNS: #-YARDS. 13.6 6.2 INT RETURN AVERAGE. 13.6 6.2 INT RETURN AVERAGE. 13.6 6.2 INT RETURN AVERAGE. 13.6 6.2 VONT RETORN AVERAGE. 12-9 9-7 PENALTIES-VARDS. 19-748 31-1283 < | | | - |
| Average Per Rush | | | - |
| Average Per Game 169.0 128.6 TDS Rushing. 9 5 PASSING YARDAGE. 1154 873 Att-Comp-Int. 128-77-5 127-69-4 Average Per Pass. 9.0 6.9 Average Per Catch. 15.0 12.7 Average Per Game 230.8 174.6 TDs Passing. 8 6 TOTAL OFFENSE. 1999 1516 Total Plays. 315 299 Average Per Play. 6.3 5.1 Average Per Game 399.8 303.2 KICK RETURNS: #-YARDS 17-413 16-320 PUNT RETURNS: #-YARDS 15-204 6-37 INT RETURNS: #-YARDS 4-33 5-11 KICK RETURN AVERAGE 13.6 6.2 PUNT RETURN AVERAGE 13.6 6.2 INT RETURN AVERAGE 13.6 6.2 INT RETURN AVERAGE 13.6 6.2 PUNT S-YARDS 13-748 31-229 PUNT S-YARDS 19-748 31-1283 Average Per Punt 39.4 41.4 Net | | | |
| TDs Rushing. 9 5 PASSING YARDAGE. 1154 873 Att-Comp-Int. 128-77-5 127-69-4 Average Per Pass. 9.0 6.9 Average Per Catch 15.0 12.7 Average Per Game. 230.8 174.6 TDs Passing. 8 6 TOTAL OFFENSE. 1999 1516 Total Plays. 315 299 Average Per Game. 399.8 303.2 KICK RETURNS: #-YARDS. 17-413 16-320 PUNT RETURNS: #-YARDS. 15-204 6-37 INT RETURN #-YARDS. 15-204 6-37 INT RETURN AVERAGE. 13.6 6.2 PUNT RETURN AVERAGE. 13.6 6.2 INT RETURN AVERAGE. 13.6 6.2 INT RETURN AVERAGE. 12-9 9-7 PENALTIES-YARDS. 19-748 31-1283 Average Per Game. 45.8 43.2 PUNTS-YARDS. 19-748 31-1283 Average Per Punt. 39.4 4.4 Net punt average. 36.4 34.2 | - | | |
| PASSING YARDAGE 1154 873 Att-Comp-Int. 128-77-5 127-69-4 Average Per Catch 15.0 12.7 Average Per Catch 15.0 12.7 Average Per Catch 15.0 12.7 Average Per Game 230.8 174.6 TDs Passing 8 6 TOTAL OFFENSE 1999 1516 Total Plays 315 299 Average Per Game 399.8 303.2 KICK RETURNS: #-YARDS 17-413 16-320 PUNT RETURNS: #-YARDS 15-204 6-37 TINT RETURNS: #-YARDS 4-33 5-11 KICK RETURN AVERAGE 13.6 6.2 INT RETURN AVERAGE 13.6 6.2 INT RETURN AVERAGE 13.6 6.2 INT RETURN AVERAGE 13.6 6.2 VOMT RETURN AVERAGE 13.6 6.2 INT RETURN AVERAGE 13.2 9.7 PENALTIES-YARDS 19-748 31-1283 Average Per Punt 39.4 41.4 Net punt average 36.4 34.2 | - | | |
| Att-Comp-Int. 128-77-5 127-69-4 Average Per Pass. 9.0 6.9 Average Per Catch 15.0 12.7 Average Per Game. 230.8 174.6 TDS Passing. 8 6 TOTAL OFFENSE. 1999 1516 Total Plays 315 299 Average Per Play. 6.3 5.1 Average Per Game. 399.8 303.2 KICK RETURNS: #-YARDS 17-413 16-320 PUNT RETURNS: #-YARDS 15-204 6-37 INT RETURNS: #-YARDS 4-33 5-11 KICK RETURN AVERAGE 13.6 6.2 INT RETURN AVERAGE 8.2 2.2 FUMBLES-LOST 12-9 9-7 FUMSLES-LOST 12-9 9-7 PENALTIES-YARDS 33-229 28-216 Average Per Game 45.8 43.2 PUNTS-YARDS 19-748 31-283 Average Per Punt 39.4 41.4 Net pount average 36.4 34.2 TIME OF POSSESSION/GAME 30:27 29:33 <t< td=""><td>-</td><td>-</td><td>-</td></t<> | - | - | - |
| Average Per Pass. 9.0 6.9 Average Per Catch. 15.0 12.7 Average Per Game. 230.8 174.6 TDS Passing. 8 6 TOTAL OFFENSE. 1999 1516 Total Plays. 315 299 Average Per Play. 6.3 5.1 Average Per Game. 399.8 303.2 KICK RETURNS: #-YARDS. 17-41.3 16-320 PUNT RETURNS: #-YARDS. 4-33 5-11 KICK RETURN AVERAGE. 24.3 20.0 PUNT RETURN AVERAGE. 13.6 6.2 INT RETURN AVERAGE. 13.6 6.2 INT RETURN AVERAGE. 13.6 6.2 INT RETURN AVERAGE. 12-9 9-7 FDENALTIES-YARDS. 19-748 31-1283 Average Per Game. 45.8 43.2 PUNTS-YARDS. 19-748 31-1283 Average Per Punt. 39.4 41.4 Net punt average. 36.4 34.2 TIME OF POSSESSION/GAME 30:27 29:33 SRD-DOWN CONVERSIONS 24/62 20/62 | | | |
| Average Per Catch | - | | |
| Average Per Game 230.8 174.6 TDS Passing. 8 6 TOTAL OFFENSE. 1999 1516 Total Plays. 315 299 Average Per Play. 6.3 5.1 Average Per Game 399.8 303.2 KICK RETURNS: #-YARDS. 17-413 16-320 PUNT RETURNS: #-YARDS. 15-204 6-37 INT RETURNS: #-YARDS. 15-204 6-37 INT RETURNS: #-YARDS. 13.6 6.2 INT RETURN AVERAGE 8.2 2.2 FUMBLES-LOST. 12-9 9-7 PENALTIES-YARDS. 33-229 28-216 Average Per Game 45.8 43.2 PUNTS-YARDS. 19-748 31-1283 Average Per Punt 30.4 41.4 Net punt average. 36.4 34.2 TIME OF POSSESSION/GAME 30:27 29:33 3RD-DOWN CONVERSIONS 24/62 20/62 3rd-Down Pct 39% 32% 4TH-DOWN CONVERSIONS 0 0 OUCHDOWNS SCORED 19 12 | - | | |
| TDS Passing. 8 6 TOTAL OFFENSE. 1999 1516 Total Plays. 315 299 Average Per Play. 6.3 5.1 Average Per Game. 399.8 303.2 KICK RETURNS: #-YARDS. 17-413 16-320 PUNT RETURNS: #-YARDS. 15-204 6-37 INT RETURNS: #-YARDS. 4-33 5-11 KICK RETURN AVERAGE. 24.3 20.0 PUNT RETURN AVERAGE. 13.6 6.2 INT RETURN AVERAGE. 13.6 6.2 INT RETURN AVERAGE. 12-9 9-7 PENALTIES-VARDS. 33-229 28-216 Average Per Game. 45.8 43.2 PUNTS-YARDS. 19-748 31-1283 Average Per Game. 36.4 34.2 TIME OF POSSESSION/GAME. 30:27 29:33 SRD-DOWN CONVERSIONS 24/62 20/62 3rd-DOWN CONVERSIONS 4/5 1/4 4th-Down Pct. 80% 25% SACKS BY-YARDS 6-48 6-40 MISC YARDS 0 0 | - | | |
| TOTAL OFFENSE. 1999 1516 Total Plays. 315 299 Average Per Play. 6.3 5.1 Average Per Game. 399.8 303.2 KICK RETURNS: #-YARDS. 17-41.3 16-320 PUNT RETURNS: #-YARDS. 17-41.3 16-320 PUNT RETURNS: #-YARDS. 4-33 5-11 KICK RETURN AVERAGE. 24.3 20.0 PUNT RETURN AVERAGE. 8.2 2.2 FUMBLES-LOST. 12-9 9-7 PENALTIES-YARDS. 33-229 28-216 Average Per Game. 45.8 43.2 PUNTS-YARDS. 19-748 31-1283 Average Per Game. 36.4 34.2 TIME OF POSSESSION/GAME. 30:27 29:33 3DD-DOWN CONVERSIONS. 44.62 20/62 3rd-DOWN CONVERSIONS. 47.5 1/4 4th-DOWN Pct. 80% 25% SACKS BY-YARDS. 0 0 TOUCHDOWNS SCORED. 19 12 FIELD GOALS-ATTEMPTS. 10-11 5-7 ON-SIDE KICKS. 0-0 2-2 | - | 8 | 6 |
| Average Per Play | - | 1999 | 1516 |
| Average Per Game. 399.8 303.2 KICK RETURNS: #-YARDS. 17-413 16-320 PUNT RETURNS: #-YARDS. 15-204 6-37 INT RETURNS: #-YARDS. 4-33 5-11 KICK RETURNS: #-YARDS. 4-33 5-11 KICK RETURNS: #-YARDS. 4-33 5-11 KICK RETURN AVERAGE. 13.6 6.2 INT RETURN AVERAGE. 8.2 2.2 FUMBLES-LOST. 12-9 9-7 PENALTIES-YARDS. 33-229 28-216 Average Per Game. 45.8 43.2 PUNTS-YARDS. 19-748 31-1283 Average Per Punt. 39.4 41.4 Net punt average. 36.4 34.2 TIME OF POSSESSION/GAME. 30:27 29:33 3RD-DOWN CONVERSIONS 24/62 20/62 3rd-Down Pct. 39% 32% 4TH-DOWN CONVERSIONS 4/5 1/4 4th-Down Pct. 80% 25% SACKS BY-YARDS. 6-48 6-40 MISC YARDS. 0 0 0 NISC YARDS. 19 | Total Plays | 315 | 299 |
| KICK RETURNS: #-YARDS. 17-413 16-320 PUNT RETURNS: #-YARDS. 15-204 6-37 INT RETURNS: #-YARDS. 4-33 5-11 KICK RETURN S: #-YARDS. 4-33 5-11 KICK RETURN AVERAGE. 24.3 20.0 PUNT RETURN AVERAGE. 13.6 6.2 INT RETURN AVERAGE. 8.2 2.2 FUMELES-LOST. 12-9 9-7 PENALTIES-YARDS. 33-229 28-216 Average Per Game. 45.8 43.2 PUNTS-YARDS. 19-748 31-1283 Average Per Punt. 39.4 41.4 Net punt average. 36.4 34.2 TIME OF POSSESSION/GAME. 30:27 29:33 3RD-DOWN CONVERSIONS 24/62 20/62 3rd-Down Pct. 39% 32% 4TH-DOWN CONVERSIONS 4/5 1/4 4th-Down Pct. 80% 25% SACKS BY-YARDS. 6-48 6-40 MISC YARDS. 0 0 0 TOUCHDOWNS SCORED. 10-11 5-7 ON-3DE KICKS. 0-0 <td< td=""><td>Average Per Play</td><td>6.3</td><td>5.1</td></td<> | Average Per Play | 6.3 | 5.1 |
| PUNT RETURNS: #-YARDS. 15-204 6-37 INT RETURNS: #-YARDS. 4-33 5-11 KICK RETURN AVERAGE. 13.6 6.2 INT RETURN AVERAGE. 13.6 6.2 INT RETURN AVERAGE. 13.6 6.2 FUMBLES-LOST. 12-9 9-7 PENALTIES-YARDS. 33-229 28-216 Average Per Game. 45.8 43.2 PUNTS-YARDS. 19-748 31-1283 Average Per Game. 36.4 34.2 TIME OF POSSESSION/GAME. 30:27 29:33 3RD-DOWN CONVERSIONS 24/62 20/62 3rd-Down Pct. 39% 32% 4TH-DOWN CONVERSIONS 4/5 1/4 4th-Down Pct. 80% 25% SACKS BY-YARDS. 6-48 6-40 MISC YARDS. 0 0 OUCHDOWNS SCORED. 19 12 FIELD GOALS-ATTEMPTS 10-11 5-7 ON-SIDE KICKS. 0-0 2-22 RED-ZONE SCORES 20-22 91% 11-12 92% RED-ZONE TOUCHDOWNS 11-22 50% 7-12 58% | Average Per Game | 399.8 | 303.2 |
| INT RETURNS: #-YARDS. 4-33 5-11 KICK RETURN AVERAGE. 24.3 20.0 PUNT RETURN AVERAGE. 13.6 6.2 INT RETURN AVERAGE. 8.2 2.2 FUMBLES-LOST. 12-9 9-7 PENALTIES-YARDS. 33-229 28-216 Average Per Game. 45.8 43.2 PUNTS-YARDS. 19-748 31-1283 Average Per Punt. 39.4 41.4 Net punt average. 36.4 34.2 TIME OF POSSESSION/GAME. 30:27 29:33 3RD-DOWN CONVERSIONS. 24/62 20/62 3rd-Down Pct. 39% 32% 4TH-DOWN CONVERSIONS. 4/5 1/4 4th-Down Pct. 80% 25% SACKS BY-YARDS. 6-48 6-40 MISC YARDS. 0 0 TOUCHDOWNS SCORED. 19 12 FIELD GOALS-ATTEMPTS. 10-11 5-7 ON-SIDE KICKS. 0-0 2-2 RED-ZONE SCORES. 20-22 91% 11-12 RED-ZONE TOUCHDOWNS. 11-22 50% | | | |
| KICK RETURN AVERAGE. 24.3 20.0 PUNT RETURN AVERAGE. 13.6 6.2 INT RETURN AVERAGE. 8.2 2.2 FUMBLES-LOST. 12-9 9-7 PENALTIES-YARDS. 33-229 28-216 Average Per Game 45.8 43.2 PUNTS-YARDS. 19-748 31-1283 Average Per Punt. 39.4 41.4 Net punt average. 36.4 34.2 TIME OF POSSESSION/GAME. 30:27 29:33 3RD-DOWN CONVERSIONS. 24/62 20/62 3rd-Down Pct. 39% 32% 4TH-DOWN CONVERSIONS. 4/5 1/4 4th-Down Pct. 80% 25% SACKS BY-YARDS. 6-48 6-40 MISC YARDS. 0 0 TOUCHDOWNS SCORED. 19 12 FIELD GOALS-ATTEMPTS. 10-11 5-7 ON-SIDE KICKS 0-0 2-2 RED-ZONE SCORES. 20-22 91% 11-12 92% RED-ZONE TOUCHDOWNS 11-22 50% 7-12 58% PAT-ATTEMPTS. 19-19 100% 12-12 100% | | | |
| PUNT RETURN AVERAGE 13.6 6.2 INT RETURN AVERAGE 8.2 2.2 FUMBLES-LOST 12-9 9-7 PENALTIES-YARDS 33-229 28-216 Average Per Game 45.8 43.2 PUNTS-YARDS 19-748 31-1283 Average Per Punt 39.4 41.4 Net punt average 36.4 34.2 TIME OF POSSESSION/GAME 30:27 29:33 3RD-DOWN CONVERSIONS 24/62 20/62 3rd-Down Pct 39% 32% 4TH-DOWN CONVERSIONS 4/5 1/4 4th-DOWN Pct 80% 25% SACKS BY-YARDS 6-48 6-40 MISC YARDS 0 0 TOUCHDOWNS SCORED 19 12 FIELD GOALS-ATTEMPTS 10-11 5-7 ON-SIDE KICKS 0-0 2-2 RED-ZONE SCORES 20-22 91% 11-12 92% RED-ZONE TOUCHDOWNS 11-22 50% 7-12 58% PAT-ATTEMPTS 19-19 100% 12-12 100% ATTENDANCE 253458 59269 | | | |
| INT RETURN AVERAGE. 8.2 2.2 FUMBLES-LOST. 12-9 9-7 PENALTIES-YARDS. 33-229 28-216 Average Per Game. 45.8 43.2 PUNTS-YARDS. 19-748 31-1283 Average Per Punt. 39.4 41.4 Net punt average. 36.4 34.2 TIME OF POSSESSION/GAME. 30:27 29:33 3RD-DOWN CONVERSIONS. 24/62 20/62 3rd-Down Pct. 39% 32% 4TH-DOWN CONVERSIONS. 4/5 1/4 4th-DOWN CONVERSIONS. 4/5 1/4 4th-DOWN CONVERSIONS. 6-48 6-40 MISC YARDS. 6-48 6-40 MISC YARDS. 0 0 TOUCHDOWNS SCORED. 19 12 FIELD GOALS-ATTEMPTS. 10-11 5-7 ON-SIDE KICKS. 0-0 2-2 RED-ZONE SCORES. 20-22 91% 11-12 92% RED-ZONE TOUCHDOWNS 11-22 50% 7-12 58% PAT-ATTEMPTS. 19-19 100% 12-12 100% ATTENDANCE. 253458 59269 | | | |
| FUMBLES-LOST. 12-9 9-7 PENALTIES-YARDS. 33-229 28-216 Average Per Game 45.8 43.2 PUNTS-YARDS. 19-748 31-1283 Average Per Punt. 39.4 41.4 Net punt average. 36.4 34.2 TIME OF POSSESSION/GAME. 30:27 29:33 3RD-DOWN CONVERSIONS. 24/62 20/62 3rd-Down Pct. 39% 32% 4TH-DOWN CONVERSIONS. 4/5 1/4 4th-Down Pct. 80% 25% SACKS BY-YARDS. 6-48 6-40 MISC YARDS. 0 0 0 TOUCHDOWNS SCORED. 19 12 FIELD GOALS-ATTEMPTS. 10-11 5-7 ON-SIDE KICKS. 0-0 2-2 RED-ZONE SCORES. 20-22 91% 11-12 92% RED-ZONE SCORES. 20-22 91% 11-12 92% PAT-ATTEMPTS. 19-19 100% 12-12 100% ATTENDANCE. 253458 59269 Games/Avg Per Game. 3/84486 1/76260 SCORE BY QUARTERS 1st 2nd 3rd 4th To | | | |
| PENALTIES-YARDS | | | |
| Average Per Game. 45.8 43.2 PUNTS-YARDS. 19-748 31-1283 Average Per Punt. 39.4 41.4 Net punt average. 36.4 34.2 TIME OF POSSESSION/GAME. 30:27 29:33 3RD-DOWN CONVERSIONS. 24/62 20/62 3rd-Down Pct. 39% 32% 4TH-DOWN CONVERSIONS. 4/5 1/4 4th-Down Pct. 80% 25% SACKS BY-YARDS. 6-48 6-40 MISC YARDS. 0 0 TOUCHDOWNS SCORED. 19 12 FIELD GOALS-ATTEMPTS. 10-11 5-7 ON-SIDE KICKS. 0-0 2-2 RED-ZONE SCORES. 20-22 91% 11-12 92% RED-ZONE TOUCHDOWNS 11-22 50% 7-12 58% PAT-ATTEMPTS. 19-19 100% 12-12 100% ATTENDANCE. 253458 59269 3/84486 1/59269 Neutral Site Games. 3/8 4486 1/59269 1/76260 SCORE BY QUARTERS 1st 2nd 3rd < | | - | |
| PUNTS-YARDS. 19-748 31-1283 Average Per Punt. 39.4 41.4 Net punt average. 36.4 34.2 TIME OF POSSESSION/GAME. 30:27 29:33 3RD-DOWN CONVERSIONS. 24/62 20/62 3rd-Down Pct. 39% 32% 4TH-DOWN CONVERSIONS. 4/5 1/4 4th-Down Pct. 80% 25% SACKS BY-YARDS. 6-48 6-40 MISC YARDS. 0 0 TOUCHDOWNS SCORED. 19 12 FIELD GOALS-ATTEMPTS. 10-11 5-7 ON-SIDE KICKS. 0-0 2-2 RED-ZONE SCORES. 20-22 91% 11-12 92% RED-ZONE TOUCHDOWNS 11-22 50% 7-12 58% PAT-ATTEMPTS. 19-19 100% 12-12 100% ATTENDANCE. 253458 59269 3/84486 1/59269 Neutral Site Games. 3/8 4486 1/59269 1/76260 SCORE BY QUARTERS 1st 2nd 3rd 4th Total | | | |
| Average Per Punt. 39.4 41.4 Net punt average. 36.4 34.2 TIME OF POSSESSION/GAME. 30:27 29:33 3RD-DOWN CONVERSIONS. 24/62 20/62 3rd-Down Pct. 39% 32% 4TH-DOWN CONVERSIONS. 4/5 1/4 4th-Down Pct. 80% 25% SACKS BY-YARDS. 6-48 6-40 MISC YARDS. 0 0 TOUCHDOWNS SCORED. 19 12 FIELD GOALS-ATTEMPTS. 10-11 5-7 ON-SIDE KICKS. 0-0 2-2 RED-ZONE SCORES. 20-22 91% 11-12 92% RED-ZONE TOUCHDOWNS 11-22 50% 7-12 58% PAT-ATTEMPTS. 19-19 100% 12-12 100% ATTENDANCE. 253458 59269 3/84486 1/59269 Neutral Site Games. 3rd 4th Total | - | | |
| Net punt average | | | |
| TIME OF POSSESSION/GAME. 30:27 29:33 3RD-DOWN CONVERSIONS. 24/62 20/62 3rd-Down Pct. 39% 32% 4TH-DOWN CONVERSIONS. 4/5 1/4 4th-Down Pct. 80% 25% SACKS BY-YARDS. 6-48 6-40 MISC YARDS. 0 0 TOUCHDOWNS SCORED. 19 12 FIELD GOALS-ATTEMPTS. 10-11 5-7 ON-SIDE KICKS. 0-0 2-2 RED-ZONE SCORES. 20-22 91% 11-12 92% RED-ZONE TOUCHDOWNS. 11-22 50% 7-12 58% PAT-ATTEMPTS. 19-19 100% 12-12 100% ATTENDANCE. 253458 59269 3/84486 1/59269 Neutral Site Games. 3rd 4th Total | - | | |
| 3rd-Down Pct | | 30:27 | 29:33 |
| 4TH-DOWN CONVERSIONS 4/5 1/4 4th-Down Pct | 3RD-DOWN CONVERSIONS | 24/62 | 20/62 |
| 4th-Down Pct | 3rd-Down Pct | 39% | 32% |
| SACKS BY-YARDS | | 4/5 | 1/4 |
| MISC YARDS | | | |
| TOUCHDOWNS SCORED. 19 12 FIELD GOALS-ATTEMPTS. 10-11 5-7 ON-SIDE KICKS. 0-0 2-2 RED-ZONE SCORES. 20-22 91% 11-12 92% RED-ZONE TOUCHDOWNS. 11-22 50% 7-12 58% PAT-ATTEMPTS. 19-19 100% 12-12 100% ATTENDANCE. 253458 59269 Games/Avg Per Game. 3/84486 1/59269 Neutral Site Games. 1/76260 SCORE BY QUARTERS 1st 2nd 3rd 4th Total | | | |
| FIELD GOALS-ATTEMPTS 10-11 5-7 ON-SIDE KICKS 0-0 2-2 RED-ZONE SCORES 20-22 91% 11-12 92% RED-ZONE TOUCHDOWNS 11-22 50% 7-12 58% PAT-ATTEMPTS 19-19 100% 12-12 100% ATTENDANCE 253458 59269 Games/Avg Per Game 3/84486 1/59269 Neutral Site Games 1/76260 SCORE BY QUARTERS 1st 2nd 3rd 4th Total | | | |
| ON-SIDE KICKS | | | |
| RED-ZONE SCORES 20-22 91% 11-12 92% RED-ZONE TOUCHDOWNS 11-22 50% 7-12 58% PAT-ATTEMPTS 19-19 100% 12-12 100% ATTENDANCE 253458 59269 Games/Avg Per Game 3/84486 1/59269 Neutral Site Games 1st 2nd 3rd 4th CORE BY QUARTERS 1st 2nd 3rd 4th Oklahoma 41 40 52 30 - | | | |
| RED-ZONE TOUCHDOWNS 11-22 50% 7-12 58% PAT-ATTEMPTS 19-19 100% 12-12 100% ATTENDANCE 253458 59269 Games/Avg Per Game 3/84486 1/59269 Neutral Site Games 1/76260 SCORE BY QUARTERS 1st 2nd 3rd 4th Total | | | |
| PAT-ATTEMPTS 19-19 100% 12-12 100% ATTENDANCE 253458 59269 Games/Avg Per Game 3/84486 1/59269 Neutral Site Games 1/76260 1/76260 SCORE BY QUARTERS 1st 2nd 3rd 4th Total | | | |
| ATTENDANCE 253458 59269 Games/Avg Per Game 3/84486 1/59269 Neutral Site Games 1/76260 1/76260 SCORE BY QUARTERS 1st 2nd 3rd 4th Total Oklahoma 41 40 52 30 - 163 | | | |
| Games/Avg Per Game 3/84486 1/59269 Neutral Site Games 1/76260 SCORE BY QUARTERS 1st 2nd 3rd 4th Total Oklahoma 41 40 52 30 163 | | | |
| Neutral Site Games 1/76260 SCORE BY QUARTERS 1st 2nd 3rd 4th Total Oklahoma 41 40 52 30 - 163 | | | |
| Oklahoma 41 40 52 30 - 163 | | | |
| Oklahoma 41 40 52 30 - 163 | | | |
| Oklahoma 41 40 52 30 - 163 | SCORE BY QUARTERS 1st 2nd | 3rd 4th | Total |
| | | | |
| Opponents 24 16 24 35 - 99 | | | |
| | Opponents 24 16 | 24 35 - | 99 |

2006 Oklahoma Football Oklahoma Overall Individual Statistics (as of Oct 08, 2006) All games

| RUSHING | | | | | | - | | - | Avg/G |
|-----------------|---|------|------|--------|-----|------|------|-----|----------|
| Peterson, Adria | 5 | 142 | 795 | 43 | 752 | 5.3 | 8 | 37 | 150.4 |
| Patrick, Allen | 5 | 16 | 58 | 3 | 55 | 3.4 | 0 | 15 | 11.0 |
| Thompson, Paul | 5 | 21 | 74 | 51 | 23 | 1.1 | 1 | 27 | 4.6 |
| Gutierrez, Jaco | 5 | 2 | 17 | 0 | 17 | 8.5 | 0 | 15 | 3.4 |
| Johnson, Manuel | 4 | 1 | 9 | 0 | 9 | 9.0 | 0 | 9 | 2.2 |
| Strong, Fred | 4 | 1 | 5 | 0 | 5 | 5.0 | 0 | 5 | 1.2 |
| Iglesias, Juaqu | 5 | 1 | 2 | 0 | 2 | 2.0 | 0 | 2 | 0.4 |
| TEAM | 4 | 3 | 0 | 18 | -18 | -6.0 | 0 | 0 | -4.5 |
| Total | 5 | 187 | 960 | 115 | 845 | 4.5 | 9 | 37 | 169.0 |
| Opponents | 5 | 172 | 792 | 149 | 643 | 3.7 | 5 | 54 | 128.6 |
| PASSING | | | | - | | | | | Lng Avg/ |
| Thompson, Paul | 5 | 150. | 46 7 | 76-125 | -5 | 60.8 | 1139 | 8 | 73 227. |
| Halzle, Joey | 1 | 113. | .00 | 1-2- | 0 | 50.0 | 15 | 5 0 | 15 15. |
| TEAM | 4 | 0. | .00 | 0-1- | 0 | 0.0 | C | 0 | 00. |

 Total.....
 5
 148.70
 77-128-5
 60.2
 1154
 8
 73
 230.8

 Opponents.....
 5
 121.36
 69-127-4
 54.3
 873
 6
 67
 174.6

| RECEIVING | GP | No. | Yds | Avg | TD | Long | Avg/G |
|-----------------|----|-----|------|------|----|------|-------|
| | | | | | | | |
| Iglesias, Juaqu | 5 | 21 | 257 | 12.2 | 1 | 37 | 51.4 |
| Kelly, Malcolm | 5 | 19 | 410 | 21.6 | 4 | 73 | 82.0 |
| Finley, Joe Jon | 5 | 8 | 120 | 15.0 | 1 | 36 | 24.0 |
| Johnson, Manuel | 4 | 8 | 89 | 11.1 | 0 | 20 | 22.2 |
| Strong, Fred | 4 | 8 | 73 | 9.1 | 0 | 25 | 18.2 |
| Peterson, Adria | 5 | 5 | 82 | 16.4 | 1 | 69 | 16.4 |
| Gresham, Jermai | 5 | 3 | 77 | 25.7 | 1 | 41 | 15.4 |
| Pleasant, Ian | 5 | 2 | 13 | 6.5 | 0 | 11 | 2.6 |
| Smith, Reggie | 5 | 1 | 12 | 12.0 | 0 | 12 | 2.4 |
| Tennell, Adron | 5 | 1 | 11 | 11.0 | 0 | 11 | 2.2 |
| Eldridge, Brody | 5 | 1 | 10 | 10.0 | 0 | 10 | 2.0 |
| Total | 5 | 77 | 1154 | 15.0 | 8 | 73 | 230.8 |
| Opponents | 5 | 69 | 873 | 12.7 | 6 | 67 | 174.6 |

| PUNT RETURNS | | | | | |
|-----------------|-----|-----|------|----|------|
| Smith, Reggie | 15 | 204 | 13.6 | 1 | 62 |
| Total | 15 | 204 | 13.6 | 1 | 62 |
| Opponents | 6 | 37 | 6.2 | 0 | 14 |
| INTERCEPTIONS | | | - | | - |
| Harris, Nic | | | 3.7 | | |
| Latimer, Zach | 1 | 22 | 22.0 | 1 | 22 |
| Total | 4 | 33 | 8.2 | 1 | 22 |
| Opponents | 5 | 11 | 2.2 | 0 | 11 |
| KICK RETURNS | No. | Yds | Avg | TD | Long |
| Peterson, Adria | 7 | 162 | 23.1 | 0 | 59 |
| Smith, Reggie | 5 | 124 | 24.8 | 0 | 55 |
| Iglesias, Juaqu | 4 | 127 | 31.8 | 0 | 33 |
| TEAM | 1 | 0 | 0.0 | 0 | C |
| Total | 17 | 413 | 24.3 | 0 | 59 |
| Opponents | 16 | 320 | 20.0 | 0 | 34 |
| FUMBLE RETURNS | | | - | | - |
| | | | | | |
| Total | 0 | 0 | 0.0 | 0 | C |

2006 Oklahoma Football Oklahoma Overall Individual Statistics (as of Oct 08, 2006) All games

| PATs | | | | | | | | | | |
|-----------------|----|-------|-------|------|-----|------|-----|-----|--------|-----|
| SCORING | TD | FGs | Kick | Rush | Rcv | Pass | DXP | Saf | Points | TOT |
| | | | | | | | | | | |
| Peterson, Adria | 9 | 0-0 | 0-0 | 0-0 | 0 | 0-0 | 0 | 0 | 54 | The |
| Hartley, Garret | 0 | 10-11 | 19-19 | 0-0 | 0 | 0-0 | 0 | 0 | 49 | Pet |
| Kelly, Malcolm | 4 | 0-0 | 0-0 | 0-0 | 0 | 0-0 | 0 | 0 | 24 | Pat |
| Smith, Reggie | 1 | 0-0 | 0-0 | 0-0 | 0 | 0-0 | 0 | 0 | 6 | Gut |
| Thompson, Paul | 1 | 0-0 | 0-0 | 0-0 | 0 | 0-0 | 0 | 0 | 6 | Hal |
| Gresham, Jermai | 1 | 0-0 | 0-0 | 0-0 | 0 | 0-0 | 0 | 0 | 6 | Joh |
| Finley, Joe Jon | 1 | 0-0 | 0-0 | 0-0 | 0 | 0-0 | 0 | 0 | 6 | Str |
| Latimer, Zach | 1 | 0-0 | 0-0 | 0-0 | 0 | 0-0 | 0 | 0 | 6 | Igl |
| Iglesias, Juaqu | 1 | 0-0 | 0-0 | 0-0 | 0 | 0-0 | 0 | 0 | 6 | TEA |
| Total | 19 | 10-11 | 19-19 | 0-0 | 0 | 0-0 | 0 | 0 | 163 | Tot |
| Opponents | 12 | 5-7 | 12-12 | 0-0 | 0 | 0-0 | 0 | 0 | 99 | Opp |

| TOTAL OFFENSE | G | Plays | Rush | Pass | Total | Avg/G | |
|-----------------|---|-------|------|------|-------|-------|--|
| | | | | | | | |
| Thompson, Paul | 5 | 146 | 23 | 1139 | 1162 | 232.4 | |
| Peterson, Adria | 5 | 142 | 752 | 0 | 752 | 150.4 | |
| Patrick, Allen | 5 | 16 | 55 | 0 | 55 | 11.0 | |
| Gutierrez, Jaco | 5 | 2 | 17 | 0 | 17 | 3.4 | |
| Halzle, Joey | 1 | 2 | 0 | 15 | 15 | 15.0 | |
| Johnson, Manuel | 4 | 1 | 9 | 0 | 9 | 2.2 | |
| Strong, Fred | 4 | 1 | 5 | 0 | 5 | 1.2 | |
| Iglesias, Juaqu | 5 | 1 | 2 | 0 | 2 | 0.4 | |
| TEAM | 4 | 4 | -18 | 0 | -18 | -4.5 | |
| Total | 5 | 315 | 845 | 1154 | 1999 | 399.8 | |
| Opponents | 5 | 299 | 643 | 873 | 1516 | 303.2 | |
| | | | | | | | |

| FIELD GOALS | FGM-FGA Po | t 01-19 | 20-29 | 30-39 | 40-49 | 50-99 | Lg | Blk | | | |
|-----------------|------------|----------|--------|--------|------------|-----------|----|-----|--|--|--|
| Hartley, Garret | 10-11 90 | 9 0-0 | 4-4 | 4-4 | 2-3 | 0-0 | 44 | 1 | | | |
| FG SEQUENCE | Oklaho | Oklahoma | | | | OPPONENTS | | | | | |
| UAB | (30) | | | (1 | 32),43 | | | | | | |
| WASHINGTON | (44), | 37),(30 |) | (3 | 32),(24 | 1) | | | | | |
| Oregon | (41), | 20),(20 |),(22) | ,44 (2 | 22),51 | ,(48) | | | | | |
| Middle Tennesse | (28) | | | - | | | | | | | |
| Texas | (35) | | | - | | | | | | | |

| PUNTING | No. | Yds | Avg 1 | Long | ТВ | FC I | 20 Bll | kd |
|-----------------|-----|------|-------|------|----|------|--------|------|
| | | | | | | | | |
| Cohen, Michael | 15 | 623 | 41.5 | 55 | 0 | 5 | 4 | 0 |
| Knall, Mike | 4 | 125 | 31.2 | 38 | 1 | 1 | 3 | 0 |
| Total | 19 | 748 | 39.4 | 55 | 1 | 6 | 7 | 0 |
| Opponents | 31 | 1283 | 41.4 | 82 | 1 | 4 | 6 | 1 |
| | | | | | | | | |
| KICKOFFS | No. | Yds | Avg | TB | ов | Retn | Net | YdLn |
| | | | | | | | | |
| Hartley, Garret | 34 | 2076 | 61.1 | 15 | 2 | | | |
| Total | 34 | 2076 | 61.1 | 15 | 2 | 320 | 42.8 | 22 |
| Opponents | 19 | 1119 | 58.9 | 3 | 0 | 413 | 34.0 | 31 |

Numbers in (parentheses) indicate field goal was made.

2006 Oklahoma Football Oklahoma Overall Individual Statistics (as of Oct 08, 2006) All games

| ALL PURPOSE | | Rush | | PR | | IR | | Avg/G |
|-----------------|---|------|------|-----|-----|----|------|-------|
| Peterson, Adria | 5 | 752 | 82 | 0 | 162 | 0 | 996 | 199.2 |
| Kelly, Malcolm | 5 | 0 | 410 | 0 | 0 | 0 | 410 | 82.0 |
| Iglesias, Juaqu | 5 | 2 | 257 | 0 | 127 | 0 | 386 | 77.2 |
| Smith, Reggie | 5 | 0 | 12 | 204 | 124 | 0 | 340 | 68.0 |
| Finley, Joe Jon | 5 | 0 | 120 | 0 | 0 | 0 | 120 | 24.0 |
| Johnson, Manuel | 4 | 9 | 89 | 0 | 0 | 0 | 98 | 24.5 |
| Strong, Fred | 4 | 5 | 73 | 0 | 0 | 0 | 78 | 19.5 |
| Gresham, Jermai | 5 | 0 | 77 | 0 | 0 | 0 | 77 | 15.4 |
| Patrick, Allen | 5 | 55 | 0 | 0 | 0 | 0 | 55 | 11.0 |
| Thompson, Paul | 5 | 23 | 0 | 0 | 0 | 0 | 23 | 4.6 |
| Latimer, Zach | 5 | 0 | 0 | 0 | 0 | 22 | 22 | 4.4 |
| Gutierrez, Jaco | 5 | 17 | 0 | 0 | 0 | 0 | 17 | 3.4 |
| Pleasant, Ian | 5 | 0 | 13 | 0 | 0 | 0 | 13 | 2.6 |
| Harris, Nic | 5 | 0 | 0 | 0 | 0 | 11 | 11 | 2.2 |
| Tennell, Adron | 5 | 0 | 11 | 0 | 0 | 0 | 11 | 2.2 |
| Eldridge, Brody | 5 | 0 | 10 | 0 | 0 | 0 | 10 | 2.0 |
| TEAM | 4 | -18 | 0 | 0 | 0 | 0 | -18 | -4.5 |
| Total | 5 | 845 | 1154 | 204 | 413 | 33 | 2649 | 529.8 |
| Opponents | 5 | 643 | 873 | 37 | 320 | 11 | 1884 | 376.8 |

2006 Oklahoma Football Oklahoma Overall Defensive Statistics (as of Oct 08, 2006) All games

| | | | | 1 | Tackles- | | -Sacks- | Pass | s Def- | | -Fumble | es- | Blkd | |
|--------|-----------------|----|-----|-----|----------|---------|---------|------|--------|----|---------|-----|------|-----|
| DE | FENSIVE LEADERS | GP | • | | Total | TFL/Yds | • | • | | | Rcv-Yds | | | Saf |
| 42 | Alexander, Rufu | 5 | 20 | 21 | 41 | 5.5-13 | 1-4 | • | 2 | 2 | 1-0 | 2 | • | • |
| 46 | Latimer, Zach | 5 | 17 | 16 | 33 | 5.5-23 | 2-18 | 1-22 | 2 | 1 | • | 1 | • | • |
| 41 | Williams, Darie | 5 | 16 | 15 | 31 | 1.5-5 | • | • | 1 | • | 1-0 | 1 | • | • |
| 5 | Harris, Nic | 5 | 16 | 10 | 26 | 3.5-20 | 1-4 | 3-11 | 1 | 2 | • | • | • | • |
| 3 | Smith, Reggie | 5 | 12 | 6 | 18 | 1.0-3 | • | • | 3 | • | • | • | • | • |
| 6 | Carter, Jason | 4 | 11 | 7 | 18 | • | • | • | 1 | • | • | • | 1 | • |
| 58 | Thibodeaux, Cal | 5 | 7 | 9 | 16 | 4.5-14 | • | • | • | 2 | 1-0 | • | • | • |
| 92 | Birdine, Larry | 5 | 6 | 9 | 15 | 4.0-11 | 1-7 | • | • | 1 | • | 1 | • | • |
| 99 | Ah You, C.J. | 5 | 6 | 6 | 12 | 1.0-2 | • | • | 1 | 5 | • | • | • | • |
| 25 | Wolfe, D.J. | 5 | 4 | 7 | 11 | 0.5-1 | • | • | 3 | • | 1-0 | • | • | • |
| 97 | Bennett, Cory | 5 | 4 | 7 | 11 | • | • | • | | | • | • | | |
| 90 | Coleman, Steven | 5 | 3 | 6 | 9 | 2.5-19 | 1-15 | • | | • | • | • | • | |
| 40 | Lofton, Curtis | 5 | 3 | 6 | 9 | • | • | • | | | • | 1 | | |
| 16 | Baker, Lewis | 5 | 6 | 2 | 8 | 1.0-2 | • | • | | | 1-0 | • | | |
| 96 | Granger, DeMarc | 5 | 1 | 6 | 7 | 2.0-4 | • | • | | 1 | • | • | | |
| 24 | Walker, Marcus | 5 | 4 | 3 | 7 | • | • | • | 4 | | • | • | | |
| 11 | Holmes, Lendy | 5 | 2 | 5 | 7 | 1.5-3 | • | • | 2 | | 1-0 | • | | |
| 51 | Pleasant, Demar | 5 | 2 | 4 | 6 | • | • | • | | | 1-0 | • | | |
| 22 | Clayton, Keenan | 5 | 1 | 4 | 5 | 0.5-1 | • | • | 1 | | • | • | | |
| 98 | Williams, John | 3 | 3 | 1 | 4 | • | • | • | | | • | • | | |
| 68 | Pendleton, Carl | 5 | 2 | 2 | 4 | • | • | • | | • | • | • | • | |
| 23 | Patrick, Allen | 5 | 3 | • | 3 | • | • | • | | | • | • | | |
| 21 | Gutierrez, Jaco | 5 | 1 | 2 | 3 | • | • | • | | • | • | • | • | |
| 91 | Dotson, Alonzo | 2 | 1 | 1 | 2 | • | • | • | • | • | • | • | • | • |
| 8A | Caleb, Brandon | 5 | 1 | • | 1 | • | • | • | | | • | • | | |
| 20 | Carter, Quinton | 2 | | 1 | 1 | • | • | • | | | • | • | | |
| 52 | Shaw, Derek | 5 | • | 1 | 1 | • | • | • | • | | • | | | |
| 19 | Finley, Joe Jon | 5 | | 1 | 1 | • | • | • | | | | • | | |
| 4 | Kelly, Malcolm | 5 | 1 | • | 1 | • | • | • | | | • | • | | |
| | Total | 5 | 153 | 158 | 311 | 34-121 | 6-48 | 4-33 | 21 | 14 | 7-0 | 6 | 1 | |
| | Opponents | 5 | 185 | 160 | 345 | 30-100 | 6-40 | 5-11 | 9 | 5 | 8-29 | 8 | 1 | • |
| | | | | | | | | | | | | | | |

2006 Oklahoma Football Oklahoma Team Game-by-Game Comparison (as of Oct 08, 2006) All games

| | | | FIRST 1 | DOWNS | | RUSHING | PASSING | | TOTAL OFFENSE | Return | Turn- |
|-----------------|-------|-------|---------|-------|-----|-----------------|---------------------|---------|-----------------|---------|-------|
| Opponent | Score | Total | Rush | Pass | Pen | Number-Yards | Comp-Att-Int | Yards | Plays-Yards | Yards | Overs |
| | | / | / | / | / | / | / | / | / | / | / |
| UAB | 24-17 | 14/14 | 5/8 | 9/6 | 0/0 | 29-143 / 40-135 | 14-24- 2 / 11-17- 0 | 227/169 | 53-370 / 57-304 | 181/75 | 4/1 |
| WASHINGTON | 37-20 | 22/17 | 10/8 | 12/9 | 0/0 | 35-181 / 40-204 | 21-33- 1 / 14-30- 0 | 272/180 | 68-453 / 70-384 | 128/40 | 2/1 |
| Oregon | 33-34 | 19/26 | 7/11 | 9/14 | 3/1 | 43-207 / 32-158 | 13-24- 0 / 27-42- 2 | 174/343 | 67-381 / 74-501 | 120/114 | 1/4 |
| MIDDLE TENNESSE | 59-0 | 21/7 | 9/3 | 12/4 | 0/0 | 44-190 / 28-22 | 14-20- 0 / 6-20- 2 | 272/73 | 64-462 / 48-95 | 116/108 | 2/5 |
| Texas | 10-28 | 13/13 | 4/9 | 9/4 | 0/0 | 36-124 / 32-124 | 15-27- 2 / 11-18- 0 | 209/108 | 63-333 / 50-232 | 105/60 | 5/0 |
| | | | | | | | | | | | |

Totals...... 163-99 89/77 35/39 51/37 3/1 187-845 /172-643 77-128- 5/ 69-127- 4 1154/873 315-1999/ 299-1516 650/397 14/11

Note: Game totals are displayed in the format TEAM/OPPONENT for each category

| | 3rd Down | 4th Down | Time of | TOP | Avg | Avg | Avg | Punting | PENALTIES |
|-----------------|---------------|-------------|---------------|--------|----------|----------|----------|-------------------|-----------------|
| Opponent | Conversions | Conversions | Possession | Margin | Yds/Rush | Yds/Pass | Yds/Play | Number-Avg | No-Yds / No-Yds |
| | / | / | / | | / | / | / | / | / |
| UAB | 3-11 / 2-11 | 0-0 / 0-0 | 24:46/ 35:14 | -10:28 | 4.9/3.4 | 9.5/9.9 | 7.0/5.3 | 4-40.0 / 7-44.3 | 5-40 / 11-77 |
| WASHINGTON | 5-12 / 6-16 | 1-1 / 0-2 | 30:43/ 29:17 | 1:26 | 5.2/5.1 | 8.2/6.0 | 6.7/5.5 | 3-44.3 / 6-48.3 | 7-38 / 6-50 |
| Oregon | 4-14 / 8-14 | 1-1 / 1-1 | 34:28/ 25:32 | 8:56 | 4.8/4.9 | 7.2/8.2 | 5.7/6.8 | 5-45.6 / 3-36.0 | 8-69 / 6-49 |
| MIDDLE TENNESSE | 4-9 / 1-11 | 1-2 / 0-1 | 30:11/ 29:49 | 0:22 | 4.3/0.8 | 13.6/3.7 | 7.2/2.0 | 2-28.5 / 8-39.0 | 2-10 / 2-10 |
| Texas | 8-16 / 3-10 | 1-1 / 0-0 | 32:09/ 27:51 | 4:18 | 3.4/3.9 | 7.7/6.0 | 5.3/4.6 | 5-34.0 / 7-37.6 | 11-72 / 3-30 |
| Totals | 24-62 / 20-62 | 4-5 / 1-4 | 152:17/147:43 | 4:34 | 4.5/3.7 | 9.0/6.9 | 6.3/5.1 | 19-39.4 / 31-41.4 | 33-229 / 28-216 |

Note: Game totals are displayed in the format TEAM/OPPONENT for each category

INDIVIDUAL GAME HIGHS

| Rushes | 34 | Peterson, Adria at Oregon (Sep 16, 2006) |
|----------------------|------|---|
| Yards Rushing | 211 | Peterson, Adria at Oregon (Sep 16, 2006) |
| TD Rushes | 3 | Peterson, Adria vs Middle Tennesse (Sep 23, 2006) |
| Long Rush | 37 | Peterson, Adria vs UAB (Sep 02, 2006) |
| Pass attempts | 33 | Thompson, Paul vs WASHINGTON (Sep 09, 2006) |
| Pass completions | 21 | Thompson, Paul vs WASHINGTON (Sep 09, 2006) |
| Yards Passing | 272 | Thompson, Paul vs WASHINGTON (Sep 09, 2006) |
| TD Passes | 3 | Thompson, Paul vs Middle Tennesse (Sep 23, 2006) |
| Long Pass | 73 | Thompson, Paul vs Middle Tennesse (Sep 23, 2006) |
| Receptions | 6 | Kelly, Malcolm vs WASHINGTON (Sep 09, 2006) |
| Yards Receiving | 164 | Kelly, Malcolm vs Middle Tennesse (Sep 23, 2006) |
| TD Receptions | 2 | Kelly, Malcolm vs WASHINGTON (Sep 09, 2006) |
| Long Reception | 73 | Kelly, Malcolm vs Middle Tennesse (Sep 23, 2006) |
| Field Goals | 4 | Hartley, Garret at Oregon (Sep 16, 2006) |
| Long Field Goal | 44 | Hartley, Garret vs WASHINGTON (Sep 09, 2006) |
| Punts | 5 | Cohen, Michael at Oregon (Sep 16, 2006) |
| Punting Avg | 45.6 | Cohen, Michael at Oregon (Sep 16, 2006) |
| Long Punt | 55 | Cohen, Michael at Oregon (Sep 16, 2006) |
| Long Punt Return | 62 | Smith, Reggie vs WASHINGTON (Sep 09, 2006) |
| Long Kickoff Return. | 59 | Peterson, Adria vs Texas (Oct 07, 2006) |
| Tackles | 13 | Williams, Darie vs WASHINGTON (Sep 09, 2006) |
| Sacks | 2.0 | Latimer, Zach vs Middle Tennesse (Sep 23, 2006) |
| Tackles For Loss | 4.0 | Alexander, Rufu vs Middle Tennesse (Sep 23, 2006) |
| Interceptions | 2 | Harris, Nic at Oregon (Sep 16, 2006) |

TEAM GAME HIGHS

| Rushes | 44 | vs Middle Tennesse (Sep 23, 2006) |
|------------------|------|-----------------------------------|
| Yards Rushing | 207 | at Oregon (Sep 16, 2006) |
| Yards Per Rush | 5.2 | vs WASHINGTON (Sep 09, 2006) |
| TD Rushes | 3 | vs Middle Tennesse (Sep 23, 2006) |
| Pass attempts | 33 | vs WASHINGTON (Sep 09, 2006) |
| Pass completions | 21 | vs WASHINGTON (Sep 09, 2006) |
| Yards Passing | 272 | vs WASHINGTON (Sep 09, 2006) |
| | | vs Middle Tennesse (Sep 23, 2006) |
| Yards Per Pass | 13.6 | vs Middle Tennesse (Sep 23, 2006) |
| TD Passes | 3 | vs Middle Tennesse (Sep 23, 2006) |
| Total Plays | 68 | vs WASHINGTON (Sep 09, 2006) |
| Total Offense | 462 | vs Middle Tennesse (Sep 23, 2006) |
| Yards Per Play | 7.2 | vs Middle Tennesse (Sep 23, 2006) |
| Points | 59 | vs Middle Tennesse (Sep 23, 2006) |
| Sacks By | 3 | vs Middle Tennesse (Sep 23, 2006) |
| First Downs | 22 | vs WASHINGTON (Sep 09, 2006) |
| Penalties | 11 | vs Texas (Oct 07, 2006) |
| Penalty Yards | 72 | vs Texas (Oct 07, 2006) |
| Turnovers | 5 | vs Texas (Oct 07, 2006) |
| Interceptions By | 2 | at Oregon (Sep 16, 2006) |
| | | vs Middle Tennesse (Sep 23, 2006) |
| | | |

OPPONENT INDIVIDUAL GAME HIGHS

| Rushes Yards Rushing TD Rushes | 23 144 1 | Stewart,J., at Oregon (Sep 16, 2006) Stewart,J., at Oregon (Sep 16, 2006) WHITE, Corey, vs UAB (Sep 02, 2006) James, Kenny, vs WASHINGTON (Sep 09, 2006) Stewart,J., at Oregon (Sep 16, 2006) Dixon,Dennis, at Oregon (Sep 16, 2006) Young, Selvin, vs Texas (Oct 07, 2006) |
|--------------------------------------|----------------|---|
| Long Rush | 54 | James, Kenny, vs WASHINGTON (Sep 09, 2006) |
| Pass attempts | 41 | Dixon,Dennis, at Oregon (Sep 16, 2006) |
| Pass completions | 26 | Dixon,Dennis, at Oregon (Sep 16, 2006) |
| Yards Passing | 341 | Dixon,Dennis, at Oregon (Sep 16, 2006) |
| TD Passes | 2 | Dixon,Dennis, at Oregon (Sep 16, 2006) |
| | | McCoy, Colt, vs Texas (Oct 07, 2006) |
| Long Pass | 67 | Dixon,Dennis, at Oregon (Sep 16, 2006) |
| Receptions | 9 | Williams,Jaison, at Oregon (Sep 16, 2006) |
| Yards Receiving | 177 | Williams,Jaison, at Oregon (Sep 16, 2006) |
| TD Receptions | 1 | WHITE, Corey, vs UAB (Sep 02, 2006) |
| | | Shackelford, S., vs WASHINGTON (Sep 09, 2006) |
| | | Williams,Jaison, at Oregon (Sep 16, 2006) |
| | | Paysinger,Brian, at Oregon (Sep 16, 2006) |
| | | Sweed, Limas, vs Texas (Oct 07, 2006) |
| | | Shipley, Jordan, vs Texas (Oct 07, 2006) |
| Long Reception | 67 | Williams,Jaison, at Oregon (Sep 16, 2006) |
| Field Goals | 2 | Braunstein, M., vs WASHINGTON (Sep 09, 2006) |
| | | Martinez,Paul, at Oregon (Sep 16, 2006) |
| Long Field Goal | 48 | Martinez,Paul, at Oregon (Sep 16, 2006) |
| Punts | 8 | Smith, Colby, vs Middle Tennesse (Sep 23, 2006) |
| Punting Avg | 56.0 | Douglas, Sean, vs WASHINGTON (Sep 09, 2006) |
| Long Punt | 82 | Douglas, Sean, vs WASHINGTON (Sep 09, 2006) |
| Long Punt Return | 14 | Johnson,J., at Oregon (Sep 16, 2006) |
| Long Kickoff Return. | 34 | McNair, DeMarco, vs Middle Tennesse (Sep 23, 2006) |
| Tackles | 14 | Phillips,Blair, at Oregon (Sep 16, 2006) |
| Sacks | 1.0 | REGISTER, B., vs UAB (Sep 02, 2006) |
| | | Stevens, Chris, vs WASHINGTON (Sep 09, 2006) Thurmond,Walter, at Oregon (Sep 16, 2006) Tuitele,A.J., at Oregon (Sep 16, 2006) Robison, Brian, vs Texas (Oct 07, 2006) |
| | | Miller, Roy, vs Texas (Oct 07, 2006) |
| Tackles For Loss | 3.0 | Sabb, J.K., vs Middle Tennesse (Sep 23, 2006) |
| Interceptions | 2 | Ross, Aaron, vs Texas (Oct 07, 2006) |

OPPONENT TEAM GAME HIGHS

| Rushes | 40 | vs UAB (Sep 02, 2006) |
|------------------|-----|-----------------------------------|
| | | vs WASHINGTON (Sep 09, 2006) |
| Yards Rushing | 204 | vs WASHINGTON (Sep 09, 2006) |
| Yards Per Rush | 5.1 | vs WASHINGTON (Sep 09, 2006) |
| TD Rushes | 2 | at Oregon (Sep 16, 2006) |
| Pass attempts | 42 | at Oregon (Sep 16, 2006) |
| Pass completions | 27 | at Oregon (Sep 16, 2006) |
| Yards Passing | 343 | at Oregon (Sep 16, 2006) |
| Yards Per Pass | 9.9 | vs UAB (Sep 02, 2006) |
| TD Passes | 2 | at Oregon (Sep 16, 2006) |
| | | vs Texas (Oct 07, 2006) |
| Total Plays | 74 | at Oregon (Sep 16, 2006) |
| Total Offense | 501 | at Oregon (Sep 16, 2006) |
| Yards Per Play | 6.8 | at Oregon (Sep 16, 2006) |
| Points | 34 | at Oregon (Sep 16, 2006) |
| Sacks By | 2 | at Oregon (Sep 16, 2006) |
| | | vs Texas (Oct 07, 2006) |
| First Downs | 26 | at Oregon (Sep 16, 2006) |
| Penalties | 11 | vs UAB (Sep 02, 2006) |
| Penalty Yards | 77 | vs UAB (Sep 02, 2006) |
| Turnovers | 5 | vs Middle Tennesse (Sep 23, 2006) |
| Interceptions By | 2 | |
| | | vs Texas (Oct 07, 2006) |
| | | |

2006 Oklahoma Football Oklahoma By-Quarter Statistics (as of Oct 08, 2006) All games

3rd-Down Conversions

| Date | Opponent | Score | Over | all | 1st | Qtr | 2nd | Qtr | 3rd | Qtr | 4th | Qtr | OT | Qtr |
|------------------|----------------------------------|-------|-------------|----------------|------------|----------------|------------|----------------|------------|----------------|------------|----------------|------------|------|
| Sep 02 Sep 09 | UAB W WASHINGTON W | | | 27.3% 41.7% | 3-4 1-3 | 75.0% 33.3% | 0-3 2-4 | 0.0% | 0-0 2-3 | 0.0% | 0-4 0-2 | 0.0% | | |
| Sep 16 Sep 23 | at Oregon L Middle Tennesse W | | 4-14 4-9 | 28.6% 44.4% | 0-2 1-2 | 0.0% 50.0% | 0-4 2-4 | 0.0% 50.0% | 3-4 1-2 | 75.0% 50.0% | 1-4 0-1 | 25.0% 0.0% | | |
| *Oct 07 | vs Texas L | 10-28 | 8-16 | 50.0% | 1-3 | 33.3% | 1-3 | 33.3% | 3-5 | 60.0% | 3-5 | 60.0% | | |
| | Oklahoma Opponents | | | 38.7% 32.3% | | 42.9% 37.5% | | 27.8% 42.1% | | 64.3% 33.3% | | 25.0% 13.3% | 0-0 0-0 | 0.0% |

4th-Down Conversions

| Date | Opponent | Score | Ove | rall | 1st | Qtr | 2nd | Qtr | 3rd | Qtr | 4th | Qtr | OT | Qtr |
|---------|-------------------|-------|-----|--------|-----|------|-----|-------|-----|------|-----|--------|-----|------|
| Sep 02 | UAB W | 24-17 | 0-0 | 0.0% | 0-0 | 0.0% | 0-0 | 0.0% | 0-0 | 0.0% | 0-0 | 0.0% | | |
| Sep 09 | WASHINGTON W | 37-20 | 1-1 | 100.0% | 0-0 | 0.0% | 0-0 | 0.0% | 0-0 | 0.0% | 1-1 | 100.0% | | |
| Sep 16 | at Oregon L | 33-34 | 1-1 | 100.0% | 0-0 | 0.0% | 0-0 | 0.0% | 0-0 | 0.0% | 1-1 | 100.0% | | |
| Sep 23 | Middle Tennesse W | 59-0 | 1-2 | 50.0% | 0-0 | 0.0% | 1-2 | 50.0% | 0-0 | 0.0% | 0-0 | 0.0% | | |
| *Oct 07 | vs Texas L | 10-28 | 1-1 | 100.0% | 0-0 | 0.0% | 0-0 | 0.0% | 0-0 | 0.0% | 1-1 | 100.0% | | |
| | Oklahoma | | 4-5 | 80.0% | 0-0 | 0.0% | 1-2 | 50.0% | 0-0 | 0.0% | 3-3 | 100.0% | 0-0 | 0.0% |
| | Opponents | | 1-4 | 25.0% | 0-0 | 0.0% | 0-0 | 0.0% | 0-0 | 0.0% | 1-4 | 25.0% | 0-0 | 0.0% |

| | | Time of Possession | | | | | | | | |
|---------|-------------------|--------------------|---------|---------|---------|---------|---------|--------|--|--|
| Date | Opponent | Score | Overall | 1st Qtr | 2nd Qtr | 3rd Qtr | 4th Qtr | OT Qtr | | |
| Sep 02 | UAB W | 24-17 | 24:46 | 8:43 | 3:47 | 5:00 | 7:16 | | | |
| Sep 09 | WASHINGTON W | 37-20 | 30:43 | 8:43 | 6:50 | 7:01 | 8:09 | | | |
| Sep 16 | at Oregon L | 33-34 | 34:28 | 6:47 | 9:07 | 7:57 | 10:37 | | | |
| Sep 23 | Middle Tennesse W | 59-0 | 30:11 | 5:56 | 9:35 | 10:12 | 4:28 | | | |
| *Oct 07 | vs Texas L | 10-28 | 32:09 | 6:55 | 9:07 | 8:46 | 7:21 | | | |
| | Oklahoma | Total | 152:17 | 37:04 | 38:26 | 38:56 | 37:51 | 0:00 | | |
| | | Avg. | 30:27 | 7:24 | 7:41 | 7:47 | 7:34 | 0:00 | | |
| | Opponents | Total | 147:43 | 37:56 | 36:34 | 36:04 | 37:09 | 0:00 | | |
| | | Avg. | 29:32 | 7:35 | 7:18 | 7:12 | 7:25 | 0:00 | | |

2006 Oklahoma Football Oklahoma Red-Zone Results (as of Oct 08, 2006) All games

Oklahoma Inside Opponent Red-Zone

| | | | Times | Times | Total | | Rush | Pass | FGs | Fa | iled | to sco | core inside RZ | | | |
|---------|-------------------|-------|-------|--------|-------|-----|------|------|------|-------|------|--------|----------------|------|------|--|
| Date | Opponent | Score | In RZ | Scored | Pts | TDs | TDs | TDs | Made | FGA D | owns | Int | Fumb | Half | Game | |
| Sep 02 | UAB W | 24-17 | 3 | 2 | 10 | 1 | 1 | 0 | 1 | 0 | 0 | 1 | 0 | 0 | 0 | |
| Sep 09 | WASHINGTON W | 37-20 | 5 | 5 | 27 | 3 | 2 | 1 | 2 | 0 | 0 | 0 | 0 | 0 | 0 | |
| Sep 16 | at Oregon L | 33-34 | 6 | 6 | 26 | 2 | 2 | 0 | 4 | 0 | 0 | 0 | 0 | 0 | 0 | |
| Sep 23 | Middle Tennesse W | 59-0 | 7 | 6 | 38 | 5 | 3 | 2 | 1 | 0 | 0 | 0 | 1 | 0 | 0 | |
| *Oct 07 | vs Texas L | 10-28 | 1 | 1 | 3 | 0 | 0 | 0 | 1 | 0 | 0 | 0 | 0 | 0 | 0 | |
| | Totals | | 22 | 20 | 104 | 11 | 8 | 3 | 9 | 0 | 0 | 1 | 1 | 0 | 0 | |
| | 00 - 5 00 (00 00) | | | | | | | | | | | | | | | |

20 of 22 (90.9%)

Opponents Inside Oklahoma Red-Zone

| Date | Opponent | Score | | Times Scored | Total Pts | TDs | Rush TDs | Pass TDs | FGs Made | F FGA | ailed Downs | to sco Int | | ide RZ Half | |
|---|--|------------------------|-----------------------|-----------------------|---------------------------|-----------------------|-----------------------|-----------------------|-----------------------|-----------------------|-----------------------|-----------------------|-----------------------|-----------------------|-----------------------|
| Sep 02 Sep 09 Sep 16 Sep 23 *Oct 07 | UABW WASHINGTONW at OregonL Middle TennesseW vs TexasL | 37-20 33-34 59-0 | 3 4 3 0 2 | 3 3 3 0 2 | 17 13 17 0 14 | 2 1 2 0 2 | 1 0 2 0 1 | 1 1 0 0 1 | 1 2 1 0 0 | 0 0 0 0 0 | 0 0 0 0 0 | 0 0 0 0 0 | 0 1 0 0 0 | 0 0 0 0 0 | 0 0 0 0 0 |
| | Totals 11 of 12 (91.7%) | | 12 | 11 | 61 | 7 | 4 | 3 | 4 | o | 0 | 0 | 1 | 0 | 0 |