KLAHOMA

Oklahoma Football Media Contacts

0: (405) 325-8413 | E: jordanc@ou.edu

Pete Moris, Assistant Athletics Director - Communications 0: (405) 325-0096 | E: pmoris@ou.edu Karl Anderson, Assistant Director 0: (405) 325-8571 | E: karl.anderson@ou.edu Jordan Christiansen, Graduate Assistant

153 FIRST-TEAM ALL-AMERICANS | 454 FIRST-TEAM ALL-CONFERENCE SELECTIONS | 5 HEISMAN WINNERS | 64 NATIONAL AWARD RECIPIENTS

2012 Oklahoma Schodule

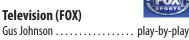
ZVIZ OKI	anoma sencaa			
Date	Opponent	Tim	e/Result	TV
9/1/12	at UTEP	W	24-7	FSN
9/8/12	FLORIDA A&M	W	69-13	PPV
9/22/12	#15 KANSAS ST.	6:5	50 P.M.	FOX
10/6/12	at Texas Tech		TBA	TBA
10/13/12	vs. Texas*		TBA	ABC
10/20/12	KANSAS		TBA	TBA
10/27/12	NOTRE DAME		TBA	TBA
11/3/12	at Iowa State		TBA	TBA
11/10/12	BAYLOR		TBA	TBA
11/17/12	at West Virginia		TBA	TBA
11/24/12	OKLAHOMA ST.		TBA	TBA
12/1/12	at TCU		TBA	TBA

* - Cotton Bowl (Dallas, Texas)

All times Central, home games in all caps

FOLLOW THE GAME





Charles Davis..... analyst Julie Alexandria sideline - Telecast also airing on Fox Sports Deportes

Radio (Sooner Network)

Flagship: KOKC AM-1520 Sirius/XM: 85



Internet: SoonerSports.com (subscription) Toby Rowland play-by-play Merv Johnson analyst Chris Planksideline Dusty Dvoracek/Teddy Lehman . . sideline analysts pre/postgame hosts

National Radio (Compass Media)

Drew Bontadelli play-by-play Dale Hellestrae analyst

Twitter

@SoonerSportscom @0U Football @SoonerSportsTV @0UontheAir



STAT OF THE WEEK


The Sooners are 63-1 at home under Bob Stoops with an even or positive turnover differential.



Support provided to OU Athletics Communications by STATS, LLC.

The Game At A Glance

Date: ... Saturday, Sept. 22, 2012 Time: 6:50 p.m. Location:..... Norman, Okla. Venue:..... Gaylord Family -Oklahoma Memorial Stadium Capacity:..... 82,112 Surface:Natural Grass



The Match-Up

No. 6 Oklahoma (2-0, 0-0 Big 12)

SOONERS

OU is coming off a 69-13 win vs. Florida A&M (9/8). Kansas State claimed a 35-21 victory vs. North Texas (9/15).

Live Stats: SoonerSports.com

- OU is a perfect 14-0 under Bob Stoops at home vs. ranked teams and 44-2 at home against Big 12 teams.
- Oklahoma is 6-0 in games played on Sept. 22, most recently a 52-10 win vs. Tulsa (9/22/90).
- The Sooners are aiming to start 3-0 for the 10th time in 14 seasons under Stoops.
- Oklahoma is 14-4 in the regular season under Stoops following a bye week.

The Series

- The Sooners lead the all-time series 71-17-4 and own a 35-6-3 advantage in games played in Norman.
- Last season at K-State, QB Landry Jones threw for a school-record 505 yards and added five TDs and the No. 9 Sooners scored the final 44 points of the game en route to a 58-17 win against the No. 8 Wildcats (10/29/11).
- Oklahoma has won five straight and eight of the last nine meetings between the two schools.
- The Sooners registered a 42-30 win (10/31/09) when OU and KSU last met in Norman.
- The two teams are 4-4 in the previous eight meetings when both squads have been ranked.

Big 12 Openers

- Oklahoma is 11-2 in Big 12 openers under Stoops: 7-0 home, 3-1 away and 1-1 neutral sites.
- OU has won four straight Big 12 openers, winning by an average score of 37.0 to 18.0.
- Oklahoma is a perfect 13-0 in its opening Big 12 home game of the season under Stoops, outscoring those foes by a combined margin of 512-219 (avg. score of 39.4 to 16.8).
- The Sooners are 8-1 against Kansas State under Stoops, including a perfect 8-0 in regular season games. Kansas State's last regular season win vs. OU was a 26-7 victory in Norman (10/25/97).

Pupil vs. Mentor

- Bob Stoops owns a 7-1 head-to-head record as a head coach vs. Bill Snyder.
- Stoops played under Hayden Fry at Iowa (1979-82) when Bill Snyder served on Fry's staff. Stoops later served as a grad assistant at lowa under both Fry and Snyder.
- When Snyder took the job at Kansas State in 1989, he brought in Stoops as the DBs coach and eventually promoted Stoops to co-defensive coordinator in 1991.

What to Watch

- Oklahoma is 78-3 (.963) at Gaylord Family Oklahoma Memorial Stadium under Stoops, including a 35-1 mark in the month of September. That lone September blemish was a 17-10 setback vs. TCU (9/3/05).
- OU is No. 6 in the AP Poll and remains No. 5 in the USA Today Coaches' Poll.
- QB Landry Jones owns a 31-8 (.795) record as a starter. He is one win away from tying QB Steve Davis (32 wins from 1973-75) for the top spot in OU history.
- The Sooners have outscored their first two opponents by a 93-20 margin, allowing only three second-half points.



Program Notes 2

Best Program of the BCS Era

The Sept. 17, 2012, "Franchise Issue" of ESPN The Magazine, sought to find the best program in the BCS era. Sooners fans will be pleased with the results as Oklahoma was chosen as the No. 1 team.



Top 5 Progams of the BCS Era

- 1. OKLAHOMA
- 2. Ohio State
- 3. Alabama
- 4. LSU
- 5. Texas

ESPN the Magazine created three major categories of FBS success (on-field success, off-field success, traditions of success), then split them into nine factors (see below). Oklahoma ranked near the top in almost every category:

- Strength of Schedule (No. 1) Average strength of schedule since 2003.
- Stadium Edge (No. 2) SportsNation poll results for game-day experience; home win percentage; differential between home and road win percentages.
- Title Track (No. 2) National titles [since 1936, emphasizing BCS era]; BCS bowl bids and wins; league titles; years in final AP Top 25 poll and AP top 10.
- Head Coach (No. 3) Tenure [CFB and NFL]; winning percentage; average turnover margin and average penalties per game [all since 2001].
- Player Success (No. 7) NFL draft picks [weighted by round]; Heisman winners [all].
- Recruiting (No. 10) Total ESPN 150 signees [since 2007].
- Football Revenue (No. 12) 2010 figures, per U.S. Department of Education.
- Academics (No. 33) US News and World Report ranking in 2012; Academic Progress Rate in 2010-11.
- NCAA Violations (Grade: B) Grade based on severity of sanctions since 1998.



THE PROGRAM

- Oklahoma's all-time record stands at 823-307-53 (.718) in 117 seasons.
- Since WWII, OU leads the nation with 579 victories.
- The Sooners have captured seven national championships (1950, 1955, 1956, 1974, 1975, 1985, 2000).
- OU has 45 bowl appearances (No. 7 nationally) with 27 bowl victories (No. 4 nationally) and an all-time record of 27-17-1 (.611).
- OU has 43 conference championships, including seven Big 12 titles overall (no other school has more than three).
- Oklahoma is the only program in FBS history to have four coaches with 100 or more wins.
- With a 69-13 win over Florida A&M (9/8/12),
 Oklahoma became the first program in college
 football history to break the 32,000-mark in
 all-time points scored (32, 035). No program
 has scored more points than OU.
- OU has 153 All-Americans and 73 consensus All-Americans, including NCAA career receptions leader Ryan Broyles in 2011.
- Under Stoops, OU has had 33 All-Americans, including 23 consensus. Of the 33 players,
 15 were on offense, 16 on defense and two on special teams representing 14 different positions.
- Oklahoma boasts five Heisman winners.
 Sooners have also won the Bednarik (1), Butkus (4), Camp (4), Lombardi (3), Maxwell (2),
 Nagurski (2), O'Brien (3), Outland (5), Tatupu (1), Thorpe (3) and Unitas (1).
- OU leads the nation with 33 seasons in which the program has won 10 or more games.

- Sooner teams have gone undefeated 14 times in program history, the first in 1896 and the latest in 2000.
- Oklahoma's 47-game win streak from 1953-57 is still the NCAA D-I record.
- Oklahoma has had 102 Academic All-Big 12 honorees under Stoops.
- The Sooners have gone 78-3 at home in Stoops' 14 seasons. In all, Oklahoma has won 81 percent of its home games since Gaylord Family – Oklahoma Memorial opened in 1923.
- Oklahoma has played in front of 81 consecutive home sellouts - every game of Stoops' tenure.
- Including the seven Sooners picked in the 2012 NFL Draft, OU has had 357 players picked alltime in the draft.
- Oklahoma has 42 first-round picks, including three No. 1 overall selections.
- In 2010, Sooners were chosen with three of the first four picks in the draft, with QB Sam Bradford at No. 1, DT Gerald McCoy at No. 3 and OT Trent Williams at No. 4.
- Bob Stoops' career average of 10.7 wins per year is tops among active FBS head coaches with at least 10 years of experience.
- Stoops is the only active head coach on the FBS level to have reached a bowl game in each of his first 13 seasons. Georgia's Mark Richt (11) comes in second.
- Of the 13 bowls, eight have been BCS bowl games and four have been for the BCS title.
- Stoops' 10 double-digit win seasons in his first 13 as a head coach are unmatched among active FBS coaches. He joins Richt and BYU's Bronco Mendenhall as the only active coaches with five such seasons in their first seven years.

QUICK FACTS

	OU	K-State
Location	Norman, OK	Manhattan, KS
Founded	1890	1863
Enrollment	30,754	23,588
Nickname	Sooners	Wildcats
Colors	Crimson, Cream	Purple, White
Conference	Big 12	Big 12
Stadium Capacity	82,112	50,000
All-time Record	823-307-53	477-613-41
Bowls (Record)	45 (27-17-1)	15 (6-9)
Off. Lettermen Ret/Lost	21/11	21/10
Def. Lettermen Ret/Lost	t 25/8	20/12
2011 Record	10-3	10-3
2011 Conf. Record	6-3	7-2
2011 Conf. Finish	4th	2nd
2011 Final AP Ranking	16th	15th

TEAM COMPARISON (GAMES THROUGH 9/15)

	OU	K-State
Scoring Offense Per Game	46.5	46.0
Scoring Defense Per Game	10.0	14.3
First Downs Per Game	26.0	23.0
Rushing Yards Per Game	277.0	251.7
Rushing Defense Per Game	134.0	93.3
Passing Yards Per Game	267.5	200.3
Passing Defense Per Game	111.0	251.0
Total Offense Per Game	544.5	454.7
Total Defense Per Game	245.0	344.3
Int. thrown/Opp Int. Thrown	1/1	2/1
Sacks by/Allowed	7/6	8/2
Third Down Off./Def.	46%/19%	58%/36%
Red Zone Off./Def.	100%/0%	88%/82%
Kickoff Return Avg.	29.0	32.0
Punt Return Avg.	22.0	36.2
Fum. Lost/Gained	1/0	1/5
Penalties/Yds per game	15/67.5	10/31.7
Field Goals	1-2	4-5

NCAA RANKING COMPARISON

(GAMES THROUGH 9/15)

	OU	K-State
Scoring Offense	11th	13th
Scoring Defense	T-8th	T-20th
First Downs	T-20th	T-44th
First Downs Defense	4th	T-37th
Rushing Yards	12th	18th
Rushing Defense	50th	19th
Passing Yards	38th	95th
Passing Defense	4th	80th
Total Offense	11th	40th
Total Defense	10th	41st
Sacks	T-15th	T-42nd
Sacks Allowed	T-104th	T-13th
Turnover Margin	T-83rd	T-24th
Third Down Offense	T-36th	7th
Third Down Defense	6th	50th
Red Zone Offense	T-1st	T-39th
Red Zone Defense	1st	T-73rd
Kickoff Return Avg.	T-11th	7th
Punt Return Avg.	T-8th	1st

THE TEAMS AT A GLANCE



OKLAHOMASooners

Oklahoma is 2-0 to start a season for the third year in a row and the 12th time in Bob Stoops' 14 seasons. After downing

UTEP (9/1) in the season opener, 24-7, the Sooners trounced Florida A&M (9/8), 69-13, in the home opener.

Offense

A balanced offensive attack has been the name of the game for the Sooners so far in 2012. Landry Jones has completed 62.5 percent of his passes for 474 yards and four touchdowns. He has spread the ball around to 10 different receivers in two games, but his primary target has been Kenny Stills, who is third in the Big 12 and sixth in the NCAA with 120.5 receiving yards per game. In the backfield, junior college transfer Damien Williams has been a pleasant surprise, leading the Big 12 in rushing yards (129.5 per game) and touchdowns (five). He is seventh in the NCAA in rushing yards and tied for second in the country in scoring. He scored four of the Sooners' eight rushing touchdowns in the team's win over Florida A&M (9/8).

Defense

Oklahoma boasts the No. 10 defense in the nation through two games, giving up just 245.0 yards of offense per contest. In addition, the 10.0 points per game allowed is tied for eighth in the country. After allowing 207 yards rushing in the opener against UTEP (9/1), OU limited Florida A&M (9/8) to just 61 rushing yards. A pick by Javon Harris against FAMU marked the first turnover created by the Sooners this season.

Special Teams

Sophomore Michael Hunnicutt has made 1-of-2 field goals in 2012 and 12-of-13 extra points. Senior punter Tress Way is third in the Big 12 with a 44.7 avg. this year. Justin Brown is sixth in the nation with 22.0 yards per punt return.



Kansas State Wildcats

Kansas State has also started the season undefeated and is 3-0. After taking care of Missouri State (9/1)

in the opener, 51-9, the Wildcats came back in week two and scored an impressive, 52-13, beating of Miami [FL] (9/8). K-State is coming off a 35-21 win vs. North Texas (9/15) in its last outing.

Offense

Quarterback Collin Klein is the catalyst for a Wildcats offense that is 13th in the country with a 46.0 scoring average. Klein is averaging 203.0 passing yards and 70.0 rushing yards per game and has accounted for nine touchdowns on the season (five passing, four rushing). Junior running back John Hubert ranks third in the Big 12 with 98.7 rushing yards per game, while Tramaine Thompson leads the KSU receivers with 13 catches for 211 yards and three touchdowns.

Defense

Giving up just 14.3 points per game, which is tied for 20th in the NCAA, Kansas State has the No. 41 total defense. The Wildcats' weakness so far has been in the passing game, surrending 251.0 passing yards per game, 80th in the country. Senior linebacker Arthur Brown leads the team with 28 tackles, while senior defensive back Jarard Milo is second with 22 stops. The Wildcats have created six turnovers this year, five on fumbles and one off an interception.

Special Teams

Senior kicker Anthony Cantele has made 4-of-5 field goal tries this season and all 18 extra points. Senior Ryan Doerr is averaging 44.7 yards per punt. Kansas State leads the nation in punt return average (36.2) and is seventh in kickoff return average (32.0), scoring touchdowns in each category.

OKLAHOMA LEADERS

Category	Player	Total
Touchdowns	Dami. Williams	5
Rush Yards	Dami. Williams	259
Pass Eff. Rating	Jones	142.21
Receptions	Stills	16
Rec. Yards	Stills	241
Tackles	Wort/Harris	12
Interceptions	J. Harris	1
Punting Avg.	Way	44.7
Punt Ret. Avg.	J. Brown	22.0
KO Ret. Avg.	Finch	29.0

KANSAS STATE LEADERS

Category	Player	Total
Touchdowns	Thompson/Klein	4
Rush Yards	Hubert	296
Pass Eff. Rating	Klein	180.7
Receptions	Thompson	13
Rec. Yards	Thompson	211
Tackles	Brown	28
Interceptions	Malone	1
Punting Avg.	Doerr	44.7
Punt Ret. Avg.	Thompson	50.5
KO Ret. Avg.	Lockett	43.2

MATCHUP TO WATCH



LB Tom Wort

A preseason candidate for the Nagurski and Butkus Awards, Wort is tied for the team lead with 12 tackles through two games.



QB Collin Klein

Klein ranks fourth in the Big 12 in total offense (273.0) and sixth in pass efficiency (180.8).

OU-KSU SERIES (71-17-4) (STOOPS ERA AT OU, 8-1)

Date	Result	Of Note
10/29/11	W, 58-17	L. Jones passes for school-record 505 yards
10/31/09	W, 42-30	L. Jones throws 4 TDs, Murray scores 3 times
10/25/08	W, 58-35	Sooners score OU-record 55 1st-half points
10/1/05	W, 43-21	D. Jones rushes for 2 TDs, Bomar adds 2 more
10/16/04	W, 31-21	J. White throws for 256 yards, 4 TDs
12/6/03	L, 35-7	Wildcats upset No. 1 Sooners for Big 12 title
9/29/01	W, 38-37	A. Savage catches TDs of 63 and 75 yards
12/2/00	W, 27-24	Top-ranked Sooners win Big 12 championship
10/14/00	W, 41-31	J. Heupel hits 29-of-37 for 374 yds., 2 TDs



FANTASTIC FOUR

Oklahoma is the only program in history to have four coaches with 100 or more wins. Head coach Bob Stoops has joined the Oklahoma coaching legends and is looking now to move up the ranks. Stoops is seven wins away from passing Bud Wilkinson, the first of three College Football Hall of Famers in front on the list.

141	.BOB STOOPS	1999-pres.
145	Bud Wilkinson	1947-63
152	Bennie Owen	1905-26
157	Barry Switzer	1973-88

ACTIVE WIN LIST

Head coach Bob Stoops is one of the winningest active head coaches in college football with at least 10 years experience (games at FBS schools only).

By Percentage

.823 (107-23)	Urban Meyer	Ohio State
.806 (141-34)	.BOB STOOPS	OKLAHOMA
.787 (111-30)	Gary Patterson	TCU
.741 (109-38)	Mark Richt	Georgia
.731 (106-39)	Les Miles	LSU

By Total Wins

224	Mack Brown	.Texas
211	Frank Beamer	.Virginia Tech
200	Steve Spurrier	South Carolina
162	Bill Snyder	.Kansas State
160	Gary Pinkel	.Missouri
144	Nick Saban	.Alabama
141	BOB STOOPS	OKLAHOMA

By Wins Per Year

10.7	BOB STOOPS	OKLAHOMA
10.4	Urban Meyer	Ohio State
9.9	Gary Patterson	TCU
9.6	Mark Richt	Georgia
9.4	Les Miles	LSU

PILING UP WINS FAST

Taking the head coaching reins for the first time when joining the Sooners in 1999, Bob Stoops won more games through his first 10 seasons than any other coach in the modern era:

George Woodruff, Penn	124	1892-01
BOB STOOPS, OKLAHOMA	109	1999-08
Urban Meyer, multiple	104	2001-10
Paul Johnson, multiple	99	1997-06
Barry Switzer, Oklahoma	98	1973-82

COACHING LONGEVITY

Only three active FBS coaches have been at their schools for more consecutive seasons than Bob Stoops at OU.

Frank Beamer	Virginia Tech	1987
Larry Blakeney	Troy	1991
Mack Brown	Texas	1998
BOB STOOPS	OKLAHOMA	1999
Kirk Ferentz	lowa	1999

THE HEAD COACHES



Bob Stoops Oklahoma

Last season, Oklahoma registered its 10th 10-win season under Stoops. In 2010 Oklahoma won its seventh Big 12 title, all of which have come under the current head coach. Stoops didn't arrive

at OU until the Big 12 was three years old, but already he has coached the program to more than twice as many championships as any other school in the league.

Stoops won a national crown in 2000, just his second season in Norman, and has led the Sooners to a school-record 13 consecutive bowl games, including eight of the BCS variety.

Along the way, he has picked up 17 coach of the year citations, including eight on the national level (only five coaches nationally have won more conference coach of the year awards), and watched five assistant coaches move into Football Bowl Subdivision head coaching positions.

Stoops can claim 141 victories (he reached 100 victories faster than any coach in college football history) and has a 44-18 mark against opponents ranked among the Associated Press top 25.

Two Heisman winners and five Heisman finalists have been characteristic of the talent Stoops and his staff have attracted. The offenses have been among the best in college football history (the 2008 team was the first to score 60 or more points in five straight games en route to scoring an NCAA record 716 points)

The defense has been stingy and is the only program to produce two players who won the Thorpe and Nagurski Awards in the same season.

Stoops has been characterized as a grounded family man, big-game coach, relentless recruiter, strong leader and a person with uncommon perspective.

The son of a coach, Stoops was a four-year starter at lowa. He began his coaching career in 1983 as a volunteer in the Hawkeye program under Hayden Fry, working through the ranks until he became co-defensive coordinator at Kansas State (1991-95). There he played a key role in one of the most impressive turnarounds in college football history while serving on Bill Snyder's staff.

Eventually, he left for Florida and a three-year stint as Steve Spurrier's defensive coordinator. It was with the Gators, and a national championship team in 1996, that the spotlight found Stoops and made him one of the hottest names in the profession.



Bill Snyder Kansas State

Bill Snyder returned to lead the Kansas State football program in 2009 after 17 seasons as the head coach from 1989-2005.

In 2011, Snyder's Wildcats jumped out to a 7-0 start - the best in 12 years - and finished No. 8 in the final BCS standings and earned their first invitation to the Cotton Bowl since 2001.

For his efforts in 2011, Snyder was named the Woody Hayes National Coach of the Year, as well as picking up national coaching honors from *Sporting News*, Rivals.com and CBSSports.com, and the Big 12 Coach of the Year by the AP and Big 12 Coaches.

Named the 32nd head football coach at K-State on Nov. 30, 1988, and again as the 34th on Nov. 24, 2008, Snyder has amassed a 160-83-1 (.658) record during his tenure with the Wildcats, including an 89-64-1 (.581) mark in Big 8/12 games. His 160 victories are the 11th-most among active FBS coaches and are more than triple the man in second place on K-State's all-time coaching victories list.

To fully understand the turnaround ushered in by Snyder at Kansas State one must only consider that the Wildcats were in the midst of an 0-26-1 run when he was hired. It also took K-State 51 seasons (1938-1988) to total just 130 wins, while the 12 head coaches prior to Snyder's arrival in Manhattan combined to win just 116 games from 1945-1988.

Snyder led Kansas State to 11 straight bowl berths between the 1993 and 2003 seasons, making K-State one of only seven programs in the nation to appear in the postseason every year during that stretch. During that span, Snyder's Wildcats won nearly 80 percent of their games, chalking up 109 victories – nearly 10 wins per season – and making Kansas State the nation's second-winningest program over that period.

Snyder has been named the National Coach of the Year on three occasions (1991, 1994 and 1998). He has been a finalist for the prestigious Bear Bryant/FWAA National Coach of the Year Award in 1993 and 1995 before winning in 1998; a finalist for the Football News National Coach of the Year Award in 1995 and 1998; and a finalist for the Kodak/AFCA National Coach of the Year Award in 1993 and 1998.

STOOPS SUMMARY

	. 14th Season, 141-34 (.806)
-	91-22 (.805) 7-6 (.538)
Home Record	
Away Record	39-18 (.684)
Neutral Record	24-13 (.649)
vs. Ranked Opponents	44-18 (.710)
vs. Non-Conference Oppon	ents 51-12 (.810)
vs. Kansas State	8-1 (.889)
Alma Mater	lowa (1983)

SNYDER SUMMARY

K-State Head Coach	21st Season, 162-83-1 (.659)
Overall Head Coach	21st Season, 162-83-1 (.659)
Big 12 Record	89-64-1 (.581)
Bowl Game Record	6-7 (.462)
Home Record	107-25-1 (.808)
Away Record	45-51-0 (.469)
Neutral Record	10-10-0 (.500)
vs. 0U	6-11 (.353)
Alma Mater	

THE LAST TIME VS. KANSAS STATE

10.29.11 • Snyder Stadium (51,004) • Manhattan, Kan.



MANHATTAN, Kan. - Landry Jones threw for a school-record 505 yards and five touchdowns, his All-American wide receiver Ryan Broyles caught 14 passes for 171 yards and a score, and 11th-ranked Oklahoma took out some pent up frustration with a 58-17 thumping of No. 10 Kansas State.

Jones shattered the previous school record for yards passing of 468, which he had shared with Sam Bradford, and moved into first place on the Oklahoma career list with 90 touchdown passes.

Kansas State actually led 17-14 midway through the second quarter, but the Sooners scored late in the half, and John Hubert's fumble with 19 seconds left allowed Michael Hunnicutt to kick a career-long 53-yard field goal on the final play for a 23-17 halftime advantage. It was the start of 44 straight points scored by the Sooners.

Broyles hauled in a 29-yard touchdown catch early in the third quarter. Moments later, Jones hit Jaz Reynolds for the second of his two touchdown catches to give Oklahoma a 37-17 lead.

Roy Finch added a 31-yard touchdown run later in the third quarter and the rout was on.

Score by Quarters	1	2	3	4		Score	
Oklahoma	14	9	21	14	-	58	Record: (7-1, 4-1)
Kansas State	3	14	0	0	-	17	Record: (7-1, 4-1)

Scoring Summary

1st 12:12 OU - Bell, Blake 1 yd run (Hunnicutt, Mike kick), 9-80 2:48

07:10 OU - Miller, Dejuan 11 yd pass from Jones, Landry (Hunnicutt, Mike kick), 8-77 2:56

06:07 KS - Cantele, Anthony 54 yd field goal, 4-2 1:03

2nd 14:52 KS - Klein, Collin 42 yd run (Cantele, Anthony kick), 6-88 2:47

12:44 KS - Klein, Collin 2 yd run (Cantele, Anthony kick), 3-47 0:54

11:20 OU - Reynolds, Jaz 18 yd pass from Jones, Landry (Hunnicutt, Mike kick blocked), 4-62 1:24

00:00 OU - Hunnicutt, Mike 53 yd field goal, 4-0 0:19

3rd 10:22 OU - Broyles, Ryan 29 yd pass from Jones, Landry (Hunnicutt, Mike kick), 5-63 1:18

04:26 OU - Reynolds, Jaz 8 yd pass from Jones, Landry (Hunnicutt, Mike kick), 6-68 2:40

01:27 OU - Finch, Roy 31 yd run (Hunnicutt, Mike kick), 4-62 0:50

4th 14:22 OU - Ratterree, Trent 12 yd pass from Jones, Landry (Hunnicutt, Mike kick), 3-67 TOP 0:48

11:03 OU - Millard, Trey 61 yd run (Hunnicutt, Mike kick) 3-72 1:27

FIRST DOWNS	0U 34	K-STATE 15
RUSHES-YARDS (NET) PASSING YDS (NET)	25-170 520	43-182 58
Passing TDS (NET) Passes Att-Comp-Int-TD	520 50-37-2-5	36 16-8-0-0
TOTAL OFFENSE PLAYS-YARDS	75-690	59-240
Fumble Returns-Yards	0-0	0-0
Punt Returns-Yards	2-26-0	0-0-0
Kickoff Returns-Yards	2-12-0	6-136-0
Interception Returns-Yards	0-0	2-34
Punts (Number-Avg)	2-27.0	7-42.0
Fumbles-Lost	1-0	3-1
Penalties-Yards	5-45	5-35
Possession Time	28:46	31:14
Third-Down Conversions	7 of 10	4 of 13
Fourth-Down Conversions	0 of 0	0 of 0
Red-Zone Scores-Chances	5-5	1-2
Sacks By: Number-Yards	7-50	0-0

RUSHING: 0U - Finch 9-73, 1; Millard 1-61, 1; Williams, B. 8-22; Bell 5-7, 1; Franks 1-5; Clay 1-2. K-STATE - Klein 26-92, 2; Hubert 12-71; Lockett 3-15; Pease 2-4.

PASSING: OU - Jones, L. 35-47-505-2, 5; Allen 2-3-15-0, O. K-STATE - Klein 8-16-58-0, O.

RECEIVING: 0U - Broyles 14-171, 1; Finch 7-69; Stills 4-101; Hanna 3-59; Reynolds 3-51, 2; Miller 3-42, 1; Ratterree 1-12, 1; Franks 1-9; Jackson 1-6. K-STATE Lockett 3-24; Harper 2-14; Tannahill 2-9; Thompson 1-11.

INTERCEPTIONS: OU - None. K-STATE - Malone 2-34.

FUMBLES: OU - Bell 1-0. K-STATE -Lockett 1-0; Hubert 1-1; Klein 1-0.

SACKS (UA-A): OU - Nelson 2-0; Wort 2-0; Jefferson 1-0; Lewis, R. 1-0; King 1-0. K-STATE - None

TACKLES (UA-A): OU - Jefferson 5-1; Nelson 5-1; Wort 5-1; Lewis, R. 4-1; Colvin 4-1; Proctor 3-2; Lewis, T. 3-1; Hurst 3-0; Washington 2-0; Walker 2-0; King 2-0; Millard 1-1; Grissom 1-0; Johnson, L. 1-0; Alexander 1-0; Hunnicutt 1-0; Broyles 1-0; Jones, K. 0-1. K-STATE - Garrett 5-2; Brown 3-4; Chapman 4-2; Lamur 3-1; Lutui 3-1; Pearson 2-2; Zimmerman 3-0; Davis 2-1; Malone 2-1; Hartman 2-1; Kibble 2-0; Walker 2-0; Milo 1-1; Voelker 1-0; Guidry 1-0; Williams, M. 1-0; Heit 0-1; Doerr 0-1.

OKLAHOMA FBS RANKINGS DURING THE STOOPS ERA

(among teams in FBS since 1999; through games as of 9/15/12)

Rank	Category	Total
No. 1	3rd-Down Defense	30.5%
No. 2	Turnovers Forced	395
No. 2	Wins	141
No. 2	Fewest Losses	34
No. 2	Winning Percentage	.806
No. 2	3rd-Down Conversions	1,131
No. 2	Touchdowns Scored	836
No. 2	Total Points Scored	6,489
No. 2	Points Per Game	37.1
No. 2	Interceptions	239
No. 2	Punt Returns	553
T-No. 2	Safeties Recorded	16
No. 3	Turnover Differential	+97
No. 3	Interception Yards	3,476
No. 3	Opponent Pass Yards Per Attempt	5.99

Career Games/Starts						
Play	yers	GP/GS	Play		GP/GS	
QB	Landry Jones	42/39		Adam Shead	11/7	
DB	Demontre Hurst	42/29	0L		11/3	
P	Tress Way	42/0		Drew Allen	11/0	
LB	Joseph Ibiloye	41/7	FB	· · · •	11/0	
LB	Jaydan Bird	41/0	RB	1	9/6	
WR	Justin Brown	39/32	DE		9/2	
0L	Tyler Evans	39/28	-	Blake Bell	9/0	
DT	Jamarkus McFarland	36/12		Joe Powell	9/0	
DB	Javon Harris	33/10	DB	• • • • • • • • • • • • • • • • • • • •	8/0	
DE	David King	32/10	0L	Tyrus Thompson	7/0	
LB	Daniel Franklin	31/0	TE	Geneo Grissom	6/0	
0L	Gabe Ikard	29/27		Torrea Peterson	5/0	
DB	Tony Jefferson	29/23		Derrick Bradley	3/0	
LB	Corey Nelson	29/13		Rashod Favors	3/0	
FB	Trey Millard	29/6	0L		3/0	
DE	R.J. Washington	29/2	WR	Trey Metoyer	2/2	
K	Patrick O'Hara	29/0	TE	,	2/1	
DB	Aaron Colvin	28/15	DT	Marquis Anderson	2/0	
DT	Stacy McGee	28/15		Kass Everett	2/0	
WR	Kenny Stills	27/27	TE	Brannon Green	2/0	
0L	Austin Woods	27/0		Durron Neal	2/0	
LB	Tom Wort	26/23	DT		2/0	
DB	Trey Franks	25/6	LB		2/0	
RB	Roy Finch	23/8		Sterling Shepard	2/0	
0L	Bronson Irwin	23/2		Eric Striker	2/0	
0L	Lane Johnson	22/14	RB	Damien Williams	2/0	
DT	Casey Walker	22/12	WR	LaColtan Bester	1/0	
RB	Brennan Clay	22/4		Seth Carter	1/0	
DB	Gabe Lynn	20/3		Don Caudhill	1/0	
FB	Marshall Musil	20/0	0L	, ,	1/0	
WR	Jaz Reynolds	19/6	0L		1/0	
LB	Caleb Gastelum	15/0	TE	John-Philip Hughes	1/0	
DB	Lamar Harris	15/0	DE	,	1/0	
DB	Jesse Paulsen	15/0	LB	,	1/0	
K	Mike Hunnicutt	14/0	DE	Mike Onuoha	1/0	
DB	Julian Wilson	13/0	DB	,	1/0	
LB	Aaron Franklin	12/0	DE	Charles Tapper	1/0	

Team Notes 6

ACTIVE SOONER STREAKS

- 177 Games in which OU has scored
- 127 Televised games
- 81 Home sellouts
- 13 Home wins over ranked opponents
- 13 Seasons in a bowl game
- 13 Seasons OU won at least five Big 12 games
- 10 Seasons in which at least three OU players drafted
- 6 Seasons with OU player first team All-American

ALL-TIME WINS

	TEAM	RECORD	GAMES
1.	Michigan	897-311-36	1,244
2.	Texas	861-330-33	1,224
3.	Notre Dame	856-300-42	1,198
4.	Nebraska	848-350-40	1,238
5.	Ohio State	828-316-53	1,197
6.	OKLAHOMA	823-307-53	1,183
7.	Alabama	817-320-43	1,180
8.	Tennessee	796-347-53	1,197
9.	USC	781-313-54	1,149
10.	Georgia	750-400-54	1,204

ALL-TIME AP POLL LEADERS

	TEAM	TOTAL WEEKS	AVG. RANK
1.	Ohio State	790	8.55
2.	Michigan	776	9.00
3.	OKLAHOMA	722	7.26
4.	Notre Dame	717	8.16
5	USC	708	8.82

POLL POSITION

In the 209 AP poll weeks since Bob Stoops became head coach ...

Weeks at No. 1	30
Weeks in the top 5	132
Weeks in the top 10	142
Total weeks	183
Longest streak	91
Weeks OU was unranked	28
Weeks OU was unranked in his first season (1999)	15
Weeks unranked in nine seasons prior to Stoops	79

OU BY THE NUMBERS

9,347 - Seats added to stadium in Stoops era

318 - TV games that showed OU

131 - Games held double-digit lead in Stoops era

134 - Wins since 2000

101 - Weeks ranked No. 1 by AP (leads nation)

90 - Years played in its current stadium, including 2012

64 - National award winners produced by OU

59 - NFL draft picks under Stoops

36 - Undefeated home seasons

37 - Scoring average under Stoops

33 - All-Americans under Stoops (2.5/year)

15 - States represented on Oklahoma roster

5 - OU has played in all five BCS games

TIES TO THE TEAMS

Sooners from Kansas: Seven OU players hail from Kansas. K Patrick O'Hara of Topeka, Kan. (57 miles) lives the closest to Manhattan.

Wildcats from Oklahoma: DB Dante Barnett (Tulsa); WR Tyler Lockett (Tulsa); TE Andre McDonald (Choctaw); OL Keenan Taylor (Tulsa); WR Tramaine Thompson (Jenks); TE Zach Trujillo (Edmond)

Welcome to the Show

Nine players saw their first action as a Sooner against Florida A&M (9/8): junior wide receiver LaColtan Bester, freshmen offensive linemen Ty Darlington and Derek Farniok, freshman tight end John-Philip Hughes, freshmen defensive ends Nathan Hughes, Mike Onuoha and Charles Tapper, freshman linebacker P.L. Lindley and freshman defensive back Gary Simon.

How About that Home Opener?

- With a 69-13 win over Florida A&M (9/8), the Sooners are now 47-9-5 in home openers and 13-1 in home openers under Bob Stoops.
- Oklahoma has outscored its opponents a combined 640-192 in 14 home openers under Stoops.

Red Zone Production

- The Sooners rank No. 1 in the nation in Red Zone efficiency on both offense and defense in 2012.
- Oklahoma is tied with 16 teams in the nation with a Red Zone scoring percentage of 100.
 However, only eight of those 16 teams have more trips inside the Red Zone than OU's 10.
- On defense, Oklahoma is the only program in the country that has not allowed a team to score from inside the Red Zone this season. In fact, OU opponents have reached the Oklahoma 20-yard line just once this season, the fewest trips allowed in the country.

Poll Position

- The Sooners are sixth in week three of the AP Poll. Oklahoma was tied for No. 5 last week after opening the year at No. 4.
- OU remains No. 5 in the USA Today Coaches' Poll for the second consecutive week. Like in the AP Poll, the Sooners opened the season No. 4 in the Coaches' Poll.

2012 Team Captains

This season's team captains are OL Gabe Ikard (Jr.), QB Landry Jones (Sr.), DE David King (Sr.), FB Trey Millard (Jr.) and P Tress Way (Sr.).

Conference Domination

- The Sooners were picked to finish first in the Big 12 preseason media poll.
- Oklahoma has won seven Big 12 Conference titles (2000, 02, 04, 06, 07, 08, 10), twice as many as the next closest program in the league.
- Since 2000, Oklahoma is 79-18 (.814) in Big 12 play, the best mark in the conference. Texas is next with a 74-23 (.763) record.
- Among BCS-automatic qualifier conference teams, Oklahoma has the best conference winning percentage, with the next-best records at USC of the Pac-12, which has a 65-20 (.765) conference record since 2000 and Virginia Tech of the ACC (70-22, .761).

Preseason Rankings

- Oklahoma entered the first week of the season ranked No. 4 (USA Today and AP).
- Since 2000, OU has been ranked in the preseason polls all 13 seasons.
- The following is where OU has been ranked in the preseason and how the team finished in each of the past five seasons:

Year	Start	Finish
2011	1	16
2010	7	6
2009	3	26
2008	4	5
2007	8	8

Oklahoma Coaching Staff

- During Bob Stoops' tenure at OU, six of his assistant coaches have gone on to become head coaches at other FBS programs.
- Four former Stoops' assistants are now head coaches: Mike Leach (Washington State), Bo Pelini (Nebraska), Kevin Sumlin (Texas A&M) and Kevin Wilson (Indiana).
- This season, Mike Stoops returns to Oklahoma as the defensive coordinator, while Tim Kish joins the program as assistant defensive coordinator.
- Three current assistants played for Oklahoma, including Jackie Shipp (1980-83), Cale Gundy (1990-93) and Josh Heupel (1999-00).
- OU's coaches have a total of 63 years on the sidelines in Norman and 192 years total.

D - l- C+- --- - (f)

Bob Stoops (f)	Head Coach
Mike Stoops (f)	Assoc. HC/Def. Coord./DB
Bobby Jack Wright (f)	Asst. HC/ST Coord./DE
Jay Norvell (pb)	Co-Off. Coord./WR
Josh Heupel (pb)	Co-Off. Coord./QB
Cale Gundy (f)	Recruit. Coord./RB
Tim Kish (f)	Asst. Def. Coord./LB
Jackie Shipp (f)	Defensive Line
James Patton (f)	. Centers/Offensive Guards
Bruce Kittle (f)	Tackles/Tight Ends
(f) - on field, (pb) - in pressbox	

GAYLORD FAMILY – OKLAHOMA MEMORIAL STADIUM

Field Name	Owen Field
Field	Natural Grass
Official Capacity	82,112
Capacity Rank (nation)	15th
Capacity Rank (Big 12)	2nd
First Year	1923
OU's Record at Stadium	361-79-15 (.810)
Record Under Stoops	78-3 (.963)
Most Consecutive Wins	39 (2005-11)
Sellout Streak	81 (1999-pres.)

MARGIN OF VICTORY AT HOME

Year	OU	0рр.	Margin
2012	. 69.0	13.0	.+56.0
2011	. 42.0	20.0	.+22.0
2010	. 40.8	13.7	.+27.1
2009	. 46.0	7.8	.+38.2
2008	. 52.7	19.7	.+33.0
2007	. 52.9	13.0	.+39.9
2006	. 35.3	12.2	.+23.1
2005	. 33.2	21.2	.+12.0
2004	. 38.8	11.7	.+27.1
2003	. 50.3	11.4	.+38.9
2002	. 45.3	11.7	.+33.6
2001	. 35.9	16.7	.+19.2
2000	. 39.0	13.0	.+26.0
1999	. 44.4	4.6	.+39.8

14 STRAIGHT WINS OVER RANKED OPPONENTS AT HOME

Oklahoma has won 14 straight games against ranked teams at home, a streak that began in head coach Bob Stoops' first season. OU has outscored its opponents by an average score of 43-16 in those games.

9/11/10	.#17 Florida State	47-17
11/28/09	.#11 Oklahoma State.	27-0
11/22/08	.#2 Texas Tech	65-21
10/18/08	.#16 Kansas	45-31
9/27/08	.#24 TCU	35-10
10/13/07	.#11 Missouri	41-31
11/1/03	.#14 Oklahoma State.	52-9
10/18/03	.#24 Missouri	34-13
11/23/02	.#24 Texas Tech	60-15
11/2/02	.#13 Colorado	27-11
10/19/02	.#9 Iowa State	49-3
9/29/01	.#11 Kansas State	38-37
10/28/00	.#1 Nebraska	31-14
10/23/99	.#13 Texas A&M	51-6

TOP TEN CROWDS

Attn.	Opponent (Result)	Date
85,709	Texas A&M (W, 41-25)	11/5/11
85.646	Texas Tech (W, 65-21)	11/24/08
85,630	Florida State (W, 47-17)	9/11/10
85,606	Oklahoma State (W, 27-0)	11/28/09
85,547	Missouri (W, 38-28)	9/24/11
85,357	Miami (W, 51-13)	9/8/07
85,313	Texas Tech (W, 34-24)	11/4/06
85,241	Kansas (W, 45-31)	10/18/08
85,238	Oklahoma State (W, 49-17)	11/24/07
85.212	Nebraska (W, 62-28)	11/1/08

GAYLORD FAMILY – OKLAHOMA MEMORIAL STADIUM

Home Dominance Under StoopsRecords

- The Sooners are 78-3 on Owen Field under Stoops.
- OU is 67-3 when ranked and 11-0 when unranked at home.
- Oklahoma is 34-1 in non-conference games at home under Stoops and 44-2 in Big 12 games.
- OU is 47-0 under Stoops when scoring 40 points or more at home and 35-0 at home when allowing 10 points or fewer.

Streaks

- OU has not lost to a ranked team at home since Stoops became head coach in 1999.
- Oklahoma has wins over top 10 teams including No. 1 Nebraska (2000), No. 2 Texas Tech (2008) and No. 9 Iowa State (2002) during that time.
- From 2005-11, Oklahoma won 39 straight home games, a stadium record.
- The streak was the fifth-longest home win streak in the modern football era. OU has been sold out at home for every game of the Stooops era, a school-record of 80 consecutive games.
- Under Stoops, OU won its first 17 home games stretching almost over his first three seasons from 1999-01.
- The Sooners also had a 19-game streak under Stoops from 2002-04.

Margin of Victory

- The Sooners have posted 10 shutouts against incoming opponents, including three against Big 12 foes.
- Oklahoma's biggest wins are a 77-0 defeat of Texas A&M (11/8/03) and a 68-0 win over UTEP (9/14/02)
- OU's average margin of victory at home has been 22 points or higher each of the past six seasons and 11 of 13 seasons under Stoops.
- OU's three losses at home in the last 13 seasons have come by a combined 13 points.
- Only one game has gone into overtime, a 37-30 OU win vs. Baylor (10/22/05).

Attendance Lately

- In 2011, Oklahoma ranked No. 13 nationally in average attendance at 85,161.
- OU's average attendance last season was 103.7% of Memorial Stadium's official capacity.
- Only Oregon, TCU, Nebraska and Texas A&M had higher percentages over capacity.
- In 2011, OU's win over Texas A&M drew the highest attendance in stadium history at 85,709.

Record-Setting Attendance

- Oklahoma has drawn 6,197,024 fans for Bob Stoops' 81 home games (started in 1999) and all have been sold out.
- The current string of sellouts is the longest in school history, eclipsing a mark of 69 from 1971-84.
- In 2011, Oklahoma fans set a record for average season attendance at 85,161.
- OU has exceeded the seating capacity of 82,112 at Gaylord Family — Oklahoma Memorial Stadium in 49 straight games.
- The top nine seasons for home attendance at Oklahoma have been during Stoops' tenure as head coach.
- Of the top 10 crowds at Gaylord Family —
 Oklahoma Memorial Stadium, all have come in
 the past six years.

Home Winning Percentage


Since the start of the 2006 season, Oklahoma is second nationally in home winning percentage at .974, holding a record of 37-1 over that span.

	Team	Record	Win %
1.	Boise State	38-1	.974
2.	OKLAHOMA	37-1	.974
3.	Wisconsin	41-3	.932
4.	TCU	34-3	.919
5.	BYU	35-4	.897



Record Watch 8

CAREER RECORD WATCH				
Red	eptions			
1.	Ryan Broyles	2008-11	349	
7.	Antwone Savage	1999-02	157	
8.	Malcolm Kelly	2005-07	144	
9.	KENNY STILLS	2010-pres.	138	
Red	eiving Yards			
1.	Ryan Broyles	2008-11	4,586	
4.	Malcolm Kelly	2005-07	2,285	
5.	Antwone Savage	1999-02	2,009	
6.	Eddie Hinton	1966-68	1,894	
7.	KENNY STILLS	2010-pres.	1,876	
Tou	ıchdown Receptio	ns		
1.	Ryan Broyles	2008-11	45	
5.	Juaquin Iglesias	2005-08	19	
6.	Manuel Johnson	2005-08	17	
	Travis Wilson	2002-05	17	
8.	Trent Smith	1999-02	16	
9.	Keith Jackson	1984-87	15	
	KENNY STILLS	2010-pres.	15	
Net	Punting Average			
1.	TRESS WAY	2009-pres.	43.9	
2.	Jeff Ferguson	1998-01	42.5	
Sac	ks by a Linebacker	r		
1.	Rocky Calmus	1998-01	14.0	
5.	Rufus Alexander	2002-06	10.5	
6.	5 players	multiple	7.0	
11.	Keenan Clayton	2006-09	6.0	
	TOM WORT	2010-pres.	6.0	
13.	COREY NELSON	2010-pres.	5.5	
Pas	Pass Deflections			
1.	Derrick Strait	2000-03	55	
4.	Darrius Johnson	1992-95	30	
5.	Brandon Everage	2000-03	28	
6.	Rocky Calmus	1998-01	26	
7.	Darnell Walker	1990-92	25	
	DEMONTRE HURS	T 2010-pres.	25	



Climbing the NCAA Career Records

Going into his senior season, Landry Jones is already ranked in the top-20 on multiple NCAA career lists and could move up the ranks quickly:

Passing Yards

1.	Case Keenum, Houston	2007-11	19,217
7.	Philip Rivers, N.C. State	2000-03	13,484
8.	Colt McCoy, Texas	2006-09	13,253
9.	Kevin Kolb, Houston	2003-06	12,964
10.	Dan LeFevour, Central Mich.	2006-09	12,905
11.	LANDRY JONES, OKLAHOMA	2009-pres.	12,853

Passing Yards Per Game			
1.	Tim Rattay, Louisiana Tech	1997-99	386.2
7.	Timmy Chang, Hawaii	2000-04	322.1
8.	Chris Vargas, Nevada	1992-93	318.0
9.	Mike Perez, San Jose State	1986-87	309.7
10.	Doug Gaynor, Long Beach St.	1984-85	308.8
11.	Brandon Weeden, Okla. St.	2008-11	308.7
12.	LANDRY JONES, OKLAHOMA	2009-pres.	306.0

Touchdown Passes

IUU	Ciluowii rasses		
1.	Case Keenum, Houston	2007-11	155
10.	Russell Wilson, NC St./Wisc.	2008-11	109
11.	Dan LeFevour, Central Mich.	2006-09	102
12.	Chase Daniel, Missouri	2005-08	101
13.	Chad Pennington, Marshall	1997-99	100
14.	Matt Leinart, USC	2002-05	99
	Chase Clement, Rice	2005-08	99
	Tim Hiller, Western Michigan	2005-09	99
17.	Trevor Vittatoe, UTEP	2007-10	97
	LANDRY JONES, OKLAHOMA	2009-pres.	97

Total Offense

1.	Case Keenum, Houston	2007-11	20,114
13.	Russell Wilson, NC St./Wisc.	2008-11	13,141
14.	Brad Smith, Missouri	2002-05	13,088
15.	Luke McCown, Louisiana Tech	2000-03	12,731
16.	Robert Griffin III, Baylor	2008-11	12,620
17.	Tim Rattay, Louisiana Tech	1997-99	12,618
18.	LANDRY JONES, OKLAHOMA	2009-pres.	12,559

Total Offense Per Game

	a onember er danne		
1.	Colt Brennan, Hawaii	2005-07	387.9
12.	Robert Griffin III, Baylor	2008-11	307.8
13.	Josh Wallwork, Wyoming	1995-96	307.0
14.	Doug Gaynor, Long Beach St.	1984-85	305.0
15.	Brandon Weeden, Okla. St.	2008-11	303.7
16.	Dominique Davis, East Carolina	2010-11	300.2
17.	Josh Heupel, Oklahoma	1999-00	299.9
18.	Tony Eason, Illinois	1981-82	299.5
19.	Dan LeFevour, Central Mich.	2006-09	299.1
20.	LANDRY JONES, OKLAHOMA	2009-pres.	299.0

This Record's Already Taken

After three years, Jones holds multiple OU records and will look to add to his total this year.

areer

Passing Yards, Passing Attempts, Passing Completions, 300-Yard Games, 400-Yard Games, Touchdown Passes, Total Offense, Starts

Season

Passing Attempts, Pass Completions, 400-Yard Games



OKLAHOMA CAREER RECORDS

Wins by a Quarterback

1	,		
1.	Steve Davis	1973-75	32
2.	LANDRY JONES	2009-pres.	31
Pas	ssing Yards		
1.	LANDRY JONES	2009-pres.	12,853
2.	Sam Bradford	2007-09	8,403
Tou	uchdown Passes		
1.	LANDRY JONES	2009-pres.	97
2.	Sam Bradford	2007-09	88
Pas	ss Completions		
1.	LANDRY JONES	2009-pres.	1,061
2.	Josh Heupel	1999-00	654
Pas	ss Attempts		
1.	LANDRY JONES	2009-pres.	1,692
2.	Josh Heupel	1999-00	1,025
Pas	ss Completion Perc	:entage	
1.	Sam Bradford	2007-09	.676
2.	Josh Heupel	1999-00	.638
3.	Jason White	1999-04	.633
4.	LANDRY JONES	2009-pres.	.627

Team Notes 9



SOONERS IN SI

For the 32nd time, *Sports Illustrated* featured the Sooners by putting senior QB Landry Jones on one of five regional covers for its college football preview issue. The magazine tabbed Jones as one of its Heisman hopefuls in the issue.

SI also named junior offensive lineman Gabe Ikard and junior defensive back Tony Jefferson to its preseason second-team All-America squad.

Ikard was named to the Outland Trophy watch list earlier this year. Playing at left guard and center, Ikard earned third team All-America accolades from the Associated Press and Yahoo! in addition to receiving first-team All-Big 12 honors and second-team Academic All-America recognition.

Jefferson, who has also been named to the Bednarik, Camp, Nagurski and Thorpe watch lists, led the Sooners with four interceptions and was third on the squad with 74 tackles in 2011 to earn honorable mention All-Big 12.

WATCH THESE GUYS

Sooners on preseason award watch lists ...

Sources on preseason	awaiu wattii iists
AFCA Good Works	Jones
Bednarik Award	Hurst, Jefferson
Biletnikoff Award	Stills
Butkus Award	Wort
Camp Award	Jefferson, Jones, Stills
Groza Award	Hunnicutt
Hendricks Award	Washington
Lombardi Award	Habern, Ikard, Nelson
Manning Award	Jones
Maxwell Award	Jones, Stills, Whaley
Nagurski Award	Hurst, Jefferson, Wort
O'Brien Award	Jones
Outland Trophy	Habern, Ikard
Rimington Trophy	Habern
Thorpe Award	Jefferson
·	

Climbing the Big 12 Career Records

In addition to the NCAA records (page 8), Landry Jones is also climbing his way up the Big 12 record book and ranks in the top five in several categories:

Plays

1.	Brad Smith, Missouri	2002-05	2,283
6.	Bret Meyer, Iowa State	2004-07	1,923
7.	Todd Reesing, Kansas	2006-09	1,796
8.	LANDRY JONES, OKLAHOMA	2009-pres.	1,757
Tota	al Offense		
1.	Graham Harrell, Texas Tech	2005-08	15,611
2.	Colt McCoy, Texas	2006-09	14,824
3.	Chase Daniel, Missouri	2005-08	13,486
4.	Brad Smith, Missouri	2002-05	13,088
5.	LANDRY JONES, OKLAHOMA	2009-pres.	12,559
Pas	sing Yards		
1.	Graham Harrell, Texas Tech	2005-08	15,793
2.	Colt McCoy, Texas	2006-09	13,253
3.	LANDRY JONES, OKLAHOMA	2009-pres.	12,853
			,
Pas	sing Attempts	•	·
Pas 1.		2005-08	2,011
	sing Attempts		
1.	sing Attempts Graham Harrell, Texas Tech	2005-08 1999-02	2,011
1. 2. 3.	sing Attempts Graham Harrell, Texas Tech Kliff Kingsbury, Texas Tech	2005-08 1999-02	2,011 1,883
1. 2. 3.	sing Attempts Graham Harrell, Texas Tech Kliff Kingsbury, Texas Tech LANDRY JONES, OKLAHOMA	2005-08 1999-02	2,011 1,883
 1. 2. 3. Pas 	sing Attempts Graham Harrell, Texas Tech Kliff Kingsbury, Texas Tech LANDRY JONES, OKLAHOMA sing Completions	2005-08 1999-02 2009-pres.	2,011 1,883 1,692
1. 2. 3. Pas 1.	sing Attempts Graham Harrell, Texas Tech Kliff Kingsbury, Texas Tech LANDRY JONES, OKLAHOMA sing Completions Graham Harrell, Texas Tech	2005-08 1999-02 2009-pres. 2005-08	2,011 1,883 1,692
1. 2. 3. Pas 1. 2.	sing Attempts Graham Harrell, Texas Tech Kliff Kingsbury, Texas Tech LANDRY JONES, OKLAHOMA sing Completions Graham Harrell, Texas Tech Kliff Kingsbury, Texas Tech	2005-08 1999-02 2009-pres. 2005-08 1999-02	2,011 1,883 1,692 1,403 1,231
1. 2. 3. Pas 1. 2. 3.	sing Attempts Graham Harrell, Texas Tech Kliff Kingsbury, Texas Tech LANDRY JONES, OKLAHOMA sing Completions Graham Harrell, Texas Tech Kliff Kingsbury, Texas Tech Colt McCoy, Texas	2005-08 1999-02 2009-pres. 2005-08 1999-02 2006-09 2005-08	2,011 1,883 1,692 1,403 1,231 1,157
1. 2. 3. 1. 2. 3. 4. 5.	sing Attempts Graham Harrell, Texas Tech Kliff Kingsbury, Texas Tech LANDRY JONES, OKLAHOMA sing Completions Graham Harrell, Texas Tech Kliff Kingsbury, Texas Tech Colt McCoy, Texas Chase Daniel, Missouri	2005-08 1999-02 2009-pres. 2005-08 1999-02 2006-09 2005-08	2,011 1,883 1,692 1,403 1,231 1,157 1,094
1. 2. 3. 1. 2. 3. 4. 5.	sing Attempts Graham Harrell, Texas Tech Kliff Kingsbury, Texas Tech LANDRY JONES, OKLAHOMA sing Completions Graham Harrell, Texas Tech Kliff Kingsbury, Texas Tech Colt McCoy, Texas Chase Daniel, Missouri LANDRY JONES, OKLAHOMA	2005-08 1999-02 2009-pres. 2005-08 1999-02 2006-09 2005-08	2,011 1,883 1,692 1,403 1,231 1,157 1,094



SOONERS IN THE NFL

The 2012 NFL season opened with 24 former Sooners on active rosters, injured reserve (IR), practice squad (PS) and the Physically Unable to Perform List (PUP).

DE Frank Alexander	-	Carolina
DE Jeremy Beal	-	Denver (IR)
QB Sam Bradford	-	St. Louis
OT Cory Brandon	-	Chicago (PS)
OT Jammal Brown	-	Washington (PUP)
WR Ryan Broyles	-	Detroit
FS Quinton Carter	-	Denver
OG Chris Chester	-	Washington
LB Keenan Clayton	-	Oakland
DE Auston English	-	Cleveland (IR)
CB Jamell Fleming	-	Arizona
TE Jermaine Gersham	-	Cincinnati
TE James Hanna	-	Dallas
PK Garrett Hartley	-	New Orleans
OG Davin Joseph	-	Tampa Bay (IR)
DE Ronnell Lewis	-	Detroit
LB Travis Lewis	-	Detroit
OT Phil Loadholt	-	Minnesota
LB Curtis Lofton	-	New Orleans
DT Gerald McCoy	-	Tampa Bay
RB DeMarco Murray	-	Dallas (pictured)
RB Adrian Peterson	-	Minnesota
OT Donald Stephenson	-	Kansas City
OT Trent Williams	-	Washington

Sooner Sports TV

Chase Daniel, Missouri

 The University of Oklahoma and FOX Sports have agreed to a 10-year multimedia programming partnership featuring "Sooner Sports TV powered by FOX Sports."

LANDRY JONES, OKLAHOMA 2009-pres.

101

97

2005-08

- This multi-platform network that provides for immediate and wide distribution of at least 1,000 hours of Sooner sports programming annually on a variety of FOX Sports outlets
- "Sooner Sports TV powered by FOX Sports" has an immediate distribution reach of approximately 9 million TV homes in Oklahoma, Texas, Arkansas and Louisiana with potential for future growth."
- OU Director of Athletics Joe Castiglione: "This really gives us the best of all possible worlds. We'll have substantial OU branding and programming along with immediate and full distribution for fans throughout Oklahoma, Texas, our region through a variety of FOX platforms. The exciting part is it also gives us a chance to grow along with our media partner. We really thought this approach would serve our fans the best way possible."



OU Football on Sooner Sports TV

oo rootball oli sooliei sports rv			
Date	Time	Program	Channel
9/17	Noon	FB Press Conference	FS Okla.
9/18	7 p.m.	Sooner Sports Talk with Bob Stoops	FS Okla.
9/20	7 p.m.	Coaches' Corner	FS Okla.
9/22	10 a.m.	Sooner Sports Game Day	FS Okla.
	6 p.m.	Sooner Sports Overtime	FS Okla.

Offensive Notes 10

OKLAHOMA'S RECORD.		
	2012	Stoops
August	0-0	4-0
September October	2-0 0-0	40-5 43-11
November	0-0	40-10
December	0-0	10-3
January	0-0	4-5
Total	2-0	141-34
In Conference	0.0	44.2
at home on the road	0-0 0-0	44-2 31-14
neutral (includes Big 12 Champ.)	0-0	16-6
Total	0-0	91-22
In Non-Conference		
at home	1-0	34-1
on the road neutral (includes bowls)	1-0 0-0	9-4 7-7
Total	2-0	50-12
Versus Ranked Opponents		
at home	0-0	13-0
on the road	0-0	12-7
neutral (inc ludes postseason)	0-0	19-12
Total In Games	0-0	44-19
decided by 7 pts or less	0-0	22-17
decided by 7 pts or less	0-0	9-10
decided by 14 points or more	1-0	103-10
decided by 28 points or more	1-0	64-3
When Scoring	0.0	0.15
less than 20 points 20+ points	0-0 2-0	9-15 132-19
40+ points	1-0	71-1
50+ points	1-0	38-0
60+ points	1-0	17-0
When Allowing		
10 or fewer points	1-0 1-0	56-1
24 or fewer points 25+ points	0-0	116-20 23-23
With	0 0	23 23
less than 300 yards	0-0	10-8
400+ yards total offense	2-0	95-10
500+ yards total offense	1-0	52-2
600+ yards total offense less than 100 yards rush	1-0 0-0	16-1 25-16
100+ yards rushing	2-0	116-18
150+ yards rushing	2-0	82-8
200+ yards rushing	2-0	53-1
250+ yards rushing	1-0	24-0
100-yard rusher less than 200 yards pass	2-0 0-0	68-6 32-9
300+ yards passing	1-0	60-11
350+ yards passing	0-0	35-5
400+ yards passing	0-0	15-2
450+ yards passing	0-0	4-0
300-yard passer	0-0	52-8
400-yard passer no turnovers	0-0 1-0	11-2 33-2
When Allowing	1-0	33-2
less than 200 total yards	0-0	25-1
less than 300 total yards	2-0	85-4
less than 400 total yards	2-0	123-16
400+ yards total offense	0-0	18-18
less than 100 yards rush 100+ yards rush	1-0 1-0	80-5 61-29
less than 100 yards pass	1-0	26-1
less than 200 yards pass	2-0	80-6
less than 300 yards pass	1-0	128-22
300+ yards pass	0-0	12-12

About the Offense

- Under Bob Stoops, OU has produced career leaders in passing, receiving, total offense and all-purpose yards, four top-10 career rushers and season record holders in rushing, passing, total offense and receiving yards.
- Stoops-led Sooner teams have set 66 offensive school records.
- OU has scored in 177 straight games since 11/7/98.
- Since Stoops' arrival, OU has scored 6,441 points
 an average of 492 points per season and 37 per
 game.
- Oklahoma is the highest scoring college program in history. In 1,183 games, the Sooners have scored 32,025 points. Michigan is next at 30,845 points in 1,247 games.

Oklahoma O

- Oklahoma has racked up 300 yards or more of total offense in 37 straight regular season contests dating back to early 2009. In a 58-17 win at No. 10 Kansas State (10/29/2011), OU totaled 690 yards, the eighth-most in team history and the highest total during that span.
- Oklahoma had over 300 yards both receiving and rushing for the third time in school history againts Florida A&M (9/8). OU also did it against Texas A&M (11/8/08) and lowa State (10/16/10).
- OU's 349 rushing yards against Florida A&M were the third-highest total in the Stoops Era and marked the 12th game of 300 rushing yards or more under Stoops.
- Oklahoma's eight rushing touchdowns are the most in the Stoops Era.

Wide Open

- Junior wide receiver Kenny Stills has had an impressive to the 2012 campaign. After catching catching six passes for 121 yards and one touchdown in the opener at UTEP (9/1), Stills followed it up with a career-high 10 catches for 120 yards and one touchdown vs. Florida A&M (9/8).
- His 120.5 receiving yards rank third in the Big 12 and sixth in the NCAA, while his 8.0 receptions per game is tied for 10th in the country and third in the conference.
- It was the fifth 100-yard game of Stills' career, moving Stills ahead of Eddie Hinton for fifth alltime at OU.

	Player	Years	100-yard Games
1.	Ryan Broyles	2008-11	23
2.	Mark Clayton	2001-04	15
3.	Malcolm Kelly	2005-07	9
4.	Juaquin Iglesias	2005-08	7
5.	Kenny Stills	2010-Pres.	. 5

- Stills' 68-yard touchdown reception in the first quarter against UTEP (9/1) was the longest of his career, surpassing the 58-yarder he had vs. Texas Tech (11/13/2010).
- Among active players in the NCAA, Stills ranks No.
 8 in receiving yards per game (69.5), tied for No.
 12 in TD receptions (15), No. 14 in receiving yards (1,876) and No. 15 in receptions (138).

Williams Continues to Wow

- A transfer from Arizona Western, junior running back Damien Williams has made his presence felt in his first two games at Oklahoma.
- After finishing with 10 carries for 103 yards and a touchdown last week at UTEP (9/1) in his OU debut, Williams gained 156 rushing yards and four touchdowns against Florida A&M (9/8).
- With an average of 129.5 rushing yards per game, Williams leads the Big 12 and ranks seventh in the nation.
- Williams' 156 total yards rushing were the most in home debut in Oklahoma history, surpassing Dominique Whaley's 131 yards vs. Tulsa (9/3/11).
- He is the first Sooner to score at least one touchdown in each of the first two games of his career since Ryan Broyles did so against Chattanooga (9/6/08) and Cincinnati (9/13/08).
- Williams is the first Sooner to register 100-yard rushing games in each of the first two games of his OU career since Adrian Peterson rushed for 100 yards against Bowling Green (9/4/04) and 117 against Houston (9/11/04).
- Williams had the first back-to-back 100-yard rushing games for OU since DeMarco Murray did so against Texas (115 yards, 10/2/10) and Iowa State (112 yards, 10/16/10).
- His 89-yard TD run was the longest since DeMarco Murray's 92-yarder against Utah State in (9/14/07) and ties for the seventh-longest run play in school history.

Dynamic Duo

- With Kenny Stills recording 120 receiving yards and Damien Williams rushing for 156 yards vs. Florida A&M (9/8), it marked the the 28th time during the Bob Stoops era that OU had a 100-yard rusher & a 100-yard receiver in the same game.
- The pair did it in the season opener against UTEP (9/1) when Stills had 121 receiving yards and Williams had 103 rushing yards.

Metoyer Meets the End Zone

 Trey Metoyer caught his first career touchdown against Florida A&M (9/8) on an 18-yard reception with 0:36 left in the first half. Defensive Notes 11

STOOPS' ERA DEFENSIVE TDs

2011

Jamell Fleming	56-yd FR vs. Texas (10/8)
David King	19-yd FR vs. Texas (10/8)
Demontre Hurst	55-yd INT vs. Texas (10/8)
Tom Wort	.22-yd FR vs. Ball State (10/1)

2010

Tony Jefferson....22-yd INT vs. Connecticut (1/1/11) Jamell Fleming. . 55-yard INT vs. Connecticut (1/1/11) Ronnell Lewis 12-yard INT at Baylor (11/20)

2009

2008

Dominque Franks.... 39-yard FR at Texas A&M (11/8) Dominque Franks.... 18-yard INT vs. Nebraska (11/1)

2007

Lendy Holmes	63-yard INT vs. Texas Tech (11/17)
Curtis Lofton	12-yard FR vs. Missouri (10/13)
Curtis Lofton	. 45-yard INT vs. Utah State (9/15)
Reggie Smith	61-yard FR vs. Miami (9/8)
Nic Harris	. 24-yard INT vs. North Texas (9/1)

2006

Marcus Walker 33-yd. INT vs. Boise State (1/1/07) Reggie Smith 42-yd. INT vs. Baylor (11/18) Zach Latimer ... 22-yd. INT vs. Middle Tenn. St. (9/23)

2005

Chijioke Onyenegecha	63-yd. INT vs. Neb. (10/29)
D.J. Wolfe	. 65-yd. INT vs. Kansas (10/15)
Clint Ingram	48-yd. INT vs. Tulsa (9/10)

2004

Lance Mitchell 28-yd. FR vs. Kansas (10/23)

2003

Derrick Strait	. 17-yd. FR vs. Texas A&M (11/8)
Jonathan Jackson	21-yd. INT vs. Texas (10/11)
Eric Bassey	34-yd. INT vs. UCLA (9/20)

2002

Derrick Strait	75-yd. INT vs. Baylor (11/16)
Antonio Perkins	50-yd. INT vs. UTEP (9/14)
Michael Hawkins	45-yd. INT vs. UTEP (9/14)
Eric Bassey	45-yd. FR vs. Alabama (9/7)

2001

Teddy Lehman	2-yd. INT vs. Texas (10/6)
Roy Williams	18-yd. FR vs. Kansas State (9/29)
Cory Heinecke	69-yd. FR vs. Air Force (9/1)
Rocky Calmus	. 14-yd. FR vs. North Carolina (8/25)
Derrick Strait	47-yd. INT vs. North Carolina (8/25)

2000

J.T. Thatcher	85-yd. INT vs. Texas Tech (11/18)
Torrance Marshall	41-yd. INT vs. Texas A&M (11/11)
Derrick Strait	32-yd. INT vs. Nebraska (10/28)
Rocky Calmus	41-yd. INT vs. Texas (10/7)
Roy Williams	35-yd. INT vs. UTEP (9/2)

1999

Mike Woods ...43-yd. INT vs. Oklahoma State (11/27)

Back to the Future

- OU associate head coach and defensive coordinator Mike Stoops is back on the Sooner coaching staff after previously guiding the OU defense from 1999-03.
- In his first stint in Norman, four of Stoops' five defenses finished No. 7 or better nationally in scoring defense and in the top 10 for total defense.
- From 2000-03, Stoops' defenses also finished in the top 25 in pass defense and rush defense every season and in pass efficiency defense and turnovers forced twice.
- In addition, Stoops is the only coach to have an athlete win both the Nagurski and Thorpe awards in the same season, doing so twice with Roy Williams in 2001 and Derrick Strait in 2003.

About the Defense

- Oklahoma has ranked in the top 16 in the nation in total defense eight of the last 11 years.
- OU has forced at least one turnover in 152 of 175 games over the last 14 seasons - 87% of games played in that span.
- The Sooner defense has at least one interception in 74% of its games (129 of 175) over the last 14 years.
- Oklahoma has 13 shutouts under Bob Stoops.
- Under Stoops, the Oklahoma defense has surrendered an average of just 18.3 points per game.
- The defense has allowed less than 100 rushing yards per game in five of the last 11 seasons.
- In 2012, Oklahoma has permitted only three second-half points through its first two games.

Third-Down Defense

- Under Bob Stoops' tenure, no program has been better at stopping foes on third down than OU, limiting teams to an FBS-best 30.5 percent success rate since the start of the 1999 season.
- The Sooners have kept that trend going in the 2012 season, holding both Florida A&M (9/8) and UTEP (9/1) to just 3 conversions in 16 attempts each (18.8%).
- The Oklahoma defense posted the No. 5 third down defense in the nation in 2011, allowing just 60 conversions in 196 attempts (30.6%).
- In home games, no team was better in the category than OU's 20.2% mark.
- The Sooners have consistently been at the top of the rankings in third-down defense, ranking No. 11 two seasons ago and No. 3 in 2009.

Defensive Shutout

- In the opener at UTEP (9/1), the OU defense held the Miners' offense scoreless, marking the first time OU kept an opposing offense off the board since a 52-0 win vs. lowa State (10/16/10).
- During Mike Stoops' first tour of duty as OU's defensive coordinator from 1999-03, the Sooners pitched six shutouts.

Date	Opponent	Score
9/11/1999	Indiana State	49-0
11/6/1999	Missouri	37-0
11/3/2001	Tulsa	58-0
8/30/2002	at Tulsa	37-0
9/14/2002	UTEP	68-0
11/8/2003	Texas A&M	77-0

No Passing Zone

- The OU defense held UTEP to just 48 yards passing in the season opener (9/1), the fewest passing yards allowed by the Sooners since Oklahoma State had 47 (11/28/2009).
- The 48 passing yards allowed were the secondfewest in the FBS' opening week and the best for a team facing a fellow FBS opponent.
- Under Bob Stoops, the Sooners are 26-1 when limiting teams to 100 yards passing or less and 10-1 when teams pass for 50 yards or less.

Tops in Tackles

- Multiple Sooners posted career highs in tackles in the season-opening win at UTEP (9/1).
- R.J. Washington set a career high with six tackles, breaking his old mark of two, which he did six times.
- Chuka Ndulue, who earned the first half-sack
 of his career in the first quarter, finished with a
 career-high seven tackles, besting his old mark
 of two which was set last year against Ball State
 (10/1/2011).
- Rashod Favors recorded the first four tackles of his career.

Defensive TDs at 42 in Stoops Era

- With a school-record three defensive touchdowns against Texas in 2011, Oklahoma now has 42 in Bob Stoops' 13 seasons.
- Thirteen of those touchdowns came via a fumble return.
- The defense has scored at least one touchdown in all of Stoops' first13 seasons, including four in 2011.
- The four defensive scores last season were one shy of the most in Stoops' tenure. OU had five touchdowns on defense in 2007, 2001 and 2000.

SPECIAL TEAMS SCORING PLAYS

During the Stoops era ...

2010

- Fumble on KOR out of end zone at Baylor (11/20) (safety)
- Corey Nelson blocked punt at Texas A&M (11/6) (safety)
- Javon Harris blocked punt vs. Colorado (10/30) (safety)

2009

- R. Broyles 87-yd. PR vs. Oklahoma State (11/28) (TD)
- C. Whitson 2-yd. run, faked FG (1st dn) at Miami (10/3)

2008

• Ryan Broyles 68-yard PR vs. Kansas State (10/25) (TD)

2007

- DeMarco Murray 91-yard KOR vs. Baylor (11/10) (TD)
- DeMarco Murray 81-yard KOR vs. Tulsa (9/20) (TD)

2006

- Juaquin Iglesias 88-yard KOR vs. Baylor (11/18) (TD)
- Jason Carter blocked punt vs. Missouri (10/28) (safety)
- Reggie Smith 61-yard PR vs. Middle Tenn. (9/23) (TD)

2005

- C. Freeby pitch to G. Hartley for 6-yard rush vs. Nebraska (10/29) (1D)
- C. Freeby 4-yd pass to R. Dennison FP vs. Kansas (1D) (10/15)
- Fake punt, J.D. Runnels 6-yard run vs. Texas (10/8)

2004

- Mark Clayton 50-yard PR vs. Oklahoma State (10/30) (TD)
- Antonio Perkins 51-yard PR vs. Houston (9/11) (TD)

2003

- Trey DiCarlo recovered own onside kick at Colo. (10/25)
- Antonio Perkins 69-yard PR vs. Missouri (10/18) (TD)
- Mark Bradley 100-yard KOR vs. Iowa State (10/4) (TD)
- Antonio Perkins three PR for TD (74, 84, 65) vs. UCLA (9/20)
- Faked PAT, Matt McCoy rush vs. Fresno State (9/13) (2 pt.)
- B. Ferguson 22-yard pass to M. Thompson vs. Alabama (9/7) (1D)

2002

- Antonio Perkins 51-yard PR vs. Wash. St. (1/1/03) (TD)
- Will Peoples recovered BP vs. Texas Tech (11/23) (TD)
- Terrance Simms recovered BP vs. Iowa State (10/19) (TD)
- Fake FG, C. Chester 14-pass fr. H M. McCoy vs. MU (10/5) (TD)
- Antonio Perkins 82-yard PR vs. UTEP (9/14) (TD)
- Antonio Perkins 91-yard PR vs. Tulsa (8/30) (TD)

2001

- Fake FG, K Tim Duncan 10-run vs. Texas A&M (11/10) (TD)
- Fake P, H. Wall 33-pass fr. A. Savage vs. KSU (9/29) (TD)
- Antwone Savage 88-yard KOR vs. N. Carolina (8/25) (TD)

2000

- J.T. Thatcher 60-yard PR vs. Baylor (11/4) (TD)
- J.T. Thatcher 66-yard PR vs. Arkansas State (9/9) (TD)

1999

- Brandon Daniels 89-yd. KOR at Notre Dame (10/2) (TD)
- Fake FG, KT. Duncan 4-pass fr. P. Fletcher vs. Texas (10/9) (TD)
- S. Littrell 41-run on faked punt vs. Texas A&M (10/23) (1D)
- Jarrail Jackson 70-yard PR vs. Missouri (11/6) (TD)
- J.T. Thatcher 81-yard PR vs. Oklahoma State (11/27) (TD)

About the Sooner Special Teams

Oklahoma's special teams under Bob Stoops ...

- There have been 29 special teams touchdowns.
- Those 29 have come via five different kinds of plays -- punt returns, fake field goals, blocked punts, kickoff returns and a fake punt. Special teams also owns four safeties in that span.
- Oklahoma has returned six kickoffs and 14 punts for touchdowns.
- Oklahoma has blocked 28 kicks.

Many Happy Returns

Information on returns during the Stoops era ...

- Kickoff Returns -- 107 returns of 25 yards or more with eight touchdowns.
- Punt Returns -- 69 returns of 15 or more yards with 16 touchdowns.
- Interception Returns -- 90 returns of 10 or more yards with 24 touchdowns.
- Fumble Returns -- 8 returns of 15 or more yards with 12 touchdowns.

Way Good at Punter

- Tress Way is first among active punters in the NCAA's FBS with 206 career punts and 9,050 total punt yards.
- Way also ranks No. 3 among active punters in the NCAA with a 43.9 yards per punt average.
- His career average currently ranks No. 1 in OU history with a season left to play, just ahead of Jeff Ferguson (1998-01) at 42.5 ypp.
- With three of them against UTEP (9/1), Way has 61 punts of 50+ yards in his career to set the OU program record. Ferguson previously held the record with 52.
- Way's 58.8 average against Oklahoma State on 11/28/09 is the highest in a game in program history.
- In 2011, Way has played a central role in field position with 34 of 63 punts downed inside the 20. Only six of Way's punts resulted in a touchback.
- In 2010, Way had 19 boots of 50+ yards with 18 inside the 20 and an average of 44.0 yards on 73 kicks. His average ranked No. 20 nationally, but he had more attempts than anyone ahead of him on that list.

Hunnicutt Through the Uprights

Returning kicker Michael Hunnicutt came into the starting role as a freshman last season. Despite not playing in two games...

- Hunnicutt made 21 field goals, tying the OU single-season record set by Tim Duncan in 2001.
- The total also tied him for the 13th-most conversions in the nation in 2011.
- His 118 total points (21 FG, 55 XP) ranked No. 10 on the OU season scoring list.
- Hunnicutt broke the OU freshman field goal record (16, Trey DiCarlo, 2002) and tied the OU freshman scoring record (Jimmy Stevens, 2008).
- Hunnicutt became the first kicker in OU history to hit four field goals in two different games (Kansas, 10/15/11; lowa State, 11/26/11).
- Among kickers who made 20 or more field goals last season, Hunicutt ranked ranked No. 5 with an 87.5 (21-of-24) conversion percentage.
- Hunnicutt tied with two other kickers for the most field goals made between 20-29 yards with 11.
- He made a 53-yard field goal at Kansas State (10/29/11), which tied for the longest kick under Bob Stoops. Garrett Hartley also hit a 53-yarder vs. Utah State on 9/15/07.

What Can Brown Do For You?

- Senior wide receiver Justin Brown has shown his playmaking ability on both offense and special teams in 2012.
- Brown returned three punts for a career-high 102 yards against Florida A&M (9/8), which tied for the 19th-most punt return yards in a game in Oklahoma history.
- Brown's 102 total punt return yards made him the 12th player under Stoops with 100 or more punt return yards in a game and the first player since Ryan Broyles had 209 yards vs. Oklahoma State (11/28/09) to do so.
- A 62-yard punt return in the second quarter was a career long for Brown, besting a 43-yard return earlier in the game in the first quarter. It was the longest by a Sooner since Ryan Broyles' 87-yard punt return vs. Oklahoma State (11/28/09).
- Brown became the 11th player in OU history to have three separate plays of 40 yards or more (46-yard reception, 43-yard punt return, 62-yard punt return) and the first since Ryan Broyles had two punt returns and a reception of over 40 yards against Oklahoma State (11/28/09). It's the 12th time an OU player has accomplished the feat overall.

11/10

11/17 11/24

12/1

Baylor at West Virginia

at TCU

Oklahoma St.

Position-by-Position Notes

QUARTERBACKS

#12 LANDRY JONES

- Named to Walter Camp, O'Brien, Manning and Maxwell Award watch lists.
- Owns a 31-8 (.795) record as a starter and needs one more win to tie Steve Davis (32 wins, 1972-75) as the winningest QB in OU history.
- OU is 24-2 (.923) in games when he throws two or
- His 68-yard TD pass to WR Kenny Stills at UTEP (9/1) is the longest this season in the Big 12.
- All-time career leader at OU in pass yards (12,853), pass yards per game (313.5), pass attempts (1,692), pass completions (1,061), 300-yard games (21), 400yard games (9), TD passes (97), total offense (12,559), total offense per game (306.3).
- Top 25 in NCAA history in career pass yards, pass yards per game, TD passes, total offense, total offense per game.

#10 BLAKE BELL

- Set career passing highs vs. Florida A&M (9/8), going 4 for 5 for 61 yards, including a 28-yard long.
- All of his four rushing attempts at UTEP (9/1) resulted in first downs.
- Set record last year for most rushing TDs by a freshman guarterback with 13.
- Scored four rushing TDs at Baylor (11/19/11).

#15 DREW ALLEN

- JR Played against Florida A&M (9/8).
- Saw action in five games in 2011.
- Against Tulsa (9/3/11) had four completions for 24 yards.
- Played in 11 career games, totaling 160 yards on 18 for 30 passing.

RUNNING BACKS

#12 DOMINIQUE WHALEY

- Named to Maxwell Award watch list.
- Former walk-on earned a scholarship in 2012 after being a Burlsworth Trophy finalist in 2011.
- Registered a season-high 63 yards on 10 carries and a TD vs. Florida A&M (9/8).
- Played in six games in 2011 before suffering a broken left ankle on the first play at Kansas State (10/29/11).
- 2011 All Big-12 honorable mention, rushing for teamhigh 627 yards on 113 carries, 9 TDs.

#26 DAMIEN WILLIAMS

- Leads the Big 12 and ranks 7th in the nation, averaging 129.5 rushing ypg.
- Rushed for a team-high 156 yards on 10 carries (15.6 avg) with four TDs vs. Florida A&M (9/8).
- His 156 rushing yards were the most by a Sooner in his home debut in program history and his back-to-back 100-yard rushing games are the first by a Sooner to start his career since Adrian Peterson in 2004.
- His 89-yard TD rush vs. Florida A&M (9/8) was the longest since DeMarco Murray's 92-yarder vs. Utah State (9/14/07) and ties for the seventh longest run in
- Rushed for a team-high 103 yards on 10 carries in his OU debut, including a 65-yard run for a TD at UTEP (9/1).

#24 BRENNAN CLAY

- Scored two TDs on eight rushes for 62 yards vs. Florida
- Played in 11 games with six starts in 2011, totaling 274 rushing yards on 75 carries.
- Has played in 21 career games with six starts.

FULLBACKS

#33 TREY MILLARD

- 2011 All-Big 12 First Team, Academic All-District.
- Rushed 24 times for 169 yards and 2 TDs; added 13 catches for 127 yards, 1TD in 2011.
- Career-long 61-yard TD run at Kansas State (10/29/11).
- Led team with 14 special teams tackles in 2011.

#48 AARON RIPKOWSKI

Played in nine games in 2011.

WIDE RECEIVERS

KENNY STILLS #4

SO

SR

JR

- Posted his second straight 100-yard game by catching a career high 10 receptions for 120 yards and a TD vs. Florida A&M (9/8).
- Had a team-high 121 receiving yards (104 in the first half) on six receptions, including a career-high 68-yard TD catch at UTEP (9/1). The 68-yard reception is longest this season in the Big 12.
- Ranks third in the Big 12 and sixth in the NCAA with 120.5 receiving ypg and ranks third in the Big 12 and tied for 10th in the nation with 8.0 receptions per game.
- Named to Walter Camp, Maxwell, Biletnikoff Award watch lists.
- Ranks No. 5 in the OU career record books with 100-yard receiving games (5), No. 7 in receiving yards (1,876) and No. 9 in receiving TDs (15) and receptions (138).

#19 JUSTIN BROWN

- SR Had 55 yards on two catches and 102 yards on three punt returns vs. Florida A&M (9/8).8).
- Ranks second in the Big 12 and sixth in the country averaging 22.0 yards per punt return return.
- Became the 11th player in program history to record three plays of 40 yards or more in a single game (46-yard reception, 43-yard punt return, a career-long 62-yard punt return) and the first since Ryan Broyles vs. Oklahoma State (11/28/09).
- Had four catches for 32 yards at UTEP (9/1).
- Played in 37 games (30 starts) in three seasons at Penn State, posting 1,047 yards on 73 catches and 3 TDs.

#17 TREY METOYER FR

- Caught his first career TD on an 18-yard pass vs. Florida A&M (9/8), finishing with three catches for 30 yards.
- Had four catches for 121 yards at UTEP (9/1) in his first career start with OU.
- Spent 2011 at Hargrave Military Academy.

#18 LACOLTAN BESTER

- Caught a six-yard pass, his first career reception, vs. Florida A&M (9/8).
- East Mississippi CC transfer.
- Named to the 2011 Mississippi Association of Community and Junior Colleges (MACJC) All-State/ North Division First Team.

#13 DURRON NEAL

- Four-star recruit by all major recruiting services.
- Selected to U.S. Army All-American Bowl.
- Led team with 35 receptions for 825 yards and 15 TDs as a high school senior in 2011.

#3 STERLING SHEPARD

- Caught his first career reception vs. Florida A&M (9/8), finishing with three catches for 48 yards.
- Wears the same jersey number (#3) as his late father, Derrick, who lettered at WR for OU from 1983-86.
- Selected to Under Armour All-American Game.
- Led team with 73 receptions for 1,243 yards and 17 TDs as a high school senior in 2011.

TIGHT ENDS

#82 BRANNON GREEN

- Caught an 18-yard TD pass at UTEP (9/1) for the first reception of his OU career.
- Attended Fort Scott Community College the last two years.

#85 GENEO GRISSOM

SO

IR

SO

JR

- Switched to tight end in the spring after playing defensive end last season.
- Played in six games in 2011, totaling five tackles, 1 TFL.

#88 TAYLOR MCNAMARA

- Started in his first career game as a Sooner vs. Florida A&M (9/8).
- Selected to U.S. Army All-American Bowl.
- Had 33 receptions for 526 yards and seven TDs as a high school senior in 2011.

OFFENSIVE LINE

#64 GABE IKARD

JR

- Versatile lineman started at center in OU's first two games.
- 2012 Sports Illustrated Preseason All-American in addition to being named to Outland Trophy, Lombardi Award watch lists.
- 2011 All-Big 12 First Team, Academic All-America Second Team.
- Has started 15 games at left guard in his career (12 in 2010, 6 in 2011) and nine games at center (7 in 2011, 2 in 2012).

#68 BRONSON IRWIN

JR

- Made his first start at right guard at UTEP (9/1) and started vs. Florida A&M (9/8).
- Has seen action in 24 career games, including all 13 in 2011 and every game in 2012.

#69 LANE JOHNSON

SR

- Left tackle started in both games this season at right tackles and 12 of 13 games in 2011.
- 2011 Academic All-Big 12 First Team.

#74 ADAM SHEAD

SO

Has started at left guard in both games this season and has seven starts and 12 games played in his career.

#79 DARYL WILLIAMS

SO

- Has started at right tackle in both games this season.
- Played in nine games with one start vs. Tulsa at right tackle as a redshirt freshman in 2011.

#71 TYRUS THOMPSON

JR

FR

FR

SO

Played in both games this season and in five games as a redshirt freshman in 2011.

#56 TY DARLINGTON

FR

Backup center played in his first career game vs. Florida A&M (9/8).

#72 DEREK FARNIOK

FR

Backup right tackle played his first career game vs. Florida A&M (9/8) after redshirting in 2011.

JR

Played in first two games of 2012 as backup left guard. Returned to action at camp after undergoing a non-lifethreatening heart procedure.

#50 AUSTIN WOODS

- Backup left guard and starting deep snapper.
- Went through chemotheraphy throughout the summer after being diagnosed with Hodgkin's lymphoma in the spring.

Position-by-Position Notes

DEFENSIVE ENDS

#98 CHUKA NDULUE

- Had a career high 1.0 sack and added two tackles vs. Florida A&M (9/8).
- Made his first career start at UTEP (9/1) at left DE. totaling a career-best seven tackles and 0.5 sacks.
- Played in seven games in 2011 as a redshirt freshman.

#11 R.J. WASHINGTON

- Named to Hendricks Award watch list.
- Had three tackles and a TFL vs. Florida A&M (9/8).
- Made his first career start at right DE at UTEP (9/1), producing a career-high six tackles.
- Played in 28 career games, including all 13 in 2011.

#10 RASHOD FAVORS

- Backup at right end earned the first four tackles and 0.5 sack of his career at UTEP (9/1).
- Played in one game at linebacker vs. Ball State (10/1/11) in 2011.

#84 MIKE ONUOHA

- Backup at left DE played in first career game vs. Florida A&M (9/8), totaling one tackle.
- Three-star recruit out of Sante Fe HS in Edmond, Okla.

#91 CHARLES TAPPER

- FR Backup at right DE played in first career game vs. Florida
- A&M (9/8/12).
- Three-star recruit out of City College HS in Baltimore.

DEFENSIVE TACKLES

#90 DAVID KING

- Versatile lineman started at right DT at UTEP (9/1), but can also line up at DE.
- Played in 13 games (five starts) in 2011 with 31 tackles, four TFLs, 2.0 sacks.
- Has played in 31 career games with nine starts and 46 total tackles.

#53 CASEY WALKER

SR Played in 12 games in 2011, starting eight, totaling 17 tackles, three TFLs, two FFs and a sack.

#97 JAMARKUS MCFARLAND

- Left DT registered first 2.0 career sacks and three total tackles vs. Florida A&M (9/8).
- Started at left DT at UTEP (9/1), recording five tackles.
- Has played in 35 games with 11 starts in his career with 51 tackles, 11 TFLs, 4.5 sacks.

#80 JORDAN PHILLIPS

FR Backup at right DT played in first career game vs. Florida A&M (9/8) after redshirting in 2011.

LINEBACKERS

#7 COREY NELSON

- Named to Lombardi Award watch list.
- Started at outside linebacker in first two games.
- 2011 All-Big 12 honorable mention and Academic All-Big 12 had 60 tackles, 8.5 TFLs, 5.5 sacks and six PBUs in 13 games played (11 starts) in 2011.

#21 TOM WORT

- Tied for the team lead with 12 tackles (seven solo).
- Nagurski Trophy and Butkus Award watch list honoree.
- Started at MLB at UTEP (9/1), posting seven tackles.
- 2011 All-Big 12 honorable mention started in all 12 games he played last season, totaling 71 tackles, 4.5 TFLs, 3.5 sacks, two INTs and one FR.

#44 JAYDAN BIRD

Contributor at inside linebacker has played in 41 career

games with 32 tackles and 3.5 TFLs.

Tallied 16 tackles in 2011 with 3.5 TFLs, 1.0 sack and one PBU.

#25 AARON FRANKLIN

- Led team with career high six tackles vs. Florida A&M (9/8/12), adding 1.0 TFL.
- Backup at outside linebacker after playing in 10 games in 2011 with four total tackles on the year.
- 2011 Academic All-Big 12 First Team.

#5 JOSEPH IBILOYE

SO

SR

SO

FR

SR

SR

JR

SR

Started at OLB at UTEP (9/1) when the team opened in a three-LB set, totaling one tackle.

Backup at middle linebacker after redshirting in 2011.

#20 FRANK SHANNON

- Backup at middle linebacker played in his first career game vs. Florida A&M (9/8), racking up three tackles.
- Four-star recruit by Scout.com redshirted in 2011.

CORNERBACKS

#14 AARON COLVIN

- Had career high three PBUs to go with three tackles vs. Florida A&M (9/8).
- Started 12 games in 2011, totaling team-high 84 tackles with 4.5 TFLs, six PBUs and two FR.
- Career-high 13 tackles vs. Texas Tech (10/22/11).
- For his career, has 124 tackles, 7.5 TFLs and 10 PBUs in 14 starts and 27 games played.

#6 DEMONTRE HURST

- Named to Bednarik Award, Nagurski Trophy watch lists.
- Had three tackles and two PBUs at UTEP (9/1) and three tackles vs. Florida A&M (9/8).
- 2011 All-Big 12 Second Team after starting every game and totaling 55 tackles, 11 PBUs (team high), four TFLs, two FRs, one FR and an INT (returned 55 yards for a TD vs. Texas (10/8/11).

#15 LAMAR HARRIS

- Has three tackles in 2012.
- Has 15 career appearances at linebacker and on special teams.

#26 ZACK SANCHEZ

- Backup at left corner.
- Three-star recruit out of Central HS in Keller, Texas.

#27 GARY SIMON

- Backup at right corner played in his first career game vs. Florida A&M (9/8/12).
- Three-star recruit out of Gibbs HS in St. Petersburg, Fla.

SAFETIES

#30 JAVON HARRIS

- Tied for the team lead with 12 tackles (eight solo).
- Started at strong safety vs. Florida A&M (9/8), intercepting his first pass of the season and totaling five
- At UTEP (9/1), had eight tackles and 1 TFL.
- Played in 13 games (eight starts) in 2011, totaling 47 tackles, three INTs, two FFs, two PBUs and a FR.
- Nagurski and Big 12 Defensive Player of the Week after recording two INTs vs. Florida State (9/17/11).

TONY JEFFERSON

- 2012 Sports Illustrated Preseason All-American along with being named to the Bednarik, Nagurski, Thorpe and Walter Camp Award watch lists.
- Started at free safety at UTEP (9/1), totaling a teamhigh 10 tackles and a PBU.

Ranks third on the squad with 11 total tackles (seven solo).

GABE LYNN

- Had 1.5 TFL at UTEP (9/1).
- Played in 10 games with two starts in 2011, totaling 22 tackles, two TFLs and two PBUs.
- Played in seven games in 2010 with a FR and PBU vs. Florida State (9/11/10).

#23 KASS EVERETT

S0

SR

FR

JR

SR

FR

FR

SR

JR First-year transfer out of Pierce College (Calif.) played in

- first career game vs. Florida A&M (9/8).
- First-team Southern California Football Association.

#42 JESSE PAULSEN

SR

JR

- Backup at free safety had three tackles vs. Florida A&M (9/8).
- Had two tackles in three games in 2011.
- Has played in 14 games in two years at OU after spending one year at New Mexico.

#2 JULIAN WILSON

SO

- Backup at nickelback played vs. Florida A&M (9/8).
- Played in 11 games in 2011 on special teams.
- Academic All-Big 12 First Team.

SPECIALISTS

#18 MICHAEL HUNNICUTT

SO

- Kicked a career high nine PATs vs. Florida A&M (9/8).
- Tied the OU record for field goals in a season with 21 and tied the school record for points by a freshman (118) last year.
- Ranked fifth in the nation with an 87.5 conversion percentage (21-24) among kickers with 20 or more field goal conversions in 2011.

#36 TRESS WAY SR

- Had punts of 54, 52 and 50 yards at UTEP (9/1), giving him 61 punts of 50 yards or longer in his career.
- Ranks No. 3 among active punters in the NCAA with 9,050 total punt yards and No. 6 with a 43.9 average.
- Career average currently ranks No. 1 in OU history just ahead of Jeff Ferguson (1998-01) at 42.5 ypp.

#43 PATRICK O'HARA

SR

Kickoff specialist has five touchbacks in two games.

RETURN MEN

#22 ROY FINCH

JR

- Had three kickoff returns for 87 yards, including a 39yard long vs. Florida A&M (9/8).
- Ranked second on the team in 2011 with 11 kick returns for 223 yards and a 20.3 average.

#24 BRENNAN CLAY

JR

Ranked first on the team with a 26.5-yard kick return average in 2011, returning two kicks for 53 yards.

#4 KENNY STILLS

JR Returned eight punts for 38 yards (4.8-yard avg.) in 2011.

#19 JUSTIN BROWN SR

- Ranks second in the Big 12 and sixth in the country averaging 22.0 yards per punt return return.
- Had 102 total punt return yards vs. Florida A&M (9/8), including a career-long 62-yard return and a 43-yard effort.
- His 102 yards tie for the 19th most in OU history.
- Went 26 yards on first career punt return at OU, totaling three returns for 30 yards at UTEP (9/1).
- Totaled 49 returns and 338 yards (8.1-yard avg.) in three seasons returning at Penn State.



Numerical Roster 15

1	Jefferson, Tony	5-11	212	DB	JR	Chula Vista, Calif. (Eastlake HS)
2	Wilson, Julian	6-2	191	DB	SO	Moore, Okla. (Southmoore HS)
3	Shepard, Sterling	5-10	188	WR	FR	Oklahoma City, Okla. (Heritage Hall HS)
4	Stills, Kenny	6-1	190	WR	JR	Encinitas, Calif. (La Costa Canyon HS)
5	Ibiloye, Joseph	6-3	218	LB	SR	Garland, Texas (South Garland HS)
6	Hurst, Demontre	5-10	183	DB	SR	Lancaster, Texas (Lancaster HS)
7	Nelson, Corey	6-1	219	LB	JR	Dallas, Texas (Skyline HS)
8	Powell, Joe	6-0	173	DB	JR	Dallas, Texas (Skyline HS)
8	Whaley, Dominique	5-11	204	RB	SR	Lawton, Okla. (Langston)
9	Knight, Trevor	6-1	197	QB	FR	San Antonio, Texas (Reagan HS)
9	Lynn, Gabe	6-0	199	DB	JR	Tulsa, Okla. (Jenks HS)
10	Bell, Blake	6-6	254	QB	SO	Wichita, Kan. (Bishop Carroll HS)
10	Favors, Rashod	6-1	250	DE	SO	Fort Worth, Texas (Dunbar HS)
11	Thompson, Kendal	6-1	184	QB	RS FR	Oklahoma City, Okla. (Southmoore HS)
11	Washington, R.J.	6-3	256	DE	SR	Fort Worth, Texas (Keller Fossil Ridge HS)
12	Jones, Landry	6-4	218	QB	SR	Artesia, N.M. (Artesia HS)
13	Anderson, Tyler	6-2	210	LB	FR	Magnolia, Texas (Magnolia West HS)
13	Neal, Durron	5-11	201	WR	FR	St. Louis, Mo. (De Smet Jesuit HS)
14	Colvin, Aaron Saunders, Jalen	6-0 5-9	181 160	DB WR	JR JR	Owasso, Okla. (Owasso HS) Elk Grove, Calif. (Fresno State)
15	Allen, Drew	6-5	226	QB	JR	San Antonio, Texas (Alamo Heights HS)
15	Harris, Lamar	6-1	186	DB	SR	Gilmer, Texas (Gilmer HS)
16	Reynolds, Jaz	6-2	198	WR	JR	Houston, Texas (Eisenhower HS)
17	Metoyer, Trey	6-1	190	WR	FR	Whitehouse, Texas (Hargrave Academy)
18	Bester, Lacoltan	6-3	205	WR	JR	Scooba, Miss. (East Mississippi CC)
18	Hunnicutt, Michael	6-0	173	K	SO	Richardson, Texas (Pearce HS)
19	Brown, Justin	6-3	209	WR	SR	Wilmington, Del. (Penn State)
20	Shannon, Frank	6-1	230	LB	RS FR	Dallas, Texas (Skyline HS)
21	Brown, Austin	6-5	204	WR	RS FR	Buffalo, Wyo. (Sioux Falls)
21	Wort, Tom	6-0	237	LB	JR	New Braunfels, Texas (New Braunfels HS)
22	Finch, Roy	5-7	175	RB	JR	Niceville, Fla. (Niceville HS)
22	Johnson, Cortez	6-2	191	DB	S0	New Orleans, La. (Arizona)
23	Everett, Kass	5-10	180	DB	JR	Philadelphia, Pa. (Pierce College)
23	Williams, Danzel	5-8	189	RB	RS FR	Arlington, Texas (James Martin HS)
24	Clay, Brennan	5-11	201	RB	JR	San Diego, Calif. (Scripps Ranch HS)
24	Franks, Trey	5-10	184	DB	JR	Orange, Texas (West Organe-Stark HS)
25	Franklin, Aaron	6-1	212	LB	S0	Marshall, Texas (Marshall HS)
25	Smith, David	5-10	193	RB	FR	Midlothian, III. (Bremen HS)
26	Sanchez, Zack	5-11	170	DB	FR	Keller, Texas (Central HS)
26 27	Williams, Damien Carter, Seth	6-0 5-9	208 177	RB WR	JR SO	San Diego, Calif. (Arizona Western) Wichita Falls, Texas (Rider HS)
27	Simon, Gary	6-1	180	DB	FR	St. Petersburg, Fla. (Gibbs HS)
28	Ross, Alex	6-1	204	RB	FR	Jenks, Okla. (Jenks HS)
29	Bothun, Grant	5-11	183	WR	FR	Rowlett, Texas (Rowlett HS)
29	Hayes, Quentin	6-0	181	DB	SO	Lancaster, Texas (Lancaster HS)
30	Harris, Javon	5-11	206	DB	SR	Lawton, Okla. (MacArthur HS)
31	Franklin, Daniel	6-2	224	LB	SR	Mount Airy, Ga. (Habersham Central HS)
32	Musil, Marshall	6-2	241	FB	JR	La Crosse, Kan. (La Crosse HS)
33	Millard, Trey	6-2	256	FB	JR	Columbia, Mo. (Rock Bridge HS)
34	Brooks, Daniel	5-8	163	RB	FR	Port Lavaca, Texas (Calhoun HS)
36	Ossom, Joel	5-9	235	FB	SR	Denton, Texas (Ryan HS)
36	Way, Tress	6-1	215	Р	SR	Tulsa, Okla. (Union HS)
37	Seibert, Dylan	6-3	215	Р	RS FR	Tulsa, Okla. (Booker T. Washington HS)
38	Steed, Jack	6-5	200	K	FR	Katy, Texas (Cinco Ranch HS)
38	Young, Brandon	5-10	173	DB	S0	Frisco, Texas (Frisco HS)
39	Hodgson, Nick	6-2	189	K	S0	N. Richland Hills, Texas (N. Richland Hills HS)
40	Lindley, P.L.	6-2	240	LB	RS FR	Round Rock, Texas (Stony Point HS)
41	Striker, Eric	6-0	198	LB	FR	Seffner, Fla. (Armwood HS)
42	Paulsen, Jesse	6-0	193	DB	SR	Albuquerque, N.M. (New Mexico)
43	O'Hara, Patrick Bird, Jaydan	6-0 6-2	192	K	SR	Topeka, Kan. (Washburn) Wichita, Kan. (Conway Springs HS)
44	Gastelum, Caleb	6-2 6-1	236 196	LB LB	SR SO	Claremore, Okla. (Home School)
40	uasteiuiii, Caleb	U- I	190	LD	JU	כומוכוווטופ, טאומ. (חטווופ אלווטטו)

T.,						
46		6-0	197	DB	FR	Sugarland, Texas (Ft. Bend Christian Acad.)
47		5-10	150	K	RS FR	Sherman, Texas (Sherman HS)
48	•	6-1	260	FB	S0	Dayton, Texas (Dayton HS)
49		6-1	239	DE	SO.	Oklahoma City, Okla. (Casady HS)
50		6-4	293	0L	JR	Rockwall, Texas (Rockwall-Heath HS)
51	• •	5-11	200	LB	FR	Moore, Okla. (Southmoore HS)
52		6-4	250	0L	RS FR	Tulsa, Okla. (Edison HS)
53		6-2	309	DT	SR	Garland, Texas (Garland HS)
54		6-4	309	0L	RS FR	Euless, Texas (Trinity HS)
56		6-3	266	0L	FR	Apopka, Fla. (Apopka HS)
58		6-2	220	DE	FR	El Paso, Texas (Coronado HS)
59		6-6	248	0L	RS FR	Spring, Texas (Klein Oak HS)
64	Ikard, Gabe	6-3	288	0L	JR	Oklahoma City, Okla. (Bishop McGuinness HS)
67		6-4	333	0L	RS FR	Tulsa, Okla. (Edison HS)
68	Irwin, Bronson	6-5	307	0L	JR	Mustang, Okla. (Mustang HS)
69	Johnson, Lane	6-7	303	0L	SR	Groveton, Texas (Kilgore College)
71	Thompson, Tyrus	6-5	303	0L	SO	Pflugerville, Texas (Pflugerville HS)
72	Farniok, Derek	6-9	319	0L	RS FR	Sioux Falls, S.D. (Washington HS)
73	Hartsook, Dylan	6-4	275	0L	FR	Midwest City, Okla. (Choctaw HS)
74	Shead, Adam	6-4	307	0L	SO	Cedar Hill, Texas (Cedar Hill HS)
75	Evans, Tyler	6-5	315	0L	SR	Strafford, Mo. (Strafford HS)
76	Reed, Jake	6-4	300	0L	JR	Ardmore, Okla. (Ardmore HS)
77	Anderson, Marquis	6-3	265	DT	RS FR	Cibolo, Texas (Byron M. Steele HS)
78	Marrs, Kyle	6-5	320	0L	FR	San Antonio, Texas (Brandeis HS)
79	Williams, Daryl	6-6	299	0L	SO	Lake Dallas, Texas (Lake Dallas HS)
80	Phillips, Jordan	6-6	318	DT	RS FR	Towanda, Kan. (Circle HS)
80	Woods, Derrick	6-1	185	WR	FR	Inglewood, Calif. (Inglewood HS)
81	Grant, Sam	6-7	234	TE	FR	North Royalton, Ohio (St. Edward HS)
82	Green, Brannon	6-2	250	TE	JR	Altamont, Kan. (Fort Scott CC)
83	Barrow, Cody	5-10	175	WR	FR	McKinney, Texas (Allen HS)
84	Caudill, Don	6-1	194	WR	JR	Muldrow, Okla. (Muldrow HS)
84	Onuoha, Mike	6-5	235	DE	FR	Edmond, Okla. (Santa Fe HS)
85	Grissom, Geneo	6-4	247	TE	SO	Hutchinson, Kan. (Hutchinson HS)
86	Kitchens, Brandon	5-11	161	WR	FR	Jenks, Okla. (Jenks HS)
87	Bradley, Derrick	5-8	173	WR	SR	Houston, Texas (Alief Elsik HS)
88	McNamara, Taylor	6-5	238	TE	FR	San Diego, Calif. (Westview HS)
89	Buck, Chase	6-3	231	TE	JR	Edmond, Okla. (Derr Creek HS)
89	Knight, Connor	6-4	212	TE	FR	San Antonio, Texas (Reagan HS)
90	King, David	6-5	286	DE	SR	Houston, Texas (Strake Jesuit Prep)
91	Tapper, Charles	6-4	265	DE	FR	Baltimore, Md. (City College HS)
92	McGee, Stacy	6-4	299	DT	SR	Muskogee, Okla. (Muskogee HS)
93	Wade, Jordan	6-4	290	DT	FR	Round Rock, Texas (Stony Point HS)
94		6-3	277	DT	SO	San Antonio, Texas (East Central HS)
95	Williams, Damon	6-3	305	DT	SO	Irving, Texas (Nimitz HS)
96		6-4	238	DE	RS FR	Bartlesville, Okla. (Bartlesville HS)
97		6-2	288	DT	SR	Lufkin, Texas (Lufkin HS)
98		6-3	256	DE	SO	Dallas, Texas (Dallas Jesuit Prep)
99		6-2	239	DE	JR	Columbus, Ohio (Garden City CC)
						•

Bruce Kittle Tackles/Tight Ends

Alphabetical Roster 16

77Anderson, Marquis6-3265DTRS FRCibolo, Texas (Byron M. Steele HS)13Anderson, Tyler6-2210LBFRMagnolia, Texas (Magnolia West HS)15Allen, Drew6-5226QBJRSan Antonio, Texas (Alamo Heights HS)83Barrow, Cody5-10175WRFRMcKinney, Texas (Allen HS)10Bell, Blake6-6254QBSOWichita, Kan. (Bishop Carroll HS)18Bester, Lacoltan6-3205WRJRScooba, Miss. (East Mississippi CC)44Bird, Jaydan6-2236LBSRWichita, Kan. (Conway Springs HS)	
15Allen, Drew6-5226QBJRSan Antonio, Texas (Alamo Heights HS)83Barrow, Cody5-10175WRFRMcKinney, Texas (Allen HS)10Bell, Blake6-6254QBSOWichita, Kan. (Bishop Carroll HS)18Bester, Lacoltan6-3205WRJRScooba, Miss. (East Mississippi CC)44Bird, Jaydan6-2236LBSRWichita, Kan. (Conway Springs HS)	
10Bell, Blake6-6254QBSOWichita, Kan. (Bishop Carroll HS)18Bester, Lacoltan6-3205WRJRScooba, Miss. (East Mississippi CC)44Bird, Jaydan6-2236LBSRWichita, Kan. (Conway Springs HS)	
18 Bester, Lacoltan 6-3 205 WR JR Scooba, Miss. (East Mississippi CC) 44 Bird, Jaydan 6-2 236 LB SR Wichita, Kan. (Conway Springs HS)	
44 Bird, Jaydan 6-2 236 LB SR Wichita, Kan. (Conway Springs HS)	
29 Bothun, Grant 5-11 183 WR FR Rowlett, Texas (Rowlett HS)	
87 Bradley, Derrick 5-8 173 WR SR Houston, Texas (Alief Elsik HS)	
34 Brooks, Daniel 5-8 163 RB FR Port Lavaca, Texas (Calhoun HS)	
21 Brown, Austin 6-5 204 WR RS FR Buffalo, Wyo. (Sioux Falls)	
19 Brown, Justin 6-3 209 WR SR Wilmington, Del. (Penn State)	
89 Buck, Chase 6-3 231 TE JR Edmond, Okla. (Derr Creek HS) 27 Carter, Seth 5-9 177 WR SO Wichita Falls, Texas (Rider HS)	
84 Caudill, Don 6-1 194 WR JR Muldrow, Okla. (Muldrow HS)	
24 Clay, Brennan 5-11 201 RB JR San Diego, Calif. (Scripps Ranch HS)	
14 Colvin, Aaron 6-0 181 DB JR Owasso, Okla. (Owasso HS)	
56 Darlington, Ty 6-3 266 OL FR Apopka, Fla. (Apopka HS)	
46 Doughtie, Eric 6-0 197 DB FR Sugarland, Texas (Ft. Bend Christian Aca	d.)
49 Driskill, David 6-1 239 DE SO Oklahoma City, Okla. (Casady HS)	
75 Evans, Tyler 6-5 315 OL SR Strafford, Mo. (Strafford HS)	
23 Everett, Kass 5-10 180 DB JR Philadelphia, Pa. (Pierce College)	
72 Farniok, Derek 6-9 319 OL RS FR Sioux Falls, S.D. (Washington HS)	
10 Favors, Rashod 6-1 250 DE SO Fort Worth, Texas (Dunbar HS)	
22 Finch, Roy 5-7 175 RB JR Niceville, Fla. (Niceville HS)	
25 Franklin, Aaron 6-1 212 LB SO Marshall, Texas (Marshall HS)	
31 Franklin, Daniel 6-2 224 LB SR Mount Airy, Ga. (Habersham Central HS	
24 Franks, Trey 5-10 184 DB JR Orange, Texas (West Organe-Stark HS)	
45 Gastelum, Caleb 6-1 196 LB SO Claremore, Okla. (Home School)	
81 Grant, Sam 6-7 234 TE FR North Royalton, Ohio (St. Edward HS)	
82 Green, Brannon 6-2 250 TE JR Altamont, Kan. (Fort Scott CC) 85 Grissom, Geneo 6-4 247 TE SO Hutchinson, Kan. (Hutchinson HS)	
85 Grissom, Geneo 6-4 247 TE SO Hutchinson, Kan. (Hutchinson HS) 30 Harris, Javon 5-11 206 DB SR Lawton, Okla. (MacArthur HS)	
15 Harris, Lamar 6-1 186 DB SR Gilmer, Texas (Gilmer HS)	
73 Hartsook, Dylan 6-4 275 OL FR Midwest City, Okla. (Choctaw HS)	
29 Hayes, Quentin 6-0 181 DB SO Lancaster, Texas (Lancaster HS)	
39 Hodgson, Nick 6-2 189 K SO N. Richland Hills, Texas (N. Richland Hills)	s HS)
67 Hollis, Robert 6-4 333 OL RS FR Tulsa, Okla. (Edison HS)	,
47 Hosek, Eric 5-10 150 K RS FR Sherman, Texas (Sherman HS)	
52 Hughes, John-Philip 6-4 250 OL RS FR Tulsa, Okla. (Edison HS)	
59 Hughes, Nathan 6-6 248 OL RS FR Spring, Texas (Klein Oak HS)	
18 Hunnicutt, Michael 6-0 173 K SO Richardson, Texas (Pearce HS)	
6 Hurst, Demontre 5-10 183 DB SR Lancaster, Texas (Lancaster HS)	
5 Ibiloye, Joseph 6-3 218 LB SR Garland, Texas (South Garland HS)	
64 lkard, Gabe 6-3 288 OL JR Oklahoma City, Okla. (Bishop McGuinne	ss HS)
68 Irwin, Bronson 6-5 307 OL JR Mustang, Okla. (Mustang HS)	
1 Jefferson, Tony 5-11 212 DB JR Chula Vista, Calif. (Eastlake HS)	
22 Johnson, Cortez 6-2 191 DB SO New Orleans, La. (Arizona)	
69 Johnson, Lane 6-7 303 OL SR Groveton, Texas (Kilgore College)	
12 Jones, Landry 6-4 218 QB SR Artesia, N.M. (Artesia HS) 54 Kasitati, Nila 6-4 309 OL RS FR Euless, Texas (Trinity HS)	
90 King, David 6-5 286 DE SR Houston, Texas (Strake Jesuit Prep)	
86 Kitchens, Brandon 5-11 161 WR FR Jenks, Okla. (Jenks HS)	
89 Knight, Connor 6-4 212 TE FR San Antonio, Texas (Reagan HS)	
9 Knight, Trevor 6-1 197 QB FR San Antonio, Texas (Reagan HS)	
40 Lindley, P.L. 6-2 240 LB RS FR Round Rock, Texas (Stony Point HS)	
9 Lynn, Gabe 6-0 199 DB JR Tulsa, Okla. (Jenks HS)	
78 Marrs, Kyle 6-5 320 OL FR San Antonio, Texas (Brandeis HS)	
97 McFarland, Jamarkus 6-2 288 DT SR Lufkin, Texas (Lufkin HS)	
92 McGee, Stacy 6-4 299 DT SR Muskogee, Okla. (Muskogee HS)	
88 McNamara, Taylor 6-5 238 TE FR San Diego, Calif. (Westview HS)	
17 Metoyer, Trey 6-1 190 WR FR Whitehouse, Texas (Hargrave Academy)	

33	Millard, Trey	6-2	256	FB	JR	Columbia, Mo. (Rock Bridge HS)
32	Musil, Marshall	6-2	241	FB	JR	La Crosse, Kan. (La Crosse HS)
98	Ndulue, Chuka	6-3	256	DE	SO	Dallas, Texas (Dallas Jesuit Prep)
13	Neal, Durron	5-11	201	WR	FR	St. Louis, Mo. (De Smet Jesuit HS)
99	Nelson, Chaz	6-2	239	DE	JR	Columbus, Ohio (Garden City CC)
7	Nelson, Corey	6-1	219	LB	JR	Dallas, Texas (Skyline HS)
	O'Hara, Patrick	6-0	192	K	SR	Topeka, Kan. (Washburn)
43	Onuoha, Mike				FR	Edmond, Okla. (Santa Fe HS)
84	*	6-5	235	DE	SR	, , ,
36	Ossom, Joel	5-9	235	FB		Denton, Texas (Ryan HS)
42	Paulsen, Jesse	6-0	193	DB	SR	Albuquerque, N.M. (New Mexico)
94	Peterson, Torrea	6-3	277	DT	SO ED	San Antonio, Texas (East Central HS)
80	Phillips, Jordan	6-6	318	DT	RS FR	Towanda, Kan. (Circle HS)
8	Powell, Joe	6-0	173	DB	JR	Dallas, Texas (Skyline HS)
58	Pounds, Paul	6-2	220	DE	FR	El Paso, Texas (Coronado HS)
76	Reed, Jake	6-4	300	0L	JR	Ardmore, Okla. (Ardmore HS)
16	Reynolds, Jaz	6-2	198	WR	JR	Houston, Texas (Eisenhower HS)
48	Ripkowski, Aaron	6-1	260	FB	SO	Dayton, Texas (Dayton HS)
28	Ross, Alex	6-1	204	RB	FR	Jenks, Okla. (Jenks HS)
26	Sanchez, Zack	5-11	170	DB	FR	Keller, Texas (Central HS)
14	Saunders, Jalen	5-9	160	WR	JR	Elk Grove, Calif. (Fresno State)
37	Seibert, Dylan	6-3	215	Р	RS FR	Tulsa, Okla. (Booker T. Washington HS)
20	Shannon, Frank	6-1	230	LB	RS FR	Dallas, Texas (Skyline HS)
74	Shead, Adam	6-4	307	0L	SO	Cedar Hill, Texas (Cedar Hill HS)
3	Shepard, Sterling	5-10	188	WR	FR	Oklahoma City, Okla. (Heritage Hall HS)
27	Simon, Gary	6-1	180	DB	FR	St. Petersburg, Fla. (Gibbs HS)
25	Smith, David	5-10	193	RB	FR	Midlothian, III. (Bremen HS)
38	Steed, Jack	6-5	200	K	FR	Katy, Texas (Cinco Ranch HS)
4	Stills, Kenny	6-1	190	WR	JR	Encinitas, Calif. (La Costa Canyon HS)
41	Striker, Eric	6-0	198	LB	FR	Seffner, Fla. (Armwood HS)
91	Tapper, Charles	6-4	265	DE	FR	Baltimore, Md. (City College HS)
96	Tate, Mitch	6-4	238	DE	RS FR	Bartlesville, Okla. (Bartlesville HS)
51	Thompson, Kaleb	5-11	200	LB	FR	Moore, Okla. (Southmoore HS)
11	Thompson, Kendal	6-1	184	QB	RS FR	Oklahoma City, Okla. (Southmoore HS)
71	Thompson, Tyrus	6-5	303	0L	SO	Pflugerville, Texas (Pflugerville HS)
93	Wade, Jordan	6-4	290	DT	FR	Round Rock, Texas (Stony Point HS)
53	Walker, Casey	6-2	309	DT	SR	Garland, Texas (Garland HS)
11	Washington, R.J.	6-3	256	DE	SR	Fort Worth, Texas (Keller Fossil Ridge HS)
36	Way, Tress	6-1	215	Р	SR	Tulsa, Okla. (Union HS)
8	Whaley, Dominique	5-11	204	RB	SR	Lawton, Okla. (Langston)
26	Williams, Damien	6-0	208	RB	JR	San Diego, Calif. (Arizona Western)
95	Williams, Damon	6-3	305	DT	SO	Irving, Texas (Nimitz HS)
23	Williams, Danzel	5-8	189	RB	RS FR	Arlington, Texas (James Martin HS)
79	Williams, Daryl	6-6	299	0L	SO	Lake Dallas, Texas (Lake Dallas HS)
2	Wilson, Julian	6-2	191	DB	SO	Moore, Okla. (Southmoore HS)
50	Woods, Austin	6-4	293	0L	JR	Rockwall, Texas (Rockwall-Heath HS)
80	Woods, Derrick	6-1	185	WR	FR	Inglewood, Calif. (Inglewood HS)
21	Wort, Tom	6-0	237	LB	JR	New Braunfels, Texas (New Braunfels HS)
38	Young, Brandon	5-10	173	DB	SO	Frisco, Texas (Frisco HS)

OKLAHOMA PRONUNCIATION GUIDE

Eric Doughtie	Daw-tee
Kass Everett	Kaas
Derek Farniok	FAR-nee-ock
Caleb Gastelum	Gas-tee-limb
Geneo Grissom	Gee-no
Javon Harris	JUH-von
Eric Hosek	HO-seck
Demontre Hurst	DUH-mon-tray
Joseph Ibiloy	eee-buh-loy-yay
Gabe Ikard	EYE-curd
Nila Kasitati	NEE-luh kah-sih-TAH-tee

muh-TWY-er
MILL-erd
MUE-sill
der-RON
CH00-kuh en-D00-lay
oh-NO-hah
awesome
Torrie-ah
Sigh-bert
Shed



Career Bests 17

#15 QB DREW ALLEN	#30 DB JAVON HARRIS	Rec. touchdowns
Completions	Tackles	
Attempts	TFL	#32 FB MARSHALL MUSIL
Yards24, vs. Tulsa (9/3/11)	Interceptions	Rushes
Rushing touchdowns1, vs. lowa State (10/16/10)	PBU	Rushing yards
-	, , , , , , , , , , , , , , , , , , , ,	Long rush
#10 QB BLAKE BELL	#18 K MICHAEL HUNNICUTT	Receptions
Completions 4, Florida A&M (9/8/12)	Field goals	Receiving yards12, Florida A&M (9/8/12)
Attempts	Long field goal	
Long pass	Extra points made	#98 DE CHUKA NDULUE
Yards	Extra points made9, Florida A&W (9/8/12)	Tackles
Rushes	#6 DB DEMONTRE HURST	TFL
Rushing yards	Tackles	Sacks
Rushing touchdowns4, at Baylor (11/19/11)	Tackles for loss	
Long rush	Sacks	#7 LB COREY NELSON
20119 1 2011 1 1 1 1 1 1 1 2 1 2 1 2 1 1 2 1 1 2 1	Interceptions	Tackles
#44 LB JAYDAN BIRD		TFL 3, at Kansas (10/15/11)
Tackles 6, vs. Texas (10/8/11)	PBU 3, at Texas A&M (11/6/10)	Sacks
TFL 2, vs. Texas (10/8/11)	#5 LB JOSEPH IBILOYE	"A DT TODDEA DETERCON
Sacks	Tackles	#94 DT TORREA PETERSON
Fumbles forced	TFL	Tackles 1, three times, vs. Texas (10/8/11)
	TIE	TFL
#19 WR JUSTIN BROWN	#1 DB TONY JEFFERSON	#8 DB JOE POWELL
Receptions 4, at UTEP (9/1/12)	Tackles	
Receiving yards55, Florida A&M (9/8/12)	TFL	Tackles 2, vs. Texas Tech (10/22/11)
Long reception	Sacks 1, six times, MR: Iowa State (11/26/11)	#4 WR KENNY STILLS
Punt returns	Interceptions	Receptions
Punt return yards	PBU	Receiving yards135, vs. Texas Tech (10/22/11)
Long punt return	1 00	Long reception
5	#12 QB LANDRY JONES	Touchdown rec
#24 RB BRENNAN CLAY	Completions	Touchidowiffec
Rushes	Attempts	#53 DT CASEY WALKER
Rushing yards	Yards 505*, at Kansas State (10/29/11)	Tackles 2, eight times, MR: vs. Iowa (12/30/11)
Rushing touchdowns	Touchdowns	TFL
Long rush	Interceptions	Sacks
Receptions 4, twice, MR: at Baylor (11/19/11)	Long pass	3uck3 1, v3. tcxu3 (10/0/11)
Receiving yards	Rushes	#11 DE R.J. WASHINGTON
Long reception	Rushing yards 11, three times, Missouri (9/24/11)	Tackles 6, at UTEP (9/1/12)
	Long rush	TFL2, vs. lowa (12/30/11)
#14 DB AARON COLVIN	20119 14311	Sacks
Tackles	#90 DE DAVID KING	
TFL	Tackles 4, three times, MR: at Baylor (11/19/11)	#36 P TRESS WAY
Fumbles forced 1, vs. Florida State (9/11/10)	TFL 1.5, at Baylor (11/19/11)	Punts
Fumbles recovered 1, twice, MR: Iowa St. (11/26/11)	Sacks 1, four times, MR: at UTEP (9/1/12)	Punt Yards
PBU 3, Florida A&M (9/8/12)	Fumbles forced	Punt Average 58.8*, vs. Okla. State (11/28/09)
	Fumbles recovered	Long Punt
#10 DE RASHOD FAVORS		"O DD DOMINIONE WHATEV
Tackles 4, at UTEP (9/1/12)	#9 DB GABE LYNN	#8 RB DOMINIQUE WHALEY
TFL	Tackles	Rushes
Sacks	TFL	Rushing yards
"aa BB BAY HINGH	PBU1, vs. Missouri (9/24/11)	Long Rush
#22 RB ROY FINCH		Rushing touchdowns4, vs. Tulsa (9/3/11)
Rushes	#97 DT JAMARKUS MCFARLAND	Receptions
Rushing yards	Tackles 5, three times, MR: vs. lowa (12/30/11)	Receiving yards82, vs. Missouri (9/24/11)
Long Rush	TFL 2, three times: MR: Florida A&M (9/8/12)	Long reception
Rush touchdowns 1, six times, MR: Florida A&M (9/8/12)	Sacks 2, Florida A&M (9/8/12)	
Receptions	"4- WD -D-V H-T-AV-D	#26 RB DAMIEN WILLIAMS
Receiving yards 69, at Kansas State (10/29/11)	#17 WR TREY METOYER	Rushes
Long reception	Receptions	Rushing yards
	Receiving yards30, Florida A&M (9/8/12)	Long Rush
#25 LB AARON FRANKLIN	Long reception	Rushing touchdowns4, Florida A&M (9/8/12)
Tackles 6, Florida A&M (9/8/12)	Receiving touchdowns	#2 DD IIII IAN WILCON
TFL	#22 ED TDEV MILLADD	#2 DB JULIAN WILSON
Sacks	#33 FB TREY MILLARD	Tackles 2, at UTEP (9/1/12)
HOS TE DRAMMON CREEN	Rushes	#21 LB TOM WORT
#82 TE BRANNON GREEN	Rushing yards	Tackles
Receptions	Long rush	Tackles for loss
Receiving yards18, 2x, MR: Florida A&M (9/8/12)	Rushing touchdowns1, five times, MR: at Baylor (11/19/11)	
Long reception 18, 2x, MR: Florida A&M (9/8/12)	Receptions	Sacks
Receiving touchdowns	Receiving yards39, at Oklahoma State (12/3/11)	Interceptions
	Long reception 25, at Missouri (10/23/10)	* Indicates school record.
		maicates scrivor record.

^	1.1	۱_	L	_		
U	ΚI	a	n	o	ma	١

Qtr.	Opp.	Time	Scoring Play	Conversion	Play-Yards	TOP	Score
1	at UTEP	5:06	Kenny Stills 68 yd pass from Landry Jones	Hunnicutt kick	3-67	0:54	7-7
3	at UTEP	10:05	Mike Hunnicutt 38 yd field goal		13-54	4:55	10-7
4	at UTEP	10:32	Brannon Green 18 yd pass from Landry Jones	Hunnicutt kick	7-41	3:01	17-7
4	at UTEP	2:55	Damien Williams 65 yd run	Hunnicutt kick	2-69	0:59	24-7
1	Florida A&M	7:05	Damien Williams 3 yd run	Hunnicutt kick	5-67	1:18	7-0
1	Florida A&M	5:17	Damien Williams 4 yd run	Hunnicutt kick	1-4	0:05	14-0
2	Florida A&M	9:20	Damien Williams 15 yd run	Hunnicutt kick	7-75	1:32	21-3
2	Florida A&M	5:59	Kenny Stills 16 yd pass from Landry Jones	Hunnicutt kick	3-8	1:15	28-10
2	Florida A&M	0:36	Trey Metoyer 18 yd pass from Landry Jones	Hunnicutt kick	11-87	3:43	35-10
3	Florida A&M	12:11	Brennan Clay 3 yd run	Hunnicutt kick	8-67	2:43	42-10
3	Florida A&M	10:34	Damien Williams 89 yd run	Hunnicutt kick	1-89	0:11	49-10
3	Florida A&M	6:49	Brennan Clay 10 yd run	Hunnicutt kick	6-74	2:36	56-10
4	Florida A&M	13:52	Dominique Whaley 4 yd run	Hunnicutt kick failed	8-54	3:10	62-13
4	Florida A&M	5:59	Roy Finch 15 yd run	Hunnicutt kick	8-71	4:40	69-13

Opponent

Qtr.	Opp.	Time	Scoring Play	Conversion	Play-Yards	TOP	Score
1	at UTEP	9:00	Nathan Jeffery 24 yd blocked punt return	Warren kick	-	-	7-0
2	Florida A&M	10:52	Chase Varnadore 41 yd field goal		4-6	1:30	3-14
2	Florida A&M	4:26	Travis Harvey 75 yd pass from Damien Fleming	Varnadore kick	3-78	1:28	10-28
3	Florida A&M	2:10	Chase Varnadore 46 vd field goal		8-51	4:34	13-56

SPECIAL TEAMS TACKLES

Player	Total	UA/A	UTEP	FAMU	KSU	TT	UT	KU	UND	ISU	BAY	WVU	OKST	TCU	
Bird, Jaydan	5	2-3	0-1	2-1											
Millard, Trey	4	1-3	0-2	1-1											
Franklin, Aaron	2	1-1	-	1-1											
Harris, Javon	2	1-1	-	1-1											
Jefferson, Tony	2	0-2	0-2	-											
Harris, Lamar	1	1-0	1-0	-											
Hunnicutt, Michael	1	1-0	1-0	-											
Paulsen, Jesse	1	1-0	-	1-0											
Way, Tress	1	1-0	1-0	-											
Hurst, Demontre	1	0-1	0-1	-											
Wilson, Julian	1	0-1	0-1	-											



BIG YARDAGE GAMES

			OKLAHOM	A			
			100-Yard Receive	ers			
	Date	Opponent	Player	Rec.	Yds.	Avg.	Long
1.	9/1	at UTEP	Kenny Stills	6	121	20.2	68t
2.	9/8	Florida A&M	Kenny Stills	10	120	12.0	23
			100-Yard Rushe	rs			
	Date	Opponent	Player	Att.	Yds.	Avg.	Long
1.	9/1	at UTEP	Damien Williams	10	103	10.3	65t
2.	9/8	Florida A&M	Damien Williams	10	156	15.6	89t
			300-Yard Passer	'S			

		OPPONEN	T			
		100-Yard Receiv	ers			
Date	Opponent	Player	Rec.	Yds.	Avg.	Long
1. 9/8	Florida A&M	Travis Harvey	4	118	29.5	75t
		100-Yard Rush	ers			
Date	Opponent	Player	Att.	Yds.	Avg.	Long
1. 9/1	at UTEP	Nathan Jeffery	21	177	8.4	71
		300-Yard Passe	ers			
Date	Opponent	Player	Att.	Comp.	Yds.	Long

GOAL-TO-GO SITUATIONS

GAME-BY-GAME						
Opponent at UTEP Florida A&M	Offense None TD - Run TD - Run TD - Pass TD - Run TD - Run TD - Run	Defense None None				
	TD - Run					
	Opponent at UTEP	Opponent Offense at UTEP None Florida A&M TD - Run TD - Pass TD - Run TD - Run TD - Run TD - Run				

<u>Totals</u>	Offense	<u>Defense</u>
Goal-to-Go Situations	6	0
Scores	6	0
Total Points	36	0
Touchdowns	6	0
Field Goals	0	0
Fumbles	0	0
Interceptions	0	0
Missed Field Goals	0	0
ost on Downs	0	0
nd of Half/Game	0	0
Ran Out Clock	0	0



Date

9/8

TURNOVER CHART

OKLAHOMA TAKEAWAYS Opponent Takeaway Qtr. Yd-Line Florida A&M J. Harris - INT 1st FAMU49 Punt

	OKLAHOMA GIVEAWAYS										
Date 9/8 9/8	Opponent Florida A&M Florida A&M	Giveaway Jones - INT Whaley - Fumble	Qtr. 2nd 2nd	Yd-Line FAMU35 OU30	Result Punt FG						

SPECIAL TEAMS												
Date	Opponent	Takeaway	Qtr.	Yd-Line	Result		Date	Opponent	Giveaway	Qtr.	Yd-Line	Result

	TURNOVER SUMMARY									
Date	Opponent	Takeaways	Points Off	Giveaways	Points Off	TO Margin	Points Off Margin			
9/1	at UTEP	0	0	0	0	0	0			
9/8	Florida A&M	1	0	2	3	-1	-3			
9/22	Kansas State									
10/6	at Texas Tech									
10/13	vs. Texas									
10/20	Kansas									
10/27	Notre Dame									
11/3	at Iowa State									
11/10	Baylor									
11/17	at West Virginia									
11/24	Oklahoma State									
12/1	at TCU									
	Totals	1	0	2	3	-1	-3			



Big Plays 21

BIG PLAY SUMMARY

RUSHES (10+ YARDS)

OFFENSE									
	Date	Opponent	Oklahoma Player	Yards					
1.	9/1	at UTEP	Dominique Whaley	18					
2.	9/1	at UTEP	Damien Williams	12					
3.	9/1	at UTEP	Damien Williams	65t					
4.	9/1	at UTEP	Blake Bell	19					
5.	9/8	Florida A&M	Dominique Whaley	13					
6.	9/8	Florida A&M	Damien Williams	15t					
7.	9/8	Florida A&M	Damien Williams	12					
8.	9/8	Florida A&M	Brennan Clay	12					
9.	9/8	Florida A&M	Brennan Clay	18					
10.	9/8	Florida A&M	Damien Williams	89t					
11.	9/8	Florida A&M	Trey Millard	15					
12.	9/8	Florida A&M	Trey Millard	15					
13.	9/8	Florida A&M	Damien Williams	18					
14.	9/8	Florida A&M	Brennan Clay	10t					
15.	9/8	Florida A&M	Dominique Whaley	11					
16.	9/8	Florida A&M	Dominique Whaley	14					
17.	9/8	Florida A&M	Blake Bell	10					
18.	9/8	Florida A&M	Roy Finch	11					
19.	9/8	Florida A&M	Roy Finch	15t					
20.	9/8	Florida A&M	Roy Finch	17					

Date	Opponent	Opponent Player	Yards
9/1	at UTEP	Nathan Jeffery	14
9/1	at UTEP	Nathan Jeffrey	14
9/1	at UTEP	Carson Meger	10
9/1	at UTEP	Nathan Jeffrey	20
9/1	at UTEP	Nathan Jeffrey	71
9/1	at UTEP	Nathan Jeffrey	12
9/8	Florida A&M	James Owens	14
9/8	Florida A&M	Eddie Rocker	16
9/8	Florida A&M	Eddie Rocker	10
9/8	Florida A&M	James Owens	12

PASS PLAYS (20+ YARDS)

	OFFENSE										
	Date	Opponent	Oklahoma Players	Yards							
1.	9/1	at UTEP	Landry Jones to Kenny Stills	68t							
2.	9/8	Florida A&M	Landry Jones to Kenny Stills	23							
3.	9/8	Florida A&M	Landry Jones to Justin Brown	51							
4.	9/8	Florida A&M	Landry Jones to Kenny Stills	22							
5.	9/8	Florida A&M	Landry Jones to Kenny Stills	22							
6.	9/8	Florida A&M	Blake Bell to Sterling Shepard	28							

		DEFENSE		
Date	Opponent	Opponent Players	<u>Yards</u>	
9/8	Florida A&M	Damien Fleming to Travis Harvey	26	
9/8	Florida A&M	Damien Fleming to Travis Harvey	75t	



The Last Time... 22

INDIVIDUAL

Rushed 30 times

OU: 30, Dominique Whaley at Kansas (10/15/11) Opp.: 32, Jordan Todman, Connecticut (1/1/11)

Rushed 40 times

0U: 55, Steve Owens at Oklahoma State (11/29/69)

Opp.: 40, Ricky Williams, Texas (10/11/97)

Rushed 50 times

OU: 55, Steve Owens at Oklahoma State (11/29/69)

Opp.: Under research

Rushed for 100 yards

OU: 156, Damien Williams, Florida A&M (9/8/12) Opp.: 177, Nathan Jeffery at UTEP (9/1/12)

Rushed for 200 yards

OU: 208, DeMarco Murray vs. Utah State (9/4/10) Opp.: 213, Brad Smith, Missouri (10/5/02)

Rushed for 250 yards

OU: 291, De'Mond Parker vs. Texas (10/11/97)

Opp.: Never

Two 100-yard rushers

OU: 122, Chris Brown and 114, Mossis Madu vs. Missouri (12/6/08)

Opp.: 151, Joseph Randle and 119, Jeremy Smith, Oklahoma State (12/3/11)

Three 100-yard rushers

OU: 122, Kenyon Rasheed, 110, Ike Lewis and 107, Dewell Brewster

vs. Pittsburgh (9/15/90) Opp.: Under research

Quarterback rushed for 100 yards

OU: 117, Jason White at Kansas (10/13/01)
Opp.: 103, James Franklin, Missouri (9/24/11)

Had a 70-yard run from scrimmage

OU: 89, Damien Williams, Florida A&M (9/8/12)

Opp.: 71, Nathan Jeffery at UTEP (9/1/12)

Rushed for three touchdowns

OU: 4, Damien Williams, Florida A&M (9/8/12)

Opp.: 3, Ell Roberson, Kansas State (9/29/01)

Rushed for four touchdowns

OU: 4, Damien Williams, Florida A&M (9/8/12)

Opp.: Under research

Rushed for five touchdowns

OU: 5, DeMarco Murray vs. North Texas (9/1/07)

Opp.: Under research

Rushed for six touchdowns

OU: 6, Quentin Griffin vs. Texas (10/7/00)

Opp.: Under research

Passed for 300 yards

OU: 447, Landry Jones at Baylor (11/19/11)

Opp.: 479, Robert Griffin III, Baylor (11/19/11)

Passed for 400 yards

OU: 447, Landry Jones at Baylor (11/19/11)

Opp.: 479, Robert Griffin III, Baylor (11/19/11)

Passed for 500 yards

OU: 505, Landry Jones at Kansas State (10/29/11)

Opp.: Under research

Attempted 40 passes

OU: 50, Landry Jones at Oklahoma State (12/3/11) Opp.: 44, James Vandenberg, Iowa (12/30/11)

Attempted 50 passes

OU: 50, Landry Jones at Oklahoma State (12/3/11) Opp.: 64, Ryan Tannehill, Texas A&M (11/5/11)

Attempted 60 passes

OU: 62, Landry Jones at Oklahoma State (11/27/10) Opp.: 64, Ryan Tannehill, Texas A&M (11/5/11)

Threw three touchdown passes

OU: 5, Landry Jones at Kansas State (10/29/11)

Opp.: 4, Robert Griffin III, Baylor (11/19/11)

Threw four touchdown passes

OU: 5, Landry Jones at Kansas State (10/29/11)

Opp.: 4, Robert Griffin III, Baylor (11/19/11)

Threw five touchdown passes

OU: 5, Landry Jones at Kansas State (10/29/11)

Opp.: 5, Matt Leinart, USC (1/4/05)

Threw six touchdown passes

OU: 6, Landry Jones vs. Tulsa (9/19/09)

Opp.: Under research

Non-quarterback touchdown pass

OU: 17, Mark Bradley to Mark Clayton vs. Oklahoma State (11/1/03)

Opp.: 5, Rex Burkhead to Kyler Reed, Nebraska (12/4/10)

Caught 10 passes

OU: 10, Kenny Stills, Florida A&M (9/8/12)

Opp.: 10, Justin Blackmon, Oklahoma State (12/3/11)

Had 100 yards receiving

OU: 120, Kenny Stills, Florida A&M (9/8/12)

Opp.: 118, Travis Harvey, Florida A&M (9/8/12)

Had 150 yards receiving

OU: 171, Ryan Broyles at Kansas State (10/29/11)

Opp.: 208, Kendall Wright, Baylor (11/19/2011)

Had 200 yards receiving

OU: 217, Ryan Broyles at Kansas (10/15/11)

Opp.: 208, Kendall Wright, Baylor (11/19/11)

Had a 70-yard pass completion

OU: 76, Landry Jones to James Hanna vs. Oklahoma State (11/27/10)

Opp.: 75, Damien Fleming to Travis Harvey, Florida A&M (9/8/12)

Caught two touchdown passes

OU: 2, Jaz Reynolds at Kansas State (10/29/11)

Opp.: 3, Alex Torres, Texas Tech (10/22/11)

Caught three touchdown passes

OU: 3, Ryan Broyles vs. Missouri (9/24/11)

Opp.: 3, Alex Torres, Texas Tech (10/22/11)

Caught four touchdown passes

OU: 4, Jermaine Gresham vs. Texas A&M (11/3/07)

Opp.: Under research

Two 100-yard receivers

OU: 171, Ryan Broyles and 101, Kenny Stills at Kansas State (10/29/11)

Opp.: 176, Ernie Pierce and 145, Brandon Banks, Kansas State (10/25/08)

100-yard rusher and 100-yard receiver

OU: 156 (rush), Damien Williams and 120 (rec.), Kenny Stills, Florida A&M (9/8/12)

Opp.: 133 (rush), Henry Josey, 103 (rush), James Franklin and 119 (rec.), T.J. Moe, Missouri (9/24/11)

Returned a punt for a touchdown

OU: 87, Ryan Broyles vs. Oklahoma State (11/28/09)

Opp.: 80, Jeremy Bloom, Colorado (12/7/02)

Returned a kickoff for a touchdown

OU: 91, DeMarco Murray vs. Baylor (11/10/07)

Opp.: 100, Fozzy Whittaker, Texas (10/8/11)

Returned an interception for a touchdown

OU: 55, Demontre Hurst vs. Texas (10/8/11)

Opp.: 46, Dwayne Gratz, Conneticut (1/1/11)

Returned a fumble for a touchdown

OU: 56, Jamell Fleming and 19, David King vs. Texas (10/8/11)

Opp.: 5, Richetti Jones, Oklahoma State (12/3/11)

Returned a blocked field goal for a touchdown

OU: 48, Darryl Bright vs. Texas Tech (11/21/98)

Opp.: Under research

Returned a blocked punt for a touchdown

OU: 0, Will Peoples vs. Texas Tech (11/23/02) Opp.: 24, Nathan Jeffery at UTEP (9/1/12)

Had 10 tackles

OU: 10, Tony Jefferson at UTEP (9/1/12)

Opp.: 13, Jonathan Pillow, Florida A&M (9/8/12)

Had 15 tackles

OU: 17, Quinton Carter vs. Texas Tech (11/13/10) Opp.: 16, Sam Holl, Baylor (11/19/11)

Had 20 tackles

OU: 22, Rocky Calmus at Colorado (10/30/99)

Opp.: Under research

Blocked a punt

OU: Corey Nelson vs. Texas A&M (11/6/10) Opp.: Richard Spencer at UTEP (9/1/12)

Blocked a field goal

OU: Brodney Pool vs. Oregon (9/18/04) Opp.: Horace Miller at UTEP (9/1/12)

Blocked an extra point attempt

OU: Adrian Taylor vs. Kansas State (10/31/09) Opp.: Team, Texas A&M (11/14/09)

Recorded a safety

OU: Team vs. Baylor (11/20/10) (Forced fumble thru back of end zone) Opp.: Team, Texas A&M (11/6/10) (Bad snap thru end zone)

Kicked three field goals

OU: 4, Michael Hunnicutt vs. Iowa State (11/26/11) Opp.: 3, Quinn Sharp, Oklahoma State (12/3/11)

Had 50-yard field goal

OU: 53, Michael Hunnicutt at Kansas State (10/29/11) Opp.: 54, Anthony Cantele, Kansas State (10/29/11)

Had a 70-yard punt

OU: 85, Tress Way vs. Utah State (9/4/10) Opp.: 73, Mike Brandtner, Iowa State (10/14/06)

Converted a two-point PAT

OU: Paul Thompson to Juaquin Iglesias vs. Boise State (1/1/07) Opp.: Ryan Tannehill to Malcome Kennedy, Texas A&M (11/5/11)

TEAM

Scored 40 points

OU: 69-13, Florida A&M (9/8/12) Opp.: 44-10, Oklahoma State (12/3/11)

Scored 50 points

OU: 69-13, Florida A&M (9/8/12) Opp.: 55-19, USC (1/4/05)

Scored 60 points

OU: 69-13, Florida A&M (9/8/12) Opp.: 69-7, Nebraska (11/1/97)

Scored 70 points

OU: 79 vs. North Texas (9/1/07) Opp.: 73-21, Nebraska (11/2/96)

Posted a shutout

OU: 52-0 vs. Iowa State (10/16/10) Opp.: 29-0, at Texas A&M (11/7/98)

Rushed for 200 yards

OU: 349, Florida A&M (9/8/12) Opp.: 207 at UTEP (9/1/12)

Rushed for 300 yards

OU: 349, Florida A&M (9/8/12) Opp.: 351, Air Force (9/18/10)

Rushed for 400 yards

OU: 411 vs. Louisville (9/27/97) Opp.: 409, Nebraska (11/1/97)

Rushed for 500 yards

OU: Under research Opp.: Under research

Rushed for 600 yards

OU: 768 vs. Kansas State (10/15/88)

Opp.: Under research

Rushed for 700 yards

OU: 768 vs. Kansas State (10/15/88)

Opp.: Under research

Rushed for less than 100 yards

OU: 76 vs. Iowa (12/30/11) Opp.: 61, Florida A&M (9/8/12)

Rushed for five touchdowns

OU: 8, Florida A&M (9/8/12) Opp.: 5, Texas A&M (11/15/97)

Rushed for six touchdowns

OU: 8, Florida A&M (9/8/12) Opp.: 8, Nebraska (11/1/97)

Rushed for seven touchdowns

OU: 8, Florida A&M (9/8/12) Opp.: 8, Nebraska (11/1/97)

Rushed for eight touchdowns

OU: 8, Florida A&M (9/8/12) Opp.: 8, Nebraska (11/1/97)

Passed for 300 yards

OU: 313, Florida A&M (9/8/12) Opp.: 485, Baylor (11/19/11)

Passed for 400 yards

OU: 447 at Baylor (11/19/11) Opp.: 485, Baylor (11/19/11)

Passed for 500 yards

OU: 520 at Kansas State (10/29/11)

Opp.: Under research

Passed for less than 100 yards

OU: 77 at Oklahoma State (11/25/06)

Opp.: 48 at UTEP (9/1/12) Passed for five touchdowns

OU: 5 at Kansas State (10/29/11) Opp.: 5, USC, (1/4/05)

Passed for six touchdowns

OU: 6 vs. Miami (9/8/07)

Opp.: Under research

Gained 500 yards total offense

OU: 662, Florida A&M (9/8/12) Opp.: 616, Baylor (11/19/11)

Gained 600 yards total offense

OU: 662, Florida A&M (9/8/12) Opp.: 616, Baylor (11/19/11)

Gained 700 yards total offense

OU: 829 vs. Kansas State (10/15/88)

Opp.: Under research

Gained 800 yards total offense

OU: 829 vs. Kansas State (10/15/88) Opp.: Under research

Held under 100 total yards

OU: Under research

Opp.: 44, Idaho State (9/12/09)

Held under 200 total yards

OU: 183 vs. Iowa State (10/16/10) Opp.: 171, Texas (10/8/05)

Gained 30 first downs

OU: 33, Florida A&M (9/8/12) Opp.: 32, Texas Tech (11/21/09)



9.1.12 • Sun Bowl (51,500) • El Paso, Texas



EL PASO, Texas (AP) -- Riding its defense all night and scoring a pair of touchdowns in the fourth quarter, No. 4 Oklahoma survived a scare by slogging out a 24-7 win over Texas-El Paso on Saturday night.

Oklahoma labored from the start of its opener, unable to generate much of a running game or get anything going downfield.

Tied at halftime and up just 10-7 after three quarters, the Sooners finally created a gap from the gritty Miners by stuffing UTEP on a fake punt to set up an 18-yard touchdown pass to Brannon Green midway through the fourth quarter.

They finally sealed it in the closing minutes, when Damien Williams burst through the right side and ran to the left pylon for a 65-yard touchdown run.

Jones threw for 222 yards and a pair of touchdowns on 21 of 36 passing while Williams had 103 yards on 10 carries, giving the Sooners a respectable 204 yards on the ground with his big run late.

Nathan Jeffery ran for 177 yards and returned a blocked punt 24 yards for a touchdown for UTEP, which also blocked a field goal to remain tied with Oklahoma at the half.

Score by Quarters	1	2	3	4		Score	
Oklahoma	7	0	3	14	-	24	Record: (1-0)
UTEP	7	0	0	0	-	7	Record: (0-1)

Scoring Summary

- 1st 09:00 UTEP Jeffery, Nathan 24 yd blocked punt return (Warren, Dakota kick)
 - 05:06 OU Stills, Kenny 68 yd pass from Jones, Landry (Hunnicutt, Mike kick), 3-67 0:54
- 10:05 OU Hunnicutt, Mike 38 yd field goal, 13-54 4:55
- 10:32 OU Green, Brannon 18 yd pass from Jones, Landry (Hunnicutt, Mike kick), 7-41 3:01 4th 02:55 OU - Williams, Damien 65 yd run (Hunnicutt, Mike kick), 2-69 0:59

	UTEP	OU
FIRST DOWNS	19	12
RUSHES-YARDS (NET)	37-205	36-207
PASSING YDS (NET)	222	48
Passes Att-Comp-Int	36-21-0	26-7-0
TOTAL OFFENSE PLAYS-YARDS	73-427	62-255
Fumble Returns-Yards	0-0	0-0
Punt Returns-Yards	3-30	5-66
Kickoff Returns-Yards	0-0	4-66
Interception Returns-Yards	0-0	0-0
Punts (Number-Avg)	8-40.6	8-45.9
Fumbles-Lost	3-0	2-0
Penalties-Yards	7-55	6-28
Possession Time	31:37	28:23
Third-Down Conversions	5 of 16	3 of 16
Fourth-Down Conversions	1 of 1	0 of 2
Red-Zone Scores-Chances	1-1	0-1
Sacks By: Number-Yards	2-5	3-19

RUSHING: Oklahoma-Williams, Damie 10-103; Whaley, Dom 11-54; Clay, Brennan 6-26; Shannon, Frank 1-19; Stills, Kenny 1-9; Bell, Blake 3-7; Millard, Trey 2-6; Jones, Landry 3-minus 19. UTEP-JEFFERY, Nathan 21-177; WILLIAMS, Xay 5-16; MEGER, Carson 1-10; DOWELL, L. 3-7; GOLDEN, Autrey 1-3; BELL, Josh 1-3; LESLIE, Jordan 1-minus 4; LAMAISON, Nick 3-minus 5.

PASSING: Oklahoma-Jones, Landry 21-36-0-222. UTEP-LAMAISON, Nick 6-23-0-39; MEGER, Carson 1-3-

RECEIVING: Oklahoma-Stills, Kenny 6-121; Brown, Justin 4-32; Metoyer, Trey 4-21; Whaley, Dom 3-1; Millard, Trey 2-19; Green, Brannon 1-18; Clay, Brennan 1-10. UTEP-PERRY, Kevin 1-13; TOMLINSON, Eric 1-11; TRAIL, Malcolm 1-9; WENRICK, Craig 1-7; LESLIE, Jordan 1-6; HAMILTON, Ian 1-4; JEFFERY, Nathan 1-minus 2.

INTERCEPTIONS: Oklahoma-None. UTEP-None.

FUMBLES: Oklahoma-Brown, Justin 1-0; Metoyer, Trey 1-0; Whaley, Dom 1-0. UTEP-WILLIAMS, Xay 1-0; EDWARDS, M. 1-0.

SACKS (UA-A): Oklahoma-Ndulue, Chuka 0-1; King, David 1-0; Favors, Rashod 1-0. UTEP-LITTLE, DeAndre 1-0; REED, Germard 1-0; ROBERTSON, Roy 1-0.

TACKLES (UA-A): Oklahoma-Jefferson, Tony 8-2; Harris, Javon 5-3; Ndulue, Chuka 6-1; Wort, Tom 4-3; Colvin, Aaron 4-2; Washington, R.J. 3-3; Favors, Rashod 3-1; Nelson, Corey 2-2; King, David 1-3; Hurst, Demontre 2-1; Lynn, Gabe 2-1; Bird, Jaydan 2-1; McFarland, Jama 1-2; Millard, Trey 1-1; Wilson, Julian 1-1; Harris,Lamar 1-0; Way,Tress 1-0; Hunnicutt,Mike 1-0; Everett, Kass 1-0; Ibiloye,Joseph 0-1. UTEP-FELY, Josh 4-8; GRAYSON, D. 4-5; ALEXIUS, Aubrey 4-3; BAGLEY, Marcus 3-4; ROPATI, A.J. 4-2; SHARP, Gage 5-0; THOMAS, Drew 4-1; SPENCER, R. 4-1; REED, Germard 4-1; LITTLE, DeAndre 3-1; PUENTE, Anthony 2-2; WOODARD, Darren 3-0; MORGAN, Derrick 3-0; DAVIDSON, James 2-1; MARK, Terr'l 1-2; WATKINS, Greg 2-0; ROBERTSON, Roy 1-1; MUNOZ, Ruben 0-2; CORDOVA, Justin 0-2; MILLER, Wesley 1-0; HUHN, Shane 1-0; JAMES, Adrian 1-0; JEFFERY, Nathan 1-0; CAMPBELL, Ian 0-1; MILLER, Horace 0-1.

9.8.12 • Gaylord Family - Oklahoma Mem. Stadium (84,852) • Norman, Okla.



NORMAN, Okla. (AP) -- Running back Damien Williams ran for 156 yards and four touchdowns in a recordsetting Owen Field debut, Kenny Stills added 120 yards receiving and a score, and No. 5 Oklahoma beat Florida A&M 69-13 on Saturday night.

Williams' rushing total was the most for a player in his first game at the Sooners' home field, and he became only the fourth player at the school to eclipse 100 yards rushing in each of his first two games.

Williams surpassed the record set just last year by Dominique Whaley in his Owen Field debut, running for 136 yards in last season's opener against Tulsa.

He had the clinching 65-yard touchdown run in the fourth guarter of last week at UTEP, and oneupped that by dashing 89 yards untouched for a score in the third quarter. That tied for the seventhlongest run in Oklahoma history.

Score by Quarters	1	2	3	4		Score	
Florida A&M	0	10	3	0	-	13	Record: (0-2)
Oklahoma	14	21	21	13	-	7	Record: (2-0)

Scoring Summary

- 1st 07:05 OU Williams, Damien 3 yd run (Hunnicutt, Mike kick), 5-67 1:18
 - 05:17 OU Williams, Damien 4 yd run (Hunnicutt, Mike kick), 1-4 0:05
- 2nd 10:52 FAMU VARNADORE, Chase 41 yd field goal, 4-6 1:30
 - 09:20 OU Williams, Damien 15 yd run (Hunnicutt, Mike kick), 7-75 1:32
 - 05:59 OU Stills, Kenny 16 yd pass from Jones, Landry (Hunnicutt, Mike kick), 3-8 1:15
 - 04:26 FAMU HÁRVEÝ, Travís 75 yd pass from FLEMING, Damien (VARNADORE, Chase kick), 3-78 1:28
 - 00:36 OU Metoyer, Trey 18 yd pass from Jones, Landry (Hunnicutt, Mike kick), 11-87 3:43
- 12:11 OU Clay, Brennan 3 yd run (Hunnicutt, Mike kick), 8-67 2:43
 - 10:34 OU Williams, Damien 89 yd run (Hunnicutt, Mike kick), 1-89 0:11
 - 06:49 OU Clay, Brennan 10 yd run (Hunnicutt, Mike kick), 6-74 2:36
 - 02:10 FAMU VARNADORE, Chase 46 yd field goal, 8-51 4:34
- 13:52 OU Whaley, Dom 4 yd run (Hunnicutt, Mike kick failed), 8-54 3:10 05:59 OU - Finch, Roy 15 yd run (Hunnicutt, Mike kick), 8-71 4:40

	FAMU	OU
FIRST DOWNS	9	33
RUSHES-YARDS (NET)	28-61	41-349
PASSING YDS (NET)	174	313
Passes Att-Comp-Int	28-17-1	33-23-1
TOTAL OFFENSE PLAYS-YARDS	56-235	74-662
Fumble Returns-Yards	0-0	0-0
Punt Returns-Yards	14	3-102
Kickoff Returns-Yards	7-132	3-87
Interception Returns-Yards	11	1-1
Punts (Number-Avg)	10-36.0	2-38.5
Fumbles-Lost	0-0	1-1
Penalties-Yards	6-50	8-80
Possession Time	31:23	28:37
Third-Down Conversions	3 of 16	7 of 10
Fourth-Down Conversions	0 of 0	0 of 0
Red-Zone Scores-Chances	0-0	9-9
Sacks By: Number-Yards	3-24	5-22

RUSHING: FLORIDA A&M-OWENS, James 6-35; ROCKER, Eddie 8-34; STANLEY, JORDON 4-7; WILLIAMS, Lee 2-2; TEAM 1-minus 2; BASS, Tyler 2-minus 2; FLEMING, Damien 5-minus 13. OKLAHOMA-Williams, Damie 10-156; Whaley, Dom 10-63; Clay, Brennan 8-62; Finch, Roy 5-50; Millard, Trey 2-30; Bell, Blake 5-minus 2; Jones, Landry 1-minus 10.

PASSING: FLORIDA A&M-FLEMING, Damien 11-21-1-133; BASS, Tyler 6-7-0-41. OKLAHOMA-Jones, Landry 19-28-1-252; Bell, Blake 4-5-0-61.

RECEIVING: FLORIDA A&M-FELIX, Admasen 5-19; HARVEY, Travis 4-118; ETHERIDGE, Micha 2-19; OWENS, James 2-8; WILLIAMS, Anthon 2-4; ROCKER, Eddie 1-7; MORRIS, Michael 1-minus 1. OKLAHOMA-Stills, Kenny 10-120; Shepard, S. 3-48; Metoyer, Trey 3-30; Brown, Justin 2-55; Green, Brannon 1-18; Whaley, Dom 1-13; Musil, Marshall 1-12; Clay, Brennan 1-11; Bester, L. 1-6.

INTERCEPTIONS: FLORIDA A&M-ROBERTS, Devan 1-minus 1. OKLAHOMA-Harris, Javon 1-1.

FUMBLES: FLORIDA A&M-None. OKLAHOMA-Whaley, Dom 1-1.

SACKS (UA-A): FLORIDA A&M-MAYES, Frances 1-0; SCOTT, Padric 1-0; JACKSON, Bobby 1-0, OKLAHOMA-McFarland, Jama 2-0; Ndulue, Chuka 1-0; Franklin, Aaron 1-0; Anderson, M. 1-0.

TACKLES (UA-A): FLORIDA A&M-PILLOW, Jonathan 10-3; DENMARK, Brandon 1-5. OKLAHOMA-Franklin, Aaron 5-1; Wort, Tom 3-2; Harris, Javon 3-1; Hurst, Demontre 3-0; Anderson, M. 3-0; Phillips, J. 3-0; Paulsen ,Jesse 3-0; Nelson,Corey 2-1; McFarland, Jama 2-1; Bird, Jaydan 2-1; Shannon, Frank 1-2; Washington, R.J. 0-3; Colvin, Aaron 1-1; Millard, Trey 1-1; Harris, Lamar 1-1; Ndulue, Chuka 1-1; Simon, Gary 1-0; King, David 1-0; Stills, Kenny 1-0; Lynn, Gabe 1-0; Favors, Rashod 0-1; Jefferson, Tony 0-1; Wilson, Julian 0-1; Onuoha, Mike 0-1.

Media Information 25

BIG 12 TELECONFERENCE

This call is available to media only each Monday. To receive the media dial-in number, please email Joni Lehmann at joni@big12sports.com. Here is the order of participants ...

9:50 a.m. — Mack Brown, Texas 10:00 a.m. — Charlie Weis, Kansas

10:10 a.m. - Bob Stoops, Oklahoma

10:20 a.m. – Mike Gundy, Oklahoma State

10:30 a.m. – Bill Snyder, Kansas State

10:40 a.m. – Dana Holgorsen, West Virginia

10:50 a.m. — Tommy Tuberville, Texas Tech

11:00 a.m. - Art Briles, Baylor

11:10 a.m. – Paul Rhoads, Iowa State

11:20 a.m. – Gary Patterson, TCU

The call will be available live and archived on www. Big12Sports.com. A replay will also be provided for 48 hours, beginning at 4 p.m. CT on Mondays at 866-243-0021.



BIG 12 MEDIA PRESEASON POLL

1. Oklahoma (32)	396
2. West Virginia (7)	339
3. Texas	291
4. Oklahoma State	267
5. TCU (1)	260
6. Kansas State (1)	257
7. Baylor	162
8. Iowa State	121
9. Texas Tech	116
10. Kansas	46

BIG 12 NEWS AND NOTES

- The recently-announced 13-year joint television agreement with FOX and ESPN makes the Big 12 Conference one of two leagues with over-the-air and cable broadcast programming over two national outlets.
- Nine Big 12 teams are either ranked or receiving votes in both national polls. Squads in the Associated Press and/or *USA Today* Top 25 polls include Oklahoma (6/5), West Virginia (8/7), Texas (12/10), Kansas State (15/13), TCU (17/16) and Oklahoma State (NR, 25).
- Big 12 teams continue their torrid start in nonconference play with a 22-2 mark to lead the nation with a .917 non-conference win percentage. The two non-league losses are the fewest of all FBS conferences.

COVERING THE SOONERS

CREDENTIALS

Requests for credentials are accepted online. To receive the link to the web site, e-mail Karl Anderson at karl.anderson@ou.edu. Requests must be submitted by a sports director/editor at least eight days prior to the contest. Media must show government issued photo identification upon entering the stadium. If the name on the credential and the photo ID do not match, the credential is void.

FOR MEDIA ONLY

The University of Oklahoma Communicatoins office has opened a media-only website to assist in covering Sooner sports. The site is valuable for reporters, but also to desk personnel needing stock photographs or similar support. For information on accessing the site, contact Karl Anderson.

The communications office extends a special thank you to **Mike Brooks**. The Blanchard, Okla., resident possesses what is likely the most comprehensive statistical database on OU football. His assistance and tireless research on game day and numerous other research projects is greatly appreciated.

PRACTICE

All practice sessions are closed to media and public unless otherwise posted.

On days when post-practice interviews are conducted, media should gather outside the practice site 10-15 minutes before the workout is complete. Members of the athletics communications staff will escort media into the practice facility at the appropriate time.

ON THE INTERNET - SOONERSPORTS.COM

- Live audio of Bob Stoops' Monday media conference (Live air at 12:05 p.m.).
- Live/archived audio of Sooner Sports Talk with Bob Stoops (Tuesday nights starting at 7 p.m. CT).
- Live/archived audio of Coaches' Corner radio show (Thursday nights, starting at 7 p.m. CT).
- Live in-game stats, blog and audio from the Sooner Radio Network.
- Live/archived video of Bob Stoops' postgame press conference.
- Archived full-game video and Bob Stoops' review TV show (Taped on Sunday each week).
- Roster, schedules, media guides, game notes, depth chart and more at Sooner Gameday Central.

DAILY MEDIA AVAILABILITY (SUBJECT TO CHANGE)

Monday - Bob Stoops participates on the Big 12's weekly teleconference at 10:10 a.m. A weekly media luncheon will begin at 11:30 a.m. at the east-side stadium club on the third floor. Select players will be available at media tables at approximately 11:15 a.m. Coach Stoops' comments at the podium will begin at 12:05 p.m. QB Landry Jones will follow Coach Stoops at the podium. Defensive coaches and players are available following practice at approximately 5:40 p.m. Please wait at the SW corner of the stadium to be escorted to the Adrian Peterson Team Meeting Room for interviews.**

Tuesday - Offensive players and coaches will be available for post-practice interviews at approximately 5:40 p.m. Please wait at the SW corner of the stadium to be escorted to the Adrian Peterson Team Meeting Room for interviews.**

Wednesday - Head coach Bob Stoops will be available for a five-minute, off-camera media briefing immediately following practice at approximately 5:40 p.m. Media wishing to utilize this opportunity should advise Pete Moris on Wednesdays if they have a need to participate.

Thursday, Friday - No availability

Saturday - Postgame availability only. Members of the OU Athletics Communications staff will escort media representatives to the appropriate postgame interview areas with five minutes remaining in the game. The Oklahoma locker room, home or away, is closed to the media at all times. Coach Stoops and several Sooner players will be brought to a designated interview area; for home games that area is the Adrian Peterson Team Meeting Room.

^{*}Coaches and players available at the luncheon will be unavailable the remainder of the week.

^{**}Some players may have evening classes and will not available. Coach Stoops' radio show is Tuesday evenings and he may not be available after practice that evening.

2012 Oklahoma Football Oklahoma Overall Team Statistics (as of Sep 09, 2012) All games

Team Statistics	OU	OPP
SCORING	93	20
Points Per Game	46.5	10.0
FIRST DOWNS	52	21
Rushing	26	10
Passing	24	8
Penalty	2	3
RUSHING YARDAGE	554	268
Yards gained rushing	599	308
Yards lost rushing	45	40
Rushing Attempts	78	64
Average Per Rush	7.1	4.2
Average Per Game	277.0	134.0
TDs Rushing	9	0
PASSING YARDAGE	535	222
Comp-Att-Int	44-69-1	24-54-1
Average Per Pass	7.8	4.1
Average Per Catch	12.2	9.2
Average Per Game	267.5	111.0
TDs Passing	4	1
TOTAL OFFENSE	1089	490
Total Plays	147	118
Average Per Play	7.4	4.2
Average Per Game	544.5	245.0
KICK RETURNS: #-Yards	3-87	11-198
PUNT RETURNS: #-Yards	6-132	6-62
INT RETURNS: #-Yards	1-1	11
KICK RETURN AVERAGE	29.0	18.0
PUNT RETURN AVERAGE	22.0	10.3
INT RETURN AVERAGE	1.0	-1.0
FUMBLES-LOST	4-1	2-0
PENALTIES-Yards	15-135	12-78
Average Per Game	67.5	39.0
PUNTS-Yards	10-402	18-727
Average Per Punt	40.2	40.4
Net punt average	32.0	31.9
TIME OF POSSESSION/Game	30:07	29:53
3RD-DOWN Conversions	12/26	6/32
3rd-Down Pct	46%	19%
4TH-DOWN Conversions	1/1	0/2
4th-Down Pct	100%	0%
SACKS BY-Yards	7-27	6-43
MISC YARDS	0	24
TOUCHDOWNS SCORED	13	2
FIELD GOALS-ATTEMPTS	1-2	2-5
ON-SIDE KICKS	0-0	0-0
RED-ZONE SCORES	(10-10) 100%	(0-1) 0%
RED-ZONE TOUCHDOWNS	(10-10) 100%	(0-1) 0%
PAT-ATTEMPTS	(12-13) 92%	(2-2) 100%
ATTENDANCE	84852	40137
Games/Avg Per Game	1/84852	1/40137
Neutral Site Games		0/0

Score by Quarters	1st	2nd	3rd	4th	ОТ	Total
Oklahoma	21	21	24	27	0	93
Opponents	7	10	3	0	0	20

2012 Oklahoma Football Oklahoma Overall Individual Statistics (as of Sep 09, 2012) All games

Rushing	gp	att	gain	loss	net	avg	td	lg	avç	ı/g
Williams, Damie	2	20	260	1	259	12.9	5	89	129	0.5
Whaley,Dom	2	21	117	0	117	5.6	1	18	58	3.5
Clay,Brennan	2	14	88	0	88	6.3	2	18	44	.0
Finch,Roy	2	5	50	0	50	10.0	1	17	25	5.0
Millard,Trey	2	4	36	0	36	9.0	0	15	18	3.0
Shannon, Frank	2	1	19	0	19	19.0	0	19	9	9.5
Stills,Kenny	2	1	9	0	9	9.0	0	9	4	.5
Bell,Blake	2	8	20	15	5	0.6	0	10	2	2.5
Jones,Landry	2	4	0	29	-29	-7.2		0	-14	<u>.5</u>
Total	2	78	599	45	554	7.1		89	277	
Opponents	2	64	308	40	268	4.2	0	71	134	.0
Passing	gp			p-att-in		ct	yds	td	lg	avg/g
Jones,Landry	2	142.21		0-64-1	62		474	4	68	237.0
Bell,Blake	2	182.48		4-5-0	80		61	0	28	30.5
Total	2	145.13		4-69-1	63	8.8	535	4	68	267.5
Opponents	2	81.39	2	4-54-1	44	.4	222	1	75	111.0
Receiving	gp	no.	yds	avg	td	lg				
Stills,Kenny	2	16	241	15.1	2	68				
Metoyer, Trey	2	7	51	7.3	1	18				
Brown, Justin	2	6	87	14.5	0	46				
Whaley,Dom	2	4	14	3.5	0	13		.0		
Shepard, S.	2	3	48	16.0	0	28				
Green, Brannon	2	2	36	18.0	1	18				
Clay,Brennan	2	2	21	10.5	0	11	10			
Millard,Trey	2	2	19	9.5	0	10		.5		
Musil,Marshall	2	1	12	12.0	0	12		.0		
Bester, L.	2	1	6	6.0	0	6	3	.0		

535 12.2

2 24 222 9.2 1 75 111.0

4 68 267.5

Total

Opponents

Punt Returns	no.	yds	avg	td	lg
Brown, Justin	6	132	22.0	0	62
Total	6	132	22.0	0	62
Opponents	6	62	10.3	1	26
Interceptions	no.	yds	avg	td	lg
Harris, Javon	1	1	1.0	0	1
Total	1	1	1.0	0	1
Opponents	1	-1	-1.0	0	0
Kick Returns	no.	yds	avg	td	lg
Finch,Roy	3	87	29.0	0	39
Total	3	87	29.0	0	39
Opponents	11	198	18.0	0	24
Fumble Returns	no.	yds	avg	td	lg
Total	0	0	0.0	0	0
Opponents	0	0	0.0	0	0
• •					

2012 Oklahoma Football Oklahoma Overall Individual Statistics (as of Sep 09, 2012) All games

				PAT					
Scoring	td	fg	kick	rush	rcv	pass	dxp	saf	pts
Williams, Damie	5	-	-	-	-	-	-	-	30
Hunnicutt,Mike	-	1-2	12-13	-	-	-	-	-	15
Stills,Kenny	2	-	-	-	-	-	-	-	12
Clay,Brennan	2	-	-	-	-	-	-	-	12
Whaley,Dom	1	-	-	-	-	-	-	-	6
Finch, Roy	1	-	-	-	-	-	-	-	6
Green, Brannon	1	-	-	-	-	-	-	-	6
Metoyer, Trey	1	-	-	-	-	-	-	-	6
Total	13	1-2	12-13	-	-	-	-	-	93
Opponents	2	2-5	2-2	-	-	-	-	-	20

Total Offense	g	plays	rush	pass	total	avg/g
Jones, Landry	2	68	-29	474	445	222.5
Williams, Damie	2	20	259	0	259	129.5
Whaley,Dom	2	21	117	0	117	58.5
Clay, Brennan	2	14	88	0	88	44.0
Bell, Blake	2	13	5	61	66	33.0
Finch,Roy	2	5	50	0	50	25.0
Millard, Trey	2	4	36	0	36	18.0
Shannon, Frank	2	1	19	0	19	9.5
Stills,Kenny	2	1	9	0	9	4.5
Total	2	147	554	535	1089	544.5
Opponents	2	118	268	222	490	245.0

Field Goals	fg	pct. 01-19	20-29	30-39	40-49	50-99	Ig	bik
Hunnicutt,Mike	1-2	50.0 0-0	0-0	1-1	0-1	0-0	38	1
FG Sequence	Oklaho	ma		Oppo	nents			

 FG Sequence
 Oklahoma
 Opponents

 UTEP
 44,(38)
 45,31,41

 FLORIDA A&M
 (41),(46)

Numbers in (parentheses) indicate field goal was made.

Punting	no.	yds	avg	lg	tb	fc	i20 !	50+	blk
Way,Tress	9	402	44.7	54	1	2	6	3	1
team	1	0	0.0	0	0	0	0	0	(
Total	10	402	40.2	54	1	2	6	3	1
Opponents	18	727	40.4	67	1	5	1	3	(

Kickoffs	no.	yds	avg	tb	ob	retn	net	ydln
O'Hara,Patrick	16	1022	63.9	5	0			
Total	16	1022	63.9	5	0	18.0	45.2	19
Opponents	6	375	62.5	3	0	29.0	38.0	27

2012 Oklahoma Football Oklahoma Overall Individual Statistics (as of Sep 09, 2012) All games

All Purpose	g	rush	rcv	pr	kr	ir	total	avg/g
Williams, Damie	2	259	0	0	0	0	259	129.5
Stills,Kenny	2	9	241	0	0	0	250	125.0
Brown, Justin	2	0	87	132	0	0	219	109.5
Finch,Roy	2	50	0	0	87	0	137	68.5
Whaley,Dom	2	117	14	0	0	0	131	65.5
Clay,Brennan	2	88	21	0	0	0	109	54.5
Millard,Trey	2	36	19	0	0	0	55	27.5
Metoyer, Trey	2	0	51	0	0	0	51	25.5
Shepard, S.	2	0	48	0	0	0	48	24.0
Green, Brannon	2	0	36	0	0	0	36	18.0
Shannon, Frank	2	19	0	0	0	0	19	9.5
Musil, Marshall	2	0	12	0	0	0	12	6.0
Bester, L.	2	0	6	0	0	0	6	3.0
Bell,Blake	2	5	0	0	0	0	5	2.5
Harris, Javon	2	0	0	0	0	1	1	0.5
Jones,Landry	2	-29	0	0	0	0	-29	-14.5
Total	2	554	535	132	87	1	1309	654.5
Opponents	2	268	222	62	198	-1	749	374.5

2012 Oklahoma Football Oklahoma Overall Defensive Statistics (as of Sep 09, 2012) All games

				Та	ckles		Sacks	Pass	defens	e ˌ	Fumbles		blkd	
#	Defensive Leaders	gp	ua	а	tot	tfl/yds	no-yds	int-yds	brup	qbh	rcv-yds	ff	kick	saf
21	Wort,Tom	2	7	5	12	1.5-6			1					
30	Harris, Javon	2	8	4	12	1.0-4		1-1						
1	Jefferson, Tony	2	8	3	11				1					
98	Ndulue,Chuka	2	7	2	9	1.0-1	1.5-1			2				
11	Washington, R.J.	2	3	6	9	0.5-0				1				
14	Colvin, Aaron	2	5	3	8				4					
7	Nelson, Corey	2	4	3	7				1	1				
25	Franklin, Aaron	2	5	1	6	1.0-8	1.0-8							
6	Hurst, Demontre	2	5	1	6				2					
44	Bird, Jaydan	2	4	2	6									
97	McFarland, Jama	2	3	3	6	2.0-9	2.0-9			1				
90	King, David	2	2	3	5		1.0-0			2				
1F	Favors, Rashod	2	3	2	5	1.0-5	1.0-5			1				
33	Millard, Trey	2	2	2	4									
9	Lynn,Gabe	2	3	1	4	2.0-3								
80	Phillips, J.	2	3		3									
1H	Harris,Lamar	2	2	1	3									
77	Anderson, M.	2	3		3	1.0-4	1.0-4							
2	Wilson, Julian	2	1	2	3									
20	Shannon, Frank	2	1	2	3									
42	Paulsen, Jesse	2	3		3									
4	Stills,Kenny	2	1		1									
27	Simon, Gary	1	1		1									
5	Ibiloye,Joseph	2		1	1									
23	Everett, Kass	2	1		1							1		
18	Hunnicutt, Mike	2	1		1									
36	Way, Tress	2	1		1									
84	Onuoha, Mike	1		1	1									
40	Lindley, P.L.	1								1				
	Total	2	87	48	135	11-40	7-27	1-1	9	9		1		
	Opponents	2	100	61	161	11-54	6-43	11	9	8	1-0	3	2	

2012 Oklahoma Football Oklahoma Team Game-by-Game (as of Sep 09, 2012) All games

TEAM STATISTICS

			Rushin	g		F	Receivir	ng		Pas	sing			Kic	k Retu	ırns		Pu	nt Reti	urns		tot
Date	Opponent	no.	yds	td	lg	no.	yds	td	lg	cmp-att-int	yds	td	lg	no.	yds	td	lg	no.	yds	td	lg	off
Sept 1	at UTEP	37	205	1	65	21	222	2	68	21-36-0	222	2	68	0	0	0	0	3	30	0	26	427
Sep 08	FLORIDA A&M	41	349	8	89	23	313	2	46	23-33-1	313	2	46	3	87	0	39	3	102	0	62	662
Oklahoma	l	78	554	9	89	44	535	4	68	44-69-1	535	4	68	3	87	0	39	6	132	0	62	1089
		64	268	0	71	24	222	1	75	24-54-1	222	1	75	11	198	0	24	6	62	1	26	490

Games played: 2 Avg per rush: 7.1 Avg per catch: 12.2 Pass efficiency: 145.13 Kick ret avg: 29.0 Punt ret avg: 22.0 All purpose avg/game: 654.5 Total offense avg/gm: 544.5

		Ta	ckles		Sacks	Fum	ble	Pass	Defense		Blkd	PAT A	Attempt	s		
Date Opponent	ua	a	total	tfl-yds	no-yds	ff	fr-yds	int-yds	qbh	brup	kick	kick	rush	rcv	saf	pts
Sept 1 at UTEP	49	28	77	5.0-17	2.0-5	1	0-0	0-0	7	6	0	3-3	0	0	0	24
Sep 08 FLORIDA A&M	38	20	58	6.0-23	5.0-22	0	0-0	1-1	2	3	0	9-10	0	0	0	69
Oklahoma	87	48	135	11.0-40	7.5-27	1	0-0	1-1	9	9	0	12-13	0	0	0	93
	100	61	161	11.0-54	6.0-43	3	1-0	11	8	9	2	2-2	0	0	0	20

				Pun	iting				1	Field	Goals	- 1		Ki	ckoffs		
Date Opponent	no.	yds	avg	long	blkd	tb	fc	50+	i20	md-att	long	blkd	no.	yds	avg	tb	ob
Sept 1 at UTEP	8	325	40.6	54	1	1	2	3	4	1-2	38	1	5	324	64.8	1	0
Sep 08 FLORIDA A&M	2	77	38.5	45	0	0	0	0	2	0-0	0	0	11	698	63.5	4	0
Oklahoma	10	402	40.2	54	1	1	2	3	6	1-2	38	1	16	1022	63.9	5	0
	18	727	40.4	67	0	1	5	3	1	2-5	46	0	6	375	62.5	3	0

2012 Oklahoma Football Oklahoma Opponent Game-by-Game (as of Sep 09, 2012) All games

OPPONENT STATISTICS

			Rushin	g		R	eceivir	ng		Pas	sing			Kid	k Retu	urns		Pur	nt Reti	urns		tot
Date	Opponent	no.	yds	td I	g	no.	yds	td	lg	cmp-att-int	yds	td	lg	no.	yds	td	lg	no.	yds	td	lg	off
Sept 1	at UTEP	36	207	0 7	1	7	48	0	13	7-26-0	48	0	13	4	66	0	23	5	66	1	26	255
Sep 08	FLORIDA A&M	28	61	0 1	6	17	174	1	75	17-28-1	174	1	75	7	132	0	24	1	-4	0	0	235
Opponent	S	64	268	0 7	1	24	222	1	75	24-54-1	222	1	75	11	198	0	24	6	62	1	26	490
		78	554	9 8	9	44	535	4	68	44-69-1	535	4	68	3	87	0	39	6	132	0	62	1089

Games played: 2 Avg per rush: 4.2 Avg per catch: 9.2 Pass efficiency: 81.39 Kick ret avg: 18.0 Punt ret avg: 10.3 All purpose avg/game: 374.5 Total offense avg/gm: 245.0

		Ta	ckles		Sacks	Fum	ıble	Pass	Defense		Blkd	PAT A	Attempt	s		
Date Opponent	ua	a	total	tfl-yds	no-yds	ff	fr-yds	int-yds	qbh	brup	kick	kick	rush	rcv	saf	pts
Sept 1 at UTEP	57	38	95	6.0-26	3.0-19	2	0-0	0-0	8	5	2	1-1	0	0	0	7
Sep 08 FLORIDA A&M	43	23	66	5.0-28	3.0-24	1	1-0	11	0	4	0	1-1	0	0	0	13
Opponents	100	61	161	11.0-54	6.0-43	3	1-0	11	8	9	2	2-2	0	0	0	20
	87	48	135	11.0-40	7.5-27	1	0-0	1-1	9	9	0	12-13	0	0	0	93

				Pun	iting				1	Field	Goals	1		Ki	ckoffs		
Date Opponent	no.	yds	avg	long	blkd	tb	fc	50+	i20	md-att	long	blkd	no.	yds	avg	tb	ob
Sept 1 at UTEP	8	367	45.9	67	0	1	1	3	1	0-3	0	0	2	130	65.0	2	0
Sep 08 FLORIDA A&M	10	360	36.0	45	0	0	4	0	0	2-2	46	0	4	245	61.2	1	0
Opponents	18	727	40.4	67	0	1	5	3	1	2-5	46	0	6	375	62.5	3	0
	10	402	40.2	54	1	1	2	3	6	1-2	38	1	16	1022	63.9	5	0

2012 Oklahoma Football Oklahoma Game Superlatives (as of Sep 09, 2012) All games

INDIVIDUAL GAME HIGHS

Rushes	11	Whaley, Dom at UTEP (Sept 1, 2012)
Yards Rushing	156	Williams, Damie vs FLORIDA A&M (Sep 08, 2012)
TD Rushes	4	Williams, Damie vs FLORIDA A&M (Sep 08, 2012)
Long Rush	89	Williams, Damie vs FLORIDA A&M (Sep 08, 2012)
Pass attempts	36	Jones,Landry at UTEP (Sept 1, 2012)
Pass completions	21	Jones,Landry at UTEP (Sept 1, 2012)
Yards Passing	252	Jones,Landry vs FLORIDA A&M (Sep 08, 2012)
TD Passes	2	Jones,Landry at UTEP (Sept 1, 2012)
	2	Jones, Landry vs FLORIDA A&M (Sep 08, 2012)
Long Pass	68	Jones,Landry at UTEP (Sept 1, 2012)
Receptions	10	Stills, Kenny vs FLORIDA A&M (Sep 08, 2012)
Yards Receiving	121	Stills, Kenny at UTEP (Sept 1, 2012)
TD Receptions	1	Stills, Kenny at UTEP (Sept 1, 2012)
	1	Green, Brannon at UTEP (Sept 1, 2012)
	1	Stills, Kenny vs FLORIDA A&M (Sep 08, 2012)
	1	Metoyer, Trey vs FLORIDA A&M (Sep 08, 2012)
Long Reception	68	Stills, Kenny at UTEP (Sept 1, 2012)
Field Goals	1	Hunnicutt, Mike at UTEP (Sept 1, 2012)
Long Field Goal	38	Hunnicutt, Mike at UTEP (Sept 1, 2012)
Punts	7	Way, Tress at UTEP (Sept 1, 2012)
Punting Avg	46.4	Way, Tress at UTEP (Sept 1, 2012)
Long Punt	54	Way, Tress at UTEP (Sept 1, 2012)
Long Punt Return	62	Brown, Justin vs FLORIDA A&M (Sep 08, 2012)
Long Kickoff Return	39	Finch, Roy vs FLORIDA A&M (Sep 08, 2012)
Tackles	10	Jefferson, Tony at UTEP (Sept 1, 2012)
Sacks	2.0	McFarland, Jama vs FLORIDA A&M (Sep 08, 2012)
Tackles For Loss	2.0	Lynn, Gabe at UTEP (Sept 1, 2012)
	2.0	McFarland, Jama vs FLORIDA A&M (Sep 08, 2012)
Interceptions	1	Harris, Javon vs FLORIDA A&M (Sep 08, 2012)

2012 Oklahoma Football Oklahoma Game Superlatives (as of Sep 09, 2012) All games

TEAM GAME HIGHS

Rushes	41	vs FLORIDA A&M (Sep 08, 2012)
Yards Rushing	349	vs FLORIDA A&M (Sep 08, 2012)
Yards Per Rush	8.5	vs FLORIDA A&M (Sep 08, 2012)
TD Rushes	8	vs FLORIDA A&M (Sep 08, 2012)
Pass attempts	36	at UTEP (Sept 1, 2012)
Pass completions	23	vs FLORIDA A&M (Sep 08, 2012)
Yards Passing	313	vs FLORIDA A&M (Sep 08, 2012)
Yards Per Pass	9.5	vs FLORIDA A&M (Sep 08, 2012)
TD Passes	2	at UTEP (Sept 1, 2012)
	2	vs FLORIDA A&M (Sep 08, 2012)
Total Plays	74	vs FLORIDA A&M (Sep 08, 2012)
Total Offense	662	vs FLORIDA A&M (Sep 08, 2012)
Yards Per Play	8.9	vs FLORIDA A&M (Sep 08, 2012)
Points	69	vs FLORIDA A&M (Sep 08, 2012)
Sacks By	5	vs FLORIDA A&M (Sep 08, 2012)
First Downs	33	vs FLORIDA A&M (Sep 08, 2012)
Penalties	8	vs FLORIDA A&M (Sep 08, 2012)
Penalty Yards	80	vs FLORIDA A&M (Sep 08, 2012)
Turnovers	2	vs FLORIDA A&M (Sep 08, 2012)
Interceptions By	1	vs FLORIDA A&M (Sep 08, 2012)

2012 Oklahoma Football Oklahoma Game Superlatives (as of Sep 09, 2012) All games

OPPONENT INDIVIDUAL GAME HIGHS

Rushes	21	JEFFERY, Nathan, at UTEP (Sept 1, 2012)
Yards Rushing	177	JEFFERY, Nathan, at UTEP (Sept 1, 2012)
Long Rush	71	JEFFERY, Nathan, at UTEP (Sept 1, 2012)
Pass attempts	23	LAMAISON, Nick, at UTEP (Sept 1, 2012)
Pass completions	11	FLEMING, Damien, vs FLORIDA A&M (Sep 08, 2012)
Yards Passing	133	FLEMING, Damien, vs FLORIDA A&M (Sep 08, 2012)
TD Passes	1	FLEMING, Damien, vs FLORIDA A&M (Sep 08, 2012)
Long Pass	75	FLEMING, Damien, vs FLORIDA A&M (Sep 08, 2012)
Receptions	5	FELIX, Admasen, vs FLORIDA A&M (Sep 08, 2012)
Yards Receiving	118	HARVEY, Travis, vs FLORIDA A&M (Sep 08, 2012)
TD Receptions	1	HARVEY, Travis, vs FLORIDA A&M (Sep 08, 2012)
Long Reception	75	HARVEY, Travis, vs FLORIDA A&M (Sep 08, 2012)
Field Goals	2	VARNADORE, Chase, vs FLORIDA A&M (Sep 08, 2012)
Long Field Goal	46	VARNADORE, Chase, vs FLORIDA A&M (Sep 08, 2012)
Punts	10	HOLDREN, Branden, vs FLORIDA A&M (Sep 08, 2012)
Punting Avg	45.9	CAMPBELL, Ian, at UTEP (Sept 1, 2012)
Long Punt	67	CAMPBELL, Ian, at UTEP (Sept 1, 2012)
Long Punt Return	26	EDWARDS, M., at UTEP (Sept 1, 2012)
Long Kickoff Return	24	OWENS, James, vs FLORIDA A&M (Sep 08, 2012)
Tackles	13	PILLOW, Jonathan, vs FLORIDA A&M (Sep 08, 2012)
Sacks	1.0	ROBERTSON, Roy, at UTEP (Sept 1, 2012)
	1.0	LITTLE, DeAndre, at UTEP (Sept 1, 2012)
	1.0	REED, Germard, at UTEP (Sept 1, 2012)
	1.0	JACKSON,Bobby, vs FLORIDA A&M (Sep 08, 2012)
	1.0	MAYES, Frances, vs FLORIDA A&M (Sep 08, 2012)
	1.0	SCOTT,Padric, vs FLORIDA A&M (Sep 08, 2012)
Tackles For Loss	2.0	JACKSON, Bobby, vs FLORIDA A&M (Sep 08, 2012)
Interceptions	1	ROBERTS, Devan, vs FLORIDA A&M (Sep 08, 2012)

2012 Oklahoma Football Oklahoma Game Superlatives (as of Sep 09, 2012) All games

OPPONENT TEAM GAME HIGHS

Rushes	36	at UTEP (Sept 1, 2012)
Yards Rushing	207	at UTEP (Sept 1, 2012)
Yards Per Rush	5.8	at UTEP (Sept 1, 2012)
Pass attempts	28	vs FLORIDA A&M (Sep 08, 2012)
Pass completions	17	vs FLORIDA A&M (Sep 08, 2012)
Yards Passing	174	vs FLORIDA A&M (Sep 08, 2012)
Yards Per Pass	6.2	vs FLORIDA A&M (Sep 08, 2012)
TD Passes	1	vs FLORIDA A&M (Sep 08, 2012)
Total Plays	62	at UTEP (Sept 1, 2012)
Total Offense	255	at UTEP (Sept 1, 2012)
Yards Per Play	4.2	vs FLORIDA A&M (Sep 08, 2012)
Points	13	vs FLORIDA A&M (Sep 08, 2012)
Sacks By	3	at UTEP (Sept 1, 2012)
	3	vs FLORIDA A&M (Sep 08, 2012)
First Downs	12	at UTEP (Sept 1, 2012)
Penalties	6	at UTEP (Sept 1, 2012)
	6	vs FLORIDA A&M (Sep 08, 2012)
Penalty Yards	50	vs FLORIDA A&M (Sep 08, 2012)
Turnovers	1	vs FLORIDA A&M (Sep 08, 2012)
Interceptions By	1	vs FLORIDA A&M (Sep 08, 2012)

2012 Oklahoma Football Oklahoma Rushing/Receiving Game-by-Game (as of Sep 09, 2012) All games

RUSHING	No-Yds/TD	UTEP	FAMU
Williams, Damie	20-259/5	10-103/1	10-156/4
Whaley,Dom	21-117/1	11-54/0	10-63/1
Clay, Brennan	14-88/2	6-26/0	8-62/2
Finch,Roy	5-50/1	-	5-50/1
Millard, Trey	4-36/0	2-6/0	2-30/0
Shannon, Frank	1-19/0	1-19/0	-
Stills,Kenny	1-9/0	1-9/0	-
Bell,Blake	8-5/0	3-7/0	52/0
Jones,Landry	429/0	319/0	110/0

RECEIVING	No-Yds/TD	UTEP	FAMU
Stills,Kenny	16-241/2	6-121/1	10-120/1
Brown, Justin	6-87/0	4-32/0	2-55/0
Metoyer, Trey	7-51/1	4-21/0	3-30/1
Shepard, S.	3-48/0	-	3-48/0
Green, Brannon	2-36/1	1-18/1	1-18/0
Clay, Brennan	2-21/0	1-10/0	1-11/0
Millard,Trey	2-19/0	2-19/0	-
Whaley,Dom	4-14/0	3-1/0	1-13/0
Musil, Marshall	1-12/0	-	1-12/0
Bester, L.	1-6/0	-	1-6/0

2012 Oklahoma Football Oklahoma Passing Game-by-Game (as of Sep 09, 2012) All games

#12 Jones,Landry	Comp	Att	Int	Pct	Yards	TD Long		Sacked	Effic
UTEP	21	36	0	58.3	222	2	68	3-19	128.47
FLORIDA A&M	19	28	1	67.9	252	2	46	1-10	159.89
TOTALS	40	64	1	62.5	474	4	68	4-29	142.21
#10 Bell,Blake	Comp	Att	Int	Pct	Yards	TD Long		Sacked	Effic
FLORIDA A&M	4	5	0	80.0	61	0	28	2-14	182.48
TOTALS	4	5	0	80.0	61	0	28	2-14	182.48

2012 Oklahoma Football Oklahoma Total Tackles Game-by-Game (as of Sep 09, 2012) All games

Total Tackles	UA-A	Total	UTEP	FAMU
Harris, Javon	8-4	12	5-3	3-1
Wort, Tom	7-5	12	4-3	3-2
Jefferson, Tony	8-3	11	8-2	0-1
Washington, R.J.	3-6	9	3-3	0-3
Ndulue, Chuka	7-2	9	6-1	1-1
Colvin, Aaron	5-3	8	4-2	1-1
Nelson, Corey	4-3	7	2-2	2-1
McFarland, Jama	3-3	6	1-2	2-1
Franklin, Aaron	5-1	6	-	5-1
Hurst, Demontre	5-1	6	2-1	3-0
Bird, Jaydan	4-2	6	2-1	2-1
Favors, Rashod	3-2	5	3-1	0-1
King, David	2-3	5	1-3	1-0
Millard,Trey	2-2	4	1-1	1-1
Lynn,Gabe	3-1	4	2-1	1-0
Wilson, Julian	1-2	3	1-1	0-1
Phillips, J.	3-0	3	-	3-0
Harris,Lamar	2-1	3	1-0	1-1
Anderson, M.	3-0	3	-	3-0
Shannon, Frank	1-2	3	-	1-2
Paulsen, Jesse	3-0	3	-	3-0
Simon, Gary	1-0	1	DNP	1-0
Ibiloye,Joseph	0-1	1	0-1	-
Hunnicutt,Mike	1-0	1	1-0	-
Stills,Kenny	1-0	1	-	1-0
Onuoha, Mike	0-1	1	DNP	0-1
Everett, Kass	1-0	1	1-0	-
Way,Tress	1-0	1	1-0	-

2012 Oklahoma Football Oklahoma Sacks Game-by-Game (as of Sep 09, 2012) All games

SACKS	UA-A	Total	UTEP	FAMU
McFarland, Jama	2-0	2.0	-	2.0-9
Ndulue,Chuka	1-1	1.5	0.5-0	1.0-1
Favors, Rashod	1-0	1.0	1.0-5	-
Anderson, M.	1-0	1.0	-	1.0-4
King,David	1-0	1.0	1.0-0	-
Franklin, Aaron	1-0	1.0	-	1.0-8

2012 Oklahoma Football Oklahoma Tackle For Loss Game-by-Game (as of Sep 09, 2012) All games

TACKLES FOR LOSS	UA-A	Total	UTEP	FAMU
Lynn,Gabe	2-0	2.0	2.0-3	-
McFarland,Jama	2-0	2.0	-	2.0-9
Wort,Tom	1-1	1.5	1.0-5	0.5-1
Harris, Javon	1-0	1.0	1.0-4	-
Favors,Rashod	1-0	1.0	1.0-5	-
Franklin, Aaron	1-0	1.0	-	1.0-8
Ndulue,Chuka	1-0	1.0	-	1.0-1
Anderson, M.	1-0	1.0	-	1.0-4
Washington, R.J.	0-1	0.5	-	0.5-0

2012 Oklahoma Football Oklahoma Return Stats Game-by-Game (as of Sep 09, 2012) All games

PUNT RETURNS	No-Yds	UTEP	FAMU
Brown, Justin	6-132	3-30	3-102
WOW DETUDNO		LITED	
KICK RETURNS	No-Yds	UTEP	FAMU
Finch,Roy	3-87	-	3-87
INT. RETURNS	No-Yds	UTEP	FAMU
INT. RETURNS	110-1 uS	UIEP	FAIVIU
Harris,Javon	1-1	-	1-1
FUMBLE RETURNS	No-Yds	UTEP	FAMU

2012 Oklahoma Football Oklahoma Games Played (as of Sep 09, 2012) All games

##	PLAYER	GP-GS	UTEP	FAMU
15	Allen,Drew	1/-		XXX
77	Anderson, M.	2/-	XXX	XXX
10	Bell,Blake	2/-	XXX	XXX
1B	Bester, L.	2/-	XXX	XXX
44	Bird, Jaydan	2/-	XXX	XXX
19	Brown, Justin	2/2	START	START
24	Clay, Brennan	2/-	XXX	XXX
14	Colvin, Aaron	2/2	START	START
56	Darlington, Ty	1/-		XXX
23	Everett, Kass	2/-	XXX	XXX
72	Farniok, Derek	1/-		XXX
1F	Favors,Rashod	2/-	XXX	XXX
22	Finch, Roy	2/-	XXX	XXX
25	Franklin, Aaron	2/-	XXX	XXX
31	Franklin, Dan	2/-	XXX	XXX
45	Gastelum, Caleb	2/-	XXX	XXX
82	Green, Brannon	2/-	XXX	XXX
85	Grissom, Geneo	1/-		XXX
30	Harris, Javon	2/2	START	START
1H	Harris,Lamar	2/-	XXX	XXX
52	Hughes, JP	1/-		XXX
59	Hughes, Nathan	1/-		XXX
18	Hunnicutt,Mike	2/-	XXX	XXX
6	Hurst, Demontre	2/2	START	START
5	Ibiloye,Joseph	2/1	START	XXX
64	Ikard,Gabe	2/1	START	START
68	Irwin,Bronson	2/2	START	START
1	Jefferson, Tony	2/2	START	START
69	Johnson, Lane	2/2	START	START
12	Jones, Landry	2/2	START	START
54	Kasitati, Nila	2/-	XXX	XXX
90	King, David	2/2	START	START
40	Lindley, P.L.	1/-		XXX
9	Lynn,Gabe	2/1	XXX	START
9 97	McFarland, Jama	2/1		
88		2/2	START	START
17	McNamara, T.	2/1	XXX START	START
33	Metoyer, Trey	2/2		START
	Millard,Trey		START	XXX
32	Musil, Marshall	2/-	XXX	XXX
98	Ndulue,Chuka	2/2	START	START
13	Neal, Durron	2/-	XXX	XXX
7	Nelson, Corey	2/2	START	START
43	O'Hara,Patrick	2/-	XXX	XXX
84	Onuoha, Mike	1/-		XXX
42	Paulsen, Jesse	2/-	XXX	XXX
80	Phillips, J.	2/-	XXX	XXX
48	Ripkowski, A.	2/-	XXX	XXX

2012 Oklahoma Football Oklahoma Games Played (as of Sep 09, 2012) All games

##	PLAYER	GP-GS	UTEP	FAMU
20	Shannon, Frank	2/-	XXX	XXX
74	Shead,Adam	2/2	START	START
3	Shepard, S.	2/-	XXX	XXX
27	Simon, Gary	1/-		XXX
4	Stills,Kenny	2/2	START	START
41	Striker, Eric	2/-	XXX	XXX
91	Tapper, Charles	2/-	XXX	XXX
71	Thompson, Tyrus	2/-	XXX	XXX
11	Washington, R.J.	2/2	START	START
36	Way,Tress	2/-	XXX	XXX
8	Whaley,Dom	2/2	START	START
2W	Williams, Damie	2/-	XXX	XXX
79	Williams, Daryl	2/2	START	START
2	Wilson,Julian	2/-	XXX	XXX
50	Woods, Austin	2/-	XXX	XXX
21	Wort,Tom	2/2	START	START

2012 Oklahoma Football Oklahoma By-Quarter Statistics (as of Sep 09, 2012) All games

3rd-Down Conversions

Date	Opponent		Score	Overa	Overall		1st Qtr		2nd Qtr		Ωtr	4th Qtr		Overtir	ne
Sept 1, 2012	at UTEP	W	24-7	5-16	31.2	1-4	25.0	1-4	25.0	0-4	0.0	3-4	75.0		
Sep 08, 2012	FLORIDA A&M	W	69-13	7-10	70.0	0-2	0.0	4-5	80.0	1-1	100.0	2-2	100.0		
-	Oklahoma			12-26	46.2	1-6	16.7	5-9	55.6	1-5	20.0	5-6	83.3	0-0	0.0
	Opponents			6-32	18.8	1-9	11.1	2-9	22.2	1-6	16.7	2-8	25.0	0-0	0.0

4th-Down Conversions

Date	Opponent		Score	Over	Overall		1st Qtr		2nd Qtr		3rd Qtr		4th Qtr		ne
Sept 1, 2012	at UTEP	W	24-7	1-1	100.0	0-0	0.0	0-0	0.0	1-1	100.0	0-0	0.0		
Sep 08, 2012	FLORIDA A&M	W	69-13	0-0	0.0	0-0	0.0	0-0	0.0	0-0	0.0	0-0	0.0		
•	Oklahoma			1-1	100.0	0-0	0.0	0-0	0.0	1-1	100.0	0-0	0.0	0-0	0.0
	Opponents			0-2	0.0	0-0	0.0	0-1	0.0	0-0	0.0	0-1	0.0	0-0	0.0

Time of Possession

Date	Opponent		Score	Overall	1st Qtr	2nd Qtr	3rd Qtr	4th Qtr	Overtime
Sept 1, 2012	at UTEP	W	24-7	31:37	6:36	6:56	8:49	9:16	
Sep 08, 2012	FLORIDA A&M	W	69-13	28:37	4:46	7:42	7:46	8:23	
•	Oklahoma		Total	60:14	11:22	14:38	16:35	17:39	0:00
			Avg.	30:07	5:41	7:19	8:17	8:49	0:00
	Opponents		Total	59:46	18:38	15:22	13:25	12:21	0:00
			Avg.	29:53	9:19	7:41	6:42	6:10	0:00

2012 Oklahoma Football Oklahoma Red-Zone Results (as of Sep 09, 2012) All games

Oklahoma Inside Opponent Red-Zone

				Times	Times	Total		Rush	Pass	FGs	Failed to score inside RZ					
Date	Opponent		Score	In RZ	Scored	Pts	TDs	TDs	TDs	Made	FGA	Down	Int	Fumb	Half	Game
Sept 1, 2012	at UTEP	W	24-7	1	1	7	1	0	1	0	0	0	0	0	0	0
Sep 08, 2012	FLORIDA A&M	W	69-13	9	9	62	9	7	2	0	0	0	0	0	0	0
	Totals			10	10	69	10	7	3	0	0	0	0	0	0	0
	10 of 10 (100.0%)		•							·						

Opponents Inside Oklahoma Red-Zone

				Times	Times	Total		Rush	Pass	FGs	Failed to score inside RZ					
Date	Opponent		Score	In RZ	Scored	Pts	TDs	TDs	TDs	Made	FGA	Down	Int	Fumb	Half	Game
Sept 1, 2012	at UTEP	W	24-7	1	0	0	0	0	0	0	1	0	0	0	0	0
Sep 08, 2012	FLORIDA A&M	W	69-13	0	0	0	0	0	0	0	0	0	0	0	0	0
	Totals			1	0	0	0	0	0	0	1	0	0	0	0	0
	0 of 1 (0.0%)															

Oklahoma (2 - 0 - 0)

Thru: 09/15/2012 - Week 3

TEAM RANKINGS 120 teams ranked in Football Bowl Subdivision 10 teams ranked in the Big 12 Conference

2012 SCHEDULE AND RESULTS

2-0 W-3

	•		
Sat 09/01/2012	@ UTEP *	24 - 7	W
Sat 09/08/2012	FLORIDA A&M	69 - 13	W
Sat 09/22/2012	KANSAS ST.		
Sat 10/06/2012	@ Texas Tech		
Sat 10/13/2012	TEXAS ^		
Sat 10/20/2012	KANSAS		
Sat 10/27/2012	NOTRE DAME		
Sat 11/03/2012	@ Iowa St.		
Sat 11/10/2012	BAYLOR		
Sat 11/17/2012	@ West Virginia		
Sat 11/24/2012	OKLAHOMA ST.		
Sat 12/01/2012	@ TCU		

* Night Game HOME GAME IN CAPS ^ Neutral Site

OT Overtime Game

Category	National Rank	Actual	National Leader	Actual	Conf Rank	Big 12 Conference Leader	Actual
Rushing Offense	12	277.00	Air Force	387.00	2	Oklahoma St.	308.33
Passing Offense	38	267.50	Marshall	425.00	6	West Virginia	386.00
Total Offense	11	544.50	Oklahoma St.	686.67	5	Oklahoma St.	686.67
Scoring Offense	11	46.50	Oklahoma St.	62.33	6	Oklahoma St.	62.33
Rushing Defense	50	134.00	Florida St.	33.67	6	TCU	60.50
Pass Efficiency Defense	3	81.34	Florida St.	60.50	2	Texas Tech	79.28
Total Defense	10	245.00	Florida St.	103.33	3	Texas Tech	160.33
Scoring Defense	T-8	10.00	Florida St.	1.00	2	TCU	3.00
Net Punting	108	32.00	Texas	49.40	8	Texas	49.40
Punt Returns	T-8	22.00	Kansas St.	36.25	3	Kansas St.	36.25
Kickoff Returns	11	29.00	Rutgers	55.00	2	Kansas St.	32.00
Turnover Margin	83	50	Alabama	3.67	6	Baylor	2.50
Pass Defense	4	111.00	Florida St.	69.67	2	Texas Tech	85.00
Passing Efficiency	47	145.16	TCU	238.53	8	TCU	238.53
Sacks	T-15	3.00	Texas A&M	6.00	1	TCU	3.00
Tackles For Loss	72	5.50	Connecticut	10.67	7	West Virginia	9.50
Sacks Allowed	104	3.00	Boise St.	.00	10	Oklahoma St.	.00

T=tied at this ranking

PLAYER RANKINGS
Player must have played in 75% of team's games
Summary of the top 100 national leaders and top 25 conference leaders
15 categories ranked

Category	Player	National Rank	Actual	National Leader	Actual	Conf Rank	Big 12 Conference Leader	Actual
Rushing	Damien Williams	7	129.50	Franklin (UCLA)	180.33	1	Williams (Oklahoma)	129.50
	Dominique Whaley		58.50			14		
	Brennan Clay		44.00	(R)		23		
Passing Efficiency (Min. 15 Att./Game)	Landry Jones	49	142.21	Pachall (TCU)	242.37	10	Pachall (TCU)	242.37
Total Offense	Landry Jones	69	222.50	Cato (Marshall)	422.67	8	Smith (West Virginia)	408.50
	Damien Williams		129.50			12		
	Dominique Whaley		58.50			25		
Receptions Per Game	Kenny Stills	T-10	8.00	Bailey (West Virginia)	11.00	3	Bailey (West Virginia)	11.00
	Trey Metoyer		3.50			T-21		
	Justin Brown		3.00			T-25		
Receiving Yards Per Game	Kenny Stills	6	120.50	Bailey (West Virginia)	138.50	3	Bailey (West Virginia)	138.50
	Justin Brown		43.50			20		
Interceptions	Javon Harris	T-40	.50	Dowling (Western Ky.)	1.33	T-3	Diggs (Texas)	1.00
Punting (Min. 3.6 Punts/Game)	Tress Way	19	44.67	Sellwood (Utah)	48.88	1	Way (Oklahoma)	44.67
Punt Returns (Min. 1.2 Ret./Game)	Justin Brown	6	22.00	Mark (Northwestern)	37.25	2	Gray (TCU)	32.00
Kickoff Returns (Min. 1.2 Ret./Game)	Roy Finch	T-21	29.00	Clayton (New Mexico)	43.33	T-3	Lockett (Kansas St.)	43.25
Field Goals	Mike Hunnicutt	T-85	.50	Budzien (Northwestern)	2.67	9	Bustin (Texas Tech)	1.67
Scoring	Damien Williams	T-2	15.00	Getz (Air Force)	18.00	T-1	Williams (Oklahoma)	15.00
	Mike Hunnicutt		7.50			T-16		
	Brennan Clay		6.00			T-19		
	Kenny Stills		6.00			T-19		
All-Purpose Runners	Damien Williams	45	129.50	Franklin (UCLA)	222.33	7	Bailey (West Virginia)	156.50
	Kenny Stills	T-52	125.00			9		
	Justin Brown	T-83	109.50			10		
Sacks	Jamarkus McFarland	T-18	1.00	Moore (Texas A&M)	2.50	T-1	Garvin (West Virginia)	1.00
	Rashod Favors		.50			T-8		
	Aaron Franklin		.50			T-8		
	Marquis Anderson		.50			T-8		
	Chuka Ndulue		.50			T-8		
Tackles	Tom Wort		6.00	Clancy (Boston College)	14.33	T-15	Bruce (West Virginia)	12.50
	Javon Harris		6.00			T-15		
	Tony Jefferson		5.50			T-25		
Tackles For Loss	Gabe Lynn		1.00	Smallwood (Connecticut)	3.00	T-9	Francis (West Virginia)	1.75
	Jamarkus McFarland		1.00			T-9		

T=tied at this ranking