7 NATIONAL CHAMPIONSHIPS | 27 BOWL CHAMPIONSHIPS | 43 CONFERENCE CHAMPIONSHIPS | 7 BIG 12 CHAMPIONSHIPS | 33 10-WIN SEASONS

OKLAHOMA

Oklahoma Football Media Contacts

Pete Moris, Assistant Athletics Director - Communications 0: (405) 325-0096 | E: pmoris@ou.edu Karl Anderson, Assistant Director 0: (405) 325-8571 | E: karl.anderson@ou.edu Jordan Christiansen, Graduate Assistant 0: (405) 325-8413 | E: jordanc@ou.edu

153 FIRST-TEAM ALL-AMERICANS | 454 FIRST-TEAM ALL-CONFERENCE SELECTIONS | 5 HEISMAN WINNERS | 64 NATIONAL AWARD RECIPIENTS

2012 Oklahoma Schedule

Date	Opponent	Tim	e/Result	TV
9/1/12	at UTEP	W	24-7	FSN
9/8/12	FLORIDA A&M	W	69-13	PPV
9/22/12	#15 KANSAS ST.	L	24-19	FOX
10/6/12	at Texas Tech	W	41-20	ABC
10/13/12	vs. #15 Texas [*]		11 a.m.	ABC
10/20/12	KANSAS		6 P.M.	FSN
10/27/12	NOTRE DAME		TBA	TBA
11/3/12	at Iowa State		TBA	TBA
11/10/12	BAYLOR		TBA	TBA
11/17/12	at West Virginia		TBA	TBA
11/24/12	OKLAHOMA ST.		TBA	TBA
12/1/12	at TCU		TBA	TBA

* - Cotton Bowl (Dallas, Texas)

All times Central, home games in all caps

FOLLOW THE GAME

Television (ABC)

Brad Nesslerplay-by-play Todd Blackledgeanalyst Holly Rowesideline

Sooner Sports TV - Saturdays Sooner Sports Gameday 10 a.m.

Official pregame show on FS Oklahoma

Sooner Sports Overtime After game Official postgame show on FS Oklahoma

Radio (Sooner Network)

Flagship: KOKC AM-1520 Sirius/XM: 91



Q

internet: SoonerSports.com (Subscription)	
Toby Rowland play	-by-play
Merv Johnson	.analyst
Chris Plank	sideline
Dusty Dvoracek/Teddy Lehman sideline	e analysts
pre/postgar	ne hosts

National Radio (Compass Media)

Drew Bontadelliplay-	by-play
Tony Hill	analyst

@OU Football

@OUontheAir

Twitter

@SoonerSportscom
@SoonerSportsTV


STAT OF THE WEEK



• Oklahoma is 72-1 under Bob Stoops when scoring 40 points or more, including a 3-0 mark vs. Texas.

• The Longhorns are 83-2 when socoring 40 points or more under Mack Brown. Texas is 4-11 under Brown when permitting 40 points or more, including losses to 0U in 2011, 2003 & 2000.

Support provided to OU Athletics Communications by STATS, LLC.



The Game At A GlanceDate:Saturday, Oct. 13, 2012Time:11 a.m.Location:Dallas, TexasVenue:Cotton BowlSurface:GrassCapacity:92,100Series:Texas leads, 59-42-5Live Stats:SoonerSports.com



AT&T Red River Rivalry

- Saturday's game at the venerable Cotton Bowl marks the 107th installment of one of college football's most storied rivalries, a series that dates back to 1900 and has been played in Dallas on 89 previous ocassions.
- The two teams will square off in Dallas for an 84th consecutive year, a streak that dates back to 1929.
- Texas leads the all-time series 59-42-5, including a 47-38-4 mark in the previous 89 games in Dallas.
- Oklahoma has claimed the Golden Hat and Governor's Trophy the past two years, outscoring UT by a combined 83-37 margin. Oklahoma is 8-5 overall against Texas under head coach Bob Stoops.

The Match-Up

- OU is coming off a 41-20 win at Texas Tech (10/6), while Texas suffered a 48-45 loss vs. West Virginia (10/6).
- Both teams enter the game in the AP Top 25 for a seventh straight year Oklahoma (No. 13 AP, No. 10 USA Today Coaches'), Texas (No. 15 in both polls).
- In the previous 13 Red River games during the Stoops era, the Sooners have outscored UT by an average margin of 36.3 to 23.7 ppg, outpointing the Longhorns by a combined 229-139 margin in the first half of those games.
- During the Stoops era (1999-pres.), no FBS defense has been better on third down than OU (30.8%). The Texas offense ranks second in the NCAA in 2012, converting 43 of 74 third-down opportunities (58.1%).

Keeping Up With QB Landry Jones

- QB Landry Jones owns a 32-9 (.780) record as a starter. He is seeking to surpass QB Steve Davis (32 wins from 1973-75) for the most victories in OU history this week.
- Jones is also attempting to become just the third Sooners signal caller to post three victories against Texas. QBs Jimmy Harris (1954-56) and Davis (1973-75) previously accomplished that feat.
- Jones (13,410) ranks second in Big 12 history in career passing yards, trailing only TT's Graham Harrell (15,793).
- Jones (13,410 yds, 100 TDs) is the third player in Big 12 history to register over 13,000 passing yards and 100 TD passes during his career, joining Colt McCoy Texas (13,253 yds & 112 TDs) and Harrell (15,793 yds & 134 TDs).
- The Sooners are 25-2 (.926) in games when Jones throws two or more TDs, including a 2-0 mark vs. Texas.
- Jones is 2-1 vs. Texas, hitting 79 of 132 passes (59.8%) for 853 yards with six TDs and two INTs (126.1 rating).
- In back-to-back wins vs. UT, Jones is 55-89 (61.8%) for 603 yards with five TDs and no INTs (137.2 rating).

More Key Oklahoma-Texas Stats

- Last week, the Sooners registered 380 yards of total offense against a Texas Tech defense that entered the game leading the nation by permitting 167.5 ypg.
- OU is 108-8 (.931) under Stoops when holding opponents to 21 points or less, including a streak of 20 consecutive wins. The Sooners are 7-1 in such contests vs. Texas under Stoops.
- The Sooners are 68-6 (.919) in games with an individual100-yard rusher under Stoops, including a 5-1 mark vs. Texas. RB DeMarco Murray was the last to do it with 115 yards and two TDs in a 28-20 win vs. Texas (10/2/10).
- The Oklahoma offense ranks eighth in Red Zone scoring efficiency at 95.2% (20 of 21), while the Texas defense is tied for 112nd in Red Zone defense at 93.8% (15 of 16).
- Oklahoma is 36-2 under Stoops in games when scoring a defensive TD, including a 4-0 record vs. Texas.
- CB Demontre Hurst had a 55-yard INT return TD in last year's 50-31 win vs. the Longhorns (10/8/11).

ate

QUICK FACTS

	OU	Texas
Location	Norman, OK	Austin, TX
Founded	1890	1883
Enrollment	30,754	51,145
Nickname	Sooners	Longhorns
Colors	Crimson, Cream Burnt Orange, White	
Conference	Big 12	Big 12
Stadium Capacity	82,112	100,119
All-time Record	824-308-53	861-330-33
Bowls (Record)	45 (27-17-1)	50 (26-22-2)
Lettermen Ret/Lost	46/19	42/32
2011 Record	10-3	8-5
2011 Conf. Record	6-3	4-5
2011 Conf. Finish	4th	T-6th
2011 Final AP Ranki	ng 16th	RV

TEAM COMPARISON (GAMES THROUGH 10/6)

	OU	TEXAS
Scoring Offense Per Game	38.2	46.8
Scoring Defense Per Game	16.0	26.4
First Downs Per Game	24.5	23.4
Rushing Yards Per Game	190.5	209.4
Rushing Defense Per Game	142.5	182.4
Passing Yards Per Game	273.2	268.0
Passing Defense Per Game	160.5	221.8
Total Offense Per Game	463.8	477.4
Total Defense Per Game	303.0	404.2
Int. thrown/Opp Int. Thrown	2/4	1/7
Sacks by/Allowed	9/8	13/5
Third Down Off./Def.	48%/36%	58%/32%
Red Zone Off./Def.	95%/86%	90%/94%
Kickoff Return Avg.	24.6	26.5
Punt Return Avg.	18.4	16.2
Fum. Lost/Gained	4/0	2/3
Penalties/Yds per game	6.0/50.5	4.6/25.0
Field Goals	5-6	4-9

NCAA RANKING COMPARISON

(GAMES THROUGH 10/6)

	00	TEXAS
Scoring Offense	24th	6th
Scoring Defense	T-19th	T-64th
First Downs	25th	T-33rd
First Downs Defense	9th	T-59th
Rushing Yards	36th	28th
Rushing Defense	56th	T-83rd
Passing Yards	37th	39th
Passing Defense	9th	55th
Total Offense	T-28th	25th
Total Defense	17th	74th
Sacks	T-58th	T-28th
Sacks Allowed	T-71st	T-19th
Turnover Margin	T-89th	T-13th
Third Down Offense	T-26th	2nd
Third Down Defense	51st	22nd
Red Zone Offense	8th	T-17th
Red Zone Defense	T-87th	T-112th
Kickoff Return Avg.	31st	17th
Punt Return Avg.	7th	12th



season loss.

Offense

Defense

OKLAHOMA

Oklahoma is 3-1 on the season and 1-1

in the Big 12 following a 41-20 win at

Texas Tech (10/6). The Sooners have not

Sooners

lost back-to-back regular season Big 12 contests in the Stoops

era and have won 19 consecutive games following a regular

A balanced offensive attack has been the name of the game

for the Sooners so far in 2012 as they rank 36th nationally in

rushing yards and 37th in passing yards. Junior running back

Damien Williams leads the team and ranks fourth in the Big 12

with 85.2 rushing yards per game. Senior quarterback Landry

Jones has completed over 63 percent of his passes with seven

touchdowns and two interceptions. Junior wide receiver Kenny

Stills has been his top target, recording 29 catches for 344 yards

Oklahoma boasts the No. 17 defense in the nation through four

addition, the 16.0 points per game allowed is tied for 19th in

the country. OU's passing defense ranks ninth in the country, yielding just 160.5 yards per game. Against Texas Tech (10/6),

Oklahoma forced three interceptions after having just one

Sophomore Michael Hunnicutt has made five of six field goals

in 2012, while senior punter Tress Way is fifth in the Big 12 with

an average of 43.5 yards per kick. Justin Brown is seventh in the

OKLAHOMA LEADERS

Plaver

Jones

Stills

Stills

Jefferson

J. Harris

J. Brown

Way

Clay

Dami. Williams Dami. Williams

games, giving up 303.0 yards of offense per contest. In

and three touchdowns through four games.

takeaway entering the game.

nation with 18.4 yards per punt return.

Special Teams

Category

Rush Yards

Receptions

Rec. Yards Tackles

Interceptions

Punting Avg.

Punt Ret. Avg.

KO Ret. Avg.

Touchdowns

Pass Eff. Rating

THE TEAMS AT A GLANCE



Texas Longhorns

Texas saw its undefeated season come to an end in its most recent outing, losing a

48-45 decision vs. West Virginia (10/6). The loss dropped UT to 4-1 on the year and 1-1 in the Big 12.

Offense

The Texas offense has been explosive all season long, scoring at least 37 points in every contest and ranking sixth in the nation with an average of 46.8 points per game. Running back Joe Bergeron has scored more rushing touchdowns than any player in the Big 12 with nine, while quarterback David Ash ranks third in the conference with a rating of 180.1. Five different receivers have at least 10 catches on the year, led by Jaxon Shipley's 22 receptions and Mike Davis' 263 receiving yards.

Defense

The UT defense has struggled in recent weeks. After shutting out New Mexico (9/8), Texas has given up at least 31 points in each of its last three games. The unit has been opportunistic though, forcing 10 turnovers on the season to tie for 13th in the country with a +7 turnover margin.

Special Teams

The kicking game has not been strong for the Longhorns this season, as Nick Jordan (3-7) and Anthony Fera (1-2) have combined to make just 4-9 field goal tries. Alex King has been consistent in the punt game, averaging 45.7 yards per kick to rank third in the Big 12. D.J. Monroe returned a kickoff for a touchdown earlier this year at Oklahoma State (9/29).

TEXAS LEADERS

Category	Player	Total
Touchdowns	Bergeron	9
Rush Yards	Bergeron	300
Pass Eff. Rating	Ash	180.1
Receptions	Shipley	22
Rec. Yards	Davis	263
Tackles	Vaccaro/Edmond	36
Interceptions	Diggs	3
Punting Avg.	King	45.7
Punt Ret. Avg.	Thompson	17.0
KO Ret. Avg.	Monroe	43.3
j.		

MATCHUP TO WATCH



WR Kenny Stills Kenny Stills leads OU with 29 catches for 344 yards and 3 touchdowns. He has at least six receptions in each game this season and ranks in the top 10 of OU's record books in receptions, yards and TD catches.



Total 5

341

29

344

30

2

42.9

18.4

27.3

135.2

CB Quandre Diggs Sophomore cornerback Quandre Diggs is tied for the conference lead and is tied for ninth in the country with three interceptions on the season.

OU-UT SERIES (42-59-5) (STOOPS ERA AT OU, 8-5)

Result	Of Note
L, 38-28	UT rallies from 17-0 deficit in 1st qtr.
W, 63-14	Griffin breaks OU record with 6 rush TDs
W, 14-3	Williams' dive leads to Lehman's clinching INT TD
W, 35-24	Griffin rushes for 248 yards as OU rallies
W, 65-13	Most points, biggest margin in series history
W, 12-0 I	Peterson gains 225 yards; UT's first shutout since 1980
L, 45-12	UT ends its longest losing streak in rivalry in 60 yrs.
L, 28-10	UT's Ross returns fumble for TD, 2 INT in 4th qtr.
W, 28-21	Bradford: 21-32, 244 yds., 3 TDs
L, 45-35	Texas rallies to upset top-ranked Sooners
L, 16-13	Bradford exits in first quarter with injury
W, 28-20	Murray rushes for 2 TDs, Jones throws 2 TDs
W, 55-17	Jones, OU defense each account for 3 TDs
	L, 38-28 W, 63-14 W, 14-3 W, 35-24 W, 45-13 W, 12-0 L, 45-12 L, 28-10 W, 28-21 L, 45-35 L, 16-13 W, 28-20



FANTASTIC FOUR

Oklahoma is the only program in history to have four coaches with 100 or more wins. Head coach Bob Stoops has joined the Oklahoma coaching legends and is looking now to move up the ranks. Stoops is seven wins away from passing Bud Wilkinson, the first of three College Football Hall of Famers in front on the list.

ores.
3
6
8

ACTIVE WIN LIST

Head coach Bob Stoops is one of the winningest active head coaches in college football with at least 10 years experience (games at FBS schools only).

By Percentage

.827 (110-23)	Urban Meyer	Ohio State
.802 (142-35)	BOB STOOPS	OKLAHOMA
.785 (113-31)	Gary Patterson	TCU
.740 (111-39)	Mark Richt	Georgia
.730 (108-40)	Les Miles	LSU

By Total Wins

225	Mack Brown	.Texas
212	Frank Beamer	.Virginia Tech
203	Steve Spurrier	.South Carolina
164	. Bill Snyder	.Kansas State
161	. Gary Pinkel	.Missouri
146	Nick Saban	.Alabama
142	.BOB STOOPS	.OKLAHOMA

By Wins Per Year

10.7	.BOB STOOPS	OKLAHOMA
10.4	Urban Meyer	Ohio State
9.9	Gary Patterson	TCU
9.6	Mark Richt	Georgia
9.4	Les Miles	LSU

PILING UP WINS FAST

Taking the head coaching reins for the first time when joining the Sooners in 1999, Bob Stoops won more games through his first 10 seasons than any other coach in the modern era:

George Woodruff, Penn	124	1892-01
BOB STOOPS, OKLAHOMA	109	1999-08
Urban Meyer, multiple	104	2001-10
Paul Johnson, multiple	99	1997-06
Barry Switzer, Oklahoma	98	1973-82

COACHING LONGEVITY

Only three active FBS coaches have been at their schools for more consecutive seasons than Bob Stoops at OU.

Frank Beamer	Virginia Tech	. 1987
Larry Blakeney	Troy	. 1991
Mack Brown	Texas	. 1998
BOB STOOPS	OKLAHOMA	. 1999
Kirk Ferentz	Iowa	. 1999



THE HEAD COACHES

Bob Stoops Oklahoma

Last season, Oklahoma registered its 10th 10-win season under Stoops. In 2010 Oklahoma won its seventh Big 12 title, all of which have come under the current head coach. Stoops didn't arrive

at OU until the Big 12 was three years old, but already he has coached the program to more than twice as many championships as any other school in the league.

Stoops won a national crown in 2000, just his second season in Norman, and has led the Sooners to a school-record 13 consecutive bowl games, including eight of the BCS variety.

Along the way, he has picked up 17 coach of the year citations, including eight on the national level (only five coaches nationally have won more conference coach of the year awards), and watched five assistant coaches move into Football Bowl Subdivision head coaching positions.

Stoops can claim 142 victories (he reached 100 victories faster than any coach in college football history) and has a 44-18 mark against opponents ranked among the Associated Press top 25.

Two Heisman winners and five Heisman finalists have been characteristic of the talent Stoops and his staff have attracted. The offenses have been among the best in college football history (the 2008 team was the first to score 60 or more points in five straight games en route to scoring an NCAA record 716 points).

The defense has been stingy and is the only program to produce two players who won the Thorpe and Nagurski Awards in the same season.

Stoops has been characterized as a grounded family man, big-game coach, relentless recruiter, strong leader and a person with uncommon perspective.

The son of a coach, Stoops was a four-year starter at lowa. He began his coaching career in 1983 as a volunteer in the Hawkeye program under Hayden Fry, working through the ranks until he became co-defensive coordinator at Kansas State (1991-95). There he played a key role in one of the most impressive turnarounds in college football history while serving on Bill Snyder's staff.

Eventually, he left for Florida and a three-year stint as Steve Spurrier's defensive coordinator. It was with the Gators, and a national championship team in 1996, that the spotlight found Stoops and made him one of the hottest names in the profession.

STOOPS SUMMARY

OU Head Coach	14th Season, 142-35 (.802)
Big 12 Record	
Bowl Game Record	
Home Record	
Away Record	40-18 (.690)
Neutral Record	24-13 (.649)
vs. Ranked Opponents	44-20 (.688)
vs. Non-Conference Oppone	nts 51-12 (.810)
vs. Texas	8-5 (.615)
Alma Mater	lowa (1983)



Mack Brown Texas

Mack Brown is in his 15th season as the head coach of the Longhorns with a mark at Texas of 145-40 (.784) and a 231-114-1 record in 29 seasons as a head coach.

The 2005 Paul W. "Bear" Bryant National Coach of the Year award winner, and coach of the 2005 BCS National Champions, he is one of a handful of coaches in the history of college football to lead two separate programs to a Top Five national finish.

A member of the Longhorn Hall of Honor, Brown is one of just two active coaches to have reached the 200-victory plateau. He is also one of only two coaches nationally to direct his teams to 19 bowls in the last 20 seasons and 21 winning seasons in the last 22 years, along with being one of only five active coaches at FBS schools to have won 100 games at their current school.

UT's program managed at least 10 wins just twice in the 14 years prior to his arrival in 1998, but has done so nine times in his 14 seasons, including a streak of nine straight that is tied for the second-longest in NCAA history. Brown has also led the Longhorns to six seasons of at least 11 wins.

Under Brown, Texas has won eight of its last 10 bowl games and has a 9-4 record overall, including a UT record streak of 12 consecutive bowl appearances. In the 14 years prior to Brown's arrival, Texas went to seven bowls and was 2-5. The nine bowl wins give Brown the most in Texas history, passing Darrell Royal's eight. In addition, the streak includes a BCS National Championship, another BCS National Championship Game appearance and three BCS Bowl wins.

Since Brown came to Austin, the Longhorns have finished the year ranked in the Top 15 in 10 of the last 12 years, which includes a string of 10 straight. They also have seven Top 10 finishes and five Top Five rankings. Prior to Brown's arrival in 1998, the last time Texas had finished the year in the Top 10 was 1983. In addition, Texas leads the nation in all-time appearances in the BCS rankings with 93, which is eight more than Florida and Virginia Tech.

Prior to arriving at Texas, Brown spent 10 seasons as head coach at North Carolina (1988-97), three seasons at Tulane (1985-87) and one season at Appalachian State (1983).

BROWN SUMMARY

Texas Head Coach	15th Season, 145-40 (.784)
Overall Head Coach29	9th Season, 231-114-1 (.669)
Big 12 Record	
Bowl Game Record	12-7 (.632)
vs. OU	
Alma Mater	Florida State (1974)



THE LAST TIME VS. TEXAS

10.8.11 • C	otton Bov	wl Stadiu	m (96,009) • Dallas, Texa	IS
	#3 0	klahoi	ma	55
	#11	Texas		17
			n passes from Landry Jones, a 64-yard owns to cruise its way past No. 11 Texa	
			ball. They were up by 24 points at hal 3, when they won by a series-record 5	
	rice (one returi	ned 19 yards	heir share of rookie mistakes at quarte for a touchdown by David King) and <i>I</i> wn by Demontre Hurst).	
			y Stills. An interception by Tony Jeffe the right front corner of the end zone	
			byles caught nine passes for 122 yard: Vhaley ran for 83 yards on 13 carries.	s, while Stills
Score by Quarters 1 2		Score		
Oklahoma 6 28 Texas 3 7	14 7	- 55 - 17	Record: (5-0, 2-0) Record: (4-1, 1-1)	
11:43 OU - Broyles, Ry 02:57 OU - Hurst, Den 02:44 UT - Whittaker, 00:31 OU - Stills, Kenn 31 3:35 OU - King, Davi 08:02 OU - Whaley, D 4th 11:22 OU - Fleming, J	, Mike 24 yd fie tin 46 yd field y 19 yd pass frr an 5 yd pass frr nontre 55 yd ir Fozz 100 yd ki y 14 yd pass fro d 19 yd fumble om 64 yd run (amell 56 yd fu	eld goal, 7-26 goal, 10-47 4 om Jones, Lan om Jones, Lan terception re ickoff return (om Jones, Lanc e recovery (Hi (Hunnicutt, M mble recover	5 2:20 2:25 dry (Hunnicutt, Mike kick), 9-65 2:39 dry (Hunnicutt, Mike kick), 8-33 2:09 eturn (Hunnicutt, Mike kick) Tucker, Justin kick) dry (Hunnicutt, Mike kick), 7-83 2:07 Cike kick), 1-64 0:10 y (Hunnicutt, Mike kick) Cike kick), 1-64 0:10 Cike kick) Cike kick) Cike kick), 1-64 0:10 Cike kick) Cike kick Cike	OU 20 - UT 3 OU 27 - UT 3 OU 27 - UT 10
FIRST DOWNS RUSHES-YARDS (NET) PASSING YDS (NET) Passes Att-Comp-Int-TD TOTAL OFFENSE PLAYS-YARI Fumble Returns-Yards-TD Punt Returns-Yards-TD Interception Returns-Yards- Punts (Number-Avg) Fumbles-Lost Penalties-Yards Possession Time Third-Down Conversions Fourth-Down Conversions Red-Zone Scores-Chances Sacks By: Number-Yards		OU 22 86-19 367 52-31-0-3 71-453 2-75-2 2-17-0 3-67-0 2-68-1 3-31.3 1-1 3-31.3 1-1 7-68 22:06 8 of 15 0 of 2 5-5 8-84	UT 22 36-45 223 36-20-2-1 81-259 0-0 1-3-0 9-248-1 0-0-0 5-44.6 5-3 5-60 37:54 5 of 16 1 of 3 1-4 1-4	
			2-(-1). UT - Brown 17-54; Whittaker 6 Shipley 1-(-14); McCoy 4-(-19); Ash 9-(
PASSING: OU - Jones 31-50	-367-0, 3; Allei	n 0-2-0-0. UT	- Ash 11-20-107-2, 1; McCoy 9-16-116	-0.
			s 5-51, 2; Whaley 4-34; Haywood 2-22 1; Davis 6-70; Irby 2-12; Brown 1-19; I	
INTERCEPTIONS: OU - Hurs	t 1-55, 1; Jeffe	erson 1-13. UT	- None	
FUMBLES: OU - Williams 1-	1. UT - McCoy 2	2-2; Ash 2-0; I	Davis 1-1.	
SACKS (UA-YDS): OU - Alex	ander 3-26; Le	wis 2-34; Jeff	erson 1-15; Walker 1-7; Bird 1-2. UT - H	owell 1-4.
Lewis 5-0; Harris 3-1; Jeffers Winchester 1-0; Powell 1-0; Scott 3-3; Phillips 3-3; Robir	on 2-2; King 1- ; Ibiloye 1-0; P 1son 4-1; Bynd	-2; Walker 2-0 eterson 1-0; I om 4-1; Vacca	3-5; Wort 4-3; Hurst 4-3; Alexander ! ; Nelson 1-1; O'Hara 1-0; McFarland 1-(Hayes 1-0; Grissom 0-1. UT - Gideon 5 ro 3-0; Berryhill 2-1; Diggs 2-1; Okafor 1-0; Dorsey 1-0; Turner 1-0; Scott 0-1;); McGee 1-0; -3; Acho 3-5; 1-2; Jeffcoat

OKLAHOMA FBS RANKINGS DURING THE STOOPS ERA (among teams in FBS since 1999; through games as of 9/29/12)

Rank	Category	Total	
No. 1	3rd-Down Defense	30.8%	
No. 2	Turnovers Forced	398	
No. 2	Wins	142	
No. 2	Fewest Losses	35	
No. 2	Winning Percentage	.802	
No. 2	3rd-Down Conversions	1,143	
No. 2	Touchdowns Scored	843	
No. 2	Total Points Scored	6,549	
No. 2	Interceptions	242	
No. 2	Punt Returns	554	
T-No. 2	Safeties Recorded	16	
No. 3	Points Per Game	37.0	
No. 3	Interception Yards	3,541	
No. 3	Opponent Pass Yards Per Attempt	6.00	
No. 3	Opponent Pass Rating	105.9	

Ca	reer Games/	Starts			
Play	yers	GP/GS	Players		GP/GS
QB	Landry Jones	44/41	0L	Adam Shead	13/9
DB	Demontre Hurst	44/31	0L	Daryl Williams	13/5
Р	Tress Way	44/0	FB	Aaron Ripkowski	13/0
LB	Joseph Ibiloye	43/7	RB	Dominique Whaley	11/7
LB	Jaydan Bird	43/0	DE	Chuka Ndulue	11/4
WR	Justin Brown	41/34	QB	Drew Allen	11/0
0L	Tyler Evans	39/28	QB	Blake Bell	11/0
DT	Jamarkus McFarland	38/14	DB	Joe Powell	9/0
DB	Javon Harris	35/12	0L	Tyrus Thompson	9/0
DE	David King	34/12	TE	Geneo Grissom	8/0
LB	Daniel Franklin	33/0	DB	Quentin Hayes	8/0
0L	Gabe Ikard	31/29	DT	Torrea Peterson	5/0
DB	Tony Jefferson	31/25	DE	Rashod Favors	5/0
LB	Corey Nelson	31/14	0L	Nila Kasitati	5/0
FB	Trey Millard	31/7		Trey Metoyer	4/4
DE	R.J. Washington	31/3		Sterling Shepard	4/1
Κ	Patrick O'Hara	31/0	TE	Brannon Green	4/0
DB	Aaron Colvin	30/17	DT	Jordan Phillips	4/0
WR	Kenny Stills	29/29	LB	Eric Striker	4/0
0L	Austin Woods	29/0	RB	Damien Williams	4/1
LB	Tom Wort	28/25	DT	Marquis Anderson	3/0
DT	Stacy McGee	28/15		Derrick Bradley	3/0
RB	Roy Finch	25/8	DB	Kass Everett	3/0
DB	Trey Franks	25/6		Durron Neal	3/0
0L	Bronson Irwin	25/4	LB	Frank Shannon	3/0
0L	Lane Johnson	24/16		LaColtan Bester	3/0
DT	Casey Walker	24/13	TE	Taylor McNamara	2/1
RB	Brennan Clay	24/4	0L	Ty Darlington	2/0
DB	Gabe Lynn	22/5	0L	Derek Farniok	2/0
FB	Marshall Musil	20/0	LB	P.L. Lindley	2/0
WR	Jaz Reynolds	19/6	DE	Mike Onuoha	2/0
DB	Lamar Harris	17/0	DB	Gary Simon	2/0
DB	Jesse Paulsen	17/0	DE	Charles Tapper	2/0
K	Mike Hunnicutt	16/0		Seth Carter	1/0
DB	Julian Wilson	15/1		Don Caudhill	1/0
LB	Caleb Gastelum	15/0	TE	John-Philip Hughes	1/0
LB	Aaron Franklin	14/0	DE	Nathan Hughes	1/0

ACTIVE SOONER STREAKS

179 - Games in which OU has scored
129 - Televised games
82 - Home sellouts
13 - Seasons in a bowl game
13 - Seasons OU won at least five Big 12 games
10 - Seasons in which at least three OU players drafted
6 - Seasons with OU player first team All-American

ALL-TIME WINS

	TEAM	RECORD	GAMES
1.	Michigan	898-312-36	1,246
2.	Texas	862-331-33	1,226
3.	Notre Dame	858-300-42	1,200
4.	Nebraska	850-351-40	1,241
5.	Ohio State	831-316-53	1,200
6.	OKLAHOMA	824-308-53	1,185
7.	Alabama	819-320-43	1,182
8.	Tennessee	797-348-53	1,199
9.	USC	783-313-54	1,151
10.	Georgia	752-401-54	1,207
	J.		,

ALL-TIME AP POLL LEADERS

5
)
б
5
6

POLL POSITION

In the 212 AP poll weeks since Bob Stoops became head coach ...

Weeks at No. 1	30
Weeks in the top 5	132
Weeks in the top 10	142
Total weeks	186
Longest streak	94
Weeks OU was unranked	28
Weeks OU was unranked in his first season (1999)	15
Weeks unranked in nine seasons prior to Stoops	79

OU BY THE NUMBERS

9,347 - Seats added to stadium in Stoops era

319 - TV games that showed OU 132 - Games held double-digit lead in Stoops era 135 - Wins since 2000 101 - Weeks ranked No. 1 by AP (leads nation) 90 - Years played in its current stadium, including 2012 64 - National award winners produced by OU 59 - NFL draft picks under Stoops 36 - Undefeated home seasons 37 - Scoring average under Stoops 33 - All-Americans under Stoops (2.5/year) 15 - States represented on Oklahoma roster 5 - OU has played in all five BCS games

Sooner Bests vs. Texas

Individual
Rushing yards
Touchdown Rushes6, Quentin Griffin, 2000
Longest Rush
Passing Yards
Touchdown Passes5, Sam Bradford, 2008
Longest Comp65, Eddie Crowder - Buddy Leake, 1953
Receptions 9, Corey Warren, 2009; Ryan Broyles, 2011
Receiving Yards190, Mark Clayton, 2003
Touchdown Receptions3, Manuel Johnson, 2008
All-Purpose Yards
Tackles21, Rod Shoate, 1974
Interceptions
Sacks3, Jimmy Wilkerson, 2001; Frank Alexander, 2011
Team
Rushing Yards 435, 1971
Passing Yards
Total Yards 552, 2003
Most Points Scored 65, 2003
Rushing Defense7, 2000
Passing Defense 14, 1963
Total Defense 70, 1985
Fewest Points Allowed 0, Five Times, MR 2004

Ties to the Teams

Sooners from Texas: 47 OU players hail from Texas, but none are from the city of Austin. OL Tyrus Thompson of Pflugerville (16 miles) lives closest to Austin, while LB P.L. Lindley and DT Jordan Wade of Round Rock (19 miles) are also from nearby. With the game being played at the Cotton Bowl, 22 OU players are natives of the Dallas/Fort Worth metro area.

Longhorns from Oklahoma: LB Demarco Cobbs (Tulsa, Tulsa Central); CB Josh Turner (Oklahoma City, Millwood); S Matthew Zapata (Stillwater, Stillwater)

10-Win Seasons

.

.

- OU leads the nation with 33 seasons in which the program has won 10 or more games.
 - **10-Win Seasons** Team 1. OKLAHOMA 33
- 2. Alabama 31 3. Michigan/Nebraska
- 26 24 5. Southern Cal
- Stoops' 10 double-digit win seasons in his first
- 13 as a head coach are unmatched among active FBS coaches.
- Since Stoops' first season in 1999, only Boise State and Virginia Tech (11) have more 10-win seasons than the Sooners (10).
 - Team 10-Win Seasons
 - 1. Boise State/Virginia Tech 11 10
 - 3. OKLAHOMA
- In the 13 seasons prior to Stoops' arrival, the Sooners registered just two 10-win seasons, doing it in 1986 & 1987 under Barry Switzer.

Red Zone Production

- Oklahoma is tied for eighth in the nation with a Red Zone scoring percentage of 95.2 percent. The Sooners have scored on 20 of 21 trips inside the Red Zone, including a perfect 5-for-5 in their last outing at Texas Tech (10/6).
- On defense, Oklahoma has allowed teams to score on 6 of 7 trips inside the Red Zone (86 percent). However, those 7 trips are tied with Alabama for fewest in the nation.

Tough Schedule in 2012

- Four games into the 2012 season and Oklahoma holds the sixth-toughest schedule in college football according to the cumulative opposition rankings on NCAA.org.
- The Sooners' past opponents are 7-4 on the year and their future foes are 22-10, bringing the combined record of OU opponents to 29-14 and a winning percentage of .674.

	Team	Opp. W-L	Opp. Win Pct.
1.	lowa State	28-11	.718
2.	California	34-14	.708
3.	Kentucky	31-14	.689
4.	Oklahoma State	28-13	.683
5.	Arizona	30-14	.682
6.	OKLAHOMA	29-14	.674

Bouncing Back

- Dating back to 2004, the Sooners are now 19-0 in games immediately following a regular season loss after a 41-20 win at Texas Tech (10/6). OU hasn't lost consecutive games in the same season since the final two contests of the 2003 campgain.
- The Sooners have never suffered back-to-back Big 12 conference losses under Stoops.

Topping Texas Tech

- Oklahoma snapped a three-game losing streak in Lubbock with its 41-20 win over Texas Tech (10/6). It's the team's first win on the road vs. Texas Tech since a 56-25 victory (11/22/03).
- Oklahoma's touchdown on its opening drive was the first offensive touchdown allowed by Texas Tech in the first guarter this season. Previously, the earliest a TTU opponent scored an offensive TD was 14:48 of the 2nd quarter against Northwestern State (9/1).
- Entering Saturday's game, Texas Tech had not allowed more than 14 points in a single contest (49-14 vs. New Mexico, 9/15/12). Oklahoma reached 14 points with 11:08 to go in the second quarter.



Team/Offensive Notes

SOONERS IN THE RANKINGS

50	UNENS			ILIII G.	·
Date	Record	AP	Coaches	Harris	BCS
Pre.	0-0	4	4	N/A	N/A
Sept. 3	1-0	5	5	N/A	N/A
Sept. 9	2-0	5	5	N/A	N/A
Sept. 16	2-0	6	5	N/A	N/A
Sept. 23	2-1	16	15	N/A	N/A
Sept. 30	2-1	17	14	N/A	N/A
0ct. 7	3-1	13	10	N/A	N/A
0ct. 14					
0ct. 21					
0ct. 28					
Nov. 4					
Nov. 11					
Nov. 18					
Nov. 25					
Dec. 2					
Final					

OKLAHOMA COACHING STAFF

- During Bob Stoops' tenure at OU, six of his assistant coaches have gone on to become head coaches at other FBS programs.
- Four former Stoops' assistants are now head coaches: Mike Leach (Washington State), Bo Pelini (Nebraska), Kevin Sumlin (Texas A&M) and Kevin Wilson (Indiana).
- This season, Mike Stoops returns to
 Oklahoma as the defensive coordinator,
 while Tim Kish joins the program as
 assistant defensive coordinator.
- Three current assistants played for Oklahoma, including Jackie Shipp (1980-83), Cale Gundy (1990-93) and Josh Heupel (1999-00).
- OU's coaches have a cumulative 63 years on the sidelines in Norman and 192 years experience total.

Bob Stoops (f)Head CoachMike Stoops (f)Assoc. HC/Def. Coord./DBBobby Jack Wright (f)Asst. HC/ST Coord./DEJay Norvell (pb)Co-Off. Coord./WRJosh Heupel (pb)Co-Off. Coord./QBCale Gundy (f)Recruit. Coord./RBTim Kish (f)Asst. Def. Coord./LBJackie Shipp (f)Defensive LineJames Patton (f)Centers/Offensive GuardsBruce Kittle (f)Tackles/Tight Ends(f) - on field, (pb) - in pressbox

Taking on the Top-Ranked Defense

Texas Tech entered last Saturday's contest (10/6) with the nation's top-ranked defense, but Oklahoma was not fazed. Consider this from OU's 41-20 victory:

- TTU allowed just 43 points in its first four games combined and no more than 14 in any contest.
 Oklahoma had 14 points by 11:08 of the second quarter.
- Oklahoma's touchdown on its opening drive was the first offensive touchdown allowed by Texas Tech in the first quarter this season. Previously, the earliest a TTU opponent scored an offensive TD was 14:48 of the 2nd quarter against Northwestern State (9/1). The Red Raiders had allowed only 9 second-half
- points total this season. Oklahoma scored 17 in the third quarter.
- Tech had allowed just one rushing touchdown entering the game. Blake Bell scored two for OU.
- Oklahoma went well beyond Texas Tech's season averages entering the game:

Stat (NCAA Rank)	First Four Games	00
Total Defense (1)	167.5	380
Pass Defense (1)	82.0	259
Pass Eff. Defense (1)	76.4	133.4
Scoring Defense (5)	10.8	41
Rush Defense (12)	85.5	121

Conference Domination

- The Sooners were picked to finish first in the Big 12 preseason media poll.
- Oklahoma has won seven Big 12 Conference titles (2000, 02, 04, 06, 07, 08, 10), twice as many as the next closest program in the league (Texas).
- Since 2000, Oklahoma is 79-18 (.814) in Big 12 play, the best mark in the conference. Texas is next with a 74-23 (.763) record.
- Among BCS-automatic qualifier conference teams, Oklahoma has the best conference winning percentage, with the next-best records at USC of the Pac-12, which has a 65-20 (.765) conference record since 2000 and Virginia Tech of the ACC (70-22, .761).

Preseason Rankings

- Oklahoma entered the first week of the season ranked No. 4 (*USA Today* and AP).
- Since 2000, OU has been ranked in the preseason polls all 13 seasons.
- The following is where OU has been ranked in the preseason and how the team finished in each of the past five seasons:

Year	Start	Finish
2011		16
2010	7	6
2009		26
2008		5
2007	8	8

Of the Sooners' 12 opponents this season, seven were ranked in the AP preseason poll. West Virginia (No. 11) is the highest-ranked foe, followed by Texas (15), Oklahoma State (19), TCU (20) and Kansas State (22). Notre Dame and Baylor each received votes.

SOONERSPORTS.COM

2012 Team Captains

This season's team captains are OL Gabe Ikard (Jr.), QB Landry Jones (Sr.), DE David King (Sr.), FB Trey Millard (Jr.) and P Tress Way (Sr.).

Non-Conference Success

With wins over UTEP (9/1) and Florida A&M (9/8), Oklahoma has now won 12 straight non-conference games dating back to the 2009 season and is 50-12 all-time under Bob Stoops against teams outside of the Big 12.

About the Offense

- Under Bob Stoops, OU has produced career leaders in passing, receiving, total offense and all-purpose yards, four top-10 career rushers and season record holders in rushing, passing, total offense and receiving yards.
- Stoops-led Sooner teams have set 66 offensive school records.
- OU has scored in 179 straight games since 11/7/98.
- Since Stoops' arrival, OU has scored 6,501 points an average of 36.9 per game.
- Oklahoma is the highest scoring college program in history. In 1,185 games, the Sooners have scored 32,085 points. Michigan is next at 30,895 points in 1,249 games.

Prolific Passer

•

One doesn't need to look far to see where Landry Jones ranks in NCAA and Big 12 annals (pages 12-13), but there are other notes to know about OU's QB:

- With the victory over Texas Tech (10/6), Landry Jones now owns a 32-9 (.780) record as a starter and is tied with QB Steve Davis (1973-75) for the most wins in school history.
- Jones' two touchdown passes against TTU makes him one of 3 players in Big 12 history and one of 23 in NCAA history to have 100 TD passes and 13,000 passing yards in his career.
- Jones currently ranks fourth in the Big 12 with 257.8 passing yards per game and sixth with 245.5 yards of total offense per game.

Wide Open

•

•

- Junior wide receiver Kenny Stills has had an impressive start to the 2012 campaign. He leads the team with 344 receiving yards and three touchdowns on 29 catches.
- His 87.2 receiving yards per game rank fifth in the Big 12 and 28th in the NCAA, while his 7.2 receptions per game is 14th in the country and fourth in the conference.
- Going over the 100-yard mark in his first two games of the year, Stills now has five career 100-yard receiving games, moving Stills ahead of Eddie Hinton for fifth all-time at OU.

OKLAHOMA'S RECORD		
	2012	Stoops
August	0-0	4-0
September	2-1 1-0	40-6
October November	1-0 0-0	44-11 40-10
December	0-0	40-10 10-3
January	0-0	4-5
Total	3-1	142-35
In Conference	51	112 55
at home	0-1	44-3
on the road	1-0	32-14
neutral (includes Big 12 Champ.)	0-0	16-6
Total	1-1	92-23
In Non-Conference		
at home	1-0	34-1
on the road	1-0	9-4
neutral (includes bowls)	0-0	7-7
Total	2-0	50-12
Versus Ranked Opponents	0.1	14.1
at home on the road	0-1 0-0	14-1
neutral (includes postseason)	0-0	11-7 19-12
Total	0-0	44-20
In Games	01	77 20
decided by 7 pts or less	0-1	22-18
decided by 3 pts or less	0-0	9-10
decided by 14 points or more	2-0	104-10
decided by 28 points or more	1-0	64-3
When Scoring		
less than 20 points	0-1	9-16
20+ points	3-0	133-19
30+ points	2-0	114-6
40+ points	2-0	72-1
50+ points	1-0	38-0
60+ points	1-0	17-0
When Allowing	1-0	F.C. 1
10 or fewer points 20 or fewer points	1-0 3-0	56-1 99-6
25+ points	0-0	23-23
With	00	25 25
less than 300 yards	0-0	10-8
400+ yards total offense	2-0	95-10
500+ yards total offense	1-0	52-2
600+ yards total offense	1-0	16-1
less than 100 yards rush	0-1	25-17
100+ yards rushing	3-0	117-18
150+ yards rushing	2-0	82-8
200+ yards rushing	2-0	53-1
250+ yards rushing	1-0	24-0
100-yard rusher	2-0	68-6
100-yard rusher/receiver	2-0	28-0
less than 200 yards pass	0-0 1-0	32-9
300+ yards passing 350+ yards passing	0-0	60-11 35-5
400+ yards passing	0-0	15-2
450+ yards passing	0-0	4-0
300-yard passer	0-0	52-8
400-yard passer	0-0	11-2
no turnovers	1-0	33-2
When Allowing		
less than 200 total yards	0-0	25-1
less than 300 total yards	2-0	85-4
less than 400 total yards	3-1	124-17
400+ yards total offense	0-0	18-18
less than 100 yards rush	2-0	81-5
100+ yards rush	1-1	61-30
less than 100 yards pass	1-0	26-1
less than 200 yards pass	2-1	80-7
less than 300 yards pass	2-1 0-0	129-23 12-12
300+ yards pass	0-0	12-12

Stills' 68-yard touchdown reception in the first quarter against UTEP (9/1) was the longest of his career, surpassing the 58-yarder he had vs. Texas Tech (11/13/2010), and it was the longest pass play for OU since since Jones hit Cameron Kenney for an 86-yard touchdown at Oklahoma State (11/27/10). Among active players in the NCAA, Stills ranks No. 9 in receiving yards per game (68.2), No. 15 in receptions (151), tied for No. 16 in TD receptions (16) and No. 17 in receiving yards (1,979).

Shepard Shines in First Start

.

•

•

•

•

Sterling Shepard started for the first time in his Sooner career against Kansas State (9/22) and set career highs with seven receptions for 108 yards, leading all receivers.

Shepard became the seventh freshman in OU history to go over 100 yards receiving. OU freshmen have accomplished the feat eight times overall. Ryan Broyles was the previous freshman to do so, gaining 141 yards at Cincinnati (9/6/08).

Shepard's 108 receiving yards ties him with Mark Clayton (vs. Baylor, 10/20/01) and Tinker Owens (vs. Nebraska, 11/23/72) for fourth-most receiving yards by a freshman.

Williams Continues to Wow

- A transfer from Arizona Western, junior running back Damien Williams made his presence felt in his brief time at Oklahoma.
- With an average of 85.2 rushing yards per game, Williams is third in the Big 12 and ranks 50th in the nation.
- Williams showed an additional element to his game against Texas Tech (10/6) by catching a career-high six passes for 82 yards, including a 38-yard reception, in his first career start.
- After finishing with 10 carries for 103 yards and a touchdown at UTEP (9/1) in his OU debut, Williams gained 156 rushing yards and four touchdowns against Florida A&M (9/8).
- Williams' 156 total yards rushing were the most in home debut in Oklahoma history, surpassing Dominique Whaley's 131 yards vs. Tulsa (9/3/11). Williams is the first Sooner to score at least one touchdown in each of the first two games of his career since Ryan Broyles did so against Chattanooga (9/6/08) and Cincinnati (9/13/08). Williams is the first Sooner to register 100-yard
- williams is the first sooner to register 100-yard rushing games in each of the first two games of his OU career since Adrian Peterson rushed for 100 yards against Bowling Green (9/4/04) and 117 against Houston (9/11/04).
- Williams had the first back-to-back 100-yard rushing games for OU since DeMarco Murray did so against Texas (115 yards, 10/2/10) and Iowa State (112 yards, 10/16/10).

His 89-yard TD run was the longest since DeMarco Murray's 92-yarder against Utah State in (9/14/07) and ties for the seventh-longest run play in school history.

Belldozer Returns

•

•

•

•

- After rushing for 13 touchdowns last season, Blake Bell and the Belldozer package has returned in 2012.
- Bell has scored three rushing touchdowns on the season, including two last week at Texas Tech (10/6). It was the fifth career multi-TD game for Bell.
- Against Florida A&M (9/8), Bell saw the most passing action of his career as he completed 4 of 5 passes for 61 yards.
- In the season opener at UTEP (9/1), Bell rushed 4 times for 26 yards, with all 4 rushes resulting in first downs.

Sooner Firsts

- Justin Brown's 13-yard touchdown reception against Texas Tech (10/6) was his first since joining the Sooners. He scored three touchdowns through the air in his three-year career at Penn State.
- Highly-touted freshman Durron Neal recorded the first two receptions of his career against Text Tech (10/6), finishing with 38 receiving yards.

About the Defense

- Oklahoma has ranked in the top 16 in the nation in total defense eight of the last 11 years.
- OU has forced at least one turnover in 153 of 177 games over the last 14 seasons - 86% of games played in that span.
- The Sooner defense has at least one interception in 73% of its games (130 of 177) over the last 14 years.
- Oklahoma has 13 shutouts under Bob Stoops.
- Under Stoops, the Oklahoma defense has
 surrendered an average of just 18.3 points per game.
- The defense has allowed less than 100 rushing yards per game in five of the last 11 seasons.
- In 2012, Oklahoma has permitted only 24 secondhalf points through its first four games.
- In 16 quarters of play, OU has posted shutouts in eight of them. Kansas State had scored in all 12 quarters entering Saturday's game (9/22), but were shutout in both the first and third quarters by OU.

Back to the Future

•

- OU associate head coach and defensive coordinator Mike Stoops is back on the Sooner coaching staff after guiding the OU defense from 1999-03.
- In his first stint in Norman, four of Stoops' five defenses finished No. 7 or better nationally in scoring defense and in the top 10 for total defense.

Defensive/Special Teams Notes

STOOPS' ERA DEFENSIVE TDs

2012

2011	
Jamell Fleming	. 56-yd FR vs. Texas (10/8)
David King	. 19-yd FR vs. Texas (10/8)
Demontre Hurst	55-yd INT vs. Texas (10/8)
Tom Wort	-vd FR vs. Ball State (10/1)

2010

Tony Jefferson.....22-yd INT vs. Connecticut (1/1/11) Jamell Fleming. . 55-yard INT vs. Connecticut (1/1/11) Ronnell Lewis 12-yard INT at Baylor (11/20)

2009

Brian Jackson52-yard FR vs. Texas A&M (11/14) Dominique Franks 85-yard INT at Kansas (10/24) Frank Alexander.. FR in end zone vs. Idaho State (9/12)

2008

Dominque Franks.... 39-yard FR at Texas A&M (11/8) Domingue Franks.... 18-yard INT vs. Nebraska (11/1)

2004

2003

Derrick Strait...... 17-yd. FR vs. Texas A&M (11/8) Jonathan Jackson...... 21-yd. INT vs. Texas (10/11)

2002

Antonio Perkins 50-yd. INT vs. UTEP (9/14) Michael Hawkins 45-yd. INT vs. UTEP (9/14)

2001

Teddy Lehman 2-yd. INT vs. Texas (10/6) Roy Williams 18-yd. FR vs. Kansas State (9/29) Rocky Calmus 14-yd. FR vs. North Carolina (8/25) Derrick Strait..... 47-yd. INT vs. North Carolina (8/25)

2000

J.T. Thatcher	85-yd. INT vs. Texas Tech (11/18)			
Torrance Marshall	Torrance Marshall 41-yd. INT vs. Texas A&M (11/11)			
Derrick Strait	32-yd. INT vs. Nebraska (10/28)			
Rocky Calmus	41-yd. INT vs. Texas (10/7)			
Roy Williams	35-yd. INT vs. UTEP (9/2)			
1999				

Mike Woods43-yd. INT vs. Oklahoma State (11/27)

- From 2000-03, Stoops' defenses also finished in the top 25 in pass defense and rush defense every season and in pass efficiency defense and turnovers forced twice.
- In addition, Stoops is the only coach to have an athlete win both the Nagurski and Thorpe awards in the same season, doing so twice with Roy Williams in 2001 and Derrick Strait in 2003.

Third-Down Defense

- Under Bob Stoops' tenure, no program has been better at stopping foes on third down than OU, limiting teams to an FBS-best 30.5 percent success rate since the start of the 1999 season.
- The Oklahoma defense posted the No. 5 third down defense in the nation in 2011, allowing just 60 conversions in 196 attempts (30.6%).
- . In home games, no team was better in the category than OU's 20.2% mark in 2011.
- The Sooners have consistently been at the top of the rankings in third-down defense, ranking No. 11 two seasons ago and No. 3 in 2009.

No Passing Zone

- Oklahoma ranks ninth in the nation in passing defense, yielding just 160.5 yards per game.
- The OU defense held UTEP to just 48 yards passing in the season opener (9/1), the fewest passing yards allowed by the Sooners since Oklahoma State had 47 (11/28/2009).
- The 48 passing yards allowed were the secondfewest in the FBS' opening week and the best for a team facing a fellow FBS opponent.
- Under Bob Stoops, the Sooners are 26-1 when limiting teams to 100 yards passing or less and 10-1 when teams pass for 50 yards or less.

Intercepting the Red Raiders

.

.

- Oklahoma entered the Texas Tech game (10/6) with 1 interception on the season, but recorded 3 against the Red Raiders.
- It was the most interceptions by OU since it had 3 vs. Texas A&M (11/5/2011). It was just the second time in the career of Texas Tech's Seth Doege that he threw three picks in a game.
- Defensive tackle Jamarkus McFarland got it started by intercepting the first pass of his career in the first quarter. It was the first INT by an OU defensive lineman since defensive end Ronnell Lewis picked off a pass vs. Texas A&M (11/5/2011).
- Aaron Colvin intercepted the first pass of his career in the second quarter.

Javon Harris intercepted his second pass of the season (the fifth of his career) and returned it 46 yards for a touchdown. It was his first career defensive touchdown and the first by an OU player since Demontre Hurst had a 55-yard pick six against Texas (10/8/2011).

Support in the Secondary

- Tony Jefferson totaled 14 tackles against Kansas State (9/22), the most tackles by a Sooner since defensive back Quinton Carter had 17 tackles vs. Texas Tech (11/13/10).
- Jefferson (14) and Javon Harris (career-high 12) became the first OU defensive backs to both have double-digit tackle totals in the same game since Jemell Fleming and Jonathan Nelson accomplished the feat against Texas A&M (11/6/10).
- Jefferson is 11th in the Big 12 with an average of 7.5 tackles per game, while Harris is not far behind in 18th place with 6.5 stops per game.

Defensive Shutout

- In the opener at UTEP (9/1), the OU defense held the Miners' offense scoreless, marking the first time OU kept an opposing offense off the board since a 52-0 win vs. Iowa State (10/16/10).
- During Mike Stoops' first tour of duty as OU's defensive coordinator from 1999-03, the Sooners pitched six shutouts.

Date	Opponent	Score
9/11/1999	Indiana State	49-0
11/6/1999	Missouri	37-0
11/3/2001	Tulsa	58-0
8/30/2002	at Tulsa	37-0
9/14/2002	UTEP	68-0
11/8/2003	Texas A&M	77-0

Defensive TDs at 43 in Stoops Era

- With a defensive touchdown at Texas Tech (10/6/12), Oklahoma now has 43 in Bob Stoops' 13+ seasons.
- Thirteen of those touchdowns came via a fumble return.
- The defense has scored at least one touchdown in all of Stoops' first 14 seasons, including one in 2012.
- The four defensive scores last season were one shy of the most in Stoops' tenure. OU had five touchdowns on defense in 2007, 2001 and 2000.

SPECIAL TEAMS SCORING PLAYS

During	the	Stoops	era	
--------	-----	--------	-----	--

2010

Fumble on KOR out of end zone at Baylor (11/20) (safety) Corey Nelson blocked punt at Texas A&M (11/6) (safety) Javon Harris blocked punt vs. Colorado (10/30) (safety)

2009

R. Broyles 87-yd. PR vs. Oklahoma State (11/28) (TD)
 C. Whitson 2-yd. run, faked FG (1st dn) at Miami (10/3)

2008

Ryan Broyles 68-yard PR vs. Kansas State (10/25) (TD)

2007

DeMarco Murray 91-yard KOR vs. Baylor (11/10) (TD)
DeMarco Murray 81-yard KOR vs. Tulsa (9/20) (TD)

2006

Juaquin Iglesias 88-yard KOR vs. Baylor (11/18) (TD)
 Jason Carter blocked punt vs. Missouri (10/28) (safety)
 Reggie Smith 61-yard PR vs. Middle Tenn. (9/23) (TD)

2005

• C. Freeby pitch to G. Hartley for 6-yard rush vs. Nebraska (10/29) (1D)

C. Freeby 4-yd pass to R. Dennison FP vs. Kansas (1D) (10/15)
 Fake punt, J.D. Runnels 6-yard run vs. Texas (10/8)

2004

• Mark Clayton 50-yard PR vs. Oklahoma State (10/30) (TD) • Antonio Perkins 51-yard PR vs. Houston (9/11) (TD)

2003

Trey DiCarlo recovered own onside kick at Colo. (10/25)
Antonio Perkins 69-yard PR vs. Missouri (10/18) (TD)
Mark Bradley 100-yard KOR vs. Iowa State (10/4) (TD)
Antonio Perkins three PR for TD (74, 84, 65) vs. UCLA (9/20)
Faked PAT, Matt McCoy rush vs. Fresno State (9/13) (2 pt.)
• B. Ferguson 22-yard pass to M. Thompson vs. Alabama (9/7) (1D)

2002

Antonio Perkins 51-yard PR vs. Wash. St. (1/1/03) (TD)
 Will Peoples recovered BP vs. Texas Tech (11/23) (TD)
 Terrance Simms recovered BP vs. Iowa State (10/19) (TD)
 Fake FG, C. Chester 14-pass fr. H M. McCoy vs. MU (10/5) (TD)
 Antonio Perkins 82-yard PR vs. UTEP (9/14) (TD)
 Antonio Perkins 91-yard PR vs. Tulsa (8/30) (TD)

2001

Fake FG, K Tim Duncan 10-run vs. Texas A&M (11/10) (TD)
 Fake P, H. Wall 33-pass fr. A. Savage vs. KSU (9/29) (TD)
 Antwone Savage 88-yard KOR vs. N. Carolina (8/25) (TD)

2000

• J.T. Thatcher 60-yard PR vs. Baylor (11/4) (TD) • J.T. Thatcher 66-yard PR vs. Arkansas State (9/9) (TD)

1999

• Brandon Daniels 89-yd. KOR at Notre Dame (10/2) (TD)		
• Fake FG, K T. Duncan 4-pass fr. P. Fletcher vs. Texas (10/9) (TD)		
S. Littrell 41-run on faked punt vs. Texas A&M (10/23) (1D)		
Jarrail Jackson 70-yard PR vs. Missouri (11/6) (TD)		
• J.T. Thatcher 81-yard PR vs. Oklahoma State (11/27) (TD)		

About the Special Teams

Oklahoma's special teams under Bob Stoops ...

- There have been 29 special teams touchdowns.
- Those 29 have come via five different kinds of plays -- punt returns, fake field goals, blocked punts, kickoff returns and a fake punt. Special teams also owns four safeties in that span.
- Oklahoma has returned six kickoffs and 14 punts for touchdowns.
- Oklahoma has blocked 28 kicks.

Many Happy Returns

Information on returns during the Stoops era ...

- Kickoff Returns --109 returns of 25 yards or more with eight touchdowns.
- Punt Returns -- 69 returns of 15 or more yards with 16 touchdowns.
- Interception Returns -- 92 returns of 10 or more yards with 25 touchdowns.
- Fumble Returns -- 8 returns of 15 or more yards with 12 touchdowns.

Way Good at Punter

- Tress Way is third among active punters in the NCAA's FBS with 213 career punts and 9,344 total punt yards.
- Way also ranks No. 6 among active punters in the NCAA with a 43.9 yards per punt average.
- His career average currently ranks No. 1 in OU history with a season left to play, just ahead of Jeff Ferguson (1998-01) at 42.5 ypp.
- This season, Way ranks 21st in the NCAA with an average of 43.5 yards per punt.
- Tress Way kicked a 71-yard punt in the first quarter at Texas Tech (10/6), a season long. It surpassed a 54-yarder he had at UTEP (9/1) and ties as the third-longest of his career.
- Way now has four career punts of 70+ yards.
- Way's 58.8 avg. vs. Oklahoma State (11/28/09) is the highest in a game in program history.
- In 2011, Way has played a central role in field position with 34 of 63 punts downed inside the 20. Only six of Way's punts resulted in a touchback.

Hunnicutt Through the Uprights

Returning kicker Michael Hunnicutt is in his second season as the Sooners' field goal kicker.

- This season he has made 5-of-6 field goal tries with a long of 38 against UTEP (9/1). After missing a 44-yarder to start the year, he has made his last five successfully.
- Against both Texas Tech (10/6) and Kansas State (9/22), Hunnicutt made two field goals. That

gives him six multi-field goal game in his career. He is now 26-of-30 in his career.

- As a freshman, Hunnicutt made 21 field goals, tying the OU single-season record set by Tim Duncan in 2001.
- The total also tied him for the 13th-most conversions in the nation in 2011.
- His 118 total points (21 FG, 55 PATs) ranked No. 10 on the OU season scoring list.
- Hunnicutt broke the OU freshman field goal record (16, Trey DiCarlo, 2002) and tied the OU freshman scoring record (Jimmy Stevens, 2008).
- Hunnicutt became the first kicker in OU history to hit four field goals in two different games (Kansas, 10/15/11; Iowa State, 11/26/11).
- Among kickers who made 20 or more field goals last season, Hunicutt ranked ranked No. 5 with an 87.5 (21-of-24) conversion percentage.

What Can Brown Do For You?

- Senior wide receiver Justin Brown has shown his playmaking ability on both offense and special teams in 2012.
- Brown ranks seventh in the NCAA with an average of 18.4 yards per punt.
- Brown returned three punts for a career-high 102 yards against Florida A&M (9/8), which tied for the 19th-most punt return yards in a game in Oklahoma history and is the 10th-best performance so far in the 2012 college football season.
- Brown's 102 total punt return yards made him the 12th player under Stoops with 100 or more punt return yards in a game and the first player since Ryan Broyles had 209 yards vs. Oklahoma State (11/28/09) to do so.
- A 62-yard punt return in the second quarter was a career long for Brown, besting a 43-yard return earlier in the game in the first quarter. It was the longest by a Sooner since Ryan Broyles' 87-yard punt return vs. Oklahoma State (11/28/09).
- Brown became the 11th player in OU history to have three separate plays of 40 yards or more (46-yard reception, 43-yard punt return, 62-yard punt return) and the first since Ryan Broyles had two punt returns and a reception of over 40 yards against Oklahoma State (11/28/09). It's the 12th time an OU player has accomplished the feat overall.

Best Program of the BCS Era

The Sept. 17, 2012, "Franchise Issue" of *ESPN The Magazine*, sought to find the best program in the BCS era. Sooners fans will be pleased with the results as Oklahoma was chosen as the No. 1 team.



Top 5 Progams of the BCS Era

- 1. OKLAHOMA
- 2. Ohio State
- 3. Alabama
- 4. LSU
- 5. Texas

ESPN the Magazine created three major categories of FBS success (on-field success, off-field success, traditions of success), then split them into nine factors (see below). Oklahoma ranked near the top in almost every category:

- Strength of Schedule (No. 1) Average strength of schedule since 2003.
- Stadium Edge (No. 2) SportsNation poll results for game-day experience; home win percentage; differential between home and road win percentages.
- Title Track (No. 2) National titles [since 1936, emphasizing BCS era]; BCS bowl bids and wins; league titles; years in final AP Top 25 poll and AP top 10.
- Head Coach (No. 3) Tenure [CFB and NFL]; winning percentage; average turnover margin and average penalties per game [all since 2001].
- Player Success (No. 7) NFL draft picks
 [weighted by round]; Heisman winners [all].
- Recruiting (No. 10) Total ESPN 150 signees [since 2007].
- Football Revenue (No. 12) 2010 figures, per U.S. Department of Education.
- Academics (No. 33) US News and World Report ranking in 2012; Academic Progress Rate in 2010-11.
- NCAA Violations (Grade: B) Grade based on severity of sanctions since 1998.



THE PROGRAM

- Oklahoma's all-time record stands at 824-308-53 (.717) in 117 seasons.
- Since WWII, OU leads the nation with 579 victories.
- The Sooners have captured seven national championships (1950, 1955, 1956, 1974, 1975, 1985, 2000).
- OU has 45 bowl appearances (No. 7 nationally) with 27 bowl victories (No. 4 nationally) and an all-time record of 27-17-1 (.611).
- OU has 43 conference championships, including seven Big 12 titles overall (no other school has more than three).
- Oklahoma is the only program in FBS history to have four coaches with 100 or more wins.
- With a 69-13 win over Florida A&M (9/8/12), Oklahoma became the first program in college football history to break the 32,000-mark in all-time points scored (32, 035). No program has scored more points than OU.
- OU has 153 All-Americans and 73 consensus All-Americans, including NCAA career receptions leader Ryan Broyles in 2011.
- Under Stoops, OU has had 33 All-Americans, including 23 consensus. Of the 33 players, 15 were on offense, 16 on defense and two on special teams representing 14 different positions.
- Oklahoma boasts five Heisman winners. Sooners have also won the Bednarik (1), Butkus (4), Camp (4), Lombardi (3), Maxwell (2), Nagurski (2), O'Brien (3), Outland (5), Tatupu (1), Thorpe (3) and Unitas (1).

Sooner teams have gone undefeated 14 times in program history, the first in 1896 and the latest in 2000.

- Oklahoma's 47-game win streak from 1953-57 is still the NCAA D-I record.
- Oklahoma has had 102 Academic All-Big 12 honorees under Stoops.
- The Sooners have gone 78-3 at home in Stoops' 14 seasons. In all, Oklahoma has won 81 percent of its home games since Gaylord Family – Oklahoma Memorial opened in 1923.
- Oklahoma has played in front of 81 consecutive home sellouts every game of Stoops' tenure.
- Including the seven Sooners picked in the 2012 NFL Draft, OU has had 357 players picked alltime in the draft.
- Oklahoma has 42 first-round picks, including three No. 1 overall selections.
- In 2010, Sooners were chosen with three of the first four picks in the draft, with QB Sam Bradford at No. 1, DT Gerald McCoy at No. 3 and OT Trent Williams at No. 4.
- Bob Stoops' career average of 10.7 wins per year is tops among active FBS head coaches with at least 10 years of experience.
- Stoops is the only active head coach on the FBS level to have reached a bowl game in each of his first 13 seasons. Georgia's Mark Richt (11) comes in second.
- Of the 13 bowls, eight have been BCS bowl games and four have been for the BCS title.

GAYLORD FAMILY -**OKLAHOMA MEMORIAL STADIUM**

• • • • • • • • • • • • • • • • • • • •	
Field Name	Owen Field
Field	Natural Grass
Official Capacity	
Capacity Rank (nation)	15th
Capacity Rank (Big 12)	2nd
First Year	1923
OU's Record at Stadium	
Record Under Stoops	
Most Consecutive Wins	
Sellout Streak	

SCORING MARGIN AT HOME

Year	OU	Opp.	Margin
2012	. 44.0	18.5	+25.5
2011	. 42.0	20.0	+22.0
2010	. 40.8	13.7	.+27.1
2009	. 46.0	7.8	.+38.2
2008	. 52.7	19.7	+33.0
2007	. 52.9		.+ 39.9
2006	. 35.3	12.2	+23.1
2005	. 33.2		+12.0
2004	. 38.8	11.7	+27.1
2003	. 50.3	11.4	+38.9
2002	. 45.3	11.7	+33.6
2001	. 35.9	16.7	+19.2
2000	. 39.0	13.0	+26.0
1999	. 44.4	4.6	+39.8

14-1 AT HOME AGAINST RANKED FOES UNDER STOOPS

Prior to a 24-19 loss to No. 15 Kansas State (9/22), Oklahoma had won 14 straight games against ranked teams at home, a streak that began in head coach Bob Stoops' first season. OU had outscored its opponents by an average score of 43-16 entering the matchup against the Wildcats.

0/22/12 #15 Vanage State	10 24
9/22/12#15 Kansas State	
9/11/10#17 Florida State	47-17
11/28/09#11 Oklahoma State	27-0
11/22/08#2 Texas Tech	65-21
10/18/08#16 Kansas	45-31
9/27/08 #24 TCU	35-10
10/13/07#11 Missouri	41-31
11/1/03 #14 Oklahoma State	52-9
10/18/03 #24 Missouri	34-13
11/23/02 #24 Texas Tech	60-15
11/2/02#13 Colorado	27-11
10/19/02#9 lowa State	49-3
9/29/01#11 Kansas State	38-37
10/28/00#1 Nebraska	31-14
10/23/99#13 Texas A&M	51-6

TOP TEN CROWDS

Attn.	Opponent (Result)	Date
85,709	Texas A&M (W, 41-25)	11/5/11
85.646	Texas Tech (W, 65-21)	11/24/08
85,630	Florida State (W, 47-17)	9/11/10
85,606	Oklahoma State (W, 27-0)	11/28/09
85,547	Missouri (W, 38-28)	9/24/11
85,357	Miami (W, 51-13)	9/8/07
85,313	Texas Tech (W, 34-24)	11/4/06
85,276	Kansas State (L, 24-19)	9/22/12
85,241	Kansas (W, 45-31)	10/18/08
85,238	Oklahoma State (W, 49-17) .	11/24/07

GAYLORD FAMILY – OKLAHOMA MEMORIAL STADIUM

Home Dominance Under Stoops Records

- The Sooners are 78-4 on Owen Field under Stoops.
- OU is 67-4 when ranked and 11-0 when unranked at home.
- Oklahoma is 34-1 in non-conference games at home under Stoops and 44-3 in Big 12 games.
- OU is 47-0 under Stoops when scoring 40 points or more at home and 35-0 at home when allowing 10 points or fewer.

Streaks

- Oklahoma has wins over top 10 teams including No. 1 Nebraska (2000), No. 2 Texas Tech (2008) and No. 9 Iowa State (2002) during that time.
- From 2005-11, Oklahoma won 39 straight home • games, a stadium record.
- The streak was the fifth-longest home win streak in the modern football era. OU has been sold out at home for every game of the Stooops era, a school-record of 82 consecutive games.
- Under Stoops, OU won its first 17 home games stretching almost over his first three seasons from 1999-01.
- The Sooners also had a 19-game streak under Stoops from 2002-04.

Margin of Victory

- The Sooners have posted 10 shutouts against incoming opponents, including three against Big 12 foes.
- Oklahoma's biggest wins are a 77-0 defeat of Texas A&M (11/8/03) and a 68-0 win over UTEP (9/14/02).
- OU's average margin of victory at home has been 22 points or higher each of the past six seasons and 11 of 13 seasons under Stoops.
- OU's four losses at home in the last 14 seasons have come by a combined 18 points.
- Only one game has gone into overtime, a 37-30 OU win vs. Baylor (10/22/05).

Attendance Lately

- In 2011, Oklahoma ranked No. 13 nationally in average attendance at 85,161.
- OU's average attendance last season was 103.7% of Memorial Stadium's official capacity.
- Only Oregon, TCU, Nebraska and Texas A&M had • higher percentages over capacity.
- In 2011, OU's win over Texas A&M drew the highest • attendance in stadium history at 85,709.

Record-Setting Attendance

- Oklahoma has drawn 6,282,300 fans for Bob Stoops' 82 home games (started in 1999) and all have been sold out.
- The current string of sellouts is the longest in school history, eclipsing a mark of 69 from 1971-84.
- In 2011, Oklahoma fans set a record for average season attendance at 85,161.
- OU has exceeded the seating capacity of 82,112 at Gaylord Family - Oklahoma Memorial Stadium in 50 straight games.
- The top nine seasons for home attendance at Oklahoma have been during Stoops' tenure as head coach.
- Of the top 10 crowds at Gaylord Family -Oklahoma Memorial Stadium, all have come in the past six years.

Home Winning Percentage

Since the start of the 1999 season, Bob Stoops' first sesaon at OU, Oklahoma is second nationally in home winning percentage at .951, holding a record of 78-4 over that span.


	Team	Record	Win %
1.	Boise State	81-2	.976
2.	OKLAHOMA	78-4	.951
3.	TCU	69-8	.896
4.	Virginia Tech	77-12	.865
5.	Ohio State	82-13	.863





CAREER RECORD WATCH

Rec	eptions			
1.	Ryan Broyles	2008-11	349	
6.	Trent Smith	1999-02	164	
7.	Antwone Savage	1999-02	157	
8.	KENNY STILLS	2010-pres.	151	
Rec	eiving Yards			
1.	Ryan Broyles	2008-11	4,586	
4.	Malcolm Kelly	2005-07	2,285	
5.	Antwone Savage	1999-02	2,009	
6.	KENNY STILLS	2010-pres.	1,979	
Tou	chdown Receptio	ns		
1.	Ryan Broyles	2008-11	45	
5.	Juaquin Iglesias	2005-08	19	
6.	Manuel Johnson	2005-08	17	
	Travis Wilson	2002-05	17	
8.	Trent Smith	1999-02	16	
	KENNY STILLS	2010-pres.	16	
Net Punting Average				
Net	Punting Average			
Net 1.	Punting Average TRESS WAY	2009-pres.	43.9	
		2009-pres. 1998-01	43.9 42.5	
1. 2.	TRESS WAY	1998-01		
1. 2.	TRESS WAY Jeff Ferguson ks by a Linebacker Rocky Calmus	1998-01		
1. 2. Sac	TRESS WAY Jeff Ferguson ks by a Linebacker Rocky Calmus	1998-01 r	42.5	
 1. 2. Sac 1. 	TRESS WAY Jeff Ferguson ks by a Linebacker Rocky Calmus Rufus Alexander 5 players	1998-01 r 1998-01 2002-06 multiple	42.5 14.0 10.5 7.0	
 1. 2. Sac 1. 5. 6. 11. 	TRESS WAY Jeff Ferguson ks by a Linebacker Rocky Calmus Rufus Alexander 5 players COREY NELSON	1998-01 r 1998-01 2002-06 multiple 2010-pres.	42.5 14.0 10.5 7.0 6.5	
 1. 2. Sac 1. 5. 6. 11. 	TRESS WAY Jeff Ferguson ks by a Linebacker Rocky Calmus Rufus Alexander 5 players COREY NELSON Keenan Clayton	1998-01 r 1998-01 2002-06 multiple 2010-pres. 2006-09	42.5 14.0 10.5 7.0 6.5 6.0	
 1. 2. Sac 1. 5. 6. 11. 	TRESS WAY Jeff Ferguson ks by a Linebacker Rocky Calmus Rufus Alexander 5 players COREY NELSON	1998-01 r 1998-01 2002-06 multiple 2010-pres.	42.5 14.0 10.5 7.0 6.5	
 1. 2. Sac 1. 5. 6. 11. 12. 	TRESS WAY Jeff Ferguson ks by a Linebacker Rocky Calmus Rufus Alexander 5 players COREY NELSON Keenan Clayton	1998-01 r 1998-01 2002-06 multiple 2010-pres. 2006-09	42.5 14.0 10.5 7.0 6.5 6.0	
 1. 2. Sacc 1. 5. 6. 11. 12. Pass 1. 	TRESS WAY Jeff Ferguson ks by a Linebacker Rocky Calmus Rufus Alexander 5 players COREY NELSON Keenan Clayton TOM WORT s Deflections Derrick Strait	1998-01 1998-01 2002-06 multiple 2010-pres. 2006-09 2010-pres. 2000-03	42.5 14.0 10.5 7.0 6.5 6.0 6.0 55	
 1. 2. Sac 1. 5. 6. 11. 12. Pass 1. 4. 	TRESS WAY Jeff Ferguson ks by a Linebacker Rocky Calmus Rufus Alexander 5 players COREY NELSON Keenan Clayton TOM WORT s Deflections Derrick Strait Darrius Johnson	1998-01 1998-01 2002-06 multiple 2010-pres. 2006-09 2010-pres. 2000-03 1992-95	42.5 14.0 10.5 7.0 6.5 6.0 6.0	
 1. 2. Sacc 1. 5. 6. 11. 12. Pass 1. 	TRESS WAY Jeff Ferguson ks by a Linebacker Rocky Calmus Rufus Alexander 5 players COREY NELSON Keenan Clayton TOM WORT s Deflections Derrick Strait Darrius Johnson Brandon Everage	1998-01 1998-01 2002-06 multiple 2010-pres. 2006-09 2010-pres. 2000-03 1992-95 2000-03	42.5 14.0 10.5 7.0 6.5 6.0 6.0 55	
 1. 2. Sac 1. 5. 6. 11. 12. Pass 1. 4. 5. 6. 	TRESS WAY Jeff Ferguson ks by a Linebacker Rocky Calmus Rufus Alexander 5 players COREY NELSON Keenan Clayton TOM WORT s Deflections Derrick Strait Darrius Johnson Brandon Everage Rocky Calmus	1998-01 1998-01 2002-06 multiple 2010-pres. 2006-09 2010-pres. 2000-03 1992-95 2000-03 1998-01	42.5 14.0 10.5 7.0 6.5 6.0 6.0 55 30 28 26	
 1. 2. Sac 1. 5. 6. 11. 12. Pass 1. 4. 5. 	TRESS WAY Jeff Ferguson ks by a Linebacker Rocky Calmus Rufus Alexander 5 players COREY NELSON Keenan Clayton TOM WORT s Deflections Derrick Strait Darrius Johnson Brandon Everage	1998-01 1998-01 2002-06 multiple 2010-pres. 2006-09 2010-pres. 2000-03 1992-95 2000-03 1998-01 1998-01 1990-92	42.5 14.0 10.5 7.0 6.5 6.0 6.0 55 30 28	



Climbing the NCAA Career Records

Going into his senior season, Landry Jones is already ranked in the top 20 on multiple NCAA career lists and could move up the ranks quickly:

Passing Yards

Case Keenum, Houston	2007-11	19,217
Kellen Moore, Boise State	2008-11	14,667
Colt Brennan, Hawaii	2005-07	14,193
Philip Rivers, N.C. State	2000-03	13,484
LANDRY JONES, OKLAHOMA	2009-pres.	13,410
sing Yards Per Game		
Tim Rattay, Louisiana Tech	1997-99	386.2
Timmy Chang, Hawaii	2000-04	322.1
Chris Vargas, Nevada	1992-93	318.0
Mike Perez, San Jose State	1986-87	309.7
Doug Gaynor, Long Beach St.	1984-85	308.8
	Kellen Moore, Boise State Colt Brennan, Hawaii Philip Rivers, N.C. State LANDRY JONES, OKLAHOMA sing Yards Per Game Tim Rattay, Louisiana Tech Timmy Chang, Hawaii Chris Vargas, Nevada Mike Perez, San Jose State	Kellen Moore, Boise State2008-11Colt Brennan, Hawaii2005-07Philip Rivers, N.C. State2000-03LANDRY JONES, OKLAHOMA2009-pres.sing Yards Per Game1997-99Tim Rattay, Louisiana Tech1997-99Timmy Chang, Hawaii2000-04Chris Vargas, Nevada1992-93Mike Perez, San Jose State1986-87

2008-11

308.7

304.8

Touchdown Passes

11. Brandon Weeden, Okla. St.

1.	Case Keenum, Houston	2007-11	155
10.	Russell Wilson, NC St./Wisc.	2008-11	109
11.	Dan LeFevour, Central Mich.	2006-09	102
12.	Chase Daniel, Missouri	2005-08	101
13.	Chad Pennington, Marshall	1997-99	100
	LANDRY JONES, OKLAHOMA	2009-pres.	100

12. LANDRY JONES, OKLAHOMA 2009-pres.

Total Offense

- .			
14.	LANDRY JONES, OKLAHOMA	2009-pres.	13,096
13.	Russell Wilson, NC St./Wisc.	2008-11	13,141
12.	Chase Daniel, Missouri	2005-08	13,486
11.	Philip Rivers, N.C. State	2000-03	13,582
1.	Case Keenum, Houston	2007-11	20,114

Total Offense Per Game

1.	Colt Brennan, Hawaii	2005-07	387.9
12.	Robert Griffin III, Baylor	2008-11	307.8
13.	Josh Wallwork, Wyoming	1995-96	307.0
14.	Doug Gaynor, Long Beach St.	1984-85	305.0
15.	Brandon Weeden, Okla. St.	2008-11	303.7
16.	Dominique Davis, E. Carolina	2010-11	300.2
17.	Josh Heupel, Oklahoma	1999-00	299.9
18.	Tony Eason, Illinois	1981-82	299.5
19.	Dan LeFevour, Central Mich.	2006-09	299.1
20.	Chad Pennington, Marshall	1997-99	298.9
21.	LANDRY JONES, OKLAHOMA	2009-pres.	297.6

This Record's Already Taken

After three years, Jones holds multiple OU records and will look to add to his total this year.

Career

Passing Yards, Passing Attempts, Passing Completions, 300-Yard Games, 400-Yard Games, Touchdown Passes, Total Offense, Starts

Season

Passing Attempts, Pass Completions, 400-Yard Games



OKLAHOMA CAREER RECORDS

Wins b	y a Qua	rterback
--------	---------	----------

•		
Steve Davis	1973-75	32
LANDRY JONES	2009-pres.	32
ssing Yards		
LANDRY JONES	2009-pres.	13,410
Sam Bradford	2007-09	8,403
ıchdown Passes		
LANDRY JONES	2009-pres.	100
Sam Bradford	2007-09	88
s Completions		
LANDRY JONES	2009-pres.	1,114
Josh Heupel	1999-00	654
ss Attempts		
LANDRY JONES	2009-pres.	1,775
Josh Heupel	1999-00	1,025
s Completion Perc	entage	
Sam Bradford	2007-09	.676
Josh Heupel	1999-00	.638
Jason White	1999-04	.633
LANDRY JONES	2009-pres.	.628
	Steve Davis LANDRY JONES ANDRY JONES Sam Bradford ACCOMMINICATION Sam Bradford ACCOMMINICATION Sam Bradford Sam Bradford Sam Heupel Sam Bradford Josh Heupel Sam Bradford Josh Heupel Jason White	LANDRY JONES 2009-pres. Sam Bradford 2007-09 ACCOMPASSES LANDRY JONES 2009-pres. Sam Bradford 2007-09 ACCOMPASSES LANDRY JONES 2009-pres. Sam Bradford 2007-09 ACCOMPLETIONS LANDRY JONES 2009-pres. Josh Heupel 1999-00 ACCOMPLETION PERCENTAGE Sam Bradford 2007-09 Josh Heupel 1999-00 Jason White 1999-04





SOONERS IN SI

For the 32nd time, *Sports Illustrated* featured the Sooners by putting senior QB Landry Jones on one of five regional covers for its college football preview issue. The magazine tabbed Jones as one of its Heisman hopefuls in the issue.

SI also named junior offensive lineman Gabe Ikard and junior defensive back Tony Jefferson to its preseason second-team All-America squad.

Ikard was named to the Outland Trophy watch list earlier this year. Playing at left guard and center, Ikard earned third team All-America accolades from the Associated Press and Yahoo! in addition to receiving first-team All-Big 12 honors and second-team Academic All-America recognition.

Jefferson, who has also been named to the Bednarik, Camp, Nagurski and Thorpe watch lists, led the Sooners with four interceptions and was third on the squad with 74 tackles in 2011 to earn honorable mention All-Big 12.

WATCH THESE GUYS

Sooners on preseason award watch lists ...

Jones
Hurst, Jefferson
Stills
Wort
Jefferson, Jones, Stills
Hunnicutt
Washington
Habern, Ikard, Nelson
Jones
Jones, Stills, Whaley
Hurst, Jefferson, Wort
Jones
Habern, Ikard
Habern
Jefferson

Climbing the Big 12 Career Records

In addition to the NCAA records (page 12), Landry Jones is also climbing his way up the Big 12 record book and ranks in the top five in several categories:

Plays

7.	LANDRY JONES, OKLAHOMA	2009-pres.	1,842
б.	Bret Meyer, Iowa State	2004-07	1,923
1.	Brad Smith, Missouri	2002-05	2,283

Total Offense

101	al Uttense								
1.	Graham Harrell, Texas Tech	2005-08	15,611						
2.	Colt McCoy, Texas	2006-09	14,824						
3.	Chase Daniel, Missouri	2005-08	13,486						
4.	LANDRY JONES, OKLAHOMA	2009-pres.	13,096						
Pas	sing Yards								
1.	Graham Harrell, Texas Tech	2005-08	15,793						
2.	LANDRY JONES, OKLAHOMA	2009-pres.	13,410						
Pas	sing Attempts								
1.	Graham Harrell, Texas Tech	2005-08	2,011						
2.	Kliff Kingsbury, Texas Tech	1999-02	1,883						
3.	LANDRY JONES, OKLAHOMA	2009-pres.	1,775						
Pas	sing Completions								
1.	Graham Harrell, Texas Tech	2005-08	1,403						
2.	Kliff Kingsbury, Texas Tech	1999-02	1,231						
3.	Colt McCoy, Texas	2006-09	1,157						
4.	LANDRY JONES, OKLAHOMA	2009-pres.	1,114						
Passing Touchdowns									

4.	LANDRY JONES, OKLAHOMA	2009-pres.	100
3.	Chase Daniel, Missouri	2005-08	101
2.	Colt McCoy, Texas	2006-09	112
1.	Graham Harrell, Texas Tech	2005-08	134

SOONERS IN THE NFL

The 2012 NFL season opened with 24 former Sooners on active rosters, injured reserve (IR), practice squad (PS) and the Physically Unable to Perform List (PUP).

DE	Frank Alexander	-	Carolina
DE	Jeremy Beal	-	Denver (IR)
QB	Sam Bradford	-	St. Louis
0T	Cory Brandon	-	Chicago (PS)
0T	Jammal Brown	-	Washington (PUP)
WR	Ryan Broyles	-	Detroit
FS	Quinton Carter	-	Denver
0G	Chris Chester	-	Washington
LB	Keenan Clayton	-	Oakland
DE	Auston English	-	Cleveland (IR)
СВ	Jamell Fleming	-	Arizona
TE	Jermaine Gresham	-	Cincinnati
TE	James Hanna	-	Dallas
РК	Garrett Hartley	-	New Orleans
0G	Davin Joseph	-	Tampa Bay (IR)
DE	Ronnell Lewis	-	Detroit
LB	Travis Lewis	-	Detroit
0T	Phil Loadholt	-	Minnesota
LB	Curtis Lofton	-	New Orleans
DT	Gerald McCoy	-	Tampa Bay
RB	DeMarco Murray	-	Dallas (pictured)
RB	Adrian Peterson	-	Minnesota
0T	Donald Stephenson	-	Kansas City
0T	Trent Williams	-	Washington

Sooner Sports TV

•

.

•

- The University of Oklahoma and FOX Sports have agreed to a 10-year multimedia programming partnership featuring "Sooner Sports TV powered by FOX Sports."
- This multi-platform network that provides for immediate and wide distribution of at least 1,000 hours of Sooner sports programming annually on a variety of FOX Sports outlets
- "Sooner Sports TV powered by FOX Sports" has an immediate distribution reach of approximately 9 million TV homes in Oklahoma, Texas, Arkansas and Louisiana with potential for future growth." OU Director of Athletics Joe Castiglione: "This really gives us the best of all possible worlds. We'll have substantial OU branding and programming along with immediate and full distribution for fans throughout Oklahoma, Texas, our region through a variety of FOX platforms. The exciting part is it also gives us a chance to grow along with our media partner. We really thought this approach would

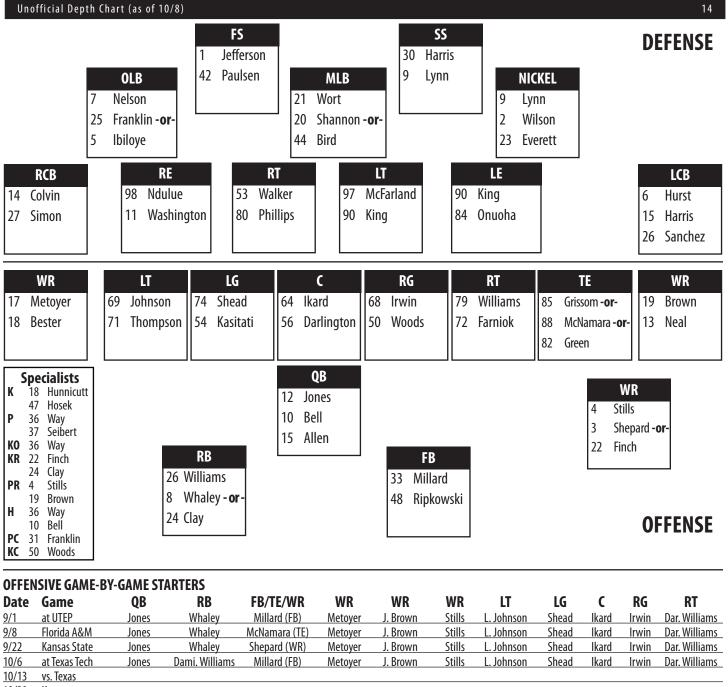


OU Football on Sooner Sports TV

Date	Time	- Program	Channel
10/8	Noon	FB Press Conference	FS Okla.
	3 p.m.	OU Review: FB at Texas Tech	FS Okla.
10/9	7 p.m.	Sooner Sports Talk	FS Okla.
	10:30 p.m.	Sooner Sports Pad	FS Okla.
10/11	11 p.m.	Coach's Corner	FS Okla.
10/13	10 a.m.	Sooner Sports Game Day	FS Okla.
10/14	7 p.m.	Sooner FB w/ Bob Stoops	FS SW



serve our fans the best way possible."



10/15	VS. IEXdS
10/20	Kansas
10/27	Notre Dame
11/3	at Iowa State
11/10	Baylor
11/17	at West Virginia
11/24	Oklahoma St.
12/1	at TCU

DEFENSIVE GAME-BY-GAME STARTERS

Date	Game	LE	LT	RT	RE	OLB/DB	MLB	OLB/NICKEL	LCB	SS	FS	RCB
9/1	at UTEP	Ndulue	McFarland	King	Washington	Co. Nelson (OLB)	Wort	Ibiloye (OLB)	Hurst	J. Harris	Jefferson	Colvin
9/8	Florida A&M	Ndulue	McFarland	King	Washington	Co. Nelson (OLB)	Wort	Lynn (N)	Hurst	J. Harris	Jefferson	Colvin
9/22	Kansas State	King	McFarland	Walker	Ndulue	Co. Nelson (OLB)	Wort	Lynn (N)	Hurst	J. Harris	Jefferson	Colvin
10/6	at Texas Tech	King	McFarland	Washington	Ndulue	Wilson (DB)	Wort	Lynn (N)	Hurst	J. Harris	Jefferson	Colvin
<u>10/13</u>	vs. Texas			-								
10/20	Kansas											
10/27	Notre Dame											
11/3	at Iowa State											
<u>11/10</u>	Baylor											
<u>11/17</u>	at West Virginia											
11/24	Oklahoma St.											
12/1	at TCU											

OUARTERBACKS

#12 LANDRY JONES

- Named to Walter Camp, O'Brien, Manning and Maxwell Award watch lists and is a candidate for the Senior CLASS Award
- Owns a 32-9 (.780) record as a starter and needs one more victory to pass Steve Davis (32 wins, 1972-75) as the winningest QB in OU history.
- OU is 25-2 (.926) in games when he throws two or more TDs.
- All-time career leader at OU in pass yards (13,411), pass yards per game (311.9), pass attempts (1,775), pass completions (1,114), 300-yard games (21), 400yard games (9), TD passes (100), total offense (13,096) and total offense per game (304.6).
- One of 3 players in Big 12 history and one of 23 in NCAA history to have 100 TD passes and 13,000 passing yards in his career.
- Second in Big 12 history in career passing yards behind Texas Tech's Graham Harrell (15,793).
- Top 25 in NCAA history in career pass yards, pass yards per game, TD passes, total offense, total offense per game.

#10 BLAKE BELL

- Scored two rushing TDs at Texas Tech (10/6).
- Scored his first TD of the season on a three-yard rush vs. Kansas State (9/22).
- Set career passing highs vs. Florida A&M (9/8), going 4 for 5 for 61 yards, including a 28-yard long.
- Rushed for four first downs at UTEP (9/1).
- Set OU record last year for most rushing TDs by a freshman guarterback with 13.

#15 DREW ALLEN

- Played against Florida A&M (9/8).
- Against Tulsa (9/3/11) had four completions for 24 yards. Has played in 11 career games, totaling 160 yards on 18 for 30 passing.

RUNNING BACKS

#12 DOMINIQUE WHALEY

- Named to Maxwell Award watch list.
- Former walk-on earned a scholarship in 2012 after being a Burlsworth Trophy finalist in 2011.
- Registered a season-high 63 yards on 10 carries and a TD vs. Florida A&M (9/8).
- Played in six games in 2011 before suffering a broken left ankle on the first play at Kansas State (10/29/11).
- 2011 All Big-12 honorable mention, rushing for teamhigh 627 yards on 113 carries, 9 TDs.

#26 DAMIEN WILLIAMS

- Ranks No. 4 in the Big 12 averaging 85.2 rushing ypg. Recorded a career-high 82 rec. yards on six catches,
- adding 48 yards on 14 carries at Texas Tech (10/6). Rushed for a team-high 156 vards on 10 carries (15.6
- avg) with four TDs vs. Florida A&M (9/8). His 156 rushing yards were the most by a Sooner in his • home debut in program history and his back-to-back 100-yard rushing games were the first by a Sooner to start his career since Adrian Peterson in 2004.
- Rushed for a team-high 103 yards on 10 carries in his OU debut, including a 65-yard run for a TD at UTEP (9/1).

#24 BRENNAN CLAY

- JR Scored two TDs on eight rushes for 62 yards vs. Florida A&M (9/8).
- Played in 11 games with six starts in 2011, totaling 274 rushing yards on 75 carries.

FULLBACKS

#33 TREY MILLARD

SR

SO

JR

SR

JR

- 2011 All-Big 12 First Team, Academic All-District. . Rushed 24 times for 169 yards and 2 TDs; added 13
- catches for 127 yards, 1 TD in 2011.
- Career-long 61-yard TD run at Kansas State (10/29/11). Led team with 14 special teams tackles in 2011.

#48 AARON RIPKOWSKI

Has played in 13 games in his career.

WIDE RECEIVERS

#4 **KENNY STILLS**

- Ranks fourth in the Big 12 and 14th in the nation with 7.3 receptions per game and is fifth in the Big 12 at 86.0 receiving ypg.
- Had seven catches for 43 yards and a TD along with a 13-yard rush at Texas Tech (10/6).
- Posted a career-high 10 receptions for 120 yards and a TD vs. Florida A&M (9/8).
- Had a team-high 121 receiving yards (104 in the first half) on six receptions, including a career-high 68-yard TD catch at UTEP (9/1).
- Named to Walter Camp, Maxwell, Biletnikoff Award watch lists.
- Ranks No. 5 in the OU career record books with 100-yard • receiving games (5), No. 6 in receiving yards (1,979) and No. 8 in receiving TDs (16) and receptions (151).
- Registered a career-high 135 receiving yards and tied a career high with two TDs vs. Texas Tech (10/22/11).

#19 JUSTIN BROWN

- Ranks third in the Big 12 and seventh in the country averaging 18.4 yards per punt return return.
- Scored his first TD as a Sooner and fourth career TD on a 13-yard catch at Texas Tech (10/6).
- Had a season-high six receptions for 48 yards vs. Kansas State (9/22).
- Had 55 yards on two catches and 102 yards on three punt returns vs. Florida A&M (9/8).
- Became the 11th player in program history to record three plays of 40 yards or more in a single game (46-yard reception, 43-yard punt return, a career-long 62-yard punt return).
- Played in 37 games (30 starts) in three seasons at Penn State, posting 1,047 yards on 73 catches and 3 TDs.

#17 TREY METOYER

- Set a career best with 39 yards on three catches vs. Kansas State (9/22).
- Caught his first career TD on an 18-yard pass vs. Florida A&M (9/8), finishing with three catches for 30 yards.

#3 STERLING SHEPARD

- Set career highs in his first career start vs. Kansas State (9/22) with 108 yards on seven receptions along with his first career TD.
- Became the seventh freshman in OU history to go over 100 yards receiving and the first since Ryan Broyles gained 141 yards at Cincinnati (9/6/08).
- Caught his first career reception vs. Florida A&M (9/8), finishing with three catches for 48 yards.
- Wears the same jersey number (#3) as his late father, Derrick, who lettered at WR for OU from 1983-86.

#18 LACOLTAN BESTER

- Caught a six-yard pass vs. Florida A&M (9/8).
- East Mississippi CC transfer.
- Named to the 2011 MACJC All-State First Team.

#13 DURRON NEAL

JR

SO

JR

FR First catch of his career was a 13-yard reception at Texas Tech (10/6), finishing with 2 receptions for 38 yards.

15

SO

FR

JR

JR

SR

SO

SO

SO

FR

FR

FR

JR

Four-star recruit by all major recruiting services.

TIGHT ENDS

- **#82 BRANNON GREEN** JR Caught an 18-yard TD pass at UTEP (9/1) for the first reception of his OU career.
- Attended Fort Scott CC the last two years.

#85 GENEO GRISSOM

- Switched to tight end in the spring after playing defensive end last season.
- Played in six games in 2011, totaling five tackles, 1 TFL.

#88 TAYLOR MCNAMARA

Started in his first career game vs. Florida A&M (9/8). Had 33 receptions for 526 yards and seven TDs as a high school senior in 2011.

OFFENSIVE LINE

#64 GABE IKARD

•

SR

FR

FR

JR

- Has started at center in every game in 2012.
- 2012 Sports Illustrated Preseason All-American in addition to being named to Outland Trophy, Lombardi Award watch lists.
- 2011 All-Big 12 First Team, Academic All-America Second Team.
- Has started 11 games at center (7 in 2011, 4 in 2012) and 15 games at left guard in his career (12 in 2010, 6 in 2011).

#68 BRONSON IRWIN

- Made his first start at right guard at UTEP (9/1) and has started at that position every game this season.
- Has seen action in 26 career games, including all 13 in 2011 and every game in 2012.

#69 LANE JOHNSON

- Has started in every game this season at left tackle and 12 of 13 games in 2011.
 - 2011 Academic All-Big 12 First Team.

#74 ADAM SHEAD

Has started at left guard in every game this season and has nine starts and 14 games played in his career.

#79 DARYL WILLIAMS

#72 DEREK FARNIOK

#54 NILA KASITATI

#50 AUSTIN WOODS

Has started at right tackle in every game this season. • Played in nine games with one start vs. Tulsa (9/3/11) at right tackle as a redshirt freshman in 2011.

#71 TYRUS THOMPSON

Has played in every game this season and in five games as a redshirt freshman in 2011.

#56 TY DARLINGTON

Backup center played in his first career game vs. Florida A&M (9/8).

Backup right tackle played his first career game vs.

Played in every game this year as backup left guard.

Returned to action at camp after undergoing a non-life-

Finished chemotheraphy on Oct. 1 after being treated

throughout the summer and fall after being diagnosed

Florida A&M (9/8) after redshirting in 2011.

Backup left guard and starting deep snapper.

with Hodgkin's lymphoma this past spring.

threatening heart procedure.

DEFENSIVE ENDS

#90 DAVID KING

- Versatile lineman started at right DT in first two games. Started at left DE in last two games.
- Can play any spot on the defensive front if called upon.
- Played in 13 games (five starts) in 2011 with 31 tackles, four TFLs, 2.0 sacks.
- Has played in 45 career games with 12 starts and 52 total tackles.

#98 CHUKA NDULUE

- Had a career-high 1.0 sack and added two tackles vs. Florida A&M (9/8).
- Made his first career start at UTEP (9/1) at left DE, totaling a career-best seven tackles and 0.5 sacks.
- Played in seven games in 2011 as a redshirt freshman.

#11 R.J. WASHINGTON

- Named to Hendricks Award watch list.
- Started at right DT, posting five tackles and a TFL at Texas Tech (10/6).
- Made his first career start at right DE at UTEP (9/1), producing a career-high six tackles.
- Played in 29 career games, including all 13 in 2011.

#84 MIKE ONUOHA

- Backup at left DE played in first career game vs. Florida A&M (9/8), totaling one tackle.
- Three-star recruit out of Sante Fe HS in Edmond, Okla.

DEFENSIVE TACKLES

#53 CASEY WALKER

- Started at right DT vs. Kansas State (9/22).
- Played in 12 games in 2011, starting eight, totaling 17 tackles, three TFLs, two FFs and a sack.

#97 JAMARKUS MCFARLAND

- Had first INT of his career in a start at Texas Tech (10/6).
- Left DT registered first 2.0 career sacks and three total tackles vs. Florida A&M (9/8).
- Started at left DT at UTEP (9/1) and vs. Kansas State (9/22), recording five tackles in each game.
- Has played in 40 games with 14 starts in his career.

#80 JORDAN PHILLIPS

Backup at right DT played in first career game vs. Florida A&M (9/8) after redshirting in 2011.

LINEBACKERS

#7 COREY NELSON

- Named to Lombardi Award watch list.
- . Had six tackles and a sack at Texas Tech (10/6).
- Had four tackles and 1.0 TFL vs. Kansas State (9/22).
- 2011 All-Big 12 honorable mention and Academic All-Big 12 has 97 tackles, 12.5 TFL, 7.0 sacks, and five PBU in his career.

#21 TOM WORT

- JR Nagurski Trophy and Butkus Award watch list honoree.
- Has started every game in 2012 at MLB, posting a season-high seven tackles at UTEP (9/1).
- 2011 All-Big 12 honorable mention has 154 tackles, 13.5 TFL, 9.0 sacks and two INTs in his career.

#44 JAYDAN BIRD

- Contributor at inside linebacker has played in 43 career games with 35 tackles and 3.5 TFLs.
- Tallied 16 tackles in 2011 with 3.5 TFLs, 1.0 sack and one PBU.

#25 AARON FRANKLIN

Led team with career-high six tackles vs. Florida A&M (9/8), adding 1.0 TFL.

- Backup at outside linebacker after playing in 10 games in 2011 with four total tackles on the year.
- . 2011 Academic All-Big 12 First Team.

#5 JOSEPH IBILOYE

SR

SO

SR

FR

SR .

SR

FR

JR

SR

SO

- Started at OLB at UTEP (9/1) when the team opened in a three-LB set, totaling one tackle.
- Backup at middle linebacker after redshirting in 2011.

#20 FRANK SHANNON

- Had a career-high six tackles and 1.0 sack at Texas Tech (10/6).
- Backup at middle linebacker played in his first career game vs. Florida A&M (9/8), racking up three tackles.

CORNERBACKS

#14 AARON COLVIN

- Has started four games at right CB.
- Ranks fourth in the Big 12 with 1.5 passes defended per game.
- Notched six tackles and an INT at Texas Tech (10/6) and had a PBU that led to a 46-yard INT return by S Javon Harris.
- Had career high three PBUs vs. Florida A&M (9/8)
- Started 12 games in 2011, totaling team-high 84 tackles with 4.5 TFLs, six PBUs and two FR.
- Had a career-high 13 tackles vs. Texas Tech (10/22/11).

#6 DEMONTRE HURST

- Named to Bednarik Award, Nagurski Trophy watch lists.
- Recorded a season-high five tackles vs. Kansas State
- (9/22), including two on special teams coverage.
- Had three tackles and two PBUs at UTEP (9/1) and three tackles vs. Florida A&M (9/8).
- 2011 All-Big 12 Second Team
- Had an INT (returned 55 yards for a TD vs. Texas (10/8/11).
- Has 133 tackles, 9.0 TFL, 26 PBUs and two INTs in his career.

#15 LAMAR HARRIS

Has four tackles in 2012. • Has played in 17 career games.

#26 ZACK SANCHEZ

- Backup at left corner.
- Three-star recruit out of Central HS in Keller, Texas.

#27 GARY SIMON

Backup at right corner recorded his first-career tackle at Texas Tech (10/6).

SAFETIES

#30 JAVON HARRIS

- Second on the team with 26 tackles with 17 solo tackles.
- Has started four games at SS.
- Returned an INT 46 yards for a TD at Texas Tech (10/6). Had a career-high 12 tackles vs. Kansas State (9/22).
- Started at strong safety vs. Florida A&M (9/8), intercepting his first pass of the season. At UTEP (9/1), had eight tackles and 1 TFL.

#1 TONY JEFFERSON

- 2012 Sports Illustrated Preseason All-American along with being named to the Bednarik, Nagurski, Thorpe and Walter Camp Award watch lists.
- Has started four games at FS.
- Leads the team with 30 total tackles (20 solo).
- . Had a career-high 14 tackles vs. Kansas State (9/22), the most tackles by a Sooner since Quinton Carter had 17 tackles vs. Texas Tech (11/13/10).
- Started at free safety at UTEP (9/1), totaling a teamhigh 10 tackles and a PBU.

SOONERSPORTS.COM

#9 GABE LYNN

SR

FR

JR

SR

SR .

FR

FR

SR

JR

- Had 1.5 TFL at UTEP (9/1).
- Played in 10 games with two starts in 2011, totaling 22 tackles, two TFLs and two PBUs.

16

JR

IR

SR

SO

SO

SR

SR

JR

JR

SR

JR

Played in seven games in 2010 with a FR and PBU vs. Florida State (9/11/10).

#23 KASS EVERETT

- First-year transfer out of Pierce College (Calif.) played in first career game vs. Florida A&M (9/8).
 - First-team Southern California Football Association.

#42 JESSE PAULSEN

- Backup at FS had three tackles vs. Florida A&M (9/8).
- Had two tackles in three games in 2011. Has played in 14 games in two years at OU after spending one year at New Mexico.

#2 JULIAN WILSON

#18 MICHAEL HUNNICUTT

(118) last year.

#36 TRESS WAY

#43 PATRICK O'HARA

#22 ROY FINCH

#24 BRENNAN CLAY

#19 JUSTIN BROWN

43-vard effort

#4 KENNY STILLS

2011.

goal conversions in 2011.

Started at Texas Tech (10/6), totaling six tackles and 1 TFL. Backup at nickelback had two tackles vs. Kansas State (9/22).

SPECIALISTS

Kicked a career-high nine PATs vs. Florida A&M (9/8).

Tied the OU record for field goals in a season with 21

and tied the school record for points by a freshman

Ranked fifth in the nation with an 87.5 conversion

percentage (21-24) among kickers with 20 or more field

Kicked a season-long 71-yard punt at Texas Tech (10/6).

Had punts of 54, 52 and 50 yards at UTEP (9/1), giving

Ranks No. 3 among active punters in the NCAA with

9,344 total punt yards and No. 9 with a 43.9 average.

Career average currently ranks No. 1 in OU history just

Kickoff specialist has 10 touchbacks in three games.

RETURN MEN

Had three kickoff returns for 87 yards, including a 39-

Had two kickoff returns for 69 yards vs. Kansas State

Ranked first on the team with a 26.5-yard kick return

Ranks third in the Big 12 and seventh in the country

averaging 18.4 vards per punt return return.

three returns for 30 yards at UTEP (9/1).

seasons returning at Penn State.

Had 102 total punt return yards vs. Florida A&M

(9/8), including a career-long 62-yard return and a

His 102 PR vards tied for the 19th most in OU history.

Went 26 yards on first career punt return at OU, totaling

Totaled 49 returns and 338 yards (8.1-yard avg.) in three

Returned eight punts for 38 yards (4.8-yard avg.) in

average in 2011, returning two kicks for 53 yards.

Ranked second on the team in 2011 with 11 kick returns

yard long vs. Florida A&M (9/8).

for 223 yards and a 20.3 average.

(9/22), including a 36-yard long.

him 61 punts of 50 yards or longer in his career.

ahead of Jeff Ferguson (1998-01) at 42.5 ypp.

1	Jefferson, Tony	5-11	212	DB	JR	Chula Vista, Calif. (Eastlake HS)	46	Doughtie, Eric	6-0	197	DB	FR	Sugarland, Texas (Ft. Bend Christian Acad.)
2	Wilson, Julian	6-2	191	DB	SO	Moore, Okla. (Southmoore HS)	47	Hosek, Eric	5-10	150	K	RS FR	Sherman, Texas (Sherman HS)
3	Shepard, Sterling	5-10	188	WR	FR	Oklahoma City, Okla. (Heritage Hall HS)	48	Ripkowski, Aaron	6-1	260	FB	SO	Dayton, Texas (Dayton HS)
4	Stills, Kenny	6-1	190	WR	JR	Encinitas, Calif. (La Costa Canyon HS)	49	Driskill, David	6-1	239	DE	SO	Oklahoma City, Okla. (Casady HS)
5	Ibiloye, Joseph	6-3	218	LB	SR	Garland, Texas (South Garland HS)	50	Woods, Austin	6-4	293	0L	JR	Rockwall, Texas (Rockwall-Heath HS)
6	Hurst, Demontre	5-10	183	DB	SR	Lancaster, Texas (Lancaster HS)	51	Thompson, Kaleb	5-11	200	LB	FR	Moore, Okla. (Southmoore HS)
7	Nelson, Corey	6-1	219	LB	JR	Dallas, Texas (Skyline HS)	52	Hughes, John-Philip	6-4	250	0L	RS FR	Tulsa, Okla. (Edison HS)
8	Powell, Joe	6-0	173	DB	JR	Dallas, Texas (Skyline HS)	53	Walker, Casey	6-2	309	DT	SR	Garland, Texas (Garland HS)
8	Whaley, Dominique	5-11	204	RB	SR	Lawton, Okla. (Langston)	54	Kasitati, Nila	6-4	309	0L	RS FR	Euless, Texas (Trinity HS)
9	Knight, Trevor	6-1	197	QB	FR	San Antonio, Texas (Reagan HS)	56	Darlington, Ty	6-3	266	0L	FR	Apopka, Fla. (Apopka HS)
9	Lynn, Gabe	6-0	199	DB	JR	Tulsa, Okla. (Jenks HS)	58	Pounds, Paul	6-2	220	DE	FR	El Paso, Texas (Coronado HS)
10	Bell, Blake	6-6	254	QB	SO	Wichita, Kan. (Bishop Carroll HS)	59	Hughes, Nathan	6-6	248	0L	RS FR	Spring, Texas (Klein Oak HS)
10	Favors, Rashod	6-1	250	DE	SO	Fort Worth, Texas (Dunbar HS)	62	Colling, Kyle	6-5	275	0L	SO	Arcade, N.Y. (Pioneer HS)
11	Thompson, Kendal	6-1	184	QB	RS FR	Oklahoma City, Okla. (Southmoore HS)	64	Ikard, Gabe	6-3	288	0L	JR	Oklahoma City, Okla. (Bishop McGuinness HS)
11	Washington, R.J.	6-3	256	DE	SR	Fort Worth, Texas (Keller Fossil Ridge HS)	67	Hollis, Robert	6-4	333	0L	RS FR	Tulsa, Okla. (Edison HS)
12	Jones, Landry	6-4	218	QB	SR	Artesia, N.M. (Artesia HS)	68	Irwin, Bronson	6-5	307	0L	JR	Mustang, Okla. (Mustang HS)
13	Anderson, Tyler	6-2	210	LB	FR	Magnolia, Texas (Magnolia West HS)	69	Johnson, Lane	6-7	303	0L	SR	Groveton, Texas (Kilgore College)
13	Neal, Durron	5-11	201	WR	FR	St. Louis, Mo. (De Smet Jesuit HS)	71	Thompson, Tyrus	6-5	303	0L	SO	Pflugerville, Texas (Pflugerville HS)
14	Colvin, Aaron	6-0	181	DB	JR	Owasso, Okla. (Owasso HS)	72	Farniok, Derek	6-9	319	0L	RS FR	Sioux Falls, S.D. (Washington HS)
14	Saunders, Jalen	5-9	160	WR	JR	Elk Grove, Calif. (Fresno State)	73	Hartsook, Dylan	6-4	275	0L	FR	Midwest City, Okla. (Choctaw HS)
15	Allen, Drew	6-5	226	QB	JR	San Antonio, Texas (Alamo Heights HS)	74	Shead, Adam	6-4	307	0L	SO	Cedar Hill, Texas (Cedar Hill HS)
15	Harris, Lamar	6-1	186	DB	SR	Gilmer, Texas (Gilmer HS)	75	Evans, Tyler	6-5	315	0L	SR	Strafford, Mo. (Strafford HS)
16	Reynolds, Jaz	6-2	198	WR	JR	Houston, Texas (Eisenhower HS)	76	Reed, Jake	6-4	300	0L	JR	Ardmore, Okla. (Ardmore HS)
17	Metoyer, Trey	6-1	190	WR	FR	Whitehouse, Texas (Hargrave Academy)	77	Anderson, Marquis	6-3	265	DT	RS FR	Cibolo, Texas (Byron M. Steele HS)
18	Bester, Lacoltan	6-3	205	WR	JR	Scooba, Miss. (East Mississippi CC)	78	Marrs, Kyle	6-5	320	0L	FR	San Antonio, Texas (Brandeis HS)
18	Hunnicutt, Michael	6-0	173	К	SO	Richardson, Texas (Pearce HS)	79	Williams, Daryl	6-6	299	0L	SO	Lake Dallas, Texas (Lake Dallas HS)
19	Brown, Justin	6-3	209	WR	SR	Wilmington, Del. (Penn State)	80	Phillips, Jordan	6-6	318	DT	RS FR	Towanda, Kan. (Circle HS)
20	Shannon, Frank	6-1	230	LB	RS FR	Dallas, Texas (Skyline HS)	80	Woods, Derrick	6-1	185	WR	FR	Inglewood, Calif. (Inglewood HS)
21	Brown, Austin	6-5	204	WR	RS FR	Buffalo, S.D. (Sioux Falls)	81	Grant, Sam	6-7	234	TE	FR	North Royalton, Ohio (St. Edward HS)
21	Wort, Tom	6-0	237	LB	JR	New Braunfels, Texas (New Braunfels HS)	82	Green, Brannon	6-2	250	TE	JR	Altamont, Kan. (Fort Scott CC)
22	Finch, Roy	5-7	175	RB	JR	Niceville, Fla. (Niceville HS)	84	Caudill, Don	6-1	194	WR	JR	Muldrow, Okla. (Muldrow HS)
22	Johnson, Cortez	6-2	191	DB	SO	New Orleans, La. (Arizona)	84	Onuoha, Mike	6-5	235	DE	FR	Edmond, Okla. (Santa Fe HS)
23	Everett, Kass	5-10	180	DB	JR	Philadelphia, Pa. (Pierce College)	85	Grissom, Geneo	6-4	247	TE	SO	Hutchinson, Kan. (Hutchinson HS)
23	Williams, Danzel	5-8	189	RB	RS FR	Arlington, Texas (James Martin HS)	86	Kitchens, Brandon	5-11	161	WR	FR	Jenks, Okla. (Jenks HS)
24	Clay, Brennan	5-11	201	RB	JR	San Diego, Calif. (Scripps Ranch HS)	87	Bradley, Derrick	5-8	173	WR	SR	Houston, Texas (Alief Elsik HS)
24	Franks, Trey	5-10	184	DB	JR	Orange, Texas (West Organe-Stark HS)	88	McNamara, Taylor	6-5	238	TE	FR	San Diego, Calif. (Westview HS)
25	Franklin, Aaron	6-1	212	LB	SO	Marshall, Texas (Marshall HS)	89	Buck, Chase	6-3	231	TE	JR	Edmond, Okla. (Derr Creek HS)
25	Smith, David	5-10	193	RB	FR	Midlothian, III. (Bremen HS)	89	Knight, Connor	6-4	212	TE	FR	San Antonio, Texas (Reagan HS)
26	Sanchez, Zack	5-11	170	DB	FR	Keller, Texas (Central HS)	90	King, David	6-5	286	DE	SR	Houston, Texas (Strake Jesuit Prep)
26	Williams, Damien	6-0	208	RB	JR	San Diego, Calif. (Arizona Western)	91	Tapper, Charles	6-4	265	DE	FR	Baltimore, Md. (City College HS)
27	Carter, Seth	5-9	177	WR	SO	Wichita Falls, Texas (Rider HS)	92	McGee, Stacy	6-4	299	DT	SR	Muskogee, Okla. (Muskogee HS)
27	Simon, Gary	6-1	180	DB	FR	St. Petersburg, Fla. (Gibbs HS)	93	Wade, Jordan	6-4	290	DT	FR	Round Rock, Texas (Stony Point HS)
28	Ross, Alex	6-1	204	RB	FR	Jenks, Okla. (Jenks HS)	94	Peterson, Torrea	6-3	277	DT	SO	San Antonio, Texas (East Central HS)
29	Bothun, Grant	5-11	183	WR	FR	Rowlett, Texas (Rowlett HS)	95	Williams, Damon	6-3	305	DT	SO	Irving, Texas (Nimitz HS)
29	Hayes, Quentin	6-0	181	DB	SO	Lancaster, Texas (Lancaster HS)	96	Tate, Mitch	6-4	238	DE	RS FR	Bartlesville, Okla. (Bartlesville HS)
30	Harris, Javon	5-11		DB	SR	Lawton, Okla. (MacArthur HS)	97	McFarland, Jamarkus		288	DT	SR	Lufkin, Texas (Lufkin HS)
31	Franklin, Daniel	6-2	224	LB	SR	Mount Airy, Ga. (Habersham Central HS)	98	Ndulue, Chuka	6-3	256	DE	S0	Dallas, Texas (Dallas Jesuit Prep)
32	Musil, Marshall	6-2	241	FB	JR	La Crosse, Kan. (La Crosse HS)	99	Nelson, Chaz	6-2	239	DE	JR	Columbus, Ohio (Garden City CC)
33	Millard, Trey	6-2	256	FB	JR	Columbia, Mo. (Rock Bridge HS)							
34	Brooks, Daniel	5-8	163	RB	FR	Port Lavaca, Texas (Calhoun HS)							
36	Ossom, Joel	5-9	235	FB	SR	Denton, Texas (Ryan HS)	0	KLAHOMA COA	CHIN	G ST	AFF		
36	Way, Tress	6-1	215	Р	SR	Tulsa, Okla. (Union HS)	В	ob Stoops					Head Coach
37	Booker, Chris	5-7	165	WR	RS-FR	Hempstead, Texas (Waller HS)	М	like Stoops				. Associat	e Head Coach/Defensive Coord./DB
37	Seibert, Dylan	6-3	215	Р	RS FR	Tulsa, Okla. (Booker T. Washington HS)		•					ead Coach/Special Teams Coord./DE
38	Steed, Jack	6-5	200	К	FR	Katy, Texas (Cinco Ranch HS)							Co-Offensive Coordinator/WR
38	Young, Brandon	5-10	173	DB	S0	Frisco, Texas (Frisco HS)							Co-Offensive Coordinator/QB
39	Hodgson, Nick	6-2	189	K	SO DC ED	N. Richland Hills, Texas (N. Richland Hills HS)							Recruiting Coordinator/RB
40	Lindley, P.L.	6-2	240	LB	RS FR	Round Rock, Texas (Stony Point HS)		•					Assistant Defensive Coordinator/LB
41	Striker, Eric	6-0	198	LB	FR	Seffner, Fla. (Armwood HS)							Defensive Line
42	Paulsen, Jesse	6-0	193	DB	SR	Albuquerque, N.M. (New Mexico)							Centers/Offensive Guards
43	O'Hara, Patrick Bird, Javdan	6-0	192	K	SR	Topeka, Kan. (Washburn) Wishita, Kan. (Conway Springs HS)							
44	Bird, Jaydan Costolum, Colob	6-2	236	LB	SR	Wichita, Kan. (Conway Springs HS)	D	Tuce Mitue					וועז
45	Gastelum, Caleb	6-1	196	LB	SO	Claremore, Okla. (Home School)							

Numerical Roster

	•														
15	Allen, Drew	6-5	226	QB	JR	San Antonio, Texas (Alamo Heights HS)		33	Millard, Trey	6-2	256	FB	JR	Columbia, Mo. (Roc	k Bridge HS)
77	Anderson, Marquis	6-3	265	DT	RS FR	Cibolo, Texas (Byron M. Steele HS)		32	Musil, Marshall	6-2	241	FB	JR	La Crosse, Kan. (La C	Frosse HS)
13	Anderson, Tyler	6-2	210		FR	Magnolia, Texas (Magnolia West HS)		98	Ndulue, Chuka	6-3	256	DE	SO	Dallas, Texas (Dallas	Jesuit Prep)
10	Bell, Blake	6-6	254	QB	SO	Wichita, Kan. (Bishop Carroll HS)		13	Neal, Durron	5-11	201	WR	FR	St. Louis, Mo. (De Sr	
18	Bester, Lacoltan	6-3	205	WR	JR	Scooba, Miss. (East Mississippi CC)		99	Nelson, Chaz	6-2	239	DE	JR	Columbus, Ohio (Ga	
44	Bird, Jaydan	6-2	236	LB	SR	Wichita, Kan. (Conway Springs HS)		7	Nelson, Corey	6-1	219	LB	JR	Dallas, Texas (Skylin	
37	Booker, Chris	5-7	165	WR	FR	Hempstead, Texas (Waller HS)		43	O'Hara, Patrick	6-0	192	K	SR	Topeka, Kan. (Wash	
29	Bothun, Grant	5-11	183	WR	FR	Rowlett, Texas (Rowlett HS)		84	Onuoha, Mike	6-5	235	DE	FR	Edmond, Okla. (San	
87	Bradley, Derrick	5-8	173	WR	SR	Houston, Texas (Alief Elsik HS)		36	Ossom, Joel	5-9	235	FB	SR	Denton, Texas (Ryar	
34	Brooks, Daniel	5-8	163	RB	FR	Port Lavaca, Texas (Calhoun HS)		42	Paulsen, Jesse	6-0	193	DB	SR	Albuquerque, N.M.	
21	Brown, Austin Brown, Justin	6-5	204 209	WR WR	RS FR SR	Buffalo, Wyo. (Sioux Falls) Wilmington, Dal. (Pann State)		94	Peterson, Torrea	6-3	277	DT	SO DC ED	San Antonio, Texas (
89	Blown, Justin Buck, Chase	6-3 6-3	209	TE	JR	Wilmington, Del. (Penn State) Edmond, Okla. (Derr Creek HS)		80 8	Phillips, Jordan	6-6	318 173	DT DB	RS FR JR	Towanda, Kan. (Circ	
27	Carter, Seth	5-9	177	WR	SO	Wichita Falls, Texas (Rider HS)		o 58	Powell, Joe Pounds, Paul	6-0 6-2	220	DB	FR	Dallas, Texas (Skylin El Paso, Texas (Coror	
84	Caudill, Don	6-1	194	WR	JR	Muldrow, Okla. (Muldrow HS)		76	Reed, Jake	6-4	300	0L	JR	Ardmore, Okla. (Ard	
24	Clay, Brennan	5-11	201	RB	JR	San Diego, Calif. (Scripps Ranch HS)		16	Reynolds, Jaz	6-2	198	WR	JR	Houston, Texas (Eise	
62	Colling, Kyle	6-4	275	OL	SO	Arcade, N.Y. (Pioneer HS)		48	Ripkowski, Aaron	6-1	260	FB	SO	Dayton, Texas (Dayt	
14	Colvin, Aaron	6-0	181	DB	JR	Owasso, Okla. (Owasso HS)		28	Ross, Alex	6-1	204	RB	FR	Jenks, Okla. (Jenks I	
56	Darlington, Ty	6-3	266	0L	FR	Apopka, Fla. (Apopka HS)		26	Sanchez, Zack	5-11	170	DB	FR	Keller, Texas (Centra	
46	Doughtie, Eric	6-0	197	DB	FR	Sugarland, Texas (Ft. Bend Christian Acad.)		14	Saunders, Jalen	5-9	160	WR	JR	Elk Grove, Calif. (Fre	sno State)
49	Driskill, David	6-1	239	DE	SO	Oklahoma City, Okla. (Casady HS)		37	Seibert, Dylan	6-3	215	Р	RS FR	Tulsa, Okla. (Booker	T. Washington HS)
75	Evans, Tyler	6-5	315	0L	SR	Strafford, Mo. (Strafford HS)		20	Shannon, Frank	6-1	230	LB	RS FR	Dallas, Texas (Skylin	e HS)
23	Everett, Kass	5-10	180	DB	JR	Philadelphia, Pa. (Pierce College)		74	Shead, Adam	6-4	307	0L	SO	Cedar Hill, Texas (Ce	dar Hill HS)
72	Farniok, Derek	6-9	319	0L	RS FR	Sioux Falls, S.D. (Washington HS)		3	Shepard, Sterling	5-10	188	WR	FR	Oklahoma City, Okla	. (Heritage Hall HS)
10	Favors, Rashod	6-1	250	DE	SO	Fort Worth, Texas (Dunbar HS)		27	Simon, Gary	6-1	180	DB	FR	St. Petersburg, Fla. ((Gibbs HS)
22	Finch, Roy	5-7	175	RB	JR	Niceville, Fla. (Niceville HS)		25	Smith, David	5-10	193	RB	FR	Midlothian, III. (Bre	men HS)
25	Franklin, Aaron	6-1	212	LB	SO	Marshall, Texas (Marshall HS)		38	Steed, Jack	6-5	200	К	FR	Katy, Texas (Cinco Ra	anch HS)
31	Franklin, Daniel	6-2	224	LB	SR	Mount Airy, Ga. (Habersham Central HS)		4	Stills, Kenny	6-1	190	WR	JR	Encinitas, Calif. (La G	
24	Franks, Trey	5-10		DB	JR	Orange, Texas (West Organe-Stark HS)		41	Striker, Eric	6-0	198	LB	FR	Seffner, Fla. (Armwo	
45	Gastelum, Caleb	6-1	196	LB	S0	Claremore, Okla. (Home School)		91	Tapper, Charles	6-4	265	DE	FR	Baltimore, Md. (City	-
81	Grant, Sam	6-7	234	TE	FR	North Royalton, Ohio (St. Edward HS)		96	Tate, Mitch	6-4	238	DE	RS FR	, ,	
82	Green, Brannon	6-2	250	TE TE	JR	Altamont, Kan. (Fort Scott CC)		51	Thompson, Kaleb	5-11	200	LB	FR	Moore, Okla. (South	
85	Grissom, Geneo Harris, Javon	6-4 5-11	247 206	DB	SO SR	Hutchinson, Kan. (Hutchinson HS) Lawton, Okla. (MacArthur HS)		11 71	Thompson, Kendal	6-1	184	QB OL	RS FR SO	Oklahoma City, Okla	
15	Harris, Lamar	6-1	186	DB	SR	Gilmer, Texas (Gilmer HS)		71 93	Thompson, Tyrus Wade, Jordan	6-5 6-4	303 290	DT	FR	Pflugerville, Texas (I Round Rock, Texas (-
73	Hartsook, Dylan	6-4	275	0L	FR	Midwest City, Okla. (Choctaw HS)		53	Walker, Casey	6-2	309	DT	SR	Garland, Texas (Garl	•
29	Hayes, Quentin	6-0	181	DB	SO	Lancaster, Texas (Lancaster HS)		11	Washington, R.J.	6-3	256	DE	SR		eller Fossil Ridge HS)
39	Hodgson, Nick	6-2	189	K	SO	N. Richland Hills, Texas (N. Richland Hills HS)		36	Way, Tress	6-1	215	P	SR	Tulsa, Okla. (Union I	-
67	Hollis, Robert	6-4	333		RS FR	Tulsa, Okla. (Edison HS)		8	Whaley, Dominique			RB	SR	Lawton, Okla. (Lang	
47	Hosek, Eric	5-10	150	К	RS FR	Sherman, Texas (Sherman HS)		26	Williams, Damien	6-0	208	RB	JR	San Diego, Calif. (Ar	
52	Hughes, John-Philip	6-4	250	0L	RS FR	Tulsa, Okla. (Edison HS)		95	Williams, Damon	6-3	305	DT	SO	Irving, Texas (Nimit	
59	Hughes, Nathan	6-6	248	0L	RS FR	Spring, Texas (Klein Oak HS)		23	Williams, Danzel	5-8	189	RB	RS FR	Arlington, Texas (Ja	mes Martin HS)
18	Hunnicutt, Michael	6-0	173	К	SO	Richardson, Texas (Pearce HS)		79	Williams, Daryl	6-6	299	0L	SO	Lake Dallas, Texas (L	.ake Dallas HS)
6	Hurst, Demontre	5-10	183	DB	SR	Lancaster, Texas (Lancaster HS)		2	Wilson, Julian	6-2	191	DB	SO	Moore, Okla. (South	moore HS)
5	lbiloye, Joseph	6-3	218	LB	SR	Garland, Texas (South Garland HS)		50	Woods, Austin	6-4	293	0L	JR	Rockwall, Texas (Ro	ckwall-Heath HS)
64	Ikard, Gabe	6-3	288		JR	Oklahoma City, Okla. (Bishop McGuinness HS)		80	Woods, Derrick	6-1	185	WR	FR	Inglewood, Calif. (In	-
68	Irwin, Bronson	6-5	307	0L	JR	Mustang, Okla. (Mustang HS)		21	Wort, Tom	6-0	237	LB	JR		is (New Braunfels HS)
1	Jefferson, Tony	5-11			JR	Chula Vista, Calif. (Eastlake HS)		38	Young, Brandon	5-10	173	DB	SO	Frisco, Texas (Frisco	HS)
22	Johnson, Cortez	6-2	191	DB	S0	New Orleans, La. (Arizona)									
69	Johnson, Lane	6-7	303	0L	SR	Groveton, Texas (Kilgore College)			KLAHOMA						
12	Jones, Landry	6-4	218		SR	Artesia, N.M. (Artesia HS)		PF	RONUNCIATION	I GUI	DE				
54	Kasitati, Nila King, David	6-4 6-5	309	0L DE	RS FR	Euless, Texas (Trinity HS) Houston Texas (Strake Josuit Prop)		Eric	: Doughtie		D	aw-tee	, I	îrey Metoyer	muh-TWY-er
90 86	King, David Kitchens, Brandon	6-5 5-11	286 161	DE WR	SR FR	Houston, Texas (Strake Jesuit Prep) Jenks, Okla. (Jenks HS)			is Everett			Kaa	, <u>I</u>	írey Milliard	MILL-erd
89	Knight, Connor	6-4	212		FR	San Antonio, Texas (Reagan HS)		Dei	rek Farniok		FAR-n	ee-od	۰ -	Marshal Musil	MUE-sill
9	Knight, Trevor	0-4 6-1	197	QB	FR	San Antonio, Texas (Reagan HS)	Caleb Gastelum Gas-tee-lin						Durron Neal	der-RON	
40	Lindley, P.L.	6-2	240	LB	RS FR	Round Rock, Texas (Stony Point HS)			neo Grissom			Gee-no	<u> </u>	Chuke Ndulue	CHOO-kuh en-DOO-lay
9	Lynn, Gabe	6-0	199		JR	Tulsa, Okla. (Jenks HS)			on Harris			JH-vor		Mike Onuoha	oh-NO-hah
78	Marrs, Kyle	6-5	320		FR	San Antonio, Texas (Brandeis HS)			Hosek			0-sed	<u> </u>	oel Ossom	awesome Torrie-ah
97	McFarland, Jamarkus		288	DT	SR	Lufkin, Texas (Lufkin HS)			montre Hurst		UH-me		<u> </u>	Torrea Peterson Dylan Seibert	Sigh-bert
92	McGee, Stacy	6-4	299	DT	SR	Muskogee, Okla. (Muskogee HS)			eph Ibiloy he Ikard	eee	-buh-l			Adam Shead	Sign-bert
88	McNamara, Taylor	6-5	238	TE	FR	San Diego, Calif. (Westview HS)			be Ikard a Kasitati NEE	-luh kal		E-curo	<u> </u>		Sheu
17	Metoyer, Trey	6-1	190	WR	FR	Whitehouse, Texas (Hargrave Academy)			a nasitati MEE	iuli Kdi	511111	-u - LCC	-		
							1 I								

Alphabetical Roster

SOONERSPORTS.COM

Career Bests

<u>#10 QB BLAKE BELL</u>

Completions	4, Florida A&M (9/8/12)
Attempts	5, Florida A&M (9/8/12)
Long pass	28, Florida A&M (9/8/12)
Yards	61, Florida A&M (9/8/12)
Rushes	12, vs. Texas A&M (11/5/11)
Rushing yards	
Long rush28	3, at Oklahoma State (12/3/11)

#44 LB JAYDAN BIRD

Tackles	6, vs. Texas (10/8/11)
TFL	2, vs. Texas (10/8/11)
Sacks	1, vs. Texas (10/8/11)
Fumbles forced	. 1, vs. Florida State (9/11/10)

<u>#19 WR JUSTIN BROWN</u>

Receptions	6, Kansas State (9/22/12)
Receiving yards	55, Florida A&M (9/8/12)
Long reception	46, Florida A&M (9/8/12)
Punt returns 3, 2	x, MR: Florida A&M (9/8/12)
Punt return yards	102, Florida A&M (9/8/12)
Long punt return	62, Florida A&M (9/8/12)

#24 RB BRENNAN CLAY

Rushes	15, vs. Missouri (9/24/11)
Rushing yards	
Rushing touchdowns	2, Florida A&M (9/8/12)
Long rush	18, Florida A&M (9/8/12)
Receptions	. 4, 2x, MR: at Baylor (11/19/11)
Receiving yards	41, vs. Tulsa (9/3/11)
Long reception	16, vs. Tulsa (9/3/11)

#14 DB AARON COLVIN

Tackles	. 13, vs. Texas Tech (10/22/11)
TFL	2, vs. Texas A&M (11/5/11)
Fumbles forced	. 1, vs. Florida State (9/11/10)
Fumbles recovered	1, 2x, MR: Iowa St. (11/26/11)
PBU	3, Florida A&M (9/8/12)

#10 DE RASHOD FAVORS

Tackles	4, at UTEP (9/1/12)
TFL	
Sacks	

#22 RB ROY FINCH

Rushes	26, vs. Texas A&M (11/5/11)
Rushing yards	
Long Rush	55, vs. Texas Tech (10/22/11)
Rush touchdowns	. 1, 6x, MR: Florida A&M (9/8/12)
Receptions	7, at Kansas State (10/29/11)
Receiving yards	69, at Kansas State (10/29/11)
Long reception	47, vs. Ball State (10/1/11)

#25 LB AARON FRANKLIN

Tackles	6, Florida A&M (9/8/12)
TFL	1, Florida A&M (9/8/12)
Sacks	1, Florida A&M (9/8/12)

#82 TE BRANNON GREEN

Receptions	1, 3x, MR: Kansas State (9/8/12)
Receiving yards	. 18, 2x, MR: Florida A&M (9/8/12)
	. 18, 2x, MR: Florida A&M (9/8/12)
Receiving touchdowns	1, at UTEP (9/1/12)

#30 DB JAVON HARRIS

Tackles	
TFL	1, at UTEP (9/1/12)
Interceptions	2, at Florida State (9/17/11)
INT return TD	1, at Texas Tech (10/6/12)
PBU	. 1, 2x, MR: Kansas State (9/22/12)

<u>#18 K MICHAEL HUNNICUTT</u>

Field goals4	, 2x, MR: Iowa State (11/26/11)
Long field goal	53, at Kansas State (10/29/11)
Extra points made	9, Florida A&M (9/8/12)

#6 DB DEMONTRE HURST

Tackles	8, at Oklahoma State (11/27/10)
Tackles for loss	2, at Cincinnati (10/25/10)
Sacks	
Interceptions	1, 2x, MR: vs. Texas (10/8/11)
PBU	3, at Texas A&M (11/6/10)

#5 LB JOSEPH IBILOYE

Tackles	6, vs. Texas A&M (11/5/11)
TFL1, 2x, MR:	at Oklahoma State (12/3/11)

#1 DB TONY JEFFERSON

Tackles	14, Kansas State (9/22/12)
TFL	
Sacks	1, 6x, MR: Iowa State (11/26/11)
Interceptions	
PBU	3, vs. Florida State (9/11/10)

#12 QB LANDRY JONES

Completions	37, at Oklahoma State (11/27/10)
Attempts	62, at Oklahoma State (11/27/10)
Yards	505*, at Kansas State (10/29/11)
Touchdowns	6*, vs. Tulsa (9/19/09)
Interceptions	5*, at Nebraska (11/7/09)
Long pass	86, at Oklahoma State (11/27/10)
Rushes	11, at Texas A&M (11/6/10)
Rushing yards	11, 3x, MR: Missouri (9/24/11)
Long rush	18, vs. Utah State (9/4/10)

#90 DE DAVID KING

Tackles	MR: Kansas State (9/22/12)
TFL	. 1.5, at Baylor (11/19/11)
Sacks	I, 4x, MR: at UTEP (9/1/12)
Fumbles forced	. 1, vs. Utah State (9/4/10)
Fumbles recovered	1, vs. Texas (10/8/11)

#9 DB GABE LYNN

Tackles	7, vs. Texas Tech (10/22/11)
TFL	1.5, at UTEP (9/1/12)
PBU	1, vs. Missouri (9/24/11)

#97 DT JAMARKUS MCFARLAND

Tackles	. 5, 4x, MR: Kansas State (9/22/12)
TFL	2, 3x, MR: Florida A&M (9/8/12)
Sacks	
Interceptions	

#17 WR TREY METOYER

Receptions	4, at UTEP (9/1/12)
Receiving yards	
Long reception	
Receiving touchdowns	1, Florida A&M (9/8/12)

M (9/8/12) <u>#33 FB TREY MILLARD</u>

Rushes	5, 2x, MR: at Oklahoma State (12/3/11)
Rushing yards	61, at Kansas State (10/29/11)
Long rush	61, at Kansas State (10/29/11)
Rushing touchdown	s1, 5x, MR: at Baylor (11/19/11)
Receptions	
Receiving yards	
Long reception	25, at Missouri (10/23/10)
Rec. touchdowns	1, 2x, MR: Texas Tech (10/22/11)

#13 WR DURRON NEAL

Receptions	2, Texas Tech (10/6/12)
Receiving yards	38, Texas Tech (10/6/12)
Long reception	25, Texas Tech (10/6/12)

#98 DE CHUKA NDULUE

Tackles	
TFL	. 1, 2x, MR: Texas Tech (10/6/12)
Sacks	1, Florida A&M (9/8/12)

#7 LB COREY NELSON

Tackles	9, 2x, MR: Iowa State (11/26/11)
TFL	3, at Kansas (10/15/11)
Sacks	3, at Kansas (10/15/11)

<u>#94 DT TORREA PETERSON</u>

Tackles	1, 3x, MR: vs. Texas (10/8/11)
TFL	1, vs. Texas (10/8/11)

<u>#8 DB JOE POWELL</u>

Tackles 2, vs. Texas Tech (10/22/11)

#3 WR STERLING SHEPARD

Receptions	7, Kansas State (9/22/12)
Receiving yards	.108, Kansas State (9/22/12)
Long reception	24, Kansas State (9/22/12)
Receiving touchdowns1, 2x	x, MR: Kansas State (9/22/12)

#4 WR KENNY STILLS

Receptions	10, Florida A&M (9/8/12)
Receiving yards	. 135, vs. Texas Tech (10/22/11)
Long reception	68, at UTEP (9/1/12)
Touchdown rec2	, 2x, MR: Texas Tech (10/22/11)

#53 DT CASEY WALKER

Tackles	2, 9x, MR: Kansas State (9/22/12)
TFL	
Sacks	1, vs. Texas (10/8/11)

#11 DE R.J. WASHINGTON

Tackles6, at	t UTEP (9/1/12)
TFL2, vs. lo	owa (12/30/11)
Sacks2, vs. 10	owa (12/30/11)

#36 P TRESS WAY

Punts	9, vs. Texas A&M (11/5/11)
Punt Yards	398, vs. Texas A&M (11/5/11)
Punt Average 5	8.8*, vs. Okla. State (11/28/09)
Long Punt	85, vs. Utah State (9/4/10)

#8 RB DOMINIQUE WHALEY

30, at Kansas (10/15/11)
165, at Kansas (10/15/11)
64, vs. Texas (10/8/11)
4, vs. Tulsa (9/3/11)
5, vs. Missouri (9/24/11)
82, vs. Missouri (9/24/11)
24, vs. Missouri (9/24/11)

#26 RB DAMIEN WILLIAMS

Rushes	14, Texas Tech (10/6/12)
Rushing yards	156, Florida A&M (9/8/12)
Long Rush	89, Florida A&M (9/8/12)
Rushing touchdowns	4, Florida A&M (9/8/12)
Receptions	6, Texas Tech (10/6/12)
Receiving Yards	82, Texas Tech (10/6/12)

#2 DB JULIAN WILSON

Tackles	6, Texas	Tech (10/6/12)
---------	----------	----------------

#21 LB TOM WORT

Tackles	11, vs. Iowa State (11/26/11)
Tackles for loss	. 2.5, at Florida State (9/17/11)
Sacks	. 2, at Kansas State (10/29/11)
Interceptions	.1, 2x, MR: vs. Iowa (12/30/11)
* Indicates school record.	



Oklahoma

Play-Yards TOP Qtr. Opp. Time **Scoring Play** Conversion Score at UTEP 5:06 Kenny Stills 68 yd pass from Landry Jones Hunnicutt kick 0:54 7-7 1 3-67 3 at UTEP 10:05 Mike Hunnicutt 38 yd field goal 13-54 4:55 10-7 4 at UTEP 10:32 Brannon Green 18 yd pass from Landry Jones Hunnicutt kick 7-41 3:01 17-7 4 at UTEP 2:55 Damien Williams 65 yd run Hunnicutt kick 2-69 0:59 24-7 1 Florida A&M 7:05 Damien Williams 3 yd run Hunnicutt kick 5-67 1:18 7-0 Damien Williams 4 yd run 1 Florida A&M 5:17 Hunnicutt kick 1-4 0:05 14-0 2 9:20 Damien Williams 15 yd run 7-75 1:32 21-3 Florida A&M Hunnicutt kick 2 Florida A&M 5:59 Kenny Stills 16 yd pass from Landry Jones Hunnicutt kick 3-8 1:15 28-10 2 Florida A&M 0:36 Trey Metoyer 18 yd pass from Landry Jones Hunnicutt kick 11-87 3:43 35-10 3 Florida A&M 12:11 Brennan Clay 3 yd run Hunnicutt kick 8-67 2:43 42-10 3 Florida A&M 10:34 Damien Williams 89 yd run Hunnicutt kick 1-89 0:11 49-10 3 Florida A&M 6:49 Brennan Clay 10 yd run Hunnicutt kick 6-74 2:36 56-10 4 Florida A&M 13:52 Dominique Whaley 4 yd run Hunnicutt kick failed 8-54 3:10 62-13 4 Florida A&M 5:59 Roy Finch 15 yd run Hunnicutt kick 8-71 4:40 69-13 Kansas State Mike Hunnicutt 28 yd field goal 1 6:16 15-80 3:09 3-0 2 Kansas State 0:35 Mike Hunnicutt 34 yd field goal 9-58 1:53 6-10 3 Kansas State 5:00 Blake Bell 3 yd run Hunnicutt kick 11-88 3:46 10-13 4 4:09 Sterling Shepard 10 yd pass from Landry Jones Pass failed 19-24 Kansas State 10-65 3:14 1 Texas Tech 10:59 Justin Brown 13 yd pass from Landy Jones Hunnicutt kick 12-75 4:01 7-0 2 Texas Tech 11:08 Blake Bell 1 yd run Hunnicutt kick 9-66 3:14 14-10 2 **Texas Tech** 3:27 Kenny Stills 13 yd pass from Landry Jones Hunnicutt kick 8-75 3:31 21-13 2 Texas Tech 0:31 Mike Hunnicutt 33 yd field goal 6-25 1:07 24-13 3 Texas Tech 9:13 Blake Bell 1 yd run Hunnicutt kick 6-54 3:08 31-13 3 Texas Tech 8:40 Javon Harris 46 yd interception return Hunnicutt kick 38-13 3 Texas Tech 0:47 Mike Hunnicutt 42 yd field goal 10-32 5:59 41-13

Opponent

Qtr.	Opp.	Time	Scoring Play	Conversion	Play-Yards	ТОР	Score
1	at UTEP	9:00	Nathan Jeffery 24 yd blocked punt return	Warren kick	-	-	7-0
2	Florida A&M	10:52	Chase Varnadore 41 yd field goal		4-6	1:30	3-14
2	Florida A&M	4:26	Travis Harvey 75 yd pass from Damien Fleming	Varnadore kick	3-78	1:28	10-28
3	Florida A&M	2:10	Chase Varnadore 46 yd field goal		8-51	4:34	13-56
2	Kansas State	12:20	Jarell Childs 1 yd fumble return	Cantele kick	-	-	7-3
2	Kansas State	2:28	Anthony Cantele 23 yd field goal		13-88	6:59	10-3
4	Kansas State	13:16	Collin Klein 5 yd run	Cantele kick	7-38	3:04	17-13
4	Kansas State	7:27	John Hubert 9 yd run	Cantele kick	8-77	4:32	24-13
1	Texas Tech	7:11	Kenny Williams 7 yd run	Bustin kick	9-71	3:48	7-7
2	Texas Tech	14:22	Ryan Bustin 35 yd field goal		13-78	4:56	7-10
2	Texas Tech	6:58	Ryan Bustin 43 yd field goal		9-54	4:10	13-14
4	Texas Tech	0:56	SaDale Foster 3 yd run	Bustin kick	10-86	4:29	20-41

				S	SPECIA	L TEAN	AS TAC	KLES						
Player	Total	UA/A	UTEP	FAMU	KSU	TT	UT	KU	UND	ISU	BAY	WVU	OKST	TCU
Franklin, Aaron	5	4-1	-	1-1	-	3-0								
Bird, Jaydan	4	2-2	0-1	2-1	-	-								
Millard, Trey	4	1-3	0-2	1-1	-	-								
Hurst, Demontre	3	1-2	0-1	-	1-1	-								
Harris, Javon	2	1-1	-	1-1	-	-								
Jefferson, Tony	2	0-2	0-2	-	-	-								
Harris, Lamar	1	1-0	1-0	-	-	-								
Hunnicutt, Michael	1	1-0	1-0	-	-	-								
O'Hara, Patrick	1	-	-	-	0-1	-								
Paulsen, Jesse	1	1-0	-	1-0	-	-								
Way, Tress	1	1-0	1-0	-	-	-								
Wilson, Julian	1	0-1	0-1	-	-	-								

BIG YARDAGE GAMES

			OKLAHOM	A							OPPONEN	T			
			100-Yard Receive	ers							100-Yard Receiv	vers			
	Date	Opponent	Player	Rec.	Yds.	Avg.	Long		Date	Opponent	Player	Rec.	Yds.	Avg.	Long
1.	9/1	at UTEP	Kenny Stills	6	121	20.2	68t	1.	9/8	Florida A&M	Travis Harvey	4	118	29.5	75t
2.	9/8	Florida A&M	Kenny Stills	10	120	12.0	23								
3.	9/22	Kansas State	Sterling Shepard	7	108	15.4	24								
											100-Yard Rush	ers			
									Date	Opponent	Player	Att.	Yds.	Avg.	Long
			100-Yard Rushe	rs				1.	9/1	at UTEP	Nathan Jeffery	21	177	8.4	71
	Date	Opponent	Player	Att.	Yds.	Avg.	Long	2.	9/22	Kansas State	John Hubert	23	130	5.7	36
1.	9/1	at UTEP	Damien Williams	10	103	10.3	65t								
2.	9/8	Florida A&M	Damien Williams	10	156	15.6	89t								
											300-Yard Passe	ers			
			300-Yard Passe	rs					Date	Opponent	Player	Att.	Comp.	Yds.	Long
		•		-											
	Date	Opponent	Player	Att.	Comp.	Yds.	Long								

GOAL-TO-GO SITUATIONS

	GAN	NE-BY-GAME	SUMMARY				
Date	Opponent	Offense	Defense	Totals	Offense	Defense	
9/1	at UTEP	None	None	Goal-to-Go Situations	12	3	
9/8	Florida A&M	TD - Run	None	Scores	11	3	
		TD - Run		Total Points	63	18	
		TD - Pass TD - Run		Touchdowns	10	3	
		TD - Run		Field Goals	1	0	
		TD - Run		Fumbles	1	0	
9/22	Kansas State	Field Goal	TD - Run	Interceptions	0	0	
		Fumble	TD - Run	Missed Field Goals	0	0	
		TD - Run		Lost on Downs	0	0	
10/6	at Texas Tech	TD - Pass TD - Run	TD - Run	End of Half/Game	0	0	
10/0	at lexas lecti	TD - Run	ID - Kuli	Ran Out Clock	0	0	

Opponent

Florida A&M

at Texas Tech

at Texas Tech

at Texas Tech

Date 9/8

10/6

10/6 10/6

TURNOVER CHART

Result

Punt

Fumble

FG

TD

OKLAHOMA TAKEAWAYS

Qtr.

1st

1st

2nd

3rd

Yd-Line

FAMU49

TTU14

TTU47

TTU46

Takeaway

J. Harris - INT

A. Colvin - INT

J. Harris - INT

J. McFarland - INT

OKLAHOMA GIVEAWAYS

Date	Opponent	Giveaway	Qtr.	Yd-Line	Result
9/8	Florida A&M	Jones - INT	2nd	FAMU35	Punt
9/8	Florida A&M	Whaley - Fumble	2nd	0U30	FG
9/22	Kansas State	Jones - Fumble	2nd	0U1	TD
9/22	Kansas State	Bell - Fumble	2nd	KSU6	FG
9/22	Kansas State	Jones - INT	3rd	0U38	TD

					SPECI/	L TE	AMS					
Date	Opponent	Takeaway	Qtr.	Yd-Line	Result		Date	Opponent	Giveaway	Qtr.	Yd-Line	Result

TURNOVER SUMMARY								
Date	Opponent	Takeaways	Points Off	Giveaways	Points Off	TO Margin	Points Off Margir	
9/1	at UTEP	0	0	0	0	0	0	
9/8	Florida A&M	1	0	2	3	-1	-3	
9/22	Kansas State	0	0	3	17	-3	-17	
10/6	at Texas Tech	3	10	0	0	+3	+10	
10/13	vs. Texas							
10/20	Kansas							
10/27	Notre Dame							
11/3	at lowa State							
11/10	Baylor							
11/17	at West Virginia							
11/24	Oklahoma State							
12/1	at TCU							
	Totals	4	10	5	20	-1	-10	



BIG PLAY SUMMARY

RUSHES (10+ YARDS)

	-		DFFENSE	
	Date	Opponent	Oklahoma Player	Yards
1.	9/1	at UTEP	Dominique Whaley	18
2.	9/1	at UTEP	Damien Williams	12
3.	9/1	at UTEP	Damien Williams	65t
4.	9/1	at UTEP	Blake Bell	19
5.	9/8	Florida A&M	Dominique Whaley	13
6.	9/8	Florida A&M	Damien Williams	15t
7.	9/8	Florida A&M	Damien Williams	12
8.	9/8	Florida A&M	Brennan Clay	12
9.	9/8	Florida A&M	Brennan Clay	18
10.	9/8	Florida A&M	Damien Williams	89t
11.	9/8	Florida A&M	Trey Millard	15
12.	9/8	Florida A&M	Trey Millard	15
13.	9/8	Florida A&M	Damien Williams	18
14.	9/8	Florida A&M	Brennan Clay	10t
15.	9/8	Florida A&M	Dominique Whaley	11
16.	9/8	Florida A&M	Dominique Whaley	14
17.	9/8	Florida A&M	Blake Bell	10
18.	9/8	Florida A&M	Roy Finch	11
19.	9/8	Florida A&M	Roy Finch	15t
20.	9/8	Florida A&M	Roy Finch	17
21.	9/22	Kansas State	Dominique Whaley	10
22.	9/22	Kansas State	Roy Finch	11
23.	9/22	Kansas State	Dominique Whaley	10
24.	9/22	Kansas State	Brennan Clay	11
25.	10/6	at Texas Tech	Kenny Stills	13
26.	10/6	at Texas Tech	Dominique Whaley	18
27.	10/6	at Texas Tech	Trey Millard	11
28.	10/6	at Texas Tech	Damien Williams	12

DEFENSE						
Date	Opponent	Opponent Player	Yards			
9/1	at UTEP	Nathan Jeffery	14			
9/1	at UTEP	Nathan Jeffrey	14			
9/1	at UTEP	Carson Meger	10			
9/1	at UTEP	Nathan Jeffrey	20			
9/1	at UTEP	Nathan Jeffrey	71			
9/1	at UTEP	Nathan Jeffrey	12			
9/8	Florida A&M	James Owens	14			
9/8	Florida A&M	Eddie Rocker	16			
9/8	Florida A&M	Eddie Rocker	10			
9/8	Florida A&M	James Owens	12			
9/22	Kansas State	Collin Klein	13			
9/22	Kansas State	John Hubert	10			
9/22	Kansas State	John Hubert	36			
9/22	Kansas State	Collin Klein	17			
9/22	Kansas State	John Hubert	11			
10/6	at Texas Tech	Eric Stephens	13			
10/6	at Texas Tech	SaDale Foster	14			

PASS PLAYS (20+ YARDS)

OFFENSE								
	Date	Opponent	Oklahoma Players	Yards				
1.	9/1	at UTEP	Landry Jones to Kenny Stills	68t				
2.	9/8	Florida A&M	Landry Jones to Kenny Stills	23				
3.	9/8	Florida A&M	Landry Jones to Justin Brown	51				
4.	9/8	Florida A&M	Landry Jones to Kenny Stills	22				
5.	9/8	Florida A&M	Landry Jones to Kenny Stills	22				
6.	9/8	Florida A&M	Blake Bell to Sterling Shepard	28				
7.	9/22	Kansas State	Landry Jones to Sterling Shepard	24				
8.	9/22	Kansas State	Landry Jones to Sterling Shepard	21				
9.	9/22	Kansas State	Landry Jones to Trey Metoyer	27				
10.	10/6	at Texas Tech	Landry Jones to Durron Neal	25				
11.	10/6	at Texas Tech	Landry Jones to Damien Williams	38				

		DEFENSE	
Date	Opponent	Opponent Players	Yards
9/8	Florida A&M	Damien Fleming to Travis Harvey	26
9/8	Florida A&M	Damien Fleming to Travis Harvey	75t
9/22	Kansas State	Collin Klein to Chris Harper	21
9/22	Kansas State	Collin Klein to Travis Tannahill	21
9/22	Kansas State	Collin Klein to Tramaine Thompson	26
10/6	at Texas Tech	Seth Doege to Darrin Moore	35
10/6	at Texas Tech	Seth Doege to SaDale Foster	22
10/6	at Texas Tech	Michael Brewer to Javon Bell	36
10/6	at Texas Tech	Michael Brewer to Darrin Moore	25



INDIVIDUAL

Rushed 30 times OU: 30, Dominique Whaley at Kansas (10/15/11) Opp.: 32, Jordan Todman, Connecticut (1/1/11) **Rushed 40 times** OU: 55, Steve Owens at Oklahoma State (11/29/69) Opp.: 40, Ricky Williams, Texas (10/11/97) Rushed 50 times OU: 55, Steve Owens at Oklahoma State (11/29/69) Opp.: Under research **Rushed for 100 yards** OU: 156, Damien Williams, Florida A&M (9/8/12) Opp.: 130, John Hubert, Kansas State (9/22/12) Rushed for 200 yards OU: 208, DeMarco Murray vs. Utah State (9/4/10) Opp.: 213, Brad Smith, Missouri (10/5/02) **Rushed for 250 yards** OU: 291, De'Mond Parker vs. Texas (10/11/97) **Opp.:** Never Two 100-yard rushers OU: 122, Chris Brown and 114, Mossis Madu vs. Missouri (12/6/08) Opp.: 151, Joseph Randle and 119, Jeremy Smith, Oklahoma State (12/3/11) Three 100-yard rushers OU: 122, Kenyon Rasheed, 110, Ike Lewis and 107, Dewell Brewster vs. Pittsburgh (9/15/90) Opp.: Under research Quarterback rushed for 100 yards OU: 117, Jason White at Kansas (10/13/01) Opp.: 103, James Franklin, Missouri (9/24/11) Had a 70-yard run from scrimmage OU: 89, Damien Williams, Florida A&M (9/8/12) Opp.: 71, Nathan Jeffery at UTEP (9/1/12) **Rushed for three touchdowns** OU: 4, Damien Williams, Florida A&M (9/8/12) Opp.: 3, Ell Roberson, Kansas State (9/29/01) **Rushed for four touchdowns** OU: 4, Damien Williams, Florida A&M (9/8/12) Opp.: Under research **Rushed for five touchdowns** OU: 5, DeMarco Murray vs. North Texas (9/1/07) **Opp.: Under research Rushed for six touchdowns** OU: 6, Quentin Griffin vs. Texas (10/7/00) Opp.: Under research Passed for 300 yards OU: 447, Landry Jones at Baylor (11/19/11) Opp.: 479, Robert Griffin III, Baylor (11/19/11) Passed for 400 yards OU: 447, Landry Jones at Baylor (11/19/11) Opp.: 479, Robert Griffin III, Baylor (11/19/11) Passed for 500 yards OU: 505, Landry Jones at Kansas State (10/29/11) Opp.: Under research **Attempted 40 passes** OU: 40, Landry Jones, Texas Tech (10/6/12) Opp.: 44, James Vandenberg, Iowa (12/30/11) Attempted 50 passes OU: 50, Landry Jones at Oklahoma State (12/3/11) Opp.: 64, Ryan Tannehill, Texas A&M (11/5/11) Attempted 60 passes OU: 62, Landry Jones at Oklahoma State (11/27/10) Opp.: 64, Ryan Tannehill, Texas A&M (11/5/11)

OU: 5, Landry Jones at Kansas State (10/29/11) Opp.: 4, Robert Griffin III, Baylor (11/19/11) Threw four touchdown passes OU: 5, Landry Jones at Kansas State (10/29/11) Opp.: 4, Robert Griffin III, Baylor (11/19/11) Threw five touchdown passes OU: 5, Landry Jones at Kansas State (10/29/11) Opp.: 5, Matt Leinart, USC (1/4/05) Threw six touchdown passes OU: 6, Landry Jones vs. Tulsa (9/19/09) **Opp.: Under research** Non-quarterback touchdown pass OU: 17, Mark Bradley to Mark Clayton vs. Oklahoma State (11/1/03) Opp.: 5, Rex Burkhead to Kyler Reed, Nebraska (12/4/10) Caught 10 passes OU: 10, Kenny Stills, Florida A&M (9/8/12) Opp.: 10, Justin Blackmon, Oklahoma State (12/3/11) Had 100 yards receiving OU: 108, Sterling Shepard, Kansas State (9/22/12) Opp.: 118, Travis Harvey, Florida A&M (9/8/12) Had 150 yards receiving OU: 171, Ryan Broyles at Kansas State (10/29/11) Opp.: 208, Kendall Wright, Baylor (11/19/2011) Had 200 yards receiving OU: 217, Ryan Broyles at Kansas (10/15/11) Opp.: 208, Kendall Wright, Baylor (11/19/11) Had a 70-yard pass completion OU: 76, Landry Jones to James Hanna vs. Oklahoma State (11/27/10) Opp.: 75, Damien Fleming to Travis Harvey, Florida A&M (9/8/12) Caught two touchdown passes OU: 2, Jaz Reynolds at Kansas State (10/29/11) Opp.: 3, Alex Torres, Texas Tech (10/22/11) Caught three touchdown passes OU: 3, Ryan Broyles vs. Missouri (9/24/11) Opp.: 3, Alex Torres, Texas Tech (10/22/11) Caught four touchdown passes OU: 4, Jermaine Gresham vs. Texas A&M (11/3/07) **Opp.: Under research** Two 100-yard receivers OU: 171, Ryan Broyles and 101, Kenny Stills at Kansas State (10/29/11) Opp.: 176, Ernie Pierce and 145, Brandon Banks, Kansas State (10/25/08) 100-yard rusher and 100-yard receiver OU: 156 (rush), Damien Williams and 120 (rec.), Kenny Stills, Florida A&M (9/8/12)Opp.: 133 (rush), Henry Josey, 103 (rush), James Franklin and 119 (rec.), T.J. Moe, Missouri (9/24/11) **Returned a punt for a touchdown** OU: 87, Ryan Broyles vs. Oklahoma State (11/28/09) Opp.: 80, Jeremy Bloom, Colorado (12/7/02) Returned a kickoff for a touchdown OU: 91, DeMarco Murray vs. Baylor (11/10/07) Opp.: 100, Fozzy Whittaker, Texas (10/8/11) Returned an interception for a touchdown OU: 46, Javon Harris vs. Texas Tech (10/6/12) Opp.: 46, Dwayne Gratz, Conneticut (1/1/11) Returned a fumble for a touchdown OU: 56, Jamell Fleming and 19, David King vs. Texas (10/8/11) Opp.: 1, Jarell Childs, Kansas State (9/22/12)

Threw three touchdown passes

Returned a blocked field goal for a touchdown OU: 48, Darryl Bright vs. Texas Tech (11/21/98) Opp.: Under research

Returned a blocked punt for a touchdown OU: 0, Will Peoples vs. Texas Tech (11/23/02) Opp.: 24, Nathan Jeffery at UTEP (9/1/12) Had 10 tackles OU: 14, Tony Jefferson & 12, Javon Harris, Kansas State (9/22/12) Opp.: 10, DJ Johnson, Texas Tech (10/6/12) Had 15 tackles OU: 17, Quinton Carter vs. Texas Tech (11/13/10) Opp.: 16, Sam Holl, Baylor (11/19/11) Had 20 tackles OU: 22, Rocky Calmus at Colorado (10/30/99) Opp.: Under research **Blocked** a punt OU: Corey Nelson vs. Texas A&M (11/6/10) Opp.: Richard Spencer at UTEP (9/1/12) **Blocked a field goal** OU: Brodney Pool vs. Oregon (9/18/04) Opp.: Horace Miller at UTEP (9/1/12) Blocked an extra point attempt OU: Adrian Taylor vs. Kansas State (10/31/09) Opp.: Team, Texas A&M (11/14/09) **Recorded** a safety OU: Team vs. Baylor (11/20/10) (Forced fumble thru back of end zone) Opp.: Team, Texas A&M (11/6/10) (Bad snap thru end zone) **Kicked three field goals** OU: 4, Michael Hunnicutt vs. Iowa State (11/26/11) Opp.: 3, Quinn Sharp, Oklahoma State (12/3/11) Had 50-yard field goal OU: 53, Michael Hunnicutt at Kansas State (10/29/11) Opp.: 54, Anthony Cantele, Kansas State (10/29/11) Had a 70-yard punt OU: 71, Tress Way, Texas Tech (10/6/12) Opp.: 73, Mike Brandtner, Iowa State (10/14/06) **Converted a two-point PAT** OU: Paul Thompson to Juaquin Iglesias vs. Boise State (1/1/07) Opp.: Ryan Tannehill to Malcome Kennedy, Texas A&M (11/5/11) TEAM **Scored 40 points** 0U: 41-20, Texas Tech (10/6/12) Opp.: 44-10, Oklahoma State (12/3/11) **Scored 50 points** OU: 69-13, Florida A&M (9/8/12) Opp.: 55-19, USC (1/4/05) **Scored 60 points** OU: 69-13, Florida A&M (9/8/12) Opp.: 69-7, Nebraska (11/1/97) **Scored 70 points** 0U: 79 vs. North Texas (9/1/07) Opp.: 73-21, Nebraska (11/2/96) Posted a shutout OU: 52-0 vs. Iowa State (10/16/10) Opp.: 29-0, at Texas A&M (11/7/98) **Rushed for 200 yards** OU: 349, Florida A&M (9/8/12) Opp.: 213, Kansas State (9/22/12) Rushed for 300 yards

OU: 349, Florida A&M (9/8/12) Opp.: 351, Air Force (9/18/10) **Rushed for 400 yards** OU: 411 vs. Louisville (9/27/97)

Opp.: 409, Nebraska (11/1/97)

OU: Under research Opp.: Under research Rushed for 600 yards OU: 768 vs. Kansas State (10/15/88) **Opp.: Under research Rushed for 700 yards** OU: 768 vs. Kansas State (10/15/88) **Opp.: Under research** Rushed for less than 100 yards OU: 88, Kansas State (9/22/12) Opp.: 89, Texas Tech (10/6/12) **Rushed for five touchdowns** OU: 8, Florida A&M (9/8/12) Opp.: 5, Texas A&M (11/15/97) **Rushed for six touchdowns** OU: 8, Florida A&M (9/8/12) Opp.: 8, Nebraska (11/1/97) **Rushed for seven touchdowns** OU: 8, Florida A&M (9/8/12) Opp.: 8, Nebraska (11/1/97) **Rushed for eight touchdowns** OU: 8, Florida A&M (9/8/12) Opp.: 8, Nebraska (11/1/97) Passed for 300 yards OU: 313, Florida A&M (9/8/12) Opp.: 485, Baylor (11/19/11) Passed for 400 yards OU: 447 at Baylor (11/19/11) Opp.: 485, Baylor (11/19/11) Passed for 500 yards OU: 520 at Kansas State (10/29/11) **Opp.: Under research** Passed for less than 100 yards 0U: 77 at Oklahoma State (11/25/06) Opp.: 48 at UTEP (9/1/12) Passed for five touchdowns OU: 5 at Kansas State (10/29/11) Opp.: 5, USC, (1/4/05) Passed for six touchdowns OU: 6 vs. Miami (9/8/07) **Opp.: Under research** Gained 500 yards total offense OU: 662, Florida A&M (9/8/12) Opp.: 616, Baylor (11/19/11) Gained 600 yards total offense OU: 662, Florida A&M (9/8/12) Opp.: 616, Baylor (11/19/11) Gained 700 yards total offense OU: 829 vs. Kansas State (10/15/88) **Opp.: Under research** Gained 800 yards total offense OU: 829 vs. Kansas State (10/15/88) **Opp.: Under research** Held under 100 total yards **OU: Under research** Opp.: 44, Idaho State (9/12/09) Held under 200 total yards OU: 183 vs. Iowa State (10/16/10) Opp.: 171, Texas (10/8/05) **Gained 30 first downs** OU: 33, Florida A&M (9/8/12) Opp.: 32, Texas Tech (11/21/09)

9.1.12 • Sun Bowl (51,500) • El Paso, Texas



EL PASO, Texas -- Riding its defense all night and scoring a pair of touchdowns in the fourth quarter, No. 4 Oklahoma survived a scare by slogging out a 24-7 win over Texas-El Paso on Saturday night. Oklahoma labored from the start of its opener, unable to generate much of a running game or get

anything going downfield.

Tied at halftime and up just 10-7 after three quarters, the Sooners finally created a gap from the gritty Miners by stuffing UTEP on a fake punt to set up an 18-yard touchdown pass to Brannon Green midway through the fourth quarter.

They finally sealed it in the closing minutes, when Damien Williams burst through the right side and ran to the left pylon for a 65-yard touchdown run.

Jones threw for 222 yards and a pair of touchdowns on 21 of 36 passing while Williams had 103 yards on 10 carries, giving the Sooners a respectable 204 yards on the ground with his big run late. Nathan Jeffery ran for 177 yards and returned a blocked punt 24 yards for a touchdown for UTEP,

which also blocked a field goal to remain tied with Oklahoma at the half.

Score by Quarters	1	2	3	4		Score	
Oklahoma	7	0	3	14	-	24	Record: (1-0)
UTEP	7	0	0	0	-	7	Record: (0-1)

Scoring Summary

1st 09:00 UTEP - Jeffery, Nathan 24 yd blocked punt return (Warren, Dakota kick)

05:06 OU - Stills,Kenny 68 yd pass from Jones,Landry (Hunnicutt,Mike kick), 3-67 0:54

3rd 10:05 OU - Hunnicutt, Mike 38 yd field goal, 13-54 4:55

4th 10:32 OU - Green, Brannon 18 yd pass from Jones, Landry (Hunnicutt, Mike kick), 7-41 3:01 02:55 OU - Williams, Damien 65 yd run (Hunnicutt, Mike kick), 2-69 0:59

FIRST DOWNS	UTEP 19	OU 12
RUSHES-YARDS (NET)	37-205	36-207
PASSING YDS (NET)	222	48
Passes Att-Comp-Int	36-21-0	26-7-0
TOTAL OFFENSE PLAYS-YARDS	73-427	62-255
Fumble Returns-Yards	0-0	0-0
Punt Returns-Yards	3-30	5-66
Kickoff Returns-Yards	0-0	4-66
Interception Returns-Yards	0-0	0-0
Punts (Number-Avg)	8-40.6	8-45.9
Fumbles-Lost	3-0	2-0
Penalties-Yards	7-55	6-28
Possession Time	31:37	28:23
Third-Down Conversions	5 of 16	3 of 16
Fourth-Down Conversions	1 of 1	0 of 2
Red-Zone Scores-Chances	1-1	0-1
Sacks By: Number-Yards	2-5	3-19

RUSHING: Oklahoma-Williams, Damie 10-103; Whaley,Dom 11-54; Clay,Brennan 6-26; Shannon, Frank 1-19; Stills,Kenny 1-9; Bell,Blake 3-7; Millard,Trey 2-6; Jones,Landry 3-minus 19. UTEP-JEFFERY, Nathan 21-177; WILLIAMS, Xay 5-16; MEGER, Carson 1-10; DOWELL, L. 3-7; GOLDEN, Autrey 1-3; BELL, Josh 1-3; LESLIE, Jordan 1-minus 4; LAMAISON, Nick 3-minus 5.

PASSING: Oklahoma-Jones, Landry 21-36-0-222. UTEP-LAMAISON, Nick 6-23-0-39; MEGER, Carson 1-3-0-9.

RECEIVING: Oklahoma-Stills,Kenny 6-121; Brown, Justin 4-32; Metoyer, Trey 4-21; Whaley,Dom 3-1; Millard,Trey 2-19; Green, Brannon 1-18; Clay,Brennan 1-10. UTEP-PERRY, Kevin 1-13; TOMLINSON, Eric 1-11; TRAIL, Malcolm 1-9; WENRICK, Craig 1-7; LESLIE, Jordan 1-6; HAMILTON, Ian 1-4; JEFFERY, Nathan 1-minus 2.

INTERCEPTIONS: Oklahoma-None. UTEP-None.

FUMBLES: Oklahoma-Brown, Justin 1-0; Metoyer, Trey 1-0; Whaley, Dom 1-0. UTEP-WILLIAMS, Xay 1-0; EDWARDS, M. 1-0.

SACKS (UA-A): Oklahoma-Ndulue, Chuka 0-1; King, David 1-0; Favors, Rashod 1-0. UTEP-LITTLE, DeAndre 1-0; REED, Germard 1-0; ROBERTSON, Roy 1-0.

TACKLES (UA-A): Oklahoma-Jefferson, Tony 8-2; Harris, Javon 5-3; Ndulue, Chuka 6-1; Wort, Tom 4-3; Colvin, Aaron 4-2; Washington, R.J. 3-3; Favors, Rashod 3-1; Nelson, Corey 2-2; King, David 1-3; Hurst, Demontre 2-1; Lynn, Gabe 2-1; Bird, Jaydan 2-1; McFarland, Jama 1-2; Millard, Trey 1-1; Wilson, Julian 1-1; Harris, Lamar 1-0; Way, Tress 1-0; Hunnicutt, Mike 1-0; Everett, Kass 1-0; Ibiloye, Joseph 0-1. UTEP-FELY, Josh 4-8; GRAYSON, D. 4-5; ALEXIUS, Aubrey 4-3; BAGLEY, Marcus 3-4; ROPATI, A.J. 4-2; SHARP, Gage 5-0; THOMAS, Drew 4-1; SPENCER, R. 4-1; REED, Germard 4-1; LITTLE, DeAndre 3-1; PUENTE, Anthony 2-2; WOODARD, Darren 3-0; MORGAN, Derrick 3-0; DAVIDSON, James 2-1; MARK, Terr'l 1-2; WATKINS, Greg 2-0; ROBERTSON, Roy 1-1; MUNOZ, Ruben 0-2; CORDOVA, Justin 0-2; MILLER, Wesley 1-0; HUHN, Shane 1-0; JAMES, Adrian 1-0; JEFFERY, Nathan 1-0; CAMPBELL, Ian 0-1; MILLER, Morace 0-1.

9.8.12 • Gaylord Family - Oklahoma Mem. Stadium (84,852) • Norman, Okla.

FLORIDA A&M	13
#5 OKLAHOMA	69

NORMAN, Okla. -- Running back Damien Williams ran for 156 yards and four touchdowns in a recordsetting Owen Field debut, Kenny Stills added 120 yards receiving and a score, and No. 5 Oklahoma beat Florida A&M 69-13 on Saturday night.

Williams' rushing total was the most for a player in his first game at the Sooners' home field, and he became only the fourth player at the school to eclipse 100 yards rushing in each of his first two games. Williams surpassed the record set just last year by Dominique Whaley in his Owen Field debut,

running for 136 yards in last season's opener against Tulsa.

He had the clinching 65-yard touchdown run in the fourth quarter of last week at UTEP, and one-upped that by dashing 89 yards untouched for a score in the third quarter. That tied for the seventhlongest run in Oklahoma history.

Score by Quarters	1	2	3	4		Score	
Florida A&M	0	10	3	0	-	13	Record: (0-2)
Oklahoma	14	21	21	13	-	69	Record: (2-0)

Scoring Summary

- 1st 07:05 OU Williams, Damien 3 yd run (Hunnicutt, Mike kick), 5-67 1:18 05:17 OU - Williams, Damien 4 yd run (Hunnicutt, Mike kick), 1-4 0:05
- 2nd 10:52 FAMU VARNADORE, Chase 41 yd field goal, 4-6 1:30
 09:20 OU Williams, Damien 15 yd run (Hunnicutt, Mike kick), 7-75 1:32
 05:59 OU Stills, Kenny 16 yd pass from Jones, Landry (Hunnicutt, Mike kick), 3-8 1:15
 04:26 FAMU HARVEY, Travis 75 yd pass from FLEMING, Damien (VARNADORE, Chase kick), 3-78 1:28
 00:36 OU Metoyer, Trey 18 yd pass from Jones, Landry (Hunnicutt, Mike kick), 11-87 3:43
- 3rd
 12:11 OU Clay,Brennan 3 yd run (Hunnicutt,Mike kick), 8-67 2:43

 10:34 OU Williams, Damien 89 yd run (Hunnicutt,Mike kick), 1-89 0:11

 06:49 OU Clay,Brennan 10 yd run (Hunnicutt,Mike kick), 6-74 2:36

 02:10 FAMU VARNADORE,Chase 46 yd field goal, 8-51 4:34
- 4th 13:52 OU Whaley,Dom 4 yd run (Hunnicutt,Mike kick failed), 8-54 3:10 05:59 OU - Finch,Roy 15 yd run (Hunnicutt,Mike kick), 8-71 4:40

	FAMU	00
FIRST DOWNS	9	33
RUSHES-YARDS (NET)	28-61	41-349
PASSING YDS (NET)	174	313
Passes Att-Comp-Int	28-17-1	33-23-1
TOTAL OFFENSE PLAYS-YARDS	56-235	74-662
Fumble Returns-Yards	0-0	0-0
Punt Returns-Yards	14	3-102
Kickoff Returns-Yards	7-132	3-87
Interception Returns-Yards	11	1-1
Punts (Number-Avg)	10-36.0	2-38.5
Fumbles-Lost	0-0	1-1
Penalties-Yards	6-50	8-80
Possession Time	31:23	28:37
Third-Down Conversions	3 of 16	7 of 10
Fourth-Down Conversions	0 of 0	0 of 0
Red-Zone Scores-Chances	0-0	9-9
Sacks By: Number-Yards	3-24	5-22

RUSHING: FLORIDA A&M-OWENS, James 6-35; ROCKER, Eddie 8-34; STANLEY, JORDON 4-7; WILLIAMS, Lee 2-2; TEAM 1-minus 2; BASS, Tyler 2-minus 2; FLEMING, Damien 5-minus 13. OKLAHOMA-Williams, Damie 10-156; Whaley, Dom 10-63; Clay, Brennan 8-62; Finch, Roy 5-50; Millard, Trey 2-30; Bell, Blake 5-minus 2; Jones, Landry 1-minus 10.

PASSING: FLORIDA & M-FLEMING, Damien 11-21-1-133; BASS, Tyler 6-7-0-41. OKLAHOMA-Jones, Landry 19-28-1-252; Bell, Blake 4-5-0-61.

RECEIVING: FLORIDA A&M-FELIX, Admasen 5-19; HARVEY, Travis 4-118; ETHERIDGE, Micha 2-19; OWENS, James 2-8; WILLIAMS, Anthon 2-4; ROCKER, Eddie 1-7; MORRIS, Michael 1-minus 1. OKLAHOMA-Stills, Kenny 10-120; Shepard, S. 3-48; Metoyer, Trey 3-30; Brown, Justin 2-55; Green, Brannon 1-18; Whaley, Dom 1-13; Musil, Marshall 1-12; Clay, Brennan 1-11; Bester, L. 1-6.

INTERCEPTIONS: FLORIDA A&M-ROBERTS, Devan 1-minus 1. OKLAHOMA-Harris, Javon 1-1.

FUMBLES: FLORIDA A&M-None. OKLAHOMA-Whaley, Dom 1-1.

SACKS (UA-A): FLORIDA A&M-MAYES, Frances 1-0; SCOTT, Padric 1-0; JACKSON, Bobby 1-0. OKLAHOMA-McFarland, Jama 2-0; Ndulue, Chuka 1-0; Franklin, Aaron 1-0; Anderson, M. 1-0.

TACKLES (UA-A): FLORIDA A&M-PILLOW, Jonathan 10-3; DENMARK, Brandon 1-5. OKLAHOMA-Franklin, Aaron 5-1; Wort, Tom 3-2; Harris, Javon 3-1; Hurst, Demontre 3-0; Anderson, M. 3-0; Phillips, J. 3-0; Paulsen , Jesse 3-0; Nelson, Corey 2-1; McFarland, Jama 2-1; Bird, Jaydan 2-1; Shannon, Frank 1-2; Washington, R.J. 0-3; Colvin, Aaron 1-1; Millard, Trey 1-1; Harris, Lamar 1-1; Ndulue, Chuka 1-1; Simon, Gary 1-0; King, David 1-0; Stills, Kenny 1-0; Lynn, Gabe 1-0; Favors, Rashod 0-1; Jefferson, Tony 0-1; Wilson, Julian 0-1; Onuoha, Mike 0-1.



9.22.12 • Gaylord Family - Oklahoma Mem. Stadium (85,276) • Norman, Okla.



NORMAN, Okla. --- John Hubert ran for 130 yards and a touchdown, Jarell Childs scooped up a fumble and returned it for a score and No. 15 Kansas State beat No. 6 Oklahoma 24-19.

Oklahoma held a 3-0 lead with the ball in the second quarter when a one-yard fumble return by Kansas State's Jarell Childs put the Wildcats ahead, 7-3. OU appeared poised to retake the lead, but fumbled on the Kansas State one-yard line, setting up a K-State field goal. In total, three Oklahoma turnovers led to 17 Kansas State points.

Sooner quarterback Blake Bell put Oklahoma back on top 13-10 with five minutes remaining in the third quarter on a three-yard run for a touchdown, but 14-unanswered points by K-State were enough to hold on for the win.

Collin Klein picked up 228 yards of total offense and ran for the go-ahead touchdown early in the fourth quarter in a solid performance.

Landry Jones threw for 298 yards and a late touchdown to get Oklahoma (2-1, 0-1 Big 12) within five but Kansas State (4-0, 1-0) was able to run out the clock to pull out the victory.

Score by Quarters	1	2	3	4		Score	
Kansas State	0	10	0	14	-	24	Record: (4-0, 1-0)
Oklahoma	3	3	7	6	-	19	Record: (2-1, 0-1)

Scoring Summary

- 1st 06:16 OU Hunnicutt, Mike 28 yd field goal, 15-80 5:35
- 2nd 12:20 KSU Childs, Jarell 1 yd fumble recovery (Cantele, A. kick)
 - 02:28 KSU Cantele, A. 23 yd field goal, 13-88 6:59
 - 00:35 OU Hunnicutt, Mike 34 yd field goal, 9-58 1:53
- 3rd
 05:00 OU Bell,Blake 3 yd run (Hunnicutt,Mike kick), 11-88 3:46

 4th
 13:16 KSU Klein, Collin 5 yd run (Cantele, A. kick), 7-38 3:04

 07:27 KSU Hubert, John 9 yd run (Cantele, A. kick), 8-77 4:32
 - 04:09 OU Shepard, S. 10 yd pass from Jones,Landry (Jones,Landry pass failed), 10-65 3:14

	00	KSU
FIRST DOWNS	19	24
RUSHES-YARDS (NET)	44-213	27-88
PASSING YDS (NET)	149	298
Passes Att-Comp-Int	21-13-0	43-28-1
TOTAL OFFENSE PLAYS-YARDS	65-362	70-386
Fumble Returns-Yards	1-1	0-0
Punt Returns-Yards	0-0	0-0
Kickoff Returns-Yards	2-50	3-82
Interception Returns-Yards	1-0	0-0
Punts (Number-Avg)	5-37.0	3-37.7
Fumbles-Lost	0-0	3-2
Penalties-Yards	3-24	4-25
Possession Time	34:47	25:13
Third-Down Conversions	7 of 14	4 of 10
Fourth-Down Conversions	1 of 1	0 of 0
Red-Zone Scores-Chances	3-3	4-5
Sacks By: Number-Yards	1-11	0-0

RUSHING: Kansas State-Hubert, John 23-130; Klein, Collin 17-79; Thompson, T. 1-5; Lockett, Tyler 1-3; TEAM 2-minus 4. OKLAHOMA-Whaley,Dom 9-51; Williams, Damie 10-34; Clay,Brennan 2-15; Finch,Roy 1-11; Millard,Trey 1-minus 1; Bell,Blake 2-minus 2; Jones,Landry 2-minus 20.

PASSING: Kansas State-Klein, Collin 13-21-0-149. OKLAHOMA-Jones, Landry 28-43-1-298.

RECEIVING: Kansas State-Lockett, Tyler 4-37; Thompson, T. 3-49; Tannahill, T. 2-34; Harper, Chris 2-23; Hubert, John 1-5; Wilson, Braden 1-1. OKLAHOMA-Shepard, S. 7-108; Stills, Kenny 6-60; Brown, Justin 6-48; Metoyer, Trey 3-39; Williams, Damie 2-19; Millard, Trey 2-1; Clay, Brennan 1-14; Green, Brannon 1-9.

INTERCEPTIONS: Kansas State-Zimmerman, Ty 1-0. OKLAHOMA-None.

FUMBLES: Kansas State-None. OKLAHOMA-Jones, Landry 2-1; Bell, Blake 1-1.

SACKS (UA-A): Kansas State-Tuggle, Justin 1-0. OKLAHOMA-None.

TACKLES (UA-A): Kansas State-Brown, Arthur 3-5; Chapman, Allen 5-2; Milo, Jarard 4-2; Evans, Randall 4-2; Malone, Nigel 3-3; Childs, Jarell 2-3; Davis, Adam 2-2; Mueller, Ryan 3-0; Zimmerman, Ty 2-1; Lutui, Vai 2-0; Tuggle, Justin 1-1; Walker, Tre 1-1; Williams, M. 1-0; Truman, J. 1-0; Britz, Travis 1-0; Boyd, Javonta 1-0; Burns, Morgan 1-0; Barnett, Dante 0-1; Cantele, A. 0-1; Sua, John 0-1. OKLAHOMA-Jefferson, Tony 8-6; Harris, Javon 7-5; Colvin, Aaron 5-1; Hurst, Demontre 4-1; McFarland, Jama 3-2; Nelson, Corey 3-1; King, David 2-2; Wort, Tom 1-3; Ndulue, Chuka 1-3; Lynn, Gabe 3-0; Washington, R.J. 1-1; Franklin, Aaron 1-1; Walker, Casey 0-2; Wilson, Julian 0-2; Stills, Kenny 1-0; O'Hara, Patrick 0-1.

10.6.12 • Jones AT&T Stadium (60,800) • Lubbock, Texas

#17 OKLAHOMA	41
TEXAS TECH	20

LUBBOCK, Texas -- Landry Jones passed for two touchdowns, Blake Bell ran for two more and No. 17 Oklahoma beat Texas Tech 41-20, avenging a home loss to the Red Raiders last season.

Both of Jones' touchdown passes went for 13 yards -- one each to Justin Brown and Kenny Stills. Bell, in at quarterback, scored his touchdowns from a yard out.

Javon Harris put the game out of reach midway through the third quarter when he returned an interception 46 yards for a TD to put the Sooners (3-1, 1-1) up 38-13.

The Red Raiders had their worst defensive performance this year, giving up 380 total yards after coming in ranked No. 1 in the nation.

The win was sweet for the Sooners, who lost 41-38 to the Red Raiders last season -- a defeat that broke Oklahoma's 39-game win streak in Norman. It was the first time the Sooners won in Lubbock since 2003.

It also upped the Sooners' record to 19-0 in games following a loss going back to 2004. They lost at home 24-19 to Kansas State (9/22). OU has never lost back-to-back Big 12 games under head coach Bob Stoops.

Score by Quarters	1	2	3	4		Score	
Oklahoma	7	17	17	0	-	41	Record: (3-1, 1-1)
Texas Tech	7	6	0	7	-	20	Record: (4-1, 1-1)

Scoring Summary

- 1st 10:59 OU Brown, Justin 13 yd pass from Jones,Landry (Hunnicutt,Mike kick), 12-75 4:01 07:11 TTU - Williams, Kenny 7 yd run (Bustin, Ryan kick), 9-71 3:48
- 2nd 14:22 TTU Bustin, Ryan 35 yd field goal, 13-78 4:56 11:08 OU - Bell,Blake 1 yd run (Hunnicutt,Mike kick), 9-66 3:14 06:58 TTU - Bustin, Ryan 43 yd field goal, 9-54 4:10 03:27 OU - Stills,Kenny 13 yd pass from Jones,Landry (Hunnicutt,Mike kick), 8-75 3:31 00:31 OU - Hunnicutt,Mike 33 yd field goal, 6-25 1:07
- 3rd
 09:13 OU Bell,Blake 1 yd run (Hunnicutt,Mike kick), 6-54 3:08
 08:40 OU Harris,Javon 46 yd interception return (Hunnicutt,Mike kick)

 00:47 OU Hunnicutt,Mike 42 yd field goal, 10-32 5:59
- 4th 00:56 TTU Foster, SaDale 3 yd run (Bustin, Ryan kick), 10-86 4:29

	OU	TTU
FIRST DOWNS	22	21
RUSHES-YARDS (NET)	29-121	32-89
PASSING YDS (NET)	259	271
Passes Att-Comp-Int	40-25-0	41-26-3
TOTAL OFFENSE PLAYS-YARDS	69-380	73-360
Fumble Returns-Yards	0-0	0-0
Punt Returns-Yards	13	0-0
Kickoff Returns-Yards	2-28	3-63
Interception Returns-Yards	3-65	0-0
Punts (Number-Avg)	4-45.2	4-41.0
Fumbles-Lost	2-1	1-0
Penalties-Yards	5-42	4-33
Possession Time	29:38	30:22
Third-Down Conversions	8 of 14	9 of 15
Fourth-Down Conversions	0 of 0	0 of 1
Red-Zone Scores-Chances	6-6	3-3
Sacks By: Number-Yards	2-18	0-0

RUSHING: Oklahoma-Williams, Damie 14-48; Whaley,Dom 2-22; Millard,Trey 4-19; Bell,Blake 7-17; Stills,Kenny 1-13; Clay,Brennan 1-2. Texas Tech-Foster, SaDale 11-44; Stephens, Eric 11-39; Williams, Kenny 7-24; Ward, Eric 1-0; Doege, Seth 2-minus 18.

PASSING: Oklahoma-Jones, Landry 25-40-0-259. TTU-Doege, Seth 22-36-3-203; Brewer, Michael 4-5-0-68.

RECEIVING: Oklahoma-Stills, Kenny 7-43; Williams, Damie 6-82; Shepard, S. 4-41; Brown, Justin 3-19; Neal, Durron 2-38; Millard, Trey 2-26; Bester, L. 1-10. Texas Tech-Moore, Darrin 5-80; Bell, Javon 3-55; Amaro, Jace 3-29; Foster, SaDale 3-26; Ward, Eric 3-20; Stephens, Eric 3-6; Williams, Tyson 2-15; Ontiveros, Omar 1-19; Williams, Kenny 1-10; Marquez, Brad 1-7; Torres, Alex 1-4.

INTERCEPTIONS: Oklahoma-Harris, Javon 1-46; McFarland, Jama 1-13; Colvin, Aaron 1-6. TTU-None.

FUMBLES: Oklahoma-Shepard, S. 1-0; McFarland, Jama 1-1. Texas Tech-Ontiveros, Omar 1-0.

SACKS (UA-A): Oklahoma-Shannon, Frank 1-0; Nelson, Corey 1-0. Texas Tech-None.

TACKLES (UA-A): Oklahoma-Nelson, Corey 6-0; Colvin, Aaron 6-0; Shannon, Frank 5-1; Wilson, Julian 5-1; Washington, R.J. 5-0; Jefferson, Tony 4-1; Ndulue, Chuka 4-0; Franklin, Aaron 3-1; Hurst, Demontre 3-0; Lynn, Gabe 2-1; Harris, Javon 2-0; Lindley, P.L. 2-0; Harris, Lamar 1-0; Paulsen, Jesse 1-0; Anderson, M. 1-0; Simon, Gary 1-0; Walker, Casey 1-0; Finch, Roy 1-0; Wort, Tom 1-0; Ibiloye, Joseph 0-1. Texas Tech-Johnson, D.J. 9-1; Davis, Cody 9-0; Douglas, Corne. 7-0; Smith, Will 1-2; Wesley, Dennell 2-0; Bullitt, Terr. 2-0; Porter, Tre' 2-0; Hyder, Kerry 2-0; Phillips, Jarv. 2-0; Neboh, Eugene 2-0; Simmons, Delvon 1-1; Awe, Micah 1-0.



BIG 12 TELECONFERENCE

This call is available to media only each Monday. To receive the media dial-in number, please email Joni Lehmann at joni@big12sports.com. Here is the order of participants ...

9:50 a.m. – Mack Brown, Texas 10:00 a.m. – Charlie Weis, Kansas **10:10 a.m. – Bob Stoops, Oklahoma** 10:20 a.m. – Mike Gundy, Oklahoma State 10:30 a.m. – Bill Snyder, Kansas State 10:40 a.m. – Dana Holgorsen, West Virginia 10:50 a.m. – Tommy Tuberville, Texas Tech 11:00 a.m. – Art Briles, Baylor 11:10 a.m. – Paul Rhoads, Iowa State 11:20 a.m. – Gary Patterson, TCU

The call will be available live and archived on www. Big12Sports.com. A replay will also be provided for 48 hours, beginning at 4 p.m. CT on Mondays at 866-243-0021.



BIG 12 MEDIA PRESEASON POLL

1. Oklahoma (32)	. 396
2. West Virginia (7)	339
3. Texas	291
4. Oklahoma State	267
5. TCU (1)	260
6. Kansas State (1)	257
7. Baylor	162
8. Iowa State	121
9. Texas Tech	116
10. Kansas	46

BIG 12 NEWS AND NOTES

• In the rankings – 9 teams receiving votes in coaches and AP with four in the top 15 of both polls, and two in top five of coaches poll.

• The Big 12 is the only league with eight teams with one or fewer losses.

• The Big 12 has the top three teams in total offense; seven in the top 25 in scoring offense; and five in the top 25 in scoring defense.

• All 10 teams are in the top 27 of NCAA leaders for toughest schedule, sorted on cumulative opposition.

• The Big 12 has six of the top nine QBs in passing efficiency.

COVERING THE SOONERS

CREDENTIALS

Requests for credentials are accepted online. To receive the link to the web site, e-mail Karl Anderson at karl.anderson@ou.edu. Requests must be submitted by a sports director/editor at least eight days prior to the contest. Media must show government issued photo identification upon entering the stadium. If the name on the credential and the photo ID do not match, the credential is void.

FOR MEDIA ONLY

The University of Oklahoma Communicatoins office has opened a media-only website to assist in covering Sooner sports. The site is valuable for reporters, but also to desk personnel needing stock photographs or similar support. For information on accessing the site, contact Karl Anderson.

PRACTICE

All practice sessions are closed to media and public unless otherwise posted.

On days when post-practice interviews are conducted, media should gather outside the practice site 10-15 minutes before the workout is complete. Members of the athletics communications staff will escort media into the practice facility at the appropriate time.

ON THE INTERNET - SOONERSPORTS.COM

- Live audio of Bob Stoops' Monday media conference (Live air at 12:05 p.m.).
- Live/archived audio of Sooner Sports Talk with Bob Stoops (Tuesday nights starting at 7 p.m. CT).
- Live/archived audio of Coaches' Corner radio show (Thursday nights, starting at 7 p.m. CT).
 - Live in-game stats, blog and audio from the Sooner Radio Network.
 - Live/archived video of Bob Stoops' postgame press conference.
 - Archived full-game video and Bob Stoops' review TV show (Taped on Sunday each week).
 - Roster, schedules, media guides, game notes, depth chart and more at Sooner Gameday Central.

DAILY MEDIA AVAILABILITY (SUBJECT TO CHANGE)

Monday - Bob Stoops participates on the Big 12's weekly teleconference at 10:10 a.m. A weekly media luncheon will begin at 11:30 a.m. at the east-side stadium club on the third floor. Select players will be available at media tables at approximately 11:15 a.m. Coach Stoops' comments at the podium will begin at 12:05 p.m. QB Landry Jones will follow Coach Stoops at the podium. Defensive coaches and players are available following practice at approximately 5:40 p.m. Please wait at the SW corner of the stadium to be escorted to the Adrian Peterson Team Meeting Room for interviews.**

Tuesday - Offensive players and coaches will be available for post-practice interviews at approximately 5:40 p.m. Please wait at the SW corner of the stadium to be escorted to the Adrian Peterson Team Meeting Room for interviews.**

Wednesday - Head coach Bob Stoops will be available for a five-minute, off-camera media briefing immediately following practice at approximately 5:40 p.m. Media wishing to utilize this opportunity should advise Pete Moris on Wednesdays if they have a need to participate.

Thursday, Friday - No availability

Saturday - Postgame availability only. Members of the OU Athletics Communications staff will escort media representatives to the appropriate postgame interview areas with five minutes remaining in the game. The Oklahoma locker room, home or away, is closed to the media at all times. Coach Stoops and several Sooner players will be brought to a designated interview area; for home games that area is the Adrian Peterson Team Meeting Room.

*Coaches and players available at the luncheon will be unavailable the remainder of the week.

**Some players may have evening classes and will not available. Coach Stoops' radio show is Tuesday evenings and he may not be available after practice that evening.

The communications office extends a special thank you to **Mike Brooks**. The Blanchard, Okla., resident possesses what is likely the most comprehensive statistical database on OU football. His assistance and tireless research on game day and numerous other research projects is greatly appreciated.

2012 Oklahoma Football Oklahoma Overall Team Statistics (as of Oct 06, 2012) All games

Team Statistics	OU	OPP
SCORING	153	64
Points Per Game	38.2	16.0
FIRST DOWNS	98	61
Rushing	39	26
Passing	56	30
Penalty	3	5
RUSHING YARDAGE	762	570
Yards gained rushing	846	637
Yards lost rushing	84	67
Rushing Attempts	134	140
Average Per Rush	5.7	4.1
Average Per Game	190.5	142.5
TDs Rushing	12	4
PASSING YARDAGE	1093	642
Comp-Att-Int	97-152-2	63-116-4
Average Per Pass	7.2	5.5
Average Per Catch	11.3	10.2
Average Per Game	273.2	160.5
TDs Passing	7	1
TOTAL OFFENSE	1855	1212
Total Plays	286	256
Average Per Play	6.5	4.7
Average Per Game	463.8	303.0
KICK RETURNS: #-Yards	8-197	16-311
PUNT RETURNS: #-Yards	7-129	6-62
INT RETURNS: #-Yards	4-66	21
KICK RETURN AVERAGE	24.6	19.4
PUNT RETURN AVERAGE	18.4	10.3
INT RETURN AVERAGE	16.5	-0.5
FUMBLES-LOST	9-4	3-0
PENALTIES-Yards	24-202	19-135
Average Per Game	50.5	33.8
PUNTS-Yards	17-696	27-1076
Average Per Punt	40.9	39.9
Net punt average	36.1	34.3
KICKOFFS-Yards	29-1841	16-981
Average Per Kick	63.5	61.3
Net kick average	50.1	36.5
TIME OF POSSESSION/Game	28:46	31:14
3RD-DOWN Conversions	24/50	22/61
3rd-Down Pct	48%	36%
4TH-DOWN Conversions	1/1	1/4
4th-Down Pct	100%	25%
SACKS BY-Yards	9-45	8-63
MISC YARDS	0	24
TOUCHDOWNS SCORED	20	7
FIELD GOALS-ATTEMPTS	5-6	, 5-8
ON-SIDE KICKS	0-0	0-0
RED-ZONE SCORES	(20-21) 95%	(6-7) 86%
RED-ZONE TOUCHDOWNS	(16-21) 76%	(4-7) 57%
PAT-ATTEMPTS	(18-19) 95%	(7-7) 100%
ATTENDANCE	170128	100937
Games/Avg Per Game	2/85064	2/50468
Neutral Site Games	2,00004	0/0
		0,0
Score by Quarters 1st 2nd 3rd 4th OT Tot		

Score by Quarters	1st	2nd	3rd	4th	от	Total
Oklahoma	31	41	48	33	0	153
Opponents	14	26	3	21	0	64

2012 Oklahoma Football Oklahoma Overall Individual Statistics (as of Oct 06, 2012) All games

Rushing	gp	att	gain	loss	net	avg	td	lg	avg	l/g
Williams, Damie	4	44	354	13	341	7.8	5	89	85	.2
Whaley,Dom	4	32	190	0	190	5.9	1	18	47	.5
Clay, Brennan	4	17	105	0	105	6.2	2	18	26	.2
Finch,Roy	4	6	61	0	61	10.2	1	17	15	.2
Millard, Trey	4	9	55	1	54	6.0	0	15	13	.5
Stills,Kenny	4	2	22	0	22	11.0	0	13	5	.5
Bell,Blake	4	17	40	20	20	1.2	3	10	5	.0
Shannon, Frank	3	1	19	0	19	19.0	0	19	6	.3
Jones,Landry	4	6	0	50	-50	-8.3	0	0	-12	.5
Total	4	134	846	84	762	5.7	12	89	190	.5
Opponents	4	140	637	67	570	4.1	4	71	142	.5
Passing	gp	effic	c com	np-att-in	t p	oct	yds	td	lg	avg/g
Jones,Landry	4	135.23	3 93	-147-2	63	.3 1	032	7	68	258.0
Bell,Blake	4	182.48		1-5-0	80		61	0	28	15.2
Total	4	136.78	3 97	-152-2	63		093	7	68	273.2
Opponents	4	96.75	5 63	-116-4	54	.3	642	1	75	160.5
Receiving	gp	no.	yds	avg	td	lg	avg			
Stills,Kenny	4	29	344	11.9	3	68	86			
Brown, Justin	4	15	154	10.3	1	46	38			
Shepard, S.	4	14	197	14.1	1	28	49			
Metoyer, Trey	4	10	90	9.0	1	27	22			
Williams, Damie	4	8	102	12.8	0	38	25			
Millard, Trey	4	6	46	7.7	0	15	11	.5		
Whaley,Dom	4	4	14	3.5	0	13		.5		
Green, Brannon	4	3	45	15.0	1	18	11	.2		
Clay,Brennan	4	3	35	11.7	0	14	8	.8		
Neal, Durron	3	2	38	19.0	0	25	12	.7		
Bester, L.	4	2	16	8.0	0	10	4	.0		
Musil,Marshall	2	1	12	12.0	0	12	6	.0		
Total	4	97	1093	11.3	7	68	273	.2		
• ·										

4 63 642 10.2 1 75 160.5

Opponents

Punt Returns	no.	yds avg	td	lg
Brown, Justin	7	129 18.4	0	62
Total	7	129 18.4	0	62
Opponents	6	62 10.3	1	26
Interceptions	no.	yds avg	td	lg
Harris, Javon	2	47 23.5	1	46
Colvin,Aaron	1	6 6.0	0	6
McFarland, Jama	1	13 13.0	0	13
Total	4	66 16.5	1	46
Opponents	2	-1 -0.5	0	0
Kick Returns	no.	yds avg	td	lg
	<u>no.</u> 4	yds avg 102 25.5	td 0	lg 39
Kick Returns	-	J 0		
Kick Returns Finch,Roy	4	102 25.5	0	39
Kick Returns Finch,Roy Clay,Brennan	4	102 25.5 82 27.3	0 0	39 36
Kick Returns Finch,Roy Clay,Brennan Millard,Trey	4 3 1	102 25.5 82 27.3 13 13.0	0 0 0	39 36 13
Kick Returns Finch,Roy Clay,Brennan Millard,Trey Total	4 3 1 8	102 25.5 82 27.3 13 13.0 197 24.6	0 0 0	39 36 13 39
Kick Returns Finch,Roy Clay,Brennan Millard,Trey Total	4 3 1 8	102 25.5 82 27.3 13 13.0 197 24.6	0 0 0	39 36 13 39
Kick Returns Finch, Roy Clay, Brennan Millard, Trey Total Opponents	4 3 1 8 16	102 25.5 82 27.3 13 13.0 197 24.6 311 19.4	0 0 0 0	39 36 13 39 29
Kick Returns Finch, Roy Clay, Brennan Millard, Trey Total Opponents Fumble Returns	4 3 1 8 16 no .	102 25.5 82 27.3 13 13.0 197 24.6 311 19.4 yds avg	0 0 0 0 0 td	39 36 13 39 29 Ig

2012 Oklahoma Football Oklahoma Overall Individual Statistics (as of Oct 06, 2012) All games

				PAT				
Scoring	td	fg	kick	rush	rcv pass	dxp	saf	pts
Hunnicutt,Mike	-	5-6	18-19	-		-	-	33
Williams, Damie	5	-	-	-		-	-	30
Stills,Kenny	3	-	-	-		-	-	18
Bell,Blake	3	-	-	-		-	-	18
Clay,Brennan	2	-	-	-		-	-	12
Metoyer, Trey	1	-	-	-		-	-	6
Harris, Javon	1	-	-	-		-	-	6
Shepard, S.	1	-	-	-		-	-	6
Green, Brannon	1	-	-	-		-	-	6
Whaley,Dom	1	-	-	-		-	-	6
Brown, Justin	1	-	-	-		-	-	6
Finch,Roy	1	-	-	-		-	-	6
Jones,Landry	-	-	-	-	- 0-1	-	-	0
Total	20	5-6	18-19	-	- 0-1	-	-	153
Opponents	7	5-8	7-7	-		-	-	64

Total Offense	g	plays	rush	pass	total	avg/g
Jones, Landry	4	153	-50	1032	982	245.5
Williams, Damie	4	44	341	0	341	85.2
Whaley,Dom	4	32	190	0	190	47.5
Clay,Brennan	4	17	105	0	105	26.2
Bell, Blake	4	22	20	61	81	20.2
Finch,Roy	4	6	61	0	61	15.2
Millard, Trey	4	9	54	0	54	13.5
Stills, Kenny	4	2	22	0	22	5.5
Shannon, Frank	3	1	19	0	19	6.3
Total	4	286	762	1093	1855	463.8
Opponents	4	256	570	642	1212	303.0

Field Goals	fg	pct. 01-19	20-29	30-39	40-49	50-99	lg	blk
Hunnicutt,Mike	5-6	83.3 0-0	1-1	3-3	1-2	0-0	42	1
FG Sequence	Oklaho	ma		Орро				
UTEP	44,(38)			45,31	,41			
FLORIDA A&M	-			(41),(46)			
Kansas State	(28),(34	4)		(23)	-			
Texas Tech	(33),(42	,		(35),(43)			

Punting	no.	yds	avg	lg	tb	fc	i20 5	0+	blk
Way, Tress	16	696	43.5	71	1	5	8	4	1
team	1	0	0.0	0	0	0	0	0	0
Total	17	696	40.9	71	1	5	8	4	1
Opponents	27	1076	39.9	67	1	11	6	3	0
Kickoffs	no.	yds	avg	tb	ob	retn	ne	ty	/dln
O'Hara, Patrick	28	1785	63.8	13	0				
Way, Tress	1	56	56.0	0	0				
Total	29	1841	63.5	13	0	19.4	41.0	5	23
Opponents	16	981	61.3	8	0	24.6	36.5	5	28

Numbers in (parentheses) indicate field goal was made.

2012 Oklahoma Football Oklahoma Overall Individual Statistics (as of Oct 06, 2012) All games

All Purpose	g	rush	rcv	pr	kr	ir	total	avg/g
Williams, Damie	4	341	102	0	0	0	443	110.8
Stills,Kenny	4	22	344	0	0	0	366	91.5
Brown, Justin	4	0	154	129	0	0	283	70.8
Clay,Brennan	4	105	35	0	82	0	222	55.5
Whaley,Dom	4	190	14	0	0	0	204	51.0
Shepard, S.	4	0	197	0	0	0	197	49.2
Finch,Roy	4	61	0	0	102	0	163	40.8
Millard, Trey	4	54	46	0	13	0	113	28.2
Metoyer, Trey	4	0	90	0	0	0	90	22.5
Harris, Javon	4	0	0	0	0	47	47	11.8
Green, Brannon	4	0	45	0	0	0	45	11.2
Neal, Durron	3	0	38	0	0	0	38	12.7
Bell,Blake	4	20	0	0	0	0	20	5.0
Shannon, Frank	3	19	0	0	0	0	19	6.3
Bester, L.	4	0	16	0	0	0	16	4.0
McFarland, Jama	4	0	0	0	0	13	13	3.2
Musil,Marshall	2	0	12	0	0	0	12	6.0
Colvin,Aaron	4	0	0	0	0	6	6	1.5
Jones, Landry	4	-50	0	0	0	0	-50	-12.5
Total	4	762	1093	129	197	66	2247	561.8
Opponents	4	570	642	62	311	-1	1584	396.0

2012 Oklahoma Football Oklahoma Overall Defensive Statistics (as of Oct 06, 2012) All games

			Та	ckles		Sacks	Sacks Pass defense			Fumbles	blkd		
# Defensive Leaders	gp	ua	а	tot	tfl/yds	no-yds	int-yds	brup	qbh	rcv-yds	ff	kick	saf
1 Jefferson, Tony	4	20	10	30	0.5-0			1					
30 Harris, Javon	4	17	9	26	1.0-4		2-47	1					•
14 Colvin, Aaron	4	16	4	20			1-6	6					
98 Ndulue,Chuka	4	12	5	17	2.0-2	1.5-1			2				
21 Wort,Tom	4	9	8	17	1.5-6			1					
7 Nelson,Corey	4	13	4	17	1.5-9	1.0-8		1	1				
11 Washington, R.J.	4	9	7	16	1.5-6			1	1				
6 Hurst, Demontre	4	12	2	14				2					
25 Franklin, Aaron	4	9	3	12	1.0-8	1.0-8							
97 McFarland, Jama	4	5	6	11	3.0-10	2.0-9	1-13		1				
2 Wilson, Julian	4	6	5	11	1.0-2								
9 Lynn,Gabe	4	8	2	10	2.0-3								
90 King,David	4	4	5	9		1.0-0			2				
20 Shannon, Frank	3	6	3	9	1.0-10	1.0-10							
44 Bird,Jaydan	4	4	2	6									
1F Favors,Rashod	4	3	2	5	1.0-5	1.0-5			1				
42 Paulsen, Jesse	4	4		4									
1H Harris,Lamar	4	3	1	4									
77 Anderson, M.	3	4		4	1.0-4	1.0-4							
33 Millard, Trey	4	2	2	4									
80 Phillips, J.	4	3		3									
53 Walker, Casey	2	1	2	3					1				
27 Simon, Gary	2	2		2									
40 Lindley, P.L.	2	2		2					2				
5 Ibiloye,Joseph	4		2	2									
4 Stills, Kenny	4	2		2									
23 Everett, Kass	3	1		1							1		
43 O'Hara, Patrick	4		1	1									
36 Way, Tress	4	1		1									
84 Onuoha, Mike	2		1	1									
18 Hunnicutt, Mike	4	1		1									
22 Finch, Roy	4	1		1									
Total	4	180	86	266	18-69	9-45	4-66	13	11		1		
Opponents	4	188	91	279	22-93	8-63	21	18	10	4-1	6	2	

2012 Oklahoma Football Oklahoma Team Game-by-Game (as of Oct 06, 2012) All games

TEAM STATISTICS

			R	Rushing Receiving			1	Passing					Kick R	eturr	าร	Pi		tot			
Date	Opponent		no.	yds t	d Ig	no.	yds	, td Ic	cm	p-att-int	yds	td	lg n	o. yd	s t	d Ig	no.	yds	td	Ig	off
Sept 1	at UTEP		37		1 65	21	222	2 68	3	21-36-0	222					0 0		30	0	26	427
Sep 08	FLORIDA A&M		41	349	8 89	23	313	2 46		23-33-1	313	2	46	38	7	0 39	3	102	0	62	662
Sep 22	KANSAS STATE		27	87	1 11	28	299	1 27	7	28-43-1	299	1 3			2	0 36	0	0	0	0	386
Oct 06	at Texas Tech		29	121	2 18	25	259	2 38	3	25-40-0	259	2	38	2 2	8	0 15	1	-3	0	0	380
Oklahoma	3		134	762 1	289	97	1093	7 68	3 9	7-152-2	1093	7 (68	8 19	7	0 39	7	129	0	62	1855
			140	570	4 71	63	642	1 75	5 6	3-116-4	642	1	75 1	6 31	1	0 29	6	62	1	26	1212
													•							•	
Games p	layed: 4																				
Avg per r	ush: 5.7																				
Avg per c	atch: 11.3																				
	ciency: 136.78																				
Kick ret a																					
Punt ret a	0																				
	se avg/game: 561.8																				
	ense avg/gm: 463.8																				
	55	1	Та	ackles		Sacks Fumble					Pass	s Defe	ense		Blkd	PA	AT Atte	mpts			
Date C	Opponent	ua	а	total	tf	I-yds	no-y	ds	ff	fr-yds	int-yds	a g	bh bi	up	kick	k	ick ru	ish r	cv	saf	pts
Sept 1 a	at UTEP	49	28	77	5.	0-17	2.0)-5	1	0-0	0-0)	7	6	0		3-3	0	0	0	24
Sep 08 F	LORIDA A&M	38	20	58	6.	0-23	5.0-2	22	0	0-0	1-1		2	3	0	9.	10	0	0	0	69
Sep 22 k	KANSAS STATE	39	32	71	1	2.0-2	0.0	-0	0	0-0	0-0)	0	2	0		1-1	0	0	0	19
Oct 06 a	at Texas Tech	54	6	60	5.	0-27	2.0-2	18	0	0-0	3-65		2	2	0		5-5	0	0	0	41
Oklahoma	3	180	86	266	18.	0-69	9.5-4	45	1	0-0	4-66		11	13	0	18	-19	0	0	0	153
		188	91	279	22.	0-93	8.0-6	63	6	4-1	21		10	18	2		7-7	0	0	0	64
							nting					-	Field G					Kicko	offs		
	Opponent	no.	yds		<u> </u>	ong	blkd	tb	fc		i20				blkd		yd		avg	tb	ob
	at UTEP	8	325			54	1	1	2		4		1-2	38	1	5			64.8	1	0
	FLORIDA A&M	2	77			45	0	0	0		2		0-0	0	0	11	69		53.5	4	0
	KANSAS STATE	3	113			44	0	0	0	-	0		2-2	34	0	5			61.6	3	0
	at Texas Tech	4	181			71	0	0	3		2		2-2	42	0	8	51		53.9	5	0
Oklahoma	3	17	696	4 0.	9	71	1	1	5	4	8		5-6	42	1	29	184	1 (53.5	13	0

 71
 1
 1
 5

 67
 0
 1
 11

8 6

4 3

 5-6
 42

 5-8
 46

1 29 1841 0 16 981

61.3 8 0

17 696 27 1076

39.9

2012 Oklahoma Football Oklahoma Opponent Game-by-Game (as of Oct 06, 2012) All games

OPPONENT STATISTICS

		1	Rushing			Receiving Passing					Kio	ck Ret	urns		Pur	Ι	tot		
Date Oppor	nent	no.	yds td		5	td lo	cmp-	att-int	yds	td Ig	no.	yds	td	la	no.	yds	td	Iq	off
Sept 1 at UT		36	207 0		48	0 13	3 7	7-26-0	48	0 13	4	66	0	23	5	66		26	255
	RIDA A&M	28	61 0	16 17	174	1 75	5 17	7-28-1	174	1 75	7	132	0		1	-4	0	0	235
	SAS STATE	44	213 2	36 13	149	0 26	5 13	3-21-0	149	0 26	2	50	0	28	0	0	0	0	362
	kas Tech	32	89 2		271	0 36		5-41-3	271	0 36	3	63	0	29	0	0	0	0	360
Opponents		140	570 4	71 63	642	1 75	5 63-	116-4	642	1 75	16	311	0	29	6	62	1	26	1212
		134	762 12	89 97	1093	7 68	3 97-	152-2	1093	7 68	8	197	0	39	7	129	0	62 ⁻	1855
Games played: 4																			
Avg per rush: 4.1																			
Avg per catch: 10																			
Pass efficiency: 9																			
Kick ret avg: 19.4																			
Punt ret avg: 10.3																			
All purpose avg/g																			
Total offense avg																			
			Tackles		Sacks Fumble Pass D					Defens	е	BI	kd	PAT	Atten	npts			
Date Opponen	t ι	ia a	total	tfl-yds	no-yo	ls	ff fr	-yds	int-yds	qbh	brup	ki	ck	kic	k rus	sh ro	v s	saf	pts
Sept 1 at UTEP	Ę	57 38	95	6.0-26	3.0-1	9	2	0-0	0-0	8	5		2	1-	1	0	0	0	7
Sep 08 FLORID	A A&M 4	3 23	66	5.0-28	3.0-2	24	1	1-0	11	0	4	1	0	1-	1	0	0	0	13
Sep 22 KANSAS	S STATE 3	37 26	63	4.0-23	2.0-2	20	2	2-1	1-0	2	2	2	0	3-	3	0	0	0	24
Oct 06 at Texas		i1 4	55	7.0-16	0.0	-0	1	1-0	0-0		7		0	2-		0	0	0	20
Opponents	18	18 9 ⁻	279	22.0-93	8.0-6	53	6	4-1	21	10	18		2	7-	7	0	0	0	64
	18	80 86	266	18.0-69	9.5-4	15	1	0-0	4-66	11	13	3	0	18-1	9	0	0	0	153
	1			Pur	nting				I	Fie	ld Goa	als			ł	Kicko	ffs		
Date Opponen	ıt n	o. y	ds avg	long	blkd	tb	fc	50+	i20	md-at	tt loi	ng bl	kd	no.	yds	6	avg	tb	ob
Sept 1 at UTEP		8 3	67 45.9	67	0	1	1	3	1	0-	3	0	0	2	130	6	5.0	2	0
Sep 08 FLORID	A A&M 1	0 3	60 36.0	45	0	0	4	0	0	2-	2 4	46	0	4	245	6	1.2	1	0
Sep 22 KANSAS	S STATE	5 18	35 37.0	49	0	0	3	0	5	1-		23	0	5	302	6	0.4	2	0
		4 1	1 110	47	0	0	3	0	0	2-	2	43	0	5	304	6	0.8	3	0
Oct 06 at Texas	Tech	4 10	64 41.0	47	0		<u> </u>	0		<u> </u>			•				0.0		
Oct 06 at Texas Opponents		<u>4 10</u> 27 10			0	1	11	3	6	5-	8 4	46	0	16	981		1.3	8	0
	2	-	76 39.9	67	-		-				8 4					6			

2012 Oklahoma Football Oklahoma Game Superlatives (as of Oct 06, 2012) All games

INDIVIDUAL GAME HIGHS

Rushes 14 Williams, Damie at Texas Tech (Oct 06, 2012)	
Yards Rushing 156 Williams, Damie vs FLORIDA A&M (Sep 08, 2012)	
TD Rushes 4 Williams, Damie vs FLORIDA A&M (Sep 08, 2012)	
Long Rush 89 Williams, Damie vs FLORIDA A&M (Sep 08, 2012)	
Pass attempts 43 Jones, Landry vs Kansas State (Sep 22, 2012)	
Pass completions 28 Jones, Landry vs Kansas State (Sep 22, 2012)	
Yards Passing 299 Jones, Landry vs Kansas State (Sep 22, 2012)	
TD Passes 2 Jones, Landry at UTEP (Sept 1, 2012)	
2 Jones, Landry vs FLORIDA A&M (Sep 08, 2012)	
2 Jones, Landry at Texas Tech (Oct 06, 2012)	
Long Pass 68 Jones, Landry at UTEP (Sept 1, 2012)	
Receptions 10 Stills, Kenny vs FLORIDA A&M (Sep 08, 2012)	
Yards Receiving 121 Stills, Kenny at UTEP (Sept 1, 2012)	
TD Receptions 1 Stills, Kenny at UTEP (Sept 1, 2012)	
1 Green, Brannon at UTEP (Sept 1, 2012)	
1 Stills, Kenny vs FLORIDA A&M (Sep 08, 2012)	
1 Metoyer, Trey vs FLORIDA A&M (Sep 08, 2012)	
1 Shepard, S. vs Kansas State (Sep 22, 2012)	
1 Stills, Kenny at Texas Tech (Oct 06, 2012)	
1 Brown, Justin at Texas Tech (Oct 06, 2012)	
Long Reception 68 Stills, Kenny at UTEP (Sept 1, 2012)	
Field Goals 2 Hunnicutt, Mike vs Kansas State (Sep 22, 2012)	
2 Hunnicutt, Mike at Texas Tech (Oct 06, 2012)	
Long Field Goal 42 Hunnicutt, Mike at Texas Tech (Oct 06, 2012)	
Punts 7 Way, Tress at UTEP (Sept 1, 2012)	
Punting Avg 46.4 Way, Tress at UTEP (Sept 1, 2012)	
Long Punt 71 Way, Tress at Texas Tech (Oct 06, 2012)	
Punts inside 20 4 Way, Tress at UTEP (Sept 1, 2012)	
Long Punt Return 62 Brown, Justin vs FLORIDA A&M (Sep 08, 2012)	
Long Kickoff Return 39 Finch, Roy vs FLORIDA A&M (Sep 08, 2012)	
Tackles14Jefferson, Tony vs Kansas State (Sep 22, 2012)	
Sacks 2.0 McFarland, Jama vs FLORIDA A&M (Sep 08, 2012)	
Tackles For Loss 2.0 Lynn, Gabe at UTEP (Sept 1, 2012)	
2.0 McFarland, Jama vs FLORIDA A&M (Sep 08, 2012)	
Interceptions 1 Harris, Javon vs FLORIDA A&M (Sep 08, 2012)	
1 Colvin, Aaron at Texas Tech (Oct 06, 2012)	
1 Harris, Javon at Texas Tech (Oct 06, 2012)	
1 McFarland, Jama at Texas Tech (Oct 06, 2012)	

2012 Oklahoma Football Oklahoma Game Superlatives (as of Oct 06, 2012) All games

TEAM GAME HIGHS

Rushes	41	vs FLORIDA A&M (Sep 08, 2012)
Yards Rushing	349	vs FLORIDA A&M (Sep 08, 2012)
Yards Per Rush	8.5	vs FLORIDA A&M (Sep 08, 2012)
TD Rushes	8	vs FLORIDA A&M (Sep 08, 2012)
Pass attempts	43	vs Kansas State (Sep 22, 2012)
Pass completions	28	vs Kansas State (Sep 22, 2012)
Yards Passing	313	vs FLORIDA A&M (Sep 08, 2012)
Yards Per Pass	9.5	vs FLORIDA A&M (Sep 08, 2012)
TD Passes	2	at UTEP (Sept 1, 2012)
	2	vs FLORIDA A&M (Sep 08, 2012)
	2	at Texas Tech (Oct 06, 2012)
Total Plays	74	vs FLORIDA A&M (Sep 08, 2012)
Total Offense	662	vs FLORIDA A&M (Sep 08, 2012)
Yards Per Play	8.9	vs FLORIDA A&M (Sep 08, 2012)
Points	69	vs FLORIDA A&M (Sep 08, 2012)
Sacks By	5	vs FLORIDA A&M (Sep 08, 2012)
First Downs	33	vs FLORIDA A&M (Sep 08, 2012)
Penalties	8	vs FLORIDA A&M (Sep 08, 2012)
Penalty Yards	80	vs FLORIDA A&M (Sep 08, 2012)
Turnovers	3	vs Kansas State (Sep 22, 2012)
Interceptions By	3	at Texas Tech (Oct 06, 2012)
Punts	8	at UTEP (Sept 1, 2012)
Punting Avg	45.2	at Texas Tech (Oct 06, 2012)
Long Punt	71	at Texas Tech (Oct 06, 2012)
Punts inside 20	4	at UTEP (Sept 1, 2012)
Long Punt Return	62	vs FLORIDA A&M (Sep 08, 2012)

2012 Oklahoma Football Oklahoma Game Superlatives (as of Oct 06, 2012) All games

OPPONENT INDIVIDUAL GAME HIGHS

Yards Rushing177JEFFERY, Nathan, at UTEP (Sept 1, 2012)TD Rushes1Klein, Collin, vs Kansas State (Sep 22, 2012)1Hubert, John, vs Kansas State (Sep 22, 2012)1Foster, SaDale, at Texas Tech (Oct 06, 2012)1Williams, Kenny, at Texas Tech (Oct 06, 2012)Pass attempts362Doege, Seth, at Texas Tech (Oct 06, 2012)Yards Passing203203Doege, Seth, at Texas Tech (Oct 06, 2012)Yards Passing203204Doege, Seth, at Texas Tech (Oct 06, 2012)Yards Passing203205Doege, Seth, at Texas Tech (Oct 06, 2012)Yards Passing203206Doege, Seth, at Texas Tech (Oct 06, 2012)Yards Passing203209Doege, Seth, at Texas Tech (Oct 06, 2012)Yards Receiving118HARVEY, Travis, vs FLORIDA A&M (Sep 08, 2012)Yards Receiving15HARVEY, Travis, vs FLORIDA A&M (Sep 08, 2012)Yards Receiving16HARVEY, Travis, vs FLORIDA A&M (Sep 08, 201	Rushes	23	Hubert, John, vs Kansas State (Sep 22, 2012)
TD Rushes1Klein, Collin, vs Kansas State (Sep 22, 2012)1Hubert, John, vs Kansas State (Sep 22, 2012)1Foster, SaDale, at Texas Tech (Oct 06, 2012)Long Rush711JEFFERY, Nathan, at UTEP (Sept 1, 2012)Pass attempts3620Doege, Seth, at Texas Tech (Oct 06, 2012)Yards Passing203203Doege, Seth, at Texas Tech (Oct 06, 2012)Yards Passing203203Doege, Seth, at Texas Tech (Oct 06, 2012)Yards Passing203204Passes1FLEMING, Damien, vs FLORIDA A&M (Sep 08, 2012)Long Pass7575FELIX, Admasen, vs FLORIDA A&M (Sep 08, 2012)208S209S201Moore, Darrin, at Texas Tech (Oct 06, 2012)Yards Receiving118HARVEY, Travis, vs FLORIDA A&M (Sep 08, 2012)201Moore, Darrin, at Texas Tech (Oct 06, 2012)202Puntis203VARNADORE, Chase, vs FLORIDA A&M (Sep 08, 2012)203Eustin, Ryan, at Texas Tech (Oct 06, 2012)204Eustin, Ryan, at Texas Tech (Oct 06, 2012)205Eustin, Ryan, at Texas Tech (Oct 06, 2012)2062205Bustin, Ryan, at Texas Tech (Oct 06, 2012)206220622072208Bustin, Ryan, at Texas Tech (Oct 06, 2012)208CAMPBELL, Ian, at UTEP (Sept 1, 2012)209Puntis Adv45.9CAMPBELL, Ian, at UTEP (Sept 1, 2012)<	Yards Rushing	177	
1Hubert, John, vs Kansas State (Sep 22, 2012)1Foster, SaDale, at Texas Tech (Oct 06, 2012)1Williams, Kenny, at Texas Tech (Oct 06, 2012)2Dege, Seth, at Texas Tech (Oct 06, 2012)Pass attempts3636Doege, Seth, at Texas Tech (Oct 06, 2012)Pass completions222Deege, Seth, at Texas Tech (Oct 06, 2012)Yards Passing203203Doege, Seth, at Texas Tech (Oct 06, 2012)Yards Passing203204Pesses1FLEMING, Damien, vs FLORIDA A&M (Sep 08, 2012)Long Pass757FLEMING, Damien, vs FLORIDA A&M (Sep 08, 2012)Nore, Darrin, at Texas Tech (Oct 06, 2012)Yards Receiving118HARVEY, Travis, vs FLORIDA A&M (Sep 08, 2012)Yards Receiving118HARVEY, Travis, vs FLORIDA A&M (Sep 08, 2012)Long Reception75HARVEY, Travis, vs FLORIDA A&M (Sep 08, 2012)Yards Receiving118HARVEY, Travis, vs FLORIDA A&M (Sep 08, 2012)Long Reception75HARVEY, Travis, vs FLORIDA A&M (Sep 08, 2012)Long Field Goal46VARNADORE, Chase, vs FLORIDA A&M (Sep 08, 2012)Punts10HOLDREN, Branden, vs FLORIDA A&M (Sep 08, 2012)Long Punt67CAMPBELL, Ian, at UTEP (Sept 1, 2012)Long Punt Return26EDWARDS, M., at UTEP (Sept 1, 2012)Long Vickoff Return29Foster, SaDale, at Texas Tech (Oct 06, 2012)Tackles13 <td< td=""><td>Ŭ</td><td>1</td><td></td></td<>	Ŭ	1	
Image: Start StartFoster, SaDale, at Texas Tech (Oct 06, 2012)Long Rush1Williams, Kenny, at Texas Tech (Oct 06, 2012)Pass attempts36Doege, Seth, at Texas Tech (Oct 06, 2012)Pass attempts36Doege, Seth, at Texas Tech (Oct 06, 2012)Pass attempts203Doege, Seth, at Texas Tech (Oct 06, 2012)Yards Passing203Doege, Seth, at Texas Tech (Oct 06, 2012)TD Passes1FLEMING,Damien, vs FLORIDA A&M (Sep 08, 2012)Long Pass75FLEMING,Damien, vs FLORIDA A&M (Sep 08, 2012)Receptions5FELIX,Admasen, vs FLORIDA A&M (Sep 08, 2012)TD Reses118HARVEY,Travis, vs FLORIDA A&M (Sep 08, 2012)TD Receptions1HARVEY,Travis, vs FLORIDA A&M (Sep 08, 2012)TD Receptions1HARVEY,Travis, vs FLORIDA A&M (Sep 08, 2012)TD Receptions1HARVEY,Travis, vs FLORIDA A&M (Sep 08, 2012)Field Goal2VARNADORE,Chase, vs FLORIDA A&M (Sep 08, 2012)Long Field Goal46VARNADORE,Chase, vs FLORIDA A&M (Sep 08, 2012)Punts10HOLDREN,Branden, vs FLORIDA A&M (Sep 08, 2012)Punts nide 205Doerr, Ryan, vs Kansas State (Sep 22, 2012)Long Vart Return26EDWARDS, M, at UTEP (Sept 1, 2012)Long Kickoff Return29Foster, SaDale, at Texas Tech (Oct 06, 2012)Tackles13PILLOW,Jonathan, vs FLORIDA A&M (Sep 08, 2012)Long Kickoff Return29Foster, SaDale, at Texas Tech (Oct 06, 2012)Long Kickoff Return29Foster, SaDale, at Texas Tech (Oct 06,		1	· · ·
1Williams, Kenny, at Texas Tech (Oct 06, 2012)Long Rush71JEFFERY, Nathan, at UTEP (Sept 1, 2012)Pass attempts36Doege, Seth, at Texas Tech (Oct 06, 2012)Pass completions22Doege, Seth, at Texas Tech (Oct 06, 2012)Yards Passing203Doege, Seth, at Texas Tech (Oct 06, 2012)TD Passes1FLEMING, Damien, vs FLORIDA A&M (Sep 08, 2012)Long Pass75FLEMING, Damien, vs FLORIDA A&M (Sep 08, 2012)Receptions5FELIX, Admasen, vs FLORIDA A&M (Sep 08, 2012)Yards Receiving118HARVEY, Travis, vs FLORIDA A&M (Sep 08, 2012)TD Receptions1HARVEY, Travis, vs FLORIDA A&M (Sep 08, 2012)TD Receptions1HARVEY, Travis, vs FLORIDA A&M (Sep 08, 2012)Long Reception75HARVEY, Travis, vs FLORIDA A&M (Sep 08, 2012)Field Goals2VARNADORE, Chase, vs FLORIDA A&M (Sep 08, 2012)Long Field Goal46VARNADORE, Chase, vs FLORIDA A&M (Sep 08, 2012)Punts10HOLDREN, Branden, vs FLORIDA A&M (Sep 08, 2012)Punts10HOLDREN, Branden, vs FLORIDA A&M (Sep 08, 2012)Punts Inside 205Doerr, Ryan, vs Kansas State (Sep 22, 2012)Long Kickoff Return26EDWARDS, M., at UTEP (Sept 1, 2012)Long Kickoff Return26Foster, SaDale, at Texas Tech (Oct 06, 2012)Tackles13PILLOW, Jonathan, vs FLORIDA A&M (Sep 08, 2012)Sacks1.0ROBERTSON, Roy, at UTEP (Sept 1, 2012)Long Kickoff Return29Foster, SaDale, at Texas Tech (Oct 06, 2012) <td></td> <td>1</td> <td></td>		1	
Pass attempts36Doege, Seth, at Texas Tech (Oct 06, 2012)Pass completions22Doege, Seth, at Texas Tech (Oct 06, 2012)Yards Passing203Doege, Seth, at Texas Tech (Oct 06, 2012)TD Passes1FLEMING,Damien, vs FLORIDA A&M (Sep 08, 2012)Long Pass75FLEMING,Damien, vs FLORIDA A&M (Sep 08, 2012)Receptions5FELIX,Admasen, vs FLORIDA A&M (Sep 08, 2012)Moore, Darrin, at Texas Tech (Oct 06, 2012)Yards ReceivingTD Receptions1HARVEY,Travis, vs FLORIDA A&M (Sep 08, 2012)TD Receptions1HARVEY,Travis, vs FLORIDA A&M (Sep 08, 2012)Long Reception75HARVEY,Travis, vs FLORIDA A&M (Sep 08, 2012)Long Reception75HARVEY,Travis, vs FLORIDA A&M (Sep 08, 2012)Long Field Goal46VARNADORE,Chase, vs FLORIDA A&M (Sep 08, 2012)Punts10HOLDREN,Branden, vs FLORIDA A&M (Sep 08, 2012)Long Punt67CAMPBELL, Ian, at UTEP (Sept 1, 2012)Long Kickoff Return29Doerr, Ryan, vs Kansas State (Sep 22, 2012)Long Kickoff Return29Foster, SaDale, at Texas Tech (Oct 06, 2012)Tackles13PILLOW,Jonathan, vs FLORIDA A&M (Sep 08, 2012)1.0ROBERTSON, Roy, at UTEP (Sept 1, 2012)1.0LITTLE, DeAndre, at UTEP (Sept 1, 2012)1.0ROBERTSON, Roy, st FLORIDA A&M		1	Williams, Kenny, at Texas Tech (Oct 06, 2012)
Pass completions22Doege, Seth, at Texas Tech (Oct 06, 2012)Yards Passing203Doege, Seth, at Texas Tech (Oct 06, 2012)TD Passes1FLEMING, Damien, vs FLORIDA A&M (Sep 08, 2012)Long Pass75FLELMING, Damien, vs FLORIDA A&M (Sep 08, 2012)Receptions5FELIX, Admasen, vs FLORIDA A&M (Sep 08, 2012)Yards Receiving118HARVEY, Travis, vs FLORIDA A&M (Sep 08, 2012)Yards Receptions1HARVEY, Travis, vs FLORIDA A&M (Sep 08, 2012)TD Receptions1HARVEY, Travis, vs FLORIDA A&M (Sep 08, 2012)Long Reception75HARVEY, Travis, vs FLORIDA A&M (Sep 08, 2012)Field Goals2VARNADORE, Chase, vs FLORIDA A&M (Sep 08, 2012)Long Field Goal46VARNADORE, Chase, vs FLORIDA A&M (Sep 08, 2012)Puntis10HOLDREN, Branden, vs FLORIDA A&M (Sep 08, 2012)Puntis10HOLDREN, Branden, vs FLORIDA A&M (Sep 08, 2012)Puntis Avg45.9CAMPBELL, Ian, at UTEP (Sept 1, 2012)Long Punt67CAMPBELL, Ian, at UTEP (Sept 1, 2012)Long Punt Return26EDWARDS, M., at UTEP (Sept 1, 2012)Long Kickoff Return29Foster, SaDale, at Texas Tech (Oct 06, 2012)Tackles13PILLOW, Jonathan, vs FLORIDA A&M (Sep 08, 2012)Long Kickoff Return29Foster, SaDale, at Texas Tech (Oct 06, 2012)Long Kickoff Return10ROBERTSON, Roy, at UTEP (Sept 1, 2012)Long Kickoff Return10ROBERTSON, Roy, at UTEP (Sept 1, 2012)Long Kickoff Return10Germard, at UTE	Long Rush	71	JEFFERY, Nathan, at UTEP (Sept 1, 2012)
Yards Passing203Doege, Seth, at Texas Tech (Oct 06, 2012)TD Passes1FLEMING, Damien, vs FLORIDA A&M (Sep 08, 2012)Long Pass75FLEMING, Damien, vs FLORIDA A&M (Sep 08, 2012)Receptions5FELIX, Admasen, vs FLORIDA A&M (Sep 08, 2012)Yards Receiving118HARVEY, Travis, vs FLORIDA A&M (Sep 08, 2012)Yards Receiving118HARVEY, Travis, vs FLORIDA A&M (Sep 08, 2012)TD Receptions1HARVEY, Travis, vs FLORIDA A&M (Sep 08, 2012)Long Reception75HARVEY, Travis, vs FLORIDA A&M (Sep 08, 2012)Eield Goals2VARNADORE, Chase, vs FLORIDA A&M (Sep 08, 2012)Long Field Goal46VARNADORE, Chase, vs FLORIDA A&M (Sep 08, 2012)Punts10HOLDREN, Branden, vs FLORIDA A&M (Sep 08, 2012)Punts10HOLDREN, Branden, vs FLORIDA A&M (Sep 08, 2012)Punts inside 205Doerr, Ryan, vs Kansas State (Sep 22, 2012)Long Punt Return26EDWARDS, M., at UTEP (Sept 1, 2012)Long Kickoff Return29Foster, SaDale, at Texas Tech (Oct 06, 2012)Tackles13PILLOW, Jonathan, vs FLORIDA A&M (Sep 08, 2012)Sacks1.0ROBERTSON, Roy, at UTEP (Sept 1, 2012)Long1.0REED, Germard, at UTEP (Sept 1, 2012)Long Kickoff Return29Foster, SaDale, at Texas Tech (Oct 06, 2012)Sacks1.0ROBERTSON, Roy, at UTEP (Sept 1, 2012)Long1.0REED, Germard, at UTEP (Sept 1, 2012)Long1.0MAYES, Frances, vs FLORIDA A&M (Sep 08, 2012)Long<	Pass attempts	36	Doege, Seth, at Texas Tech (Oct 06, 2012)
Yards Passing203Doege, Seth, at Texas Tech (Oct 06, 2012)TD Passes1FLEMING, Damien, vs FLORIDA A&M (Sep 08, 2012)Long Pass75FLEMING, Damien, vs FLORIDA A&M (Sep 08, 2012)Receptions5FELIX, Admasen, vs FLORIDA A&M (Sep 08, 2012)Yards Receiving118HARVEY, Travis, vs FLORIDA A&M (Sep 08, 2012)Yards Receiving118HARVEY, Travis, vs FLORIDA A&M (Sep 08, 2012)TD Receptions1HARVEY, Travis, vs FLORIDA A&M (Sep 08, 2012)Long Reception75HARVEY, Travis, vs FLORIDA A&M (Sep 08, 2012)Eield Goals2VARNADORE, Chase, vs FLORIDA A&M (Sep 08, 2012)Long Field Goal46VARNADORE, Chase, vs FLORIDA A&M (Sep 08, 2012)Punts10HOLDREN, Branden, vs FLORIDA A&M (Sep 08, 2012)Punts10HOLDREN, Branden, vs FLORIDA A&M (Sep 08, 2012)Punts inside 205Doerr, Ryan, vs Kansas State (Sep 22, 2012)Long Punt Return26EDWARDS, M., at UTEP (Sept 1, 2012)Long Kickoff Return29Foster, SaDale, at Texas Tech (Oct 06, 2012)Tackles13PILLOW, Jonathan, vs FLORIDA A&M (Sep 08, 2012)Sacks1.0ROBERTSON, Roy, at UTEP (Sept 1, 2012)Long1.0REED, Germard, at UTEP (Sept 1, 2012)Long Kickoff Return29Foster, SaDale, at Texas Tech (Oct 06, 2012)Sacks1.0ROBERTSON, Roy, at UTEP (Sept 1, 2012)Long1.0REED, Germard, at UTEP (Sept 1, 2012)Long1.0MAYES, Frances, vs FLORIDA A&M (Sep 08, 2012)Long<	Pass completions	22	Doege, Seth, at Texas Tech (Oct 06, 2012)
Long Pass75FLEMING, Damien, vs FLORIDA A&M (Sep 08, 2012)Receptions5FELIX, Admasen, vs FLORIDA A&M (Sep 08, 2012)Yards Receiving118HARVEY, Travis, vs FLORIDA A&M (Sep 08, 2012)TD Receptions1HARVEY, Travis, vs FLORIDA A&M (Sep 08, 2012)TD Receptions1HARVEY, Travis, vs FLORIDA A&M (Sep 08, 2012)Field Goals2VARNADORE, Chase, vs FLORIDA A&M (Sep 08, 2012)Long Field Goal46VARNADORE, Chase, vs FLORIDA A&M (Sep 08, 2012)Punts10HOLDREN, Branden, vs FLORIDA A&M (Sep 08, 2012)Punts10HOLDREN, Branden, vs FLORIDA A&M (Sep 08, 2012)Punts10HOLDREN, Branden, vs FLORIDA A&M (Sep 08, 2012)Punts10CAMPBELL, Ian, at UTEP (Sept 1, 2012)Long Punt67CAMPBELL, Ian, at UTEP (Sept 1, 2012)Long Kickoff Return29Foster, SaDale, at Texas Tech (Oct 06, 2012)Tackles13PILLOW, Jonathan, vs FLORIDA A&M (Sep 08, 2012)Sacks1.0ROBERTSON, Roy, at UTEP (Sept 1, 2012)Long1.0LITTLE, DeAndre, at UTEP (Sept 1, 2012)Sacks1.0MAYES, Frances, vs FLORIDA A&M (Sep 08, 2012)1.0JACKSON, Bobby, vs FLORIDA A&M (Sep 08, 2012)1.0JACKSON, Bobby, vs FLORIDA A&M (Sep 08, 2012)1.0MAYES, Frances, vs FLORIDA A&M (Sep 08, 2012)1.0Boyd, Javonta, vs K	Yards Passing	203	
Receptions5FELIX, Admasen, vs FLORIDA A&M (Sep 08, 2012)Yards Receiving118HARVEY, Travis, vs FLORIDA A&M (Sep 08, 2012)TD Receptions1HARVEY, Travis, vs FLORIDA A&M (Sep 08, 2012)Long Reception75HARVEY, Travis, vs FLORIDA A&M (Sep 08, 2012)Field Goals2VARNADORE, Chase, vs FLORIDA A&M (Sep 08, 2012)Long Field Goal46VARNADORE, Chase, vs FLORIDA A&M (Sep 08, 2012)Long Field Goal46VARNADORE, Chase, vs FLORIDA A&M (Sep 08, 2012)Punts10HOLDREN, Branden, vs FLORIDA A&M (Sep 08, 2012)Punts10HOLDREN, Branden, vs FLORIDA A&M (Sep 08, 2012)Punts10HOLDREN, Branden, vs FLORIDA A&M (Sep 08, 2012)Long Punt67CAMPBELL, Ian, at UTEP (Sept 1, 2012)Long Punt Return26EDWARDS, M., at UTEP (Sept 1, 2012)Long Kickoff Return29Foster, SaDale, at Texas Tech (Oct 06, 2012)Tackles13PILLOW, Jonathan, vs FLORIDA A&M (Sep 08, 2012)Sacks1.0ROBERTSON, Roy, at UTEP (Sept 1, 2012)Long1.0REED, Germard, at UTEP (Sept 1, 2012)10JACKSON, Bobby, vs FLORIDA A&M (Sep 08, 2012)10MAYES, Frances, vs FLORIDA A&M (Sep 08, 2012)10SCOTT, Padric, vs FLORIDA A&M (Sep 08, 2012)10Tuggle, Justin, vs Kansas State (Sep 22, 2012)10Tuggle, Justin, vs Kansas State (Sep 22, 2012)10Tuggle, Justin, vs Kansas State (Sep 22, 2012)10Boyd, Javonta, vs Kansas State (Sep 22, 2012)10Boyd, Javonta, vs Kansa	TD Passes	1	FLEMING, Damien, vs FLORIDA A&M (Sep 08, 2012)
5Moore, Darrin, at Texas Tech (Oct 06, 2012)Yards Receiving118HARVEY, Travis, vs FLORIDA A&M (Sep 08, 2012)TD Receptions1HARVEY, Travis, vs FLORIDA A&M (Sep 08, 2012)Long Reception75HARVEY, Travis, vs FLORIDA A&M (Sep 08, 2012)Field Goals2VARNADORE, Chase, vs FLORIDA A&M (Sep 08, 2012)Long Field Goal46VARNADORE, Chase, vs FLORIDA A&M (Sep 08, 2012)Punts10HOLDREN, Branden, vs FLORIDA A&M (Sep 08, 2012)Punts10HOLDREN, Branden, vs FLORIDA A&M (Sep 08, 2012)Punting Avg45.9CAMPBELL, Ian, at UTEP (Sept 1, 2012)Long Punt67CAMPBELL, Ian, at UTEP (Sept 1, 2012)Long Punt keturn26EDWARDS, M., at UTEP (Sept 1, 2012)Long Kickoff Return29Foster, SaDale, at Texas Tech (Oct 06, 2012)Long Kickoff Return29Foster, SaDale, at Texas Tech (Oct 06, 2012)Sacks1.0ROBERTSON, Roy, at UTEP (Sept 1, 2012)Long1.0LITTLE, DeAndre, at UTEP (Sept 1, 2012)Long1.0MAYES, Frances, vs FLORIDA A&M (Sep 08, 2012)Sacks1.0ROBERTSON, Roy, at UTEP (Sept 1, 2012)Long1.0JACKSON, Bobby, vs FLORIDA A&M (Sep 08, 2012)Long1.0MAYES, Frances, vs FLORIDA A&M	Long Pass	75	FLEMING, Damien, vs FLORIDA A&M (Sep 08, 2012)
Yards Receiving118HARVEY, Travis, vs FLORIDA A&M (Sep 08, 2012)TD Receptions1HARVEY, Travis, vs FLORIDA A&M (Sep 08, 2012)Long Reception75HARVEY, Travis, vs FLORIDA A&M (Sep 08, 2012)Field Goals2VARNADORE, Chase, vs FLORIDA A&M (Sep 08, 2012)Long Field Goal46VARNADORE, Chase, vs FLORIDA A&M (Sep 08, 2012)Punts10HOLDREN, Branden, vs FLORIDA A&M (Sep 08, 2012)Punts10HOLDREN, Branden, vs FLORIDA A&M (Sep 08, 2012)Punting Avg45.9CAMPBELL, Ian, at UTEP (Sept 1, 2012)Long Punt67CAMPBELL, Ian, at UTEP (Sept 1, 2012)Punts inside 205Doerr, Ryan, vs Kansas State (Sep 22, 2012)Long Kickoff Return26EDWARDS, M., at UTEP (Sept 1, 2012)Long Kickoff Return29Foster, SaDale, at Texas Tech (Oct 06, 2012)Tackles1.0ROBERTSON, Roy, at UTEP (Sept 1, 2012)Sacks1.0ROBERTSON, Roy, at UTEP (Sept 1, 2012)1.0LITTLE, DeAndre, at UTEP (Sept 1, 2012)1.0JACKSON, Bobby, vs FLORIDA A&M (Sep 08, 2012)1.0MAYES, Frances, vs FLORIDA A&M (Sep 08, 2012)1.0MAYES, Frances, vs FLORIDA A&M (Sep 08, 2012)1.0SCOTT, Padric, vs FLORIDA A&M (Sep 08, 2012)1.0SCOTT, Padric, vs FLORIDA A&M (Sep 08, 2012)1.0Boyd, Javonta, vs Kansas State (Sep 22, 2012)1.0Boyd, Javonta, vs Kansas State (Sep 22, 2012)1.0Boyd, Javonta, vs Kansas State (Sep 22, 2012)1.0Boyd, Javonta, vs Kansas State (Sep 08, 2012)	Receptions	5	FELIX, Admasen, vs FLORIDA A&M (Sep 08, 2012)
TD Receptions1HARVEY, Travis, vs FLORIDA A&M (Sep 08, 2012)Long Reception75HARVEY, Travis, vs FLORIDA A&M (Sep 08, 2012)Field Goals2VARNADORE, Chase, vs FLORIDA A&M (Sep 08, 2012)Long Field Goal46VARNADORE, Chase, vs FLORIDA A&M (Sep 08, 2012)Punts10HOLDREN, Branden, vs FLORIDA A&M (Sep 08, 2012)Punts inside 205Doerr, Ryan, vs Kansas State (Sep 22, 2012)Long Funt Return26EDWARDS, M., at UTEP (Sept 1, 2012)Long Kickoff Return29Foster, SaDale, at Texas Tech (Oct 06, 2012)Tackles13PILLOW, Jonathan, vs FLORIDA A&M (Sep 08, 2012)Sacks1.0ROBERTSON, Roy, at UTEP (Sept 1, 2012)10JACKSON, Bobby, vs FLORIDA A&M (Sep 08, 2012)10JACKSON, Bobby, vs FLORIDA A&M (Sep 08, 2012)10MAYES, Frances, vs FLORIDA A&M (Sep 08, 2012)10SCOTT, Padric, vs FLORIDA A&M (Sep 08, 2012)10SCOTT, Padric, vs FLORIDA A&M (Sep 08, 2012)10Boyd, Javonta, vs Kansas State (Sep 22, 2012)10Boyd, Javonta, vs Kansas State (Sep 22, 2012)10ROBERTS, Devan, vs FLORIDA A&M (Sep 08, 2012)10ROBERTS, Devan, vs FLORIDA A&M (Sep 08, 2012)		5	Moore, Darrin, at Texas Tech (Oct 06, 2012)
Long Reception75HARVEY, Travis, vs FLORIDA A&M (Sep 08, 2012)Field Goals2VARNADORE, Chase, vs FLORIDA A&M (Sep 08, 2012)2Bustin, Ryan, at Texas Tech (Oct 06, 2012)Long Field Goal46VARNADORE, Chase, vs FLORIDA A&M (Sep 08, 2012)Punts10HOLDREN, Branden, vs FLORIDA A&M (Sep 08, 2012)Punting Avg45.9CAMPBELL, Ian, at UTEP (Sept 1, 2012)Long Punt67CAMPBELL, Ian, at UTEP (Sept 1, 2012)Punts inside 205Doerr, Ryan, vs Kansas State (Sep 22, 2012)Long Punt Return26EDWARDS, M., at UTEP (Sept 1, 2012)Long Kickoff Return29Foster, SaDale, at Texas Tech (Oct 06, 2012)Tackles13PILLOW, Jonathan, vs FLORIDA A&M (Sep 08, 2012)Sacks1.0ROBERTSON, Roy, at UTEP (Sept 1, 2012)1.0LITTLE, DeAndre, at UTEP (Sept 1, 2012)1.0MAYES, Frances, vs FLORIDA A&M (Sep 08, 2012)1.0SCOTT, Padric, vs FLORIDA A&M (Sep 08, 2012)1.0Tuggle, Justin, vs Kansas State (Sep 22, 2012)1.0Boyd, Javonta, vs Kansas State (Sep 22, 2012)1.0Tuggle, Justin, vs Kansas State (Sep 22, 2012)1.0Tuggle, Justin, vs Kansas State (Sep 22, 2012)1.0ROBERTS, Devan, vs FLORIDA A&M (Sep 08, 2012)1.0ROBERTS, Devan, vs FLORIDA A&M (Sep 08, 2012)	Yards Receiving	118	HARVEY,Travis, vs FLORIDA A&M (Sep 08, 2012)
Field Goals2VARNADORE, Chase, vs FLORIDA A&M (Sep 08, 2012)Long Field Goal46VARNADORE, Chase, vs FLORIDA A&M (Sep 08, 2012)Punts10HOLDREN, Branden, vs FLORIDA A&M (Sep 08, 2012)Punting Avg45.9CAMPBELL, Ian, at UTEP (Sept 1, 2012)Long Punt67CAMPBELL, Ian, at UTEP (Sept 1, 2012)Punts inside 205Doerr, Ryan, vs Kansas State (Sep 22, 2012)Long Runt Return26EDWARDS, M., at UTEP (Sept 1, 2012)Long Kickoff Return29Foster, SaDale, at Texas Tech (Oct 06, 2012)Tackles13PILLOW, Jonathan, vs FLORIDA A&M (Sep 08, 2012)Sacks1.0ROBERTSON, Roy, at UTEP (Sept 1, 2012)1.0LITTLE, DeAndre, at UTEP (Sept 1, 2012)1.0JACKSON, Bobby, vs FLORIDA A&M (Sep 08, 2012)1.0SCOTT, Padric, vs FLORIDA A&M (Sep 08, 2012)1.0Tuggle, Justin, vs Kansas State (Sep 22, 2012)1.0Boyd, Javonta, vs Kansas State (Sep 22, 2012)1.0ROBERTSON, Roy, st LORIDA A&M (Sep 08, 2012)1.0REED, Germard, at UTEP (Sept 1, 2012)1.0JACKSON, Bobby, vs FLORIDA A&M (Sep 08, 2012)1.0SCOTT, Padric, vs FLORIDA A&M (Sep 08, 2012)1.0Tuggle, Justin, vs Kansas State (Sep 22, 2012)1.0Boyd, Javonta, vs Kansas State (Sep 22, 2012)1.0ROBERTS, Devan, vs FLORIDA A&M (Sep 08, 2012)	TD Receptions	1	HARVEY,Travis, vs FLORIDA A&M (Sep 08, 2012)
2Bustin, Ryan, at Texas Tech (Oct 06, 2012)Long Field Goal46VARNADORE, Chase, vs FLORIDA A&M (Sep 08, 2012)Punts10HOLDREN, Branden, vs FLORIDA A&M (Sep 08, 2012)Punting Avg45.9Long Punt67CAMPBELL, Ian, at UTEP (Sept 1, 2012)Long Punt67CAMPBELL, Ian, at UTEP (Sept 1, 2012)Long Punt Return26EDWARDS, M., at UTEP (Sept 1, 2012)Long Kickoff Return29Foster, SaDale, at Texas Tech (Oct 06, 2012)Tackles13PILLOW, Jonathan, vs FLORIDA A&M (Sep 08, 2012)Sacks1.0ROBERTSON, Roy, at UTEP (Sept 1, 2012)1.0LITTLE, DeAndre, at UTEP (Sept 1, 2012)1.0REED, Germard, at UTEP (Sept 1, 2012)1.0JACKSON, Bobby, vs FLORIDA A&M (Sep 08, 2012)1.0SCOTT, Padric, vs FLORIDA A&M (Sep 08, 2012)1.0Tuggle, Justin, vs Kansas State (Sep 22, 2012)1.0Boyd, Javonta, vs Kansas State (Sep 22, 2012)1.0ROBERTS, Devan, vs FLORIDA A&M (Sep 08, 2012)	Long Reception	75	HARVEY, Travis, vs FLORIDA A&M (Sep 08, 2012)
Long Field Goal46VARNADORE, Chase, vs FLORIDA A&M (Sep 08, 2012)Punts10HOLDREN, Branden, vs FLORIDA A&M (Sep 08, 2012)Punting Avg45.9CAMPBELL, Ian, at UTEP (Sept 1, 2012)Long Punt67CAMPBELL, Ian, at UTEP (Sept 1, 2012)Punts inside 205Doerr, Ryan, vs Kansas State (Sep 22, 2012)Long Punt Return26EDWARDS, M., at UTEP (Sept 1, 2012)Long Kickoff Return29Foster, SaDale, at Texas Tech (Oct 06, 2012)Tackles13PILLOW, Jonathan, vs FLORIDA A&M (Sep 08, 2012)Sacks1.0ROBERTSON, Roy, at UTEP (Sept 1, 2012)1.0LITTLE, DeAndre, at UTEP (Sept 1, 2012)1.0JACKSON, Bobby, vs FLORIDA A&M (Sep 08, 2012)1.0MAYES, Frances, vs FLORIDA A&M (Sep 08, 2012)1.0SCOTT, Padric, vs FLORIDA A&M (Sep 08, 2012)1.0Tuggle, Justin, vs Kansas State (Sep 22, 2012)1.0Boyd, Javonta, vs Kansas State (Sep 22, 2012)1.0Douglas, Corne., at Texas Tech (Oct 06, 2012)1.0ROBERTS, Devan, vs FLORIDA A&M (Sep 08, 2012)	Field Goals	2	VARNADORE, Chase, vs FLORIDA A&M (Sep 08, 2012)
Punts10HOLDREN,Branden, vs FLORIDA A&M (Sep 08, 2012)Punting Avg45.9CAMPBELL, Ian, at UTEP (Sept 1, 2012)Long Punt67CAMPBELL, Ian, at UTEP (Sept 1, 2012)Punts inside 205Doerr, Ryan, vs Kansas State (Sep 22, 2012)Long Punt Return26EDWARDS, M., at UTEP (Sept 1, 2012)Long Kickoff Return29Foster, SaDale, at Texas Tech (Oct 06, 2012)Tackles13PILLOW,Jonathan, vs FLORIDA A&M (Sep 08, 2012)Sacks1.0ROBERTSON, Roy, at UTEP (Sept 1, 2012)1.0LITTLE, DeAndre, at UTEP (Sept 1, 2012)1.0REED, Germard, at UTEP (Sept 1, 2012)1.0JACKSON,Bobby, vs FLORIDA A&M (Sep 08, 2012)1.0SCOTT,Padric, vs FLORIDA A&M (Sep 08, 2012)1.0Tuggle, Justin, vs Kansas State (Sep 22, 2012)1.0Boyd, Javonta, vs Kansas State (Sep 22, 2012)1.0Boyd, Javonta, vs Kansas State (Sep 22, 2012)1.0ROBERTS,Devan, vs FLORIDA A&M (Sep 08, 2012)		2	Bustin, Ryan, at Texas Tech (Oct 06, 2012)
Punting Avg45.9CAMPBELL, Ian, at UTEP (Sept 1, 2012)Long Punt67CAMPBELL, Ian, at UTEP (Sept 1, 2012)Punts inside 205Doerr, Ryan, vs Kansas State (Sep 22, 2012)Long Punt Return26EDWARDS, M., at UTEP (Sept 1, 2012)Long Kickoff Return29Foster, SaDale, at Texas Tech (Oct 06, 2012)Tackles13PILLOW, Jonathan, vs FLORIDA A&M (Sep 08, 2012)Sacks1.0ROBERTSON, Roy, at UTEP (Sept 1, 2012)1.0LITTLE, DeAndre, at UTEP (Sept 1, 2012)1.0REED, Germard, at UTEP (Sept 1, 2012)1.0JACKSON, Bobby, vs FLORIDA A&M (Sep 08, 2012)1.0SCOTT, Padric, vs FLORIDA A&M (Sep 08, 2012)1.0SCOTT, Padric, vs FLORIDA A&M (Sep 08, 2012)1.0Tuggle, Justin, vs Kansas State (Sep 22, 2012)1.0Boyd, Javonta, vs Kansas State (Sep 22, 2012)1.0ROBERTS, Devan, vs FLORIDA A&M (Sep 08, 2012)1.0ROBERTS, Devan, vs FLORIDA A&M (Sep 08, 2012)	Long Field Goal	46	VARNADORE, Chase, vs FLORIDA A&M (Sep 08, 2012)
Long Punt67CAMPBELL, Ian, at UTEP (Sept 1, 2012)Punts inside 205Doerr, Ryan, vs Kansas State (Sep 22, 2012)Long Punt Return26EDWARDS, M., at UTEP (Sept 1, 2012)Long Kickoff Return29Foster, SaDale, at Texas Tech (Oct 06, 2012)Tackles13PILLOW, Jonathan, vs FLORIDA A&M (Sep 08, 2012)Sacks1.0ROBERTSON, Roy, at UTEP (Sept 1, 2012)1.0LITTLE, DeAndre, at UTEP (Sept 1, 2012)1.0REED, Germard, at UTEP (Sept 1, 2012)1.0JACKSON, Bobby, vs FLORIDA A&M (Sep 08, 2012)1.0SCOTT, Padric, vs FLORIDA A&M (Sep 08, 2012)1.0SCOTT, Padric, vs FLORIDA A&M (Sep 08, 2012)1.0Tuggle, Justin, vs Kansas State (Sep 22, 2012)1.0Boyd, Javonta, vs Kansas State (Sep 22, 2012)1.0Boyd, Javonta, vs Kansas State (Sep 22, 2012)1.0ROBERTS, Devan, vs FLORIDA A&M (Sep 08, 2012)	Punts	10	HOLDREN, Branden, vs FLORIDA A&M (Sep 08, 2012)
Punts inside 205Doerr, Ryan, vs Kansas State (Sep 22, 2012)Long Punt Return26EDWARDS, M., at UTEP (Sept 1, 2012)Long Kickoff Return29Foster, SaDale, at Texas Tech (Oct 06, 2012)Tackles13PILLOW, Jonathan, vs FLORIDA A&M (Sep 08, 2012)Sacks1.0ROBERTSON, Roy, at UTEP (Sept 1, 2012)1.0LITTLE, DeAndre, at UTEP (Sept 1, 2012)1.0REED, Germard, at UTEP (Sept 1, 2012)1.0JACKSON, Bobby, vs FLORIDA A&M (Sep 08, 2012)1.0MAYES, Frances, vs FLORIDA A&M (Sep 08, 2012)1.0SCOTT, Padric, vs FLORIDA A&M (Sep 08, 2012)1.0Tuggle, Justin, vs Kansas State (Sep 22, 2012)1.0Boyd, Javonta, vs Kansas State (Sep 22, 2012)1.0Douglas, Corne., at Texas Tech (Oct 06, 2012)Interceptions11ROBERTS, Devan, vs FLORIDA A&M (Sep 08, 2012)	Punting Avg	45.9	CAMPBELL, Ian, at UTEP (Sept 1, 2012)
Long Punt Return26EDWARDS, M., at UTEP (Sept 1, 2012)Long Kickoff Return29Foster, SaDale, at Texas Tech (Oct 06, 2012)Tackles13PILLOW, Jonathan, vs FLORIDA A&M (Sep 08, 2012)Sacks1.0ROBERTSON, Roy, at UTEP (Sept 1, 2012)1.0LITTLE, DeAndre, at UTEP (Sept 1, 2012)1.0REED, Germard, at UTEP (Sept 1, 2012)1.0JACKSON, Bobby, vs FLORIDA A&M (Sep 08, 2012)1.0MAYES, Frances, vs FLORIDA A&M (Sep 08, 2012)1.0SCOTT, Padric, vs FLORIDA A&M (Sep 08, 2012)1.0Tuggle, Justin, vs Kansas State (Sep 22, 2012)1.0Boyd, Javonta, vs Kansas State (Sep 22, 2012)1.0Douglas, Corne., at Texas Tech (Oct 06, 2012)Interceptions11ROBERTS, Devan, vs FLORIDA A&M (Sep 08, 2012)	Long Punt	67	CAMPBELL, Ian, at UTEP (Sept 1, 2012)
Long Kickoff Return29Foster, SaDale, at Texas Tech (Oct 06, 2012)Tackles13PILLOW, Jonathan, vs FLORIDA A&M (Sep 08, 2012)Sacks1.0ROBERTSON, Roy, at UTEP (Sept 1, 2012)1.0LITTLE, DeAndre, at UTEP (Sept 1, 2012)1.0REED, Germard, at UTEP (Sept 1, 2012)1.0JACKSON, Bobby, vs FLORIDA A&M (Sep 08, 2012)1.0JACKSON, Bobby, vs FLORIDA A&M (Sep 08, 2012)1.0MAYES, Frances, vs FLORIDA A&M (Sep 08, 2012)1.0SCOTT, Padric, vs FLORIDA A&M (Sep 08, 2012)1.0Tuggle, Justin, vs Kansas State (Sep 22, 2012)1.0Boyd, Javonta, vs Kansas State (Sep 22, 2012)1.0Douglas, Corne., at Texas Tech (Oct 06, 2012)Interceptions11ROBERTS, Devan, vs FLORIDA A&M (Sep 08, 2012)	Punts inside 20	5	Doerr, Ryan, vs Kansas State (Sep 22, 2012)
Tackles13PILLOW, Jonathan, vs FLORIDA A&M (Sep 08, 2012)Sacks1.0ROBERTSON, Roy, at UTEP (Sept 1, 2012)1.0LITTLE, DeAndre, at UTEP (Sept 1, 2012)1.0REED, Germard, at UTEP (Sept 1, 2012)1.0JACKSON, Bobby, vs FLORIDA A&M (Sep 08, 2012)1.0JACKSON, Bobby, vs FLORIDA A&M (Sep 08, 2012)1.0MAYES, Frances, vs FLORIDA A&M (Sep 08, 2012)1.0SCOTT, Padric, vs FLORIDA A&M (Sep 08, 2012)1.0Tuggle, Justin, vs Kansas State (Sep 22, 2012)1.0Boyd, Javonta, vs Kansas State (Sep 22, 2012)1.0Douglas, Corne., at Texas Tech (Oct 06, 2012)Interceptions11ROBERTS, Devan, vs FLORIDA A&M (Sep 08, 2012)	Long Punt Return	26	EDWARDS, M., at UTEP (Sept 1, 2012)
Sacks1.0ROBERTSON, Roy, at UTEP (Sept 1, 2012)1.0LITTLE, DeAndre, at UTEP (Sept 1, 2012)1.0REED, Germard, at UTEP (Sept 1, 2012)1.0JACKSON, Bobby, vs FLORIDA A&M (Sep 08, 2012)1.0JACKSON, Bobby, vs FLORIDA A&M (Sep 08, 2012)1.0MAYES, Frances, vs FLORIDA A&M (Sep 08, 2012)1.0SCOTT, Padric, vs FLORIDA A&M (Sep 08, 2012)1.0Tuggle, Justin, vs Kansas State (Sep 22, 2012)1.0Boyd, Javonta, vs Kansas State (Sep 22, 2012)Tackles For Loss3.01ROBERTS, Devan, vs FLORIDA A&M (Sep 08, 2012)	Long Kickoff Return	29	Foster, SaDale, at Texas Tech (Oct 06, 2012)
1.0LITTLE, DeAndre, at UTEP (Sept 1, 2012)1.0REED, Germard, at UTEP (Sept 1, 2012)1.0JACKSON, Bobby, vs FLORIDA A&M (Sep 08, 2012)1.0MAYES, Frances, vs FLORIDA A&M (Sep 08, 2012)1.0SCOTT, Padric, vs FLORIDA A&M (Sep 08, 2012)1.0SCOTT, Padric, vs FLORIDA A&M (Sep 08, 2012)1.0Tuggle, Justin, vs Kansas State (Sep 22, 2012)1.0Boyd, Javonta, vs Kansas State (Sep 22, 2012)Tackles For Loss3.01ROBERTS, Devan, vs FLORIDA A&M (Sep 08, 2012)	Tackles	13	PILLOW, Jonathan, vs FLORIDA A&M (Sep 08, 2012)
1.0REED, Germard, at UTEP (Sept 1, 2012)1.0JACKSON,Bobby, vs FLORIDA A&M (Sep 08, 2012)1.0MAYES,Frances, vs FLORIDA A&M (Sep 08, 2012)1.0SCOTT,Padric, vs FLORIDA A&M (Sep 08, 2012)1.0Tuggle, Justin, vs Kansas State (Sep 22, 2012)1.0Boyd, Javonta, vs Kansas State (Sep 22, 2012)1.0Douglas, Corne., at Texas Tech (Oct 06, 2012)Interceptions11ROBERTS,Devan, vs FLORIDA A&M (Sep 08, 2012)	Sacks	1.0	ROBERTSON, Roy, at UTEP (Sept 1, 2012)
1.0JACKSON,Bobby, vs FLORIDA A&M (Sep 08, 2012)1.0MAYES,Frances, vs FLORIDA A&M (Sep 08, 2012)1.0SCOTT,Padric, vs FLORIDA A&M (Sep 08, 2012)1.0Tuggle, Justin, vs Kansas State (Sep 22, 2012)1.0Boyd, Javonta, vs Kansas State (Sep 22, 2012)1.0Douglas, Corne., at Texas Tech (Oct 06, 2012)Interceptions11ROBERTS,Devan, vs FLORIDA A&M (Sep 08, 2012)		1.0	LITTLE, DeAndre, at UTEP (Sept 1, 2012)
1.0MAYES,Frances, vs FLORIDA A&M (Sep 08, 2012)1.0SCOTT,Padric, vs FLORIDA A&M (Sep 08, 2012)1.0Tuggle, Justin, vs Kansas State (Sep 22, 2012)1.0Boyd, Javonta, vs Kansas State (Sep 22, 2012)1.0Douglas, Corne., at Texas Tech (Oct 06, 2012)Interceptions11ROBERTS,Devan, vs FLORIDA A&M (Sep 08, 2012)		1.0	REED, Germard, at UTEP (Sept 1, 2012)
1.0SCOTT, Padric, vs FLORIDA A&M (Sep 08, 2012)1.0Tuggle, Justin, vs Kansas State (Sep 22, 2012)1.0Boyd, Javonta, vs Kansas State (Sep 22, 2012)Tackles For Loss3.0Interceptions1ROBERTS, Devan, vs FLORIDA A&M (Sep 08, 2012)		1.0	JACKSON,Bobby, vs FLORIDA A&M (Sep 08, 2012)
1.0Tuggle, Justin, vs Kansas State (Sep 22, 2012)1.0Boyd, Javonta, vs Kansas State (Sep 22, 2012)Tackles For Loss3.0Interceptions1ROBERTS, Devan, vs FLORIDA A&M (Sep 08, 2012)		1.0	MAYES, Frances, vs FLORIDA A&M (Sep 08, 2012)
1.0Boyd, Javonta, vs Kansas State (Sep 22, 2012)Tackles For Loss3.0Interceptions1ROBERTS, Devan, vs FLORIDA A&M (Sep 08, 2012)		1.0	SCOTT, Padric, vs FLORIDA A&M (Sep 08, 2012)
Tackles For Loss3.0Douglas, Corne., at Texas Tech (Oct 06, 2012)Interceptions1ROBERTS, Devan, vs FLORIDA A&M (Sep 08, 2012)		1.0	Tuggle, Justin, vs Kansas State (Sep 22, 2012)
Interceptions 1 ROBERTS, Devan, vs FLORIDA A&M (Sep 08, 2012)		1.0	Boyd, Javonta, vs Kansas State (Sep 22, 2012)
	Tackles For Loss	3.0	Douglas, Corne., at Texas Tech (Oct 06, 2012)
1 Zimmerman, Tv. vs Kansas State (Sep 22, 2012)	Interceptions	1	ROBERTS, Devan, vs FLORIDA A&M (Sep 08, 2012)
		1	Zimmerman, Ty, vs Kansas State (Sep 22, 2012)

2012 Oklahoma Football Oklahoma Game Superlatives (as of Oct 06, 2012) All games

OPPONENT TEAM GAME HIGHS

Rushes	44	vs Kansas State (Sep 22, 2012)
Yards Rushing	213	vs Kansas State (Sep 22, 2012)
Yards Per Rush	5.8	at UTEP (Sept 1, 2012)
TD Rushes	2	vs Kansas State (Sep 22, 2012)
	2	at Texas Tech (Oct 06, 2012)
Pass attempts	41	at Texas Tech (Oct 06, 2012)
Pass completions	26	at Texas Tech (Oct 06, 2012)
Yards Passing	271	at Texas Tech (Oct 06, 2012)
Yards Per Pass	7.1	vs Kansas State (Sep 22, 2012)
TD Passes	1	vs FLORIDA A&M (Sep 08, 2012)
Total Plays	73	at Texas Tech (Oct 06, 2012)
Total Offense	362	vs Kansas State (Sep 22, 2012)
Yards Per Play	5.6	vs Kansas State (Sep 22, 2012)
Points	24	vs Kansas State (Sep 22, 2012)
Sacks By	3	at UTEP (Sept 1, 2012)
	3	vs FLORIDA A&M (Sep 08, 2012)
First Downs	21	at Texas Tech (Oct 06, 2012)
Penalties	6	at UTEP (Sept 1, 2012)
	6	vs FLORIDA A&M (Sep 08, 2012)
Penalty Yards	50	vs FLORIDA A&M (Sep 08, 2012)
Turnovers	3	at Texas Tech (Oct 06, 2012)
Interceptions By	1	vs FLORIDA A&M (Sep 08, 2012)
	1	vs Kansas State (Sep 22, 2012)
Punts	10	vs FLORIDA A&M (Sep 08, 2012)
Punting Avg	45.9	at UTEP (Sept 1, 2012)
Long Punt	67	at UTEP (Sept 1, 2012)
Punts inside 20	5	vs Kansas State (Sep 22, 2012)
Long Punt Return	26	at UTEP (Sept 1, 2012)

2012 Oklahoma Football Oklahoma Rushing/Receiving Game-by-Game (as of Oct 06, 2012) All games

RUSHING	No-Yds/TD	UTEP	FAMU	KSU	TTU
Williams, Damie	44-341/5	10-103/1	10-156/4	10-34/0	14-48/0
Whaley,Dom	32-190/1	11-54/0	10-63/1	9-51/0	2-22/0
Clay, Brennan	17-105/2	6-26/0	8-62/2	2-15/0	1-2/0
Finch,Roy	6-61/1	-	5-50/1	1-11/0	-
Millard, Trey	9-54/0	2-6/0	2-30/0	11/0	4-19/0
Stills,Kenny	2-22/0	1-9/0	-	-	1-13/0
Bell,Blake	17-20/3	3-7/0	52/0	22/1	7-17/2
Shannon, Frank	1-19/0	1-19/0	-	DNP	-
Jones,Landry	650/0	319/0	110/0	221/0	-

RECEIVING	No-Yds/TD	UTEP	FAMU	KSU	TTU
Stills,Kenny	29-344/3	6-121/1	10-120/1	6-60/0	7-43/1
Shepard, S.	14-197/1	-	3-48/0	7-108/1	4-41/0
Brown, Justin	15-154/1	4-32/0	2-55/0	6-48/0	3-19/1
Williams, Damie	8-102/0	-	-	2-20/0	6-82/0
Metoyer, Trey	10-90/1	4-21/0	3-30/1	3-39/0	-
Millard, Trey	6-46/0	2-19/0	-	2-1/0	2-26/0
Green, Brannon	3-45/1	1-18/1	1-18/0	1-9/0	-
Neal, Durron	2-38/0	-	-	DNP	2-38/0
Clay,Brennan	3-35/0	1-10/0	1-11/0	1-14/0	-
Bester, L.	2-16/0	-	1-6/0	-	1-10/0
Whaley,Dom	4-14/0	3-1/0	1-13/0	-	-
Musil,Marshall	1-12/0	-	1-12/0	DNP	DNP

2012 Oklahoma Football Oklahoma Passing Game-by-Game (as of Oct 06, 2012) All games

#12 Jones,Landry	Comp	Att	Int	Pct	Yards	TD L	ong	Sacked	Effic
UTEP	21	36	0	58.3	222	2	68	3-19	128.47
FLORIDA A&M	19	28	1	67.9	252	2	46	1-10	159.89
Kansas State	28	43	1	65.1	299	1	27	2-20	126.55
Texas Tech	25	40	0	62.5	259	2	38	0-0	133.39
TOTALS	93	147	2	63.3	1032	7	68	6-49	135.23
#10 Bell,Blake	Comp	Att	Int	Pct	Yards	TD L	ong	Sacked	Effic
FLORIDA A&M	4	5	0	80.0	61	0	28	2-14	182.48
TOTALS	4	5	0	80.0	61	0	28	2-14	182.48

2012 Oklahoma Football Oklahoma Total Tackles Game-by-Game (as of Oct 06, 2012) All games

Total Tackles	UA-A	Total	UTEP	FAMU	KSU	TTU
Jefferson, Tony	20-10	30	8-2	0-1	8-6	4-1
Harris, Javon	17-9	26	5-3	3-1	7-5	2-0
Colvin, Aaron	16-4	20	4-2	1-1	5-1	6-0
Nelson,Corey	13-4	17	2-2	2-1	3-1	6-0
Wort,Tom	9-8	17	4-3	3-2	1-3	1-0
Ndulue,Chuka	12-5	17	6-1	1-1	1-3	4-0
Washington, R.J.	9-7	16	3-3	0-3	1-1	5-0
Hurst, Demontre	12-2	14	2-1	3-0	4-1	3-0
Franklin,Aaron	9-3	12	-	5-1	1-1	3-1
Wilson, Julian	6-5	11	1-1	0-1	0-2	5-1
McFarland, Jama	5-6	11	1-2	2-1	2-3	-
Lynn,Gabe	8-2	10	2-1	1-0	3-0	2-1
King,David	4-5	9	1-3	1-0	2-2	-
Shannon, Frank	6-3	9	-	1-2	DNP	5-1
Bird, Jaydan	4-2	6	2-1	2-1	-	-
Favors, Rashod	3-2	5	3-1	0-1	-	-
Millard, Trey	2-2	4	1-1	1-1	-	-
Anderson, M.	4-0	4	-	3-0	DNP	1-0
Harris,Lamar	3-1	4	1-0	1-1	-	1-0
Paulsen, Jesse	4-0	4	-	3-0	-	1-0
Walker,Casey	1-2	3	DNP	DNP	0-2	1-0
Phillips, J.	3-0	3	-	3-0	-	-
Lindley, P.L.	2-0	2	DNP	-	DNP	2-0
Simon, Gary	2-0	2	DNP	1-0	DNP	1-0
Stills,Kenny	2-0	2	-	1-0	1-0	-
Ibiloye, Joseph	0-2	2	0-1	-	-	0-1
Way, Tress	1-0	1	1-0	-	-	-
Hunnicutt,Mike	1-0	1	1-0	-	-	-
Finch,Roy	1-0	1	-	-	-	1-0
O'Hara,Patrick	0-1	1	-	-	0-1	-
Onuoha, Mike	0-1	1	DNP	0-1	DNP	-
Everett, Kass	1-0	1	1-0	-	DNP	-

2012 Oklahoma Football Oklahoma Sacks Game-by-Game (as of Oct 06, 2012) All games

SACKS	UA-A	Total	UTEP	FAMU	KSU	TTU
McFarland, Jama	2-0	2.0	-	2.0-9	-	-
Ndulue,Chuka	1-1	1.5	0.5-0	1.0-1	-	-
King,David	1-0	1.0	1.0-0	-	-	-
Nelson,Corey	1-0	1.0	-	-	-	1.0-8
Franklin, Aaron	1-0	1.0	-	1.0-8	-	-
Favors, Rashod	1-0	1.0	1.0-5	-	-	-
Anderson, M.	1-0	1.0	-	1.0-4	DNP	-
Shannon, Frank	1-0	1.0	-	-	DNP	1.0-10

2012 Oklahoma Football Oklahoma Tackle For Loss Game-by-Game (as of Oct 06, 2012) All games

TACKLES FOR LOSS	UA-A	Total	UTEP	FAMU	KSU	TTU
McFarland, Jama	3-0	3.0	-	2.0-9	1.0-1	-
Ndulue,Chuka	2-0	2.0	-	1.0-1	-	1.0-1
Lynn,Gabe	2-0	2.0	2.0-3	-	-	-
Nelson,Corey	1-1	1.5	-	-	0.5-1	1.0-8
Wort,Tom	1-1	1.5	1.0-5	0.5-1	-	-
Washington, R.J.	1-1	1.5	-	0.5-0	-	1.0-6
Anderson, M.	1-0	1.0	-	1.0-4	DNP	-
Favors, Rashod	1-0	1.0	1.0-5	-	-	-
Franklin, Aaron	1-0	1.0	-	1.0-8	-	-
Harris, Javon	1-0	1.0	1.0-4	-	-	-
Shannon, Frank	1-0	1.0	-	-	DNP	1.0-10
Wilson, Julian	1-0	1.0	-	-	-	1.0-2
Jefferson, Tony	0-1	0.5	-	-	0.5-0	-

2012 Oklahoma Football Oklahoma Return Stats Game-by-Game (as of Oct 06, 2012) All games

No-Yds	UTEP	FAMU	KSU	TTU
7-129	3-30	3-102	-	13
No-Yds	UTEP	FAMU	KSU	TTU
4-102	-	3-87	-	1-15
3-82	-	-	2-69	1-13
1-13	-	-	1-13	-
No-Yds	UTEP	FAMU	KSU	TTU
2-47	-	1-1	-	1-46
1-13	-	-	-	1-13
1-6	-	-	-	1-6
No-Yds	UTEP	FAMU	KSU	TTU
	7-129 No-Yds 4-102 3-82 1-13 No-Yds 2-47 1-13 1-6	No-Yds UTEP 4-102 - 3-82 - 1-13 - No-Yds UTEP 2-47 - 1-13 - 1-16 -	No-Yds UTEP FAMU 4-102 - 3-87 3-82 - - 1-13 - - No-Yds UTEP FAMU 2-47 - 1-1 1-13 - - 1-6 - -	No-Yds UTEP FAMU KSU 4-102 - 3-87 - 3-82 - - 2-69 1-13 - - 1-13 No-Yds UTEP FAMU KSU 2-47 - 1-1 - 1-13 - - - 1-13 1-6 - - - -

2012 Oklahoma Football Oklahoma Games Played (as of Oct 08, 2012) All games

##	PLAYER	GP-GS	UTEP	FAMU	KSU	TTU
15	Allen,Drew	1/-		XXX		
77	Anderson, M.	3/-	XXX	XXX		XXX
10	Bell,Blake	4/-	XXX	XXX	XXX	XXX
1B	Bester, L.	4/-	XXX	XXX	XXX	XXX
44	Bird, Jaydan	4/-	XXX	XXX	XXX	XXX
87	Bradley, Derric	1/-		XXX		
19	Brown, Justin	4/4	START	START	START	START
2E	Carter, Seth	1/-		XXX		
8D	Caudill, Don	1/-		XXX		
24	Clay,Brennan	4/-	XXX	XXX	XXX	XXX
14	Colvin, Aaron	4/4	START	START	START	START
56	Darlington, Ty	2/-		XXX		XXX
23	Everett, Kass	3/-	XXX	XXX		XXX
72	Farniok, Derek	2/-		XXX		XXX
1F	Favors,Rashod	4/-	XXX	XXX	XXX	XXX
22	Finch, Roy	4/-	XXX	XXX	XXX	XXX
25	Franklin Aaron	4/-	XXX	XXX	XXX	XXX
31	Franklin, Dan	4/-	XXX	XXX	XXX	XXX
45	Gastelum, Caleb	2/-	XXX	XXX		
82	Green, Brannon	4/-	XXX	XXX	XXX	XXX
85	Grissom,Geneo	3/-		XXX	XXX	XXX
30	Harris, Javon	4/4	START	START	START	START
1H	Harris,Lamar	4/-	XXX	XXX	XXX	XXX
52	Hughes, JP	1/-		XXX		
59	Hughes, Nathan	1/-		XXX		
18	Hunnicutt,Mike	4/-	XXX	XXX	XXX	XXX
6	Hurst, Demontre	4/4	START	START	START	START
5	Ibiloye,Joseph	4/1	START	XXX	XXX	XXX
64	Ikard,Gabe	4/4	START	START	START	START
68	Irwin,Bronson	4/4	START	START	START	START
1	Jefferson, Tony	4/4	START	START	START	START
69	Johnson,Lane	4/4	START	START	START	START
12	Jones,Landry	4/4	START	START	START	START
54	Kasitati, Nila	4/-	XXX	XXX	XXX	XXX
90	King, David	4/4	START	START	START	START
40	Lindley, P.L.	2/-		XXX		XXX
40 9	Lynn,Gabe	4/3	XXX	START	START	START
, 97	McFarland, Jama	4/4	START	START	START	START
88	McNamara, T.	2/1	XXX	START		
17	Metoyer, Trey	4/4	START	START	START	START
33	Millard, Trey	4/4	START	XXX	XXX	START
33 32	Musil,Marshall	2/-	XXX	XXX		
32 98	Ndulue,Chuka	4/4	START	START	 START	 START
98 13	Neal, Durron	3/-	XXX	XXX		XXX
13 7	Nelson,Corey	3/- 4/3	START	START	 START	XXX
7 43	O'Hara,Patrick	4/3 4/-	XXX	XXX	XXX	XXX XXX
43 84	Onuoha, Mike	4/- 2/-		XXX XXX		XXX XXX
04		21-		~~~		~~~

2012 Oklahoma Football Oklahoma Games Played (as of Oct 08, 2012) All games

42Paulsen, Jesse4/-XXXXXXXXXXXXXXX80Phillips, J.4/-XXXXXXXXXXXX81Ripkowski, A.4/-XXXXXXXXXXXX20Shannon, Frank3/-XXXXXXXXXXXX20Shannon, Frank3/-XXXXXXXXXXXX20Shead, Adam4/4STARTSTARTSTARTSTART3Shepard, S.4/1XXXXXXXXXXXX27Simon, Gary2/XXXXXX27Simon, Gary2/XXX4Stills, Kenny4/4STARTSTARTSTART4Stiker, Eric4/-XXXXXXXXXXXX91Tapper, Charles3/-XXXXXXXXX91Tapper, Charles3/-XXXXXXXXX91Tapper, Casey2/1STARTSTART91Walker, Casey2/1STARTXXXXXX93Walker, Casey2/1STARTSTART36Way, Tress4/-XXXXXXXXXXXX8Whaley, Dom4/3STARTSTARTSTART9Williams, Damie4/1XXXXXXXXXSTART9Williams, Daryl4/4STARTSTARTSTARTSTART	##	PLAYER	GP-GS	UTEP	FAMU	KSU	TTU
48Ripkowski, A.4/-XXXXXXXXXXXXXXX20Shannon, Frank3/-XXXXXXXXXXXX20Shead, Adam4/4STARTSTARTSTARTSTART3Shead, Adam4/4STARTSTARTSTARTSTART3Shepard, S.4/1XXXXXXSTARTSTART3Shepard, S.4/1XXXXXXSTARTXXX27Simon, Gary2/XXXXXX4Stills, Kenny4/4STARTSTARTSTARTSTART41Striker, Eric4/-XXXXXXXXXXXX91Tapper, Charles3/-XXXXXXXXX91Tapper, Charles3/-XXXXXXXXX91Tapper, Charles3/-XXXXXXXXX91Tapper, Charles3/-XXXXXXXXX91Tapper, Charles3/-XXXXXXXXX91Tapper, Casey2/1STARTXXX93Walker, Casey2/1STARTXXXXXX94XXXXXXXXXXXXXXXXXX95Walker, Casey2/1STARTXXX94XXXXXXXXXXXXXXXXXX95Walker, Casey2/1STARTSTART96 <t< td=""><td>42</td><td>Paulsen, Jesse</td><td>4/-</td><td>XXX</td><td>XXX</td><td>XXX</td><td>XXX</td></t<>	42	Paulsen, Jesse	4/-	XXX	XXX	XXX	XXX
20Shannon, Frank3/-XXXXXXXXXXXX74Shead,Adam4/4STARTSTARTSTARTSTART3Shepard, S.4/1XXXXXXSTARTSTART3Shepard, S.4/1XXXXXXSTARTXXX27Simon, Gary2/XXXXXX4Stills,Kenny4/4STARTSTARTSTARTSTART41Striker, Eric4/-XXXXXXXXXXXX91Tapper, Charles3/-XXXXXXXXX91Tapper, Charles3/-XXXXXXXXX91Tapper, Charles3/-XXXXXXXXX91Tapper, Charles3/-XXXXXXXXX91Tapper, Charles3/-XXXXXXXXX91Tapper, Charles3/-XXXXXXXXX91Tapper, Charles3/-XXXXXXXXX91Tapper, Charles3/-XXXXXXXXX93Walker,Casey2/1STARTXXX94Washington,R.J.4/3STARTSTARTSTARTXXX94Walker,Dom4/3STARTSTARTSTARTXXX94Williams, Damie4/1XXXXXXXXXSTART	80	Phillips, J.	4/-	XXX	XXX	XXX	XXX
74Shead,Adam4/4STARTSTARTSTARTSTARTSTART3Shepard, S.4/1XXXXXXSTARTXXX27Simon, Gary2/XXXSTARTXXX4Stills,Kenny4/4STARTSTARTSTARTSTART41Striker, Eric4/-XXXXXXXXXXXX91Tapper, Charles3/-XXXXXXXXX71Thompson,Tyrus4/-XXXXXXXXX53Walker,Casey2/1STARTSTART11Washington,R.J.4/3STARTSTARTXXXXXX36Way,Tress4/-XXXXXXXXXXXX8Whaley,Dom4/3STARTSTARTSTARTXXX2WWilliams, Damie4/1XXXXXXXXXSTART	48	Ripkowski, A.	4/-	XXX	XXX	XXX	XXX
3Shepard, S.4/1XXXXXXSTARTXXX27Simon, Gary2/XXXXXX4Stills, Kenny4/4STARTSTARTSTARTSTART41Striker, Eric4/-XXXXXXXXXXXX91Tapper, Charles3/-XXXXXXXXX71Thompson, Tyrus4/-XXXXXXXXX53Walker, Casey2/1STARTSTART11Washington, R.J.4/3STARTSTARTXXXXXX36Way, Tress4/-XXXXXXXXXXXX8Whaley, Dom4/3STARTSTARTSTARTXXX2WWilliams, Damie4/1XXXXXXXXXSTART	20	Shannon, Frank	3/-	XXX	XXX		XXX
27Simon, Gary2/XXXXXX4Stills, Kenny4/4STARTSTARTSTARTSTART41Striker, Eric4/-XXXXXXXXXXXX91Tapper, Charles3/-XXXXXXXXX71Thompson, Tyrus4/-XXXXXXXXX53Walker, Casey2/1STARTSTART11Washington, R.J.4/3STARTSTARTXXXXXX54Way, Tress4/-XXXXXXXXXXXX8Whaley, Dom4/3STARTSTARTSTARTSTART2WWilliams, Damie4/1XXXXXXXXXSTART	74	Shead,Adam	4/4	START	START	START	START
4Stills,Kenny4/4STARTSTARTSTARTSTART41Striker, Eric4/-XXXXXXXXXXXX91Tapper, Charles3/-XXXXXXXXX91Thompson,Tyrus4/-XXXXXXXXX53Walker,Casey2/1STARTSTART11Washington,R.J.4/3STARTSTARTXXXSTART36Way,Tress4/-XXXXXXXXXXXX8Whaley,Dom4/3STARTSTARTSTARTXXX2WWilliams, Damie4/1XXXXXXXXXSTART	3	Shepard, S.	4/1	XXX	XXX	START	XXX
41Striker, Eric4/-XXXXXXXXXXXX91Tapper, Charles3/-XXXXXXXXXXXX91Tapper, Charles3/-XXXXXXXXX91Thompson, Tyrus4/-XXXXXXXXX53Walker, Casey2/1STARTSTART11Washington, R.J.4/3STARTSTARTXXXSTART36Way, Tress4/-XXXXXXXXXXXX8Whaley, Dom4/3STARTSTARTSTARTSTART2WWilliams, Damie4/1XXXXXXXXXSTART	27	Simon, Gary	2/-		XXX		XXX
91Tapper, Charles3/-XXXXXXXXX71Thompson, Tyrus4/-XXXXXXXXX53Walker, Casey2/1STARTXXX11Washington, R.J.4/3STARTSTARTXXXSTART36Way, Tress4/-XXXXXXXXXXXX8Whaley, Dom4/3STARTSTARTSTARTSTART2WWilliams, Damie4/1XXXXXXXXXSTART	4	Stills,Kenny	4/4	START	START	START	START
71Thompson, Tyrus4/-XXXXXXXXXXXX53Walker, Casey2/1STARTXXX11Washington, R.J.4/3STARTSTARTXXXSTART36Way, Tress4/-XXXXXXXXXXXX8Whaley, Dom4/3STARTSTARTSTARTSTART2WWilliams, Damie4/1XXXXXXXXXSTART	41	Striker, Eric	4/-	XXX	XXX	XXX	XXX
53Walker,Casey2/1STARTXXX11Washington,R.J.4/3STARTSTARTXXXSTART36Way,Tress4/-XXXXXXXXXXXX8Whaley,Dom4/3STARTSTARTSTARTSTART2WWilliams, Damie4/1XXXXXXXXXSTART	91	Tapper, Charles	3/-	XXX	XXX		XXX
11Washington,R.J.4/3STARTSTARTXXXSTART36Way,Tress4/-XXXXXXXXXXXX8Whaley,Dom4/3STARTSTARTSTARTXXX2WWilliams, Damie4/1XXXXXXXXXSTART	71	Thompson,Tyrus	4/-	XXX	XXX	XXX	XXX
36Way,Tress4/-XXXXXXXXXXXX8Whaley,Dom4/3STARTSTARTSTARTXXX2WWilliams, Damie4/1XXXXXXXXXSTART	53	Walker,Casey	2/1			START	XXX
8Whaley,Dom4/3STARTSTARTSTARTXXX2WWilliams, Damie4/1XXXXXXSTART	11	Washington, R.J.	4/3	START	START	XXX	START
2W Williams, Damie 4/1 XXX XXX XXX START	36	Way, Tress	4/-	XXX	XXX	XXX	XXX
	8	Whaley,Dom	4/3	START	START	START	XXX
79 Williams, Daryl 4/4 START START START START	2W	Williams, Damie	4/1	XXX	XXX	XXX	START
	79	Williams, Daryl	4/4	START	START	START	START
2 Wilson, Julian 4/1 XXX XXX START	2	Wilson, Julian	4/1	XXX	XXX	XXX	START
50 Woods,Austin 4/- XXX XXX XXX XXX	50	Woods, Austin	4/-	XXX	XXX	XXX	XXX
21 Wort,Tom 4/4 START START START START	21	Wort,Tom	4/4	START	START	START	START

2012 Oklahoma Football Oklahoma By-Quarter Statistics (as of Oct 06, 2012) All games

3rd-Down Conversions

Date	Opponent		Score	Overa	all	1st Q	tr	2nd C	0tr	3rd C	Ωtr	4th C	2tr	Overtin	ne
Sept 1, 2012	at UTEP	W	24-7	5-16	31.2	1-4	25.0	1-4	25.0	0-4	0.0	3-4	75.0		
Sep 08, 2012	FLORIDA A&M	W	69-13	7-10	70.0	0-2	0.0	4-5	80.0	1-1	100.0	2-2	100.0		
Sep 22, 2012	KANSAS STATE	L	19-24	4-10	40.0	1-3	33.3	1-3	33.3	0-1	0.0	2-3	66.7		
Oct 06, 2012	at Texas Tech	W	41-20	8-14	57.1	3-4	75.0	2-3	66.7	2-3	66.7	1-4	25.0		
	Oklahoma			24-50	48.0	5-13	38.5	8-15	53.3	3-9	33.3	8-13	61.5	0-0	0.0
	Opponents			22-61	36.1	6-16	37.5	6-16	37.5	2-12	16.7	8-17	47.1	0-0	0.0

4th-Down Conversions

Date	Opponent		Score	Over	all	1st Q	tr	2nd Q	tr	3rd (2tr	4th Qt	r	Overtim	ne
Sept 1, 2012	at UTEP	W	24-7	1-1	100.0	0-0	0.0	0-0	0.0	1-1	100.0	0-0	0.0		
Sep 08, 2012	FLORIDA A&M	W	69-13	0-0	0.0	0-0	0.0	0-0	0.0	0-0	0.0	0-0	0.0		
Sep 22, 2012	KANSAS STATE	L	19-24	0-0	0.0	0-0	0.0	0-0	0.0	0-0	0.0	0-0	0.0		
Oct 06, 2012	at Texas Tech	W	41-20	0-0	0.0	0-0	0.0	0-0	0.0	0-0	0.0	0-0	0.0		
	Oklahoma			1-1	100.0	0-0	0.0	0-0	0.0	1-1	100.0	0-0	0.0	0-0	0.0
	Opponents			1-4	25.0	0-0	0.0	0-1	0.0	1-2	50.0	0-1	0.0	0-0	0.0

Time of Possession

Date	Opponent		Score	Overall	1st Qtr	2nd Qtr	3rd Qtr	4th Qtr	Overtime
Sept 1, 2012	at UTEP	W	24-7	31:37	6:36	6:56	8:49	9:16	
Sep 08, 2012	FLORIDA A&M	W	69-13	28:37	4:46	7:42	7:46	8:23	
Sep 22, 2012	KANSAS STATE	L	19-24	25:13	7:32	5:44	7:22	4:35	
Oct 06, 2012	at Texas Tech	W	41-20	29:38	5:07	7:52	9:07	7:32	
	Oklahoma		Total	115:05	24:01	28:14	33:04	29:46	0:00
			Avg.	28:46	6:00	7:03	8:16	7:26	0:00
	Opponents		Total	124:55	35:59	31:46	26:56	30:14	0:00
			Avg.	31:13	8:59	7:56	6:44	7:33	0:00

2012 Oklahoma Football Oklahoma Red-Zone Results (as of Oct 06, 2012) All games

Oklahoma Inside Opponent Red-Zone

				Times	Times	Total		Rush	Pass	FGs		Failed	to sco	re inside	e RZ	
Date	Opponent		Score	In RZ	Scored	Pts	TDs	TDs	TDs	Made	FGA	Down	Int	Fumb	Half	Game
Sept 1, 2012	at UTEP	W	24-7	1	1	7	1	0	1	0	0	0	0	0	0	0
Sep 08, 2012	FLORIDA A&M	W	69-13	9	9	62	9	7	2	0	0	0	0	0	0	0
Sep 22, 2012	KANSAS STATE	L	19-24	5	4	19	2	1	1	2	0	0	0	1	0	0
Oct 06, 2012	at Texas Tech	W	41-20	6	6	34	4	2	2	2	0	0	0	0	0	0
	Totals			21	20	122	16	10	6	4	0	0	0	1	0	0

20 of 21 (95.2%)

Opponents Inside Oklahoma Red-Zone

				Times	Times	Total		Rush	Pass	FGs		Failed	to sco	re inside	RZ	
Date	Opponent		Score	In RZ	Scored	Pts	TDs	TDs	TDs	Made	FGA	Down	Int	Fumb	Half	Game
Sept 1, 2012	at UTEP	W	24-7	1	0	0	0	0	0	0	1	0	0	0	0	0
Sep 08, 2012	FLORIDA A&M	W	69-13	0	0	0	0	0	0	0	0	0	0	0	0	0
Sep 22, 2012	KANSAS STATE	L	19-24	3	3	17	2	2	0	1	0	0	0	0	0	0
Oct 06, 2012	at Texas Tech	W	41-20	3	3	17	2	2	0	1	0	0	0	0	0	0
	Totals			7	6	34	4	4	0	2	1	0	0	0	0	0
	6 of 7 (95 7%)															

6 of 7 (85.7%)

Oklahoma (3 - 1 - 0)

Thru: 10/06/2012 - Week 6

2012 SCHEDULE AND RESULTS 3-1 W-1

Big 12 Conference Record: 1-1

Sat 09/01/2012	@ UTEP *	24 - 7	W
Sat 09/08/2012	FLORIDA A&M	69 - 13	W
Sat 09/22/2012	KANSAS ST.	19 - 24	L
Sat 10/06/2012	@ Texas Tech	41 - 20	W
Sat 10/13/2012	TEXAS ^		
Sat 10/20/2012	KANSAS		
Sat 10/27/2012	NOTRE DAME		
Sat 11/03/2012	@ Iowa St.		
Sat 11/10/2012	BAYLOR		
Sat 11/17/2012	@ West Virginia		
Sat 11/24/2012	OKLAHOMA ST.		
Sat 12/01/2012	@ TCU		
HOME GAME IN	CAPS * Night Ga	me ^ No	eutral Site

OT Overtime Game

Category	National Rank	Actual	National Leader	Actual	Conf Rank	Big 12 Conference Leader	Actual
Rushing Offense	36	190.50	Army	397.20	4	Oklahoma St.	300.00
Passing Offense	37	273.25	Baylor	416.50	5	Baylor	416.50
Total Offense	28	463.75	Oklahoma St.	659.00	6	Oklahoma St.	659.00
Scoring Offense	24	38.25	Oklahoma St.	55.75	7	Oklahoma St.	55.75
Rushing Defense	56	142.50	BYU	59.50	7	Texas Tech	92.60
Pass Efficiency Defense	8	96.74	Alabama	84.82	3	TCU	94.17
Total Defense	17	303.00	Alabama	191.60	3	Texas Tech	210.00
Scoring Defense	19	16.00	Alabama	7.00	4	TCU	13.20
Net Punting	78	36.12	Texas A&M	45.50	8	Texas	43.40
Punt Returns	7	18.43	Kansas St.	36.00	3	Kansas St.	36.00
Kickoff Returns	31	24.63	Rutgers	49.00	6	TCU	28.67
Turnover Margin	89	50	Alabama	2.40	9	Kansas St.	2.00
Pass Defense	9	160.50	Texas Tech	117.40	2	Texas Tech	117.40
Passing Efficiency	53	136.77	West Virginia	195.97	8	West Virginia	195.97
Sacks	T-58	2.00	Tulsa	4.50	6	West Virginia	2.80
Tackles For Loss	105	4.50	Tulsa	9.83	9	Texas	8.20
Sacks Allowed	71	2.00	Air Force	.00	9	Kansas St.	.40

PLAYER RANKINGS Player must have played in 75% of team's games Summary of the top 100 national leaders and top 25 conference leaders 15 categories ranked

Category	Player	National Rank	Actual	National Leader	Actual	Conf Rank	Big 12 Conference Leader	Actual
Rushing	Damien Williams	T-50	85.25	Getz (Air Force)	177.40	4	Randle (Oklahoma St.)	133.50
	Dominique Whaley		47.50			17		
Passing Efficiency (Min. 15 Att./Game)	Landry Jones	56	135.23	Smith (West Virginia)	202.38	9	Smith (West Virginia)	202.38
Total Offense	Landry Jones	54	245.50	Florence (Baylor)	434.50	6	Florence (Baylor)	434.50
	Damien Williams		85.25			16		
Receptions Per Game	Kenny Stills	14	7.25	Austin (West Virginia)	11.60	4	Austin (West Virginia)	11.60
	Justin Brown		3.75			17		
	Sterling Shepard		3.50			21		
Receiving Yards Per Game	Kenny Stills	28	86.00	Williams (Baylor)	166.75	5	Williams (Baylor)	166.75
	Sterling Shepard		49.25			20		
Interceptions	Javon Harris	T-20	.50	Dowling (Western Ky.)	1.00	T-4	Washington (Iowa St.)	.60
	Aaron Colvin		.25			T-16		
	Jamarkus McFarland		.25			T-16		
Punting (Min. 3.6 Punts/Game)	Tress Way	21	43.50	Leone (Houston)	48.00	2	Perry (TCU)	46.75
Punt Returns (Min. 1.2 Ret./Game)	Justin Brown	7	18.43	Gray (TCU)	27.00	3	Gray (TCU)	27.00
Kickoff Returns (Min. 1.2 Ret./Game)				Archer (Kent St.)	47.73		Lockett (Kansas St.)	35.00
Field Goals	Mike Hunnicutt	T-42	1.25	Baer (LaLafayette)	2.40	T-4	Sharp (Oklahoma St.)	1.75
Scoring	Mike Hunnicutt	62	8.25	Bailey (West Virginia)	15.60	14	Bailey (West Virginia)	15.60
	Damien Williams	T-78	7.50			T-16		
All-Purpose Runners	Damien Williams	79	110.75	Archer (Kent St.)	230.60	8	Austin (West Virginia)	208.20
	Kenny Stills		91.50			12		
Sacks	Jamarkus McFarland	T-88	.50	Smith (Western Ky.)	1.62	T-8	Okafor (Texas)	1.20
	Frank Shannon		.33			T-21		
	Marquis Anderson		.33			T-21		
	Rashod Favors		.25			T-23		
	Aaron Franklin		.25			T-23		
	Corey Nelson		.25			T-23		
	Chuka Ndulue		.25			T-23		
Tackles	Tony Jefferson		7.50	Clancy (Boston College)	13.60	11	Hager (Baylor)	13.50
	Javon Harris		6.50			18		
Tackles For Loss	Jamarkus McFarland		.75	Mack (Buffalo)	2.75	T-20	Francis (West Virginia)	1.90

T=tied at this ranking

TEAM RANKINGS 120 teams ranked in Football Bowl Subdivision 10 teams ranked in the Big 12 Conference