7 NATIONAL CHAMPIONSHIPS | 27 BOWL CHAMPIONSHIPS | 43 CONFERENCE CHAMPIONSHIPS | 7 BIG 12 CHAMPIONSHIPS | 33 10-WIN SEASONS

JKLAHOMA

Oklahoma Football Media Contacts Pete Moris, Assistant Athletics Director - Communications 0: (405) 325-0096 | E: pmoris@ou.edu Karl Anderson, Assistant Director 0: (405) 325-8571 | E: karl.anderson@ou.edu Jordan Christiansen, Graduate Assistant 0: (405) 325-8413 | E: jordanc@ou.edu

153 FIRST-TEAM ALL-AMERICANS | 454 FIRST-TEAM ALL-CONFERENCE SELECTIONS | 5 HEISMAN WINNERS | 64 NATIONAL AWARD RECIPIENTS

2012 Oklahoma Schedule

Date	Opponent	Tim	e/Result	TV	
9/1/12	at UTEP	W	24-7	FSN	
9/8/12	FLORIDA A&M	W	69-13	PPV	
9/22/12	#15 KANSAS ST.	L	24-19	FOX	
10/6/12	at Texas Tech	W	41-20	ABC	
10/13/12	vs. #15 Texas [*]	W	63-21	ABC	
10/20/12	KANSAS		6 P.M.	FSN	
10/27/12	NOTRE DAME		7 P.M.	ABC	
11/3/12	at Iowa State		TBA	TBA	
11/10/12	BAYLOR		TBA	TBA	
11/17/12	at West Virginia		TBA	TBA	
11/24/12	OKLAHOMA ST.		TBA	TBA	
12/1/12	at TCU		TBA	TBA	
* - Cotton Bowl (Dallas, Texas) All times Central, home games in all caps AP rankings as of time of game					

FOLLOW THE GAME

Television (FSN)

Joel Meyers play-by-	play
Brian Baldingeran	alyst
Jim Knox side	eline



Sooner Sports Gameday 10 a.m. Official pregame show on FS Oklahoma

Sooner Sports Overtime After game Official postgame show on FS Oklahoma

Radio (Sooner Network)

Flagship: KOKC AM-1520 🏾 👋	
Sirius 138, XM 196	Section.
Internet: SoonerSports.com (subscription)	4.
Toby Rowlandplay-b	y-play
Merv Johnsona	nalyst
Chris Plank si	deline
Dusty Dvoracek/Teddy Lehman sideline a	nalysts
pre/postgame	hosts

Twitter

@SoonerSportscom @OU_Football @SoonerSportsTV @0UontheAir


STAT OF THE WEEK



OU is 51-1 under Bob Stoops when holding Big 12 foes under 100 team rushing yards (4-0 vs. Kansas). The Sooners permitted 74 rushing yards vs. Texas (10/13) and 89 rushing yards at Texas Tech (10/6).



Support provided to OU Athletics Communications by STATS, LLC.



The Game At A Glance Date: Saturday, Oct. 20, 2012 Location:..... Norman, Okla. Venue:..... Gaylord Family – **Oklahoma Memorial Stadium** Surface:Grass Series: ... Oklahoma leads, 69-27-6



The Match-Up

- OU is coming off a 63-21 win vs. Texas (10/13), while KU suffered a 20-14 loss vs. Oklahoma State (10/13).
- The Sooners are No. 10 in the AP Poll and No. 7 in the USA Today Coaches' Poll. OU is positioned at No. 9 in the initial BCS standings. OU leads the nation in number of all-time weeks ranked as the BCS No. 1 (20 weeks), in the BCS Top 5 (48 weeks) and the BCS Top 10 (67 weeks).
- Oklahoma owns an 69-27-6 all-time advantage in the all-time series vs. Kansas. •
- The Sooners have won seven straight games vs. KU, OU's longest victory string since winning seven in a row from 1985-91. OU's longest win streak in the series was 12 straight from 1948-59.
- Oklahoma ranks ninth in the nation in scoring offense (43.2 ppg). KU ranks 77th in scoring defense (28.0 ppg).
- Excluding opp. return scores, OU's defense is permitting 12.6 ppg, a figure that would rank seventh in NCAA.
- Oklahoma has outscored its last two Big 12 foes (Texas Tech & Texas) by a combined 104-41 margin.
- OU is tied for second in the nation in Red Zone scoring efficiency, scoring on 28-29 (96.6%) of Red Zone trips.

Key Stats During Oklahoma's Seven-Game Win Streak vs. Kansas

- In seven games during the Stoops era, the Sooners have outscored KU by a 259-100 margin (37.0 to 14.3 ppg).
- The Sooners have outgained the Jayhawks in total offense by a 3,281-2,001-yard gap (468.7 to 285.9 ypg).
- OU owns a +10 turnover differential (23 takeaways/13 giveaways) over that seven-game span, forcing 16 INTs
- OU is 17-1 against all foes under Stoops era when posting 600+ yards of total offense and is 2-0 vs. KU.
- OU's 674 yards of total offense in a 45-31 win vs. KU (10/18/08) was the third-highest total in the Stoops era, • trailing last week's 677-yard outing vs. Texas (10/13) and 690-yard outing in a 58-17 win at K-State (10/29/11).
- The Sooners have won 16 straight games when holding opponents to 17 points or less. OU has held KU to 17 points or less in six of their seven victories under the Stoops era.
- The Sooners are 115-6 (.950) under Stoops when scoring 30 points or more, including a 6-0 record vs. KU.
- OU has outscored the Jayhawks by a 120-47 in their last three trips to Norman (40.0 to 15.7 avg.).

Keeping Up With QB Landry Jones

- QB Landry Jones owns a 33-9 (.786) record as a starter, the most victories of any QB in Sooners history.
- Jones (13,371) ranks second in Big 12 history in career passing yards, trailing only TT's Graham Harrell (15,793).
- The Sooners are 26-2 (.929) in games when Jones throws two or more TDs, including a 2-0 mark vs. Kansas.
- Jones is 2-0 vs. Kansas, hitting 55 of 86 passes (64.0%) for 615 yards with five TDs and two INTs (138.6 rating).

More Key Stats During the Stoops Era

- The Sooners are 18-1 (.947) in October home games under Stoops.
- OU is 109-8 (.932) under Stoops when holding foes to 21 points or less, including 21 consecutive wins.
- Oklahoma is 36-2 (.947) under Stoops when scoring a defensive TD, including a 3-0 record vs. Kansas.
- OU is 69-6 (.920) in games with an individual100-yard rusher under Stoops, including a 3-0 mark vs. Kansas. OU is 71-13 (.845) under Stoops with a 100-yard receiver. Five different OU players have registered a 100-yard performance in the last seven OU-KU outings. Three OU players have a 100-yard receiving game in 2012. Oklahoma is 29-0 under Stoops with a 100-yard rusher and a 100-yard receiver. RB Damien Williams (167 rush yards) and FB Trey Millard (119 receiving yards) turned the double play vs. Texas (10/13).



QUICK FACTS

	00	Kansas
Location	Norman, OK	Lawrence, Kan.
Founded	1890	1866
Enrollment	30,754	28,718
Nickname	Sooners	Jayhawks
Colors	Crimson, Cream	Crimson, Blue
Conference	Big 12	Big 12
Stadium Capacity	82,112	50,071
All-time Record	825-308-53	573-574-58
Bowls (Record)	45 (27-17-1)	12 (6-6)
Lettermen Ret/Lost	46/19	46/25
2011 Record	10-3	2-10
2011 Conf. Record	6-3	0-9
2011 Conf. Finish	4th	10th
2011 Final AP Ranki	ng 16th	N/A


TEAM COMPARISON (GAMES THROUGH 10/13)

	00	KANSAS
Scoring Offense Per Game	43.2	19.0
Scoring Defense Per Game	17.0	28.0
First Downs Per Game	25.6	26.0
Rushing Yards Per Game	221.0	179.3
Rushing Defense Per Game	128.8	200.8
Passing Yards Per Game	285.4	198.3
Passing Defense Per Game	171.4	232.8
Total Offense Per Game	506.4	377.7
Total Defense Per Game	300.2	433.7
Int. thrown/Opp Int. Thrown	3/6	7/7
Sacks by/Allowed	10/9	6/16
Third Down Off./Def.	51%/35%	31%/36%
Red Zone Off./Def.	97%/88%	74%/67%
Kickoff Return Avg.	26.6	18.3
Punt Return Avg.	16.3	10.0
Fum. Lost/Gained	4/1	5/7
Penalties/Yds per game	6.4/52.4	4.0/30.8
Field Goals	7-8	5-10

NCAA RANKING COMPARISON

(GAMES THROUGH 10/13)

	00	KANSAS
Scoring Offense	9th	109th
Scoring Defense	20th	77th
First Downs	15th	T-52nd
First Downs Defense	7th	67th
Rushing Yards	T-21st	49th
Rushing Defense	40th	98th
Passing Yards	32nd	95th
Passing Defense	11th	69th
Total Offense	15th	84th
Total Defense	14th	91st
Sacks	T-76th	T-107th
Sacks Allowed	62nd	T-95th
Turnover Margin	T-60th	T-39th
Third Down Offense	T-13th	111th
Third Down Defense	T-37th	49th
Red Zone Offense	T-1st	T-89th
Red Zone Defense	T-92nd	T-13th
Kickoff Return Avg.	13th	101st
Punt Return Avg.	10th	T-44th



Offense

Defense

than five minutes left to play.

Special Teams

yards per punt return.

Category

Rush Yards

Receptions

Rec. Yards Tackles

Interceptions

Punting Avg.

Punt Ret. Avg.

KO Ret. Avg.

Touchdowns

Pass Eff. Rating

the past 13 against the Longhorns.

Sooners

(10/13). The Sooners have now won three straight and nine of

A balanced offensive attack continues to be the name of the

nationally in scoring, 21st in rushing yards and 32nd in passing

yards. Junior running back Damien Williams leads the team and

ranks second in the Big 12 with 101.6 rushing yards per game.

Senior quarterback Landry Jones has completed 62 percent of

his passes with nine TDs and three INTs. Junior wide receiver

Kenny Stills has been his top target, recording 32 catches for

Oklahoma boasts the No. 14 defense in the nation through five

381 yards and three touchdowns through five games.

games, giving up 300.2 vards of offense per contest. In

addition, the 17.0 points per game allowed is 20th in the

country. OU's passing defense ranks 11th in the country,

yielding just 171.4 yards per game. Against Texas (10/13), Oklahoma forced three turnovers, held the Longhorns to just

289 total yards and didn't allow any offensive points until less

Sophomore Michael Hunnicutt has made seven of eight field

goals in 2012, while senior punter Tress Way is averaging 42.5

yards per kick. Justin Brown is 10th in the nation averaging 16.3

OKLAHOMA LEADERS Plaver

Bell

Jones

Stills

Stills

Way

Clay

Jefferson

J. Brown

J. Harris/Colvin

Dami. Williams

game for the Sooners so far in 2012 as they rank ninth

Oklahoma is 4-1 on the season and 2-1

in the Big 12 following a 63-21 blowout

win over Texas in the Red River Rivalry

THE TEAMS AT A GLANCE



Kansas Jayhawks

After opening the season with a 31-17 against South Dakota State (9/1), Kansas has lost its last five

contests to put its record at 1-5 overall and 0-3 in the Big 12. Most recently, KU lost to Oklahoma State, 20-14 (10/13).

Offense

Kansas welcomed in transfer quarterback Dayne Crist from Notre Dame, but he has completed only 49 percent of his passes and thrown seven interceptions to three touchdowns. The Jayhawks have the 84th overall offense (377.7 yards per game), 95th passing offense (198.3 yards and the 109th scoring offense (19.0 points). The bright spot for KU has been its running game, which ranks 49th in the country. James Sims (344), Taylor Cox (325) and Tony Pierson (319) have each rushed for over 300 yards and scored at least two rushing touchdowns in 2012.

Defense

The Jayhawks rank 91st in total defense, surrendering 433.7 vards per game, and have only 6.0 sacks in six games. Sophomore linebacker Ben Heeney and senior safety Bradley McDougald are tied for the team lead with 50 tackles each.

Special Teams

Junior Ron Doherty is both KU's kicker and punter. He is only 5-10 on field goals this year and is just 1-5 on field goals longer than 30 yards. As a punter, Doherty is averaging 40.5 yards per kick. In the return game, Daymond Patterson has averaged 6.2 yards per punt return, while Tre' Parmalee has a team-best 22.9 kick return average.

KANSAS LEADERS

Category	Player	Total
Touchdowns	Sims	4
Rush Yards	Sims	344
Pass Eff. Rating	Crist	98.5
Receptions	Patterson	19
Rec. Yards	Pick	248
Tackles	Heeney/McDougald	50
Interceptions	Patmon/McDougald	2
Punting Avg.	Doherty	40.5
Punt Ret. Avg.	Patterson	6.2
KO Ret. Avg.	Parmalee	22.9

PLAYERS TO WATCH



RB Damien Williams Junior running back Damien Williams rushed for a career-high 167 yards against Texas (10/13), including a 95-yard TD run that was the third-longest in OU history.



Total

7

508

32

381

37

2

42.5

16.3 29.7

136.6

Senior safety Bradley McDougald is tied for the team lead with 50 tackles and is tied for the most interceptions on the squad with two.

OU-KU SERIES (69-27-6) (STOOPS ERA AT OU, 7-0)

Date	Result	Of Note
09/30/00	W, 34-16	Sooners outscore KU, 24-3, in last 3 quarters
10/13/01	W, 38-10	J. White throws 4 TDs, runs for 117 yds.
10/23/04	W, 41-10	J. White throws for 389 yds., 4 TDs
10/15/05	W, 19-3	OU holds KU to 97 total yards, forces 4 TOs
10/18/08	W, 45-21	Bradford throws for then-OU record 468 yds.
10/24/09	W, 35-13	OU gets 3 INTs, C. Brown scores 3 TDs
10/15/11	W, 47-17	Broyles sets NCAA, Big 12 and school records

FANTASTIC FOUR

Oklahoma is the only program in history to have four coaches with 100 or more wins. Head coach Bob Stoops has joined the Oklahoma coaching legends and is looking now to move up the ranks. Stoops is three wins away from passing Bud Wilkinson, one of two College Football Hall of Famers in front on the list.

157	. Barry Switzer	1973-88
145	. Bud Wilkinson	1947-63
143	BOB STOOPS	1999-pres.
122	. Bennie Owen	1905-26

ACTIVE WIN LIST

Head coach Bob Stoops is one of the winningest active head coaches in college football with at least 10 years experience (games at FBS schools only).

By Percentage

.828 (111-23)	. Urban Meyer	. Ohio State
.803 (143-35)	.BOB STOOPS	OKLAHOMA
.786 (114-31)	. Gary Patterson	. TCU
.740 (111-39)	. Mark Richt	. Georgia
.732 (109-40)	. Les Miles	. LSU

By Total Wins

225	. Mack Brown	Texas
213	. Frank Beamer	Virginia Tech
203	. Steve Spurrier	South Carolina
165	. Bill Snyder	Kansas State
161	. Gary Pinkel	Missouri
147	. Nick Saban	Alabama
143	.BOB STOOPS	.OKLAHOMA

By Wins Per Year

10.7	BOB STOOPS	OKLAHOMA
10.4	Urban Meyer	Ohio State
9.9	Gary Patterson	TCU
9.6	Mark Richt	Georgia
9.4	Les Miles	LSU

PILING UP WINS FAST

Taking the head coaching reins for the first time when joining the Sooners in 1999, Bob Stoops won more games through his first 10 seasons than any other coach in the modern era:

George Woodruff, Penn	124	1892-01
BOB STOOPS, OKLAHOMA	109	1999-08
Urban Meyer, multiple	104	2001-10
Paul Johnson, multiple	99	1997-06
Barry Switzer, Oklahoma	98	1973-82

COACHING LONGEVITY

Only three active FBS coaches have been at their schools for more consecutive seasons than Bob Stoops at OU.

Frank Beamer	Virginia Tech	. 1987
Larry Blakeney	Troy	. 1991
Mack Brown	Texas	. 1998
BOB STOOPS	OKLAHOMA	. 1999
Kirk Ferentz	Iowa	. 1999



THE HEAD COACHES

Bob Stoops Oklahoma

Last season, Oklahoma registered its 10th 10-win season under Stoops. In 2010 Oklahoma won its seventh Big 12 title, all of which have come under the current head coach. Stoops didn't arrive

at OU until the Big 12 was three years old, but already he has coached the program to more than twice as many championships as any other school in the league.

Stoops won a national crown in 2000, just his second season in Norman, and has led the Sooners to a school-record 13 consecutive bowl games, including eight of the BCS variety.

Along the way, he has picked up 17 coach of the year citations, including eight on the national level (only five coaches nationally have won more conference coach of the year awards), and watched five assistant coaches move into Football Bowl Subdivision head coaching positions.

Stoops can claim 143 victories (he reached 100 victories faster than any coach in college football history) and has a 45-20 mark against opponents ranked among the Associated Press top 25.

Two Heisman winners and five Heisman finalists have been characteristic of the talent Stoops and his staff have attracted. The offenses have been among the best in college football history (the 2008 team was the first to score 60 or more points in five straight games en route to scoring an NCAA record 716 points).

The defense has been stingy and is the only program to produce two players who won the Thorpe and Nagurski Awards in the same season.

Stoops has been characterized as a grounded family man, big-game coach, relentless recruiter, strong leader and a person with uncommon perspective.

The son of a coach, Stoops was a four-year starter at lowa. He began his coaching career in 1983 as a volunteer in the Hawkeye program under Hayden Fry, working through the ranks until he became co-defensive coordinator at Kansas State (1991-95). There he played a key role in one of the most impressive turnarounds in college football history while serving on Bill Snyder's staff.

Eventually, he left for Florida and a three-year stint as Steve Spurrier's defensive coordinator. It was with the Gators, and a national championship team in 1996, that the spotlight found Stoops and made him one of the hottest names in the profession.

STOOPS SUMMARY

OU Head Coach1	4th Season, 143-35 (.803)
Big 12 Record	
Bowl Game Record	
Home Record	
Away Record	40-18 (.690)
Neutral Record	25-13 (.658)
vs. Ranked Opponents	45-20 (.692)
vs. Non-Conference Opponen	ts 51-12 (.810)
vs. Kansas	
Alma Mater	lowa (1983)



Charlie Weis Kansas

A 33-year coaching veteran, Charlie Weis is in his first season at Kansas (1-5) and his sixth overall as a head coach (36-32). He also coached 16 years in the NFL and owns four Super Bowl rings.

As a head coach, the 2005 National College Coach of the Year led Notre Dame to back-to-back BCS Bowl Games in 2005 (Fiesta) and 2006 (Sugar); Notre Dame's 19 victories those two seasons were the most for the Fighting Irish in a two-year span since 1992-93.

Weis spent the 2011 season as the offensive coordinator and quarterbacks coach at the University of Florida. In 2010 he was the Kansas City Chiefs offensive coordinator, helping guide the team to the AFC West title, its first 10-win season since 2005 and its first playoff berth in four years. Weis previously served as offensive coordinator for the NFL's New England Patriots (2000-04) and N.Y. Jets (1998-99).

During Weis' five-year stay with the Patriots - from 2000-04 - the club won three Super Bowls in a four-year span, only the second team in NFL history to accomplish that feat. New England was 53-27 (.663) during Weis' tenure and had a 9-0 playoff record.

The Trenton, N.J., native spent three seasons (1997-99) on staff with the N.Y. Jets, working under head coach Bill Parcells. Weis came on staff as the wide receivers coach and was promoted to offensive coordinator in 1998. That season, the Jets advanced to the AFC Championship Game for the first time since 1982.

Weis first broke into the NFL as an assistant on Parcells' N.Y. Giants staff, first as a defensive/special teams assistant in 1990, then moving to running backs coach in 1991 and 1992. In his first season with the team, the Giants won the Super Bowl.

Weis spent time working in the Giants' pro personnel department in 1989 before joining the team on a full-time basis. While doing that, he served as head coach at Township (N.J.) High School and led the team to the state championship.

From 1985-88, Weis worked as an assistant at South Carolina. He began his coaching career at Boonton (N.J.) High School in 1979 before serving five seasons at Morristown (N.J.) High School (1980-84).

WEIS SUMMARY

Kansas Head Coach	1st Season, 1-5 (.167)
Overall Head Coach	6th Season, 36-32 (.529)
Big 12 Record	0-3 (.000)
Bowl Game Record	1-2 (.333)
vs. OU	0-0 ()
Alma Mater	Notre Dame (1978)



THE LAST TIME VS. KANSAS

10.15.1	1 • Memoria	l Stadium (42,	580) • Lawrence, Ka	n.
	#1 0	klahoma		47
NEW A	Kan	sas		17
LAWRENCE, Kan Ryan Broyles hauled in a 57-yard touchdown pass from Landry Jones in the first half to become the NCAA's all-time leader in receptions amd touchdowns and finished with 13 catches for a school-record 217 yards and two scores as the top-ranked Sooners rolled to a 47-17 victory over Kansas.				
	or the Sooners, wh	o didn't put away the	rn, and Michael Hunnicutt hit a Jayhawks until Broyles' secon	
	int pressure and wa	is sacked five times. W	and two touchdowns for Kansa /ebb finished 13 of 25 for 108 y alftime.	
Score by Quarters 1		Score		
Oklahoma 10 Kansas 7) 17 3 17	- 47 Recor	d: (6-0, 3-0) d: (2-4, 0-2)	
05:21 0U - Hunr 02:59 KU - Sims, 2nd 11:47 KU - Muel 09:13 0U - Finch 07:50 0U - Broyl 03:43 KU - Mille 00:03 0U - Hunr 3rd 04:05 0U - Hunr 10:22 0U - Broyl	nicutt, Miké 36 yd f , James 56 yd run (Iler, Alex 36 yd field , Roy 8 yd run (Hun les, Ryan 57 yd pass rr, Darrian 2 yd run nicutt, Mike 19 yd fi nicutt, Mike 27 yd fi nicutt, Mike 20 yd fi les, Ryan 43 yd pass	ield goal, 11-68 3:52 Mueller, Alex kick), 6 I goal, 4-7 1:42 nicutt, Mike kick), 9-7 from Jones, Landry (H (Mueller, Alex kick), 5 eld goal, 13-65 3:35 eld goal, 6-33 2:32	-81 2:15 C C C C C C C C C C C C C C C C C C C	OU 10 - UT 0 OU 10 - KU 7 OU 10 - KU 10 OU 17 - KU 10 OU 24 - KU 10 OU 24 - KU 17 OU 27 - KU 17 OU 27 - KU 17 OU 30 - KU 17
FIRST DOWNS RUSHES-YARDS (NET)		OU 29 40-247	KU 9 38-144	
PASSING YDS (NET) Passes Comp-Att-Int- TOTAL OFFENSE PLAYS Fumble Returns-Yards Punt Returns-Yards-TI	5-YARDS s-TD	363 29-48-1-3 88-610 0-0-0 3-84-0	108 13-25-0-0 63-252 0-0-0 2-12-0	
Kickoff Returns-Yards- Interception Returns-Y Punts: Number-Avg Fumbles-Lost		4-80-0 0-0-0 3-45.7 2-2	9-181-0 1-0-0 11-40.1 1-0	
Penalties-Yards Possession Time Third-Down Conversion Fourth-Down Converse		3-15 30:22 7 of 16 1 of 1	7-38 29:38 3 of 17 1 of 2	
Red-Zone Scores-Char Sacks By: Number-Yar	nces	7-7 5-31	2-2 0-0	
RUSHING: OU - Whale 66, 1; Pierson 3-20; Lev			-15; Jones 2-9. KU - Sims 11-75	, 1; Miller 15-
PASSING: OU - Jones 2	29-48-363-1, 3. KU	- Webb 13-25-108-0,	0.	
	iere 2-11; Miller 2-		37; Hanna 2-15; Whaley 2-7; Ra wis 1-26; Jackson 1-14; Matthe	
INTERCEPTIONS: OU	- None. KU - Johnso	on 1-0.		
FUMBLES: OU - Whale	ey 1-1; Broyles 1-1.	KU - Miller 1-0.		
SACKS (YDS): OU - Ne	elson 2-18; Washing	ton 1-9; Alexander 1-	3; Ndulue 1-1. KU - None.	
Fleming 4-0; King 2-2, 1-0; Winchester 1-0; Po 6-3; Smith 5-2; Patmo	; Nelson 2-2; Wort owell 1-0; Hanna 1- on 3-4; Opurum 3- 2-0; Bakare 1-0; R	1-2; Álexander 2-0; W 0; Ndulue 1-0; Walker 4; McDonald 2-5; Sim eynolds 1-0; Agostinh	rris 3-2; Jefferson 2-3; R. Lewis /ashington 2-0; Hurst 1-1; McG 0-1. KU - Johnson 6-7; Willis 7-: 1mons 2-3; Garrett 1-3; Barfiel 10 1-0; Johnson 1-0; Smith 1-0;	ee 0-2; Hayes 3; McDougald d 2-1; Brown

OKLAHOMA FBS RANKINGS DURING THE STOOPS ERA (among teams in FBS since 1999; through games as of 10/13/12)

Rank	Category	Total	
No. 1	3rd-Down Defense	30.8%	
No. 2	Turnovers Forced	401	
No. 2	Wins	143	
No. 2	Fewest Losses	35	
No. 2	Winning Percentage	.803	
No. 2	3rd-Down Conversions	1,154	
No. 2	Touchdowns Scored	851	
No. 2	Total Points Scored	6,612	
No. 2	Points Per Game	37.1	
No. 2	Interceptions	244	
No. 2	Safeties Recorded	17	
No. 2	Punt Returns	559	
No. 3	Touchdown Passing Percentage	6.4	
No. 3	Interception Yards	3,555	
No. 3	Opponent Pass Yards Per Attempt	6.00	
No. 3	Opponent Pass Rating	105.9	
No. 3	Opponent Interception Percentage	4.1	

Career Games/Starts

L	La	reer Games/S	laris			
l	Play	/ers	GP/GS		yers	GP/GS
l	QB	Landry Jones	45/42	0L	Adam Shead	14/10
l	DB	Demontre Hurst	45/32	0L	Daryl Williams	14/6
l	Р	Tress Way	45/0	FB	Aaron Ripkowski	14/1
l	LB	Joseph Ibiloye	44/7	RB	Dominique Whaley	12/7
l	LB	Jaydan Bird	44/0	DE	Chuka Ndulue	12/5
l	WR	Justin Brown	42/35	QB	Blake Bell	12/0
l	0L	Tyler Evans	39/28	QB	Drew Allen	11/0
l	DT	Jamarkus McFarland	39/15	0L	Tyrus Thompson	10/0
l	DB	Javon Harris	36/13	TE	Geneo Grissom	9/0
l	DE	David King	35/13	DB	Joe Powell	9/0
l	LB	Daniel Franklin	34/0	DB	Quentin Hayes	8/0
l	0L	Gabe Ikard	32/30	DE	Rashod Favors	6/0
l	DB	Tony Jefferson	32/26	WR	Trey Metoyer	5/4
l	LB	Corey Nelson	32/15	RB	Damien Williams	5/2
l	FB	Trey Millard	32/8	WR	Sterling Shepard	5/1
l	DE	R.J. Washington	32/3	TE	Brannon Green	5/0
l	DB	Aaron Colvin	31/18	0L	Nila Kasitati	5/0
l	К	Patrick O'Hara	31/0	DT	Torrea Peterson	5/0
l	WR	Kenny Stills	30/30	DT	Jordan Phillips	5/0
l	0L	Austin Woods	30/0	LB	Eric Striker	5/0
l	LB	Tom Wort	29/26	DT	Marquis Anderson	4/0
l	DT	Stacy McGee	28/15	WR	LaColtan Bester	4/0
l	WR	Jalen Saunders	27/13	DB	Kass Everett	4/0
l	RB	Roy Finch	26/8	WR	Durron Neal	4/0
l	0L	Bronson Irwin	26/5	LB	Frank Shannon	4/0
l	0L	Lane Johnson	25/17	WR	Derrick Bradley	3/0
l	DT	Casey Walker	25/14	0L	Ty Darlington	3/0
l	DB	Trey Franks	25/6	0L	Derek Farniok	3/0
l	RB	Brennan Clay	25/4	LB	P.L. Lindley	3/0
l	DB	Gabe Lynn	23/6	DE	Mike Onuoha	3/0
l	FB	Marshall Musil	20/0	DB	Gary Simon	3/0
l	WR	Jaz Reynolds	19/6	DE	Charles Tapper	3/0
l	DB		18/0	TE	Taylor McNamara	2/1
	DB	Jesse Paulsen	18/0	TE	John-Philip Hughes	2/0
	K	Mike Hunnicutt	17/0	DE	Nathan Hughes	2/0
	DB	Julian Wilson	16/1		Seth Carter	1/0
	LB	Caleb Gastelum	15/0	WR	Don Caudhill	1/0
	LB	Aaron Franklin	15/0			
1	-	-				

ACTIVE SOONER STREAKS

180 - Games in which OU has scored	
130 - Televised games	
82 - Home sellouts	
13 - Seasons in a bowl game	
13 - Seasons OU won at least five Big 12 games	
10 - Seasons in which at least three OU players draft	ec
6 - Seasons with OU player first team All-American	

ALL-TIME WINS

	TEAM	RECORD	GAMES
1.	Michigan	899-312-36	1,247
2.	Texas	862-332-33	1,227
3.	Notre Dame	859-300-42	1,201
4.	Nebraska	850-351-40	1,241
5.	Ohio State	832-316-53	1,201
6.	OKLAHOMA	825-308-53	1,186
7.	Alabama	820-320-43	1,183
8.	Tennessee	797-349-53	1,200
9.	USC	783-313-54	1,151
10.	Georgia	752-401-54	1,207

ALL-TIME AP POLL LEADERS

	TEAM	TOTAL WEEKS	AVG. RANK
1.	Ohio State	794	8.55
2.	Michigan	779	9.00
3.	OKLAHOMA	726	7.26
4.	Notre Dame	721	8.16
4. 5.	Notre Dame USC	721 712	8.16 8.82

POLL POSITION

In the 215 AP poll weeks since Bob Stoops became head coach ...

Weeks at No. 1	30
Weeks in the top 5	132
Weeks in the top 10	143
Total weeks	187
Longest streak	95
Weeks OU was unranked	28
Weeks OU was unranked in his first season (1999)	15
Weeks unranked in nine seasons prior to Stoops	79

OU BY THE NUMBERS

- 319 TV games that showed OU133 Games held double-digit lead in Stoops era136 Wins since 2000101 Weeks ranked No. 1 by AP (leads nation)
- 90 Years played in its current stadium, including 2012
- 64 National award winners produced by OU
- 59 NFL draft picks under Stoops
- 36 Undefeated home seasons
- 37 Scoring average under Stoops
- 33 All-Americans under Stoops (2.5/year)
- 15 States represented on Oklahoma roster 5 - OU has played in all five BCS games

Sooner Bests vs. Kansas Individual

Individual
Rushing yards 219, Jerald Moore, 1995
Touchdown Rushes4, Earl Johnson, 1986
Longest Rush
Passing Yards
Touchdown Passes 4, 3 times, MR: Jason White, 2001
Longest Comp72, Steve Davis to Billy Brooks, 1974
Receptions13, Ryan Broyles, 2011
Receiving Yards217, Ryan Broyles, 2011
Touchdown Receptions4, Trent Smith, 2001
All-Purpose Yards
Tackles
Interceptions
Sacks
Team
Most Points Scored 65, 1954
Rushing Yards 566, 1986
Passing Yards 468, 2008
Total Yards
Rushing Defense52, 1986
Passing Defense0, 1975
Total Defense 60, 1954
Fewest Points Allowed0, 19 Times, MR: 1979

Ties to the Teams

Sooners from Kansas: Seven OU players hail from Kansas, but none are from the city of Lawrence. K Patrick O'Hara of Topeka (27 miles) lives closest to Lawrence.

Jayhawks from Oklahoma: OL Gavin Howard (Owasso, Owasso HS); LB Jake Love (Tonkawa, Tonkawa HS); John Williams (Tulsa, Washington HS).

10-Win Seasons

•

•

OU leads the nation with 33 seasons in which the program has won 10 or more games.

Team		10-Win Seasons
1.	OKLAHOMA	33
2.	Alabama	31
3.	Michigan/Nebraska	26
5.	Southern Cal	24

- Stoops′ 10 double-digit win seasons in his first 13 as a head coach are unmatched among active FBS coaches.
- Since Stoops' first season in 1999, only Boise State and Virginia Tech (11) have more 10-win seasons than the Sooners (10).

Team10-Win Seasons1.Boise State/Virginia Tech113.OKLAHOMA10

In the 13 seasons prior to Stoops' arrival, the Sooners registered just two 10-win seasons, doing it in 1986 & 1987 under Barry Switzer.

Red Zone Production

 Oklahoma is tied for second in the nation with a Red Zone scoring percentage of 96.5 percent. The Sooners and Clemson Tigers have each scored on 28 of 29 trips inside the Red Zone to trail only Louisiana Tech which has scored on 37 of 38 trips.

Team	Drives	Scores	TD	FG	PCT.
1. La. Tech	38	37	33	4	97.4
2. OKLAHOMA	29	28	22	6	96.5
Clemson	29	28	20	8	96.5

On defense, Oklahoma has allowed teams to score on 7 of 8 trips inside the Red Zone (87.5 percent). However, those 8 trips are tied with Alabama for fewest allowed in the nation.

Red River Rout

- Oklahoma beat Texas for the third year in a row and the ninth time in the last 13 years with a 63-21 win (10/13). In their last three wins, the Sooners have outscored the Longhorns, 146-58.
- Oklahoma's 36 first-half points were the most against Texas since 2003 while the 34-point halftime lead was the largest since leading 42-7 at halftime of the 2000 contest.
- The Sooners had four players with 100 or more all-purpose yards, including Damien Williams (177), Trey Millard (164), Brennan Clay (155) and Justin Brown (140).
- Jaydan Bird's tackle for loss in the second half was the first safety caused by Oklahoma since a forced fumble exited the back of Baylor's end zone (11/20/10). It was the first defensive safety since Ronnell Lewis sacked the Idaho State QB for two points (9/12/09).

Bouncing Back

- Dating to 2004, the Sooners are 19-0 in games immediately following a regular season loss after a 41-20 win at Texas Tech (10/6). 0U hasn't lost consecutive games in the same season since the final two contests of the 2003 campgain.
- The Sooners have never suffered back-to-back Big 12 conference losses under Stoops.

Topping Texas Tech

- Oklahoma snapped a three-game losing streak in Lubbock with its 41-20 win over Texas Tech (10/6). It's the team's first win on the road vs. Texas Tech since a 56-25 victory (11/22/03).
- Oklahoma's touchdown on its opening drive was the first offensive touchdown allowed by Texas Tech in the first quarter this season. Previously, the earliest a TTU opponent scored an offensive TD was 14:48 of the 2nd quarter against Northwestern State (9/1).



SOONERS IN THE RANKINGS

	•••••				
Date	Record	AP	Coaches	BCS	Harris
Pre.	0-0	4	4	N/A	N/A
Sept. 3	1-0	5	5	N/A	N/A
Sept. 9	2-0	5	5	N/A	N/A
Sept. 16	2-0	6	5	N/A	N/A
Sept. 23	2-1	16	15	N/A	N/A
Sept. 30	2-1	17	14	N/A	N/A
0ct. 7	3-1	13	10	N/A	13
0ct. 14	4-1	10	7	9	9
0ct. 21					
Oct. 28					
Nov. 4					
Nov. 11					
Nov. 18					
Nov. 25					
Dec. 2					
Final					

OKLAHOMA COACHING STAFF

- During Bob Stoops' tenure at OU, six of his assistant coaches have gone on to become head coaches at other FBS programs.
- Four former Stoops' assistants are now head coaches: Mike Leach (Washington State), Bo Pelini (Nebraska), Kevin Sumlin (Texas A&M) and Kevin Wilson (Indiana).
- This season, Mike Stoops returns to Oklahoma as the defensive coordinator, while Tim Kish joins the program as assistant defensive coordinator.
- Three current assistants played for Oklahoma, including Jackie Shipp (1980-83), Cale Gundy (1990-93) and Josh Heupel (1999-00).
- OU's coaches have a cumulative 63 years on the sidelines in Norman and 192 years experience total.

Bob Stoops (f) Head Coach
Mike Stoops (f)Assoc. HC/Def. Coord./DB
Bobby Jack Wright (f) Asst. HC/ST Coord./DE
Jay Norvell (pb) Co-Off. Coord./WR
Josh Heupel (pb) Co-Off. Coord./QB
Cale Gundy (f) Recruit. Coord./RB
Tim Kish (f) Asst. Def. Coord./LB
Jackie Shipp (f)Defensive Line
James Patton (f) Centers/Offensive Guards
Bruce Kittle (f) Tackles/Tight Ends
(f) - on field, (pb) - in pressbox

Entering the game, Texas Tech had not allowed more than 14 points in a single contest (49-14 vs. New Mexico, 9/15/12). Oklahoma reached 14 points with 11:08 to go in the second quarter.

Taking on the Top-Ranked Defense

Texas Tech entered the contest against OU (10/6) with the nation's top-ranked defense, but Oklahoma was not fazed. Consider this from OU's 41-20 victory:

- TTU allowed just 43 points in its first four games combined and no more than 14 in any contest.
 Oklahoma had 14 points by 11:08 of the 2nd quarter.
- Oklahoma's touchdown on its opening drive was the first offensive touchdown allowed by Texas Tech in the first quarter this season. Previously, the earliest a TTU opponent scored an offensive TD was 14:48 of the 2nd quarter against Northwestern State (9/1).
- The Red Raiders had allowed only 9 second-half points this season. OU scored 17 in the 3rd quarter.
- Tech had allowed just one rushing touchdown
 entering the game. Blake Bell scored two for OU.
- Oklahoma went well beyond Texas Tech's season averages entering the game: Stat (NCAA Rank) First Four Games OU

Deale (In child in in in in in in it is	i iibti oui ouiiteb	••	
Total Defense (1)	167.5	380	
Pass Defense (1)	82.0	259	
Pass Eff. Defense (1)	76.4	133.4	
Scoring Defense (5)	10.8	41	
Rush Defense (12)	85.5	121	

Conference Domination

- The Sooners were picked to finish first in the Big 12 preseason media poll.
- Oklahoma has won seven Big 12 Conference titles (2000, 02, 04, 06, 07, 08, 10), twice as many as the next closest program in the league (Texas).
- Since 2000, Oklahoma is 79-18 (.814) in Big 12 play, the best mark in the conference. Texas is next with a 74-23 (.763) record.
- Among BCS-automatic qualifier conference teams, Oklahoma has the best conference winning percentage, with the next-best records at USC of the Pac-12, which has a 65-20 (.765) conference record since 2000 and Virginia Tech of the ACC (70-22, .761).

2012 Team Captains

This season's team captains are OL Gabe Ikard (Jr.), QB Landry Jones (Sr.), DE David King (Sr.), FB Trey Millard (Jr.) and P Tress Way (Sr.).

Preseason Rankings

 Oklahoma entered the first week of the season ranked No. 4 (USA Today and AP).

- Since 2000, OU has been ranked in the preseason polls all 13 seasons.
- The following is where OU has been ranked in the preseason and how the team finished in each of the past five seasons:

Year	Start	Finish
2011		16
2010		6
2009		26
2008		5
2007	8	8

Of the Sooners' 12 opponents this season, seven were ranked in the AP preseason poll. West Virginia (No. 11) is the highest-ranked foe, followed by Texas (15), Oklahoma State (19), TCU (20) and Kansas State (22). Notre Dame and Baylor each received votes.

About the Offense

- Under Bob Stoops, OU has produced career leaders in passing, receiving, total offense and all-purpose yards, four top-10 career rushers and season record holders in rushing, passing, total offense and receiving yards.
- Stoops' OU teams have set 66 offensive school records.
- OU has scored in 180 straight games since 11/7/98.
- Since Stoops' arrival, OU has scored 6,564 points an average of 36.9 per game.
- Oklahoma is the highest scoring college program in history. In 1,186 games, the Sooners have scored 32,148 points. Michigan is next at 30,940 points in 1,249 games.
- With a 69-13 win over Florida A&M (9/8) and a 63-21 defeat of Texas (10/13), it marks the first time since the 2009 season that OU scored 60+ points twice in the same season. In 2009, OU beat Idaho State 64-0 (9/12/09) and Texas A&M 65-10 (11/14/09).
- OU is 1 of 4 schools to score 60+ points twice this season, joining North Carolina, Oklahoma State and West Virginia.

Prolific Passer

One doesn't need to look far to see where Landry Jones ranks in NCAA and Big 12 annals (pages 12-13), but there are other notes to know about OU's QB:

- With the victory over Texas (10/13), Landry Jones now owns a 33-9 (.786) record as a starter, surpassing QB Steve Davis (1973-75) for the most wins in school history.
- Jones is the third QB in Sooner history to start and play the majority of the game in three wins over Texas, joining Jimmy Harris (1954-56) and Davis.
- Jones finished with 321 yards and two touchdowns on 21 of 37 passing against Texas, his first 300-yard passing game of the season and 22nd of his career, continuing his OU record.
- OU is 26-2 (.929) when Jones throws two or more touchdowns in a game.



OKLAHOMA'S RECORD	•••	
	2012	Stoops
August	0-0	4-0
September	2-1	40-6
October	2-0	45-11
November	0-0	40-10
December	0-0	10-3
January	0-0	4-5
Total	4-1	143-35
In Conference		
at home	0-1	44-3
on the road	1-0	32-14
neutral (includes Big 12 Champ.)	1-0	17-6
Total	2-1	93-23
In Non-Conference		
at home	1-0	34-1
on the road	1-0	9-4
neutral (includes bowls)	0-0	7-7
Total	2-0	50-12
Versus Ranked Opponents		
at home	0-1	14-1
on the road	0-0	11-7
neutral (includes postseason)	1-0	20-12
Total	1-1	45-20
In Games		
decided by 7 pts or less	0-1	22-18
decided by 3 pts or less	0-0	9-10
decided by 14 points or more	2-0	104-10
decided by 28 points or more	2-0	65-3
When Scoring		
less than 20 points	0-1	9-16
20+ points	4-0	134-19
30+ points	3-0	115-6
40+ points	3-0	73-1
50+ points	2-0	39-0
60+ points	2-0	18-0
When Allowing		
10 or fewer points	1-0	56-1
20 or fewer points	3-0	99-6
25+ points	0-0	23-23
With	00	25 25
400+ yards total offense	3-0	96-10
500+ yards total offense	2-0	53-2
600+ yards total offense	2-0	17-1
less than 100 yards rush	0-1	25-17
100+ yards rushing	4-0	118-18
150+ yards rushing	3-0	83-8
200+ yards rushing	3-0	54-1
250+ yards rushing	2-0	25-0
300+ yards rushing	2-0 2-0	13-0
	2-0 3-0	69-6
100-yard rusher	3-0	29-0
100-yard rusher/receiver		
less than 200 yards pass	0-0	32-9
300+ yards passing	2-0	61-11
350+ yards passing	0-0	35-5
400+ yards passing	0-0	15-2
450+ yards passing	0-0	4-0
300-yard passer	1-0	53-8
400-yard passer	0-0	11-2
no turnovers	1-0	33-2
When Allowing		
less than 200 total yards	0-0	25-1
less than 300 total yards	3-0	86-4
less than 400 total yards	4-1	125-17
400+ yards total offense	0-0	18-18
less than 100 yards rush	3-0	82-5
100+ yards rush	1-1	61-30
less than 100 yards pass	1-0	26-1
less than 200 yards pass	2-1	80-7
less than 300 yards pass	3-1	130-23
300+ yards pass	0-0	12-12

•	Jones' two touchdown passes against Texas Tech (10/6) makes him 1 of 3 players in Big 12 history and 1 of 23 in NCAA history to have 100 TD passes and 13,000 passing yards in his career. Jones currently ranks fourth in the Big 12 with 270.6 passing yards per game and fifth with 258.6 yards of total offense per game.
Sti	lls Has Been Sensational
•	Junior WR Kenny Stills has had an impressive 2012
•	campaign, leading the team with 381 receiving yards and three touchdowns on 32 catches. His 76.2 receiving yards per game rank fifth in the Big 12 and 28th in the NCAA, while his 6.4 receptions per game is 35th in the country and
	fourth in the conference.
•	Stills finished with three catches for 37 yards against Texas (10/13). He now has 2,016 career yards to move past Antwone Savage (2,009, 1999- 02) for fifth in school history and become the sixth
•	player in OU history with 2,000 receiving yards. Going over the 100-yard mark in his first two
	games of the year, Stills now has five career 100- yard receiving games, moving Stills ahead of Eddie Hinton for fifth all-time at OU.
•	Stills' 68-yard touchdown reception in the first
	quarter against UTEP (9/1) was the longest of his career, surpassing the 58-yarder he had vs. Texas
	Tech (11/13/2010), and it was the longest pass
	play for OU since since Jones hit Cameron Kenney for an 86-yard touchdown at Oklahoma State (11/27/10).
•	Among active players in the NCAA, Stills ranks No.
	9 in receiving yards per game (68.2), No. 15 in receptions (154), No. 18 in receiving yards (2,016).
	and tied for No. 19 in TD receptions (16).
147**	• • • •
WI	liams Continues to Wow A transfer from Arizona Western, junior running
•	back Damien Williams made his presence felt in his brief time at Oklahoma.
•	Averaging 101.6 rushing yards per game, Williams
	is second in the Big 12 and ranks 30th in the nation.
•	Williams rushed for 167 yards on 22 carries
	against Texas (10/13), his third 100-yard game of
	the season after previous games rushing for 156 and 103 yards. It was the 33rd 100-yard rushing
	performance by a Sooner against Texas in the
	series' history.
•	The 167 rushing yards were the most by an OU
	player since Demarco Murray ran for 208 yards against Utah State (9/4/10).
•	Williams had 96 rushing yards in the first quarter
	and 145 yards by halftime against the Longhorns.
	The halftime mark was the third-most yards in a

Williams' 95-yard touchdown rush against UT was the third longest run in school history, trailing only Jeff Frazier (North Texas, 11/23/95) and Buck McPhail (Kansas State, 11/3/51) who each recorded 96-yard rushes. It was also the longest rush in Red River Rivalry history and the fourth-longest offensive play in OU history.

Yds.	Player	Opponent
96	Buck McPhail	Kansas State, 1951
	Jeff Frazier	North Texas, 1995
95	Damien Williams	Texas, 2012

- Williams showed an added element to his game against Texas Tech (10/6), catching a career-high 6 passes for 82 yards, including a 38-yard reception, in his first career start.
- After finishing with 10 carries for 103 yards and a touchdown at UTEP (9/1) in his OU debut, Williams gained 156 rushing yards and four touchdowns against Florida A&M (9/8).
- Williams' 156 total yards rushing were the most in home debut in Oklahoma history, surpassing Dominique Whaley's 131 yards vs. Tulsa (9/3/11).
- Williams is the first Sooner to score at least one touchdown in each of the first two games of his career since Ryan Broyles did so against Chattanooga (9/6/08) and Cincinnati (9/13/08).
- Williams is the first Sooner to register 100-yard rushing games in each of the first two games of his OU career since Adrian Peterson rushed for 100 yards against Bowling Green (9/4/04) and 117 against Houston (9/11/04).
- Williams had the first back-to-back 100-yard rushing games for OU since DeMarco Murray did so against Texas (115 yards, 10/2/10) and Iowa State (112 yards, 10/16/10).
- His 89-yard TD run was the longest since DeMarco Murray's 92-yarder against Utah State in (9/14/07) and ties for the seventh-longest run play in school history.

Belldozer Returns

- After rushing for 13 touchdowns last season, Blake Bell and the Belldozer package has returned in 2012.
- Bell scored four rushing touchdowns against Texas (10/13), giving him seven on the season and 20 in his career. Bell has six multi-rushing touchdown games in his career.
- Bell is the third player in Sooner history to score four touchdowns or more in a game twice in his career, joining Steve Owens (5) and Billy Sims (4). The sophomore also accomplished the feat at Baylor (11/19/11).
- Against Florida A&M (9/8), Bell saw the most passing action of his career as he completed 4 of 5 passes for 61 yards.

half by an OU player against Texas.

STOOPS' ERA DEFENSIVE TDs

20	12	

Javon Harris	 6)

2011	
Jamell Fleming	. 56-yd FR vs. Texas (10/8)
David King	. 19-yd FR vs. Texas (10/8)
Demontre Hurst	55-yd INT vs. Texas (10/8)
Tom Wort	-vd FR vs. Ball State (10/1)

2010

2009

 Brian Jackson
 S2-yard FR vs. Texas A&M (11/14)

 Dominique Franks
 S5-yard INT at Kansas (10/24)

 Frank Alexander
 FR in end zone vs. Idaho State (9/12)

2008

Dominque Franks.... 39-yard FR at Texas A&M (11/8) Dominque Franks.... 18-yard INT vs. Nebraska (11/1)

2007

2007
Lendy Holmes 63-yard INT vs. Texas Tech (11/17)
Curtis Lofton12-yard FR vs. Missouri (10/13)
Curtis Lofton 45-yard INT vs. Utah State (9/15)
Reggie Smith
Nic Harris 24-yard INT vs. North Texas (9/1)

2006

Marcus Walker 33-yd. INT vs. Boise State (1/1/07) Reggie Smith 42-yd. INT vs. Baylor (11/18) Zach Latimer.... 22-yd. INT vs. Middle Tenn. St. (9/23)

2005

Chijioke Onyenegecha.	63-yd. INT vs. Neb. (10/29)
D.J. Wolfe	65-yd. INT vs. Kansas (10/15)
Clint Ingram	48-yd. INT vs. Tulsa (9/10)

2004

Lance Mitchell 28-yd. FR vs. Kansas (10/23)

2003

2002

Derrick Strait	75-yd. INT vs. Baylor (11/16)
Antonio Perkins	50-yd. INT vs. UTEP (9/14)
Michael Hawkins	45-yd. INT vs. UTEP (9/14)
Eric Bassey	

2001

Teddy Lehman	2-yd. INT vs. Texas (10/6)
Roy Williams	. 18-yd. FR vs. Kansas State (9/29)
Cory Heinecke	69-yd. FR vs. Air Force (9/1)
Rocky Calmus	.14-yd. FR vs. North Carolina (8/25)
Derrick Strait	47-yd. INT vs. North Carolina (8/25)

2000

J.T. Thatcher	85-yd. INT vs. Texas Tech (11/18)
Torrance Marshall	. 41-yd. INT vs. Texas A&M (11/11)
Derrick Strait	32-yd. INT vs. Nebraska (10/28)
Rocky Calmus	41-yd. INT vs. Texas (10/7)
Roy Williams	35-yd. INT vs. UTEP (9/2)
1999	

Mike Woods ... 43-yd. INT vs. Oklahoma State (11/27)

Saunders Makes OU Debut

Junior wide receiver Jalen Saunders played for the first time as a Sooner against Texas (10/13) and caught his first reception on a 32-yarder with 3:24 left in the third quarter. Saunders finished with two receptions for 54 yards. Saunders transferred to Oklahoma after two seasons at Fresno State where he was a firstteam All-WAC selection in 2011 after finishing with 1,065 yards and a conference-best 12 TD receptions on 50 catches. His 21.4 yards per catch was second nationally as he caught 10 passes that were 44 yards or longer and recorded 6 TDs of 50 yards or longer.

Millard is the Man

- Against Texas (10/13), junior fullback Trey Millard had five receptions for 119 yards and a touchdown, easily surpassing his previous career highs of three receptions and 39 receiving yards.
 Millard had a 73-yard reception, the longest
- pass play by an OU player in Red River Rivalry history, surpassing Buddy Leake's 65-yarder in 1953. It was also the seventh-longest pass play by a Sooner running back in OU history.

Shepard Shines in First Start

- Sterling Shepard started for the first time in his Sooner career against Kansas State (9/22) and set career highs with seven receptions for 108 yards, leading all receivers.
- Shepard became the seventh freshman in OU history to go over 100 yards receiving. OU freshmen have accomplished the feat eight times overall. Ryan Broyles was the previous freshman to do so, gaining 141 yards at Cincinnati (9/6/08).
- Shepard's 108 receiving yards ties him with Mark Clayton (vs. Baylor, 10/20/01) and Tinker Owens (vs. Nebraska, 11/23/72) for fourth-most receiving yards by a freshman.

About the Defense

- Oklahoma has ranked in the top 16 in the nation in total defense eight of the last 11 years.
- OU has forced at least one turnover in 154 of 178 games over the last 14 seasons 87% of games played in that span.
- The Sooner defense has at least one interception in 74% of its games (131 of 178) over the last 14 years.
- Oklahoma has 13 shutouts under Bob Stoops.
- Under Stoops, the OU defense has given up an average of just 18.3 points per game.
- The defense has allowed less than 100 rushing yards per game in five of the last 11 seasons.

OU is giving up just 8.4 points in the first half and 8.6 points in the second half of games this season. Teams have scored a combined 9 points against the Sooners in the 3rd quarter in 2012.

Back to the Future

- OU associate head coach and defensive coordinator Mike Stoops is back on the Sooner coaching staff after guiding the OU defense from 1999-03.
- In his first stint in Norman, four of Stoops' five defenses finished No. 7 or better nationally in scoring defense and in the top 10 for total defense.
- From 2000-03, Stoops' defenses also finished in the top 25 in pass defense and rush defense every season and in pass efficiency defense and turnovers forced twice.
- In addition, Stoops is the only coach to have an athlete win both the Nagurski and Thorpe awards in the same season, doing so twice with Roy Williams in 2001 and Derrick Strait in 2003.

Third-Down Defense

- Under Bob Stoops' tenure, no program has been better at stopping foes on third down than OU, limiting teams to an FBS-best 30.8 percent success rate since the start of the 1999 season.
- The Oklahoma defense posted the No. 5 third down defense in the nation in 2011, allowing just 60 conversions in 196 attempts (30.6%).
- In home games, no team was better in the category than OU's 20.2% mark in 2011.
- The Sooners have consistently been at the top of the rankings in third-down defense, ranking No. 11 two seasons ago and No. 3 in 2009.

No Passing Zone

- Oklahoma ranks 11th in the nation in passing defense, yielding just 171.4 yards per game.
- The OU defense held UTEP to just 48 yards passing in the season opener (9/1), the fewest passing yards allowed by the Sooners since Oklahoma State had 47 (11/28/2009).
- The 48 passing yards allowed were the secondfewest in the FBS' opening week and the best for a team facing a fellow FBS opponent.
- Under Bob Stoops, the Sooners are 26-1 when limiting teams to 100 yards passing or less and 10-1 when teams pass for 50 yards or less.

Interceptions in Bunches

• OU entered the Texas Tech game (10/6) with 1 interception on the year, but had 3 against the Red Raiders and 2 more against Texas (10/13).

SPECIAL TEAMS SCORING PLAYS

During the Stoops era ...

<u>2010</u>

Europhie on KOR out of end zone at Baylor (11/20) (safety)
 Corey Nelson blocked punt at Texas A&M (11/6) (safety)
 Javon Harris blocked punt vs. Colorado (10/30) (safety)

2009

R. Broyles 87-yd. PR vs. Oklahoma State (11/28) (TD)
 C. Whitson 2-yd. run, faked FG (1st dn) at Miami (10/3)

2008

• Ryan Broyles 68-yard PR vs. Kansas State (10/25) (TD)

2007

DeMarco Murray 91-yard KOR vs. Baylor (11/10) (TD)
 DeMarco Murray 81-yard KOR vs. Tulsa (9/20) (TD)

2006

Juaquin Iglesias 88-yard KOR vs. Baylor (11/18) (TD)
 Jason Carter blocked punt vs. Missouri (10/28) (safety)
 Reggie Smith 61-yard PR vs. Middle Tenn. (9/23) (TD)

2005

• C. Freeby pitch to G. Hartley for 6-yard rush vs. Nebraska (10/29) (1D)

C. Freeby 4-yd pass to R. Dennison FP vs. Kansas (1D) (10/15)
 Fake punt, J.D. Runnels 6-yard run vs. Texas (10/8)

2004

• Mark Clayton 50-yard PR vs. Oklahoma State (10/30) (TD) • Antonio Perkins 51-yard PR vs. Houston (9/11) (TD)

2003

Trey DiCarlo recovered own onside kick at Colo. (10/25)
Antonio Perkins 69-yard PR vs. Missouri (10/18) (TD)
• Mark Bradley 100-yard KOR vs. Iowa State (10/4) (TD)
Antonio Perkins three PR for TD (74, 84, 65) vs. UCLA (9/20)
Faked PAT, Matt McCoy rush vs. Fresno State (9/13) (2 pt.)
• B. Ferguson 22-yard pass to M. Thompson vs. Alabama (9/7) (1D)

2002

Antonio Perkins 51-yard PR vs. Wash. St. (1/1/03) (TD)
 Will Peoples recovered BP vs. Texas Tech (11/23) (TD)
 Terrance Simms recovered BP vs. Iowa State (10/19) (TD)
 Fake FG, C. Chester 14-pass fr. H M. McCoy vs. MU (10/5) (TD)
 Antonio Perkins 82-yard PR vs. UTEP (9/14) (TD)
 Antonio Perkins 91-yard PR vs. Tulsa (8/30) (TD)

2001

Fake FG, K Tim Duncan 10-run vs. Texas A&M (11/10) (TD)
 Fake P, H. Wall 33-pass fr. A. Savage vs. KSU (9/29) (TD)
 Antwone Savage 88-yard KOR vs. N. Carolina (8/25) (TD)

2000

• J.T. Thatcher 60-yard PR vs. Baylor (11/4) (TD) • J.T. Thatcher 66-yard PR vs. Arkansas State (9/9) (TD)

1999

• Brandon Daniels 89-yd. KOR at Notre Dame (10/2) (TD)		
• Fake FG, K T. Duncan 4-pass fr. P. Fletcher vs. Texas (10/9) (TD)		
• S. Littrell 41-run on faked punt vs. Texas A&M (10/23) (1D)		
Jarrail Jackson 70-yard PR vs. Missouri (11/6) (TD)		
• J.T. Thatcher 81-yard PR vs. Oklahoma State (11/27) (TD)		

The 3 picks against TTU were the most by OU since it had 3 vs. Texas A&M (11/5/2011). It was just the second time in the career of Texas Tech's Seth Doege that he threw three picks in a game. Defensive tackle Jamarkus McFarland got it started by intercepting the first pass of his

- career in the first quarter against TTU. Aaron Colvin intercepted the first pass of his
- career in the second quarter against the Red Raiders and picked off another pass against UT. Javon Harris intercepted his second pass of the
- season (fifth of his career) and returned it 46 yards for a touchdown. It was his first career defensive touchdown and the first by an OU player since Demontre Hurst had a 55-yard pick six against Texas (10/8/2011).
- Tony Jefferson added his first interception of the season against the Longhorns at the end of the first half. He now has seven for his career.

Support in the Secondary

- Tony Jefferson totaled 14 tackles against Kansas State (9/22), the most tackles by a Sooner since defensive back Quinton Carter had 17 tackles vs. Texas Tech (11/13/10).
- Jefferson (14) and Javon Harris (career-high 12) became the first OU DBs to both have doubledigit tackle totals in the same game since Jemell Fleming and Jonathan Nelson accomplished the feat against Texas A&M (11/6/10).
- Jefferson is 11th in the Big 12 with an average of 7.5 tackles per game, while Harris is not far behind in 18th place with 6.5 stops per game.

Defensive TDs at 43 in Stoops Era

- With a defensive touchdown at Texas Tech (10/6/12), Oklahoma now has 43 in Bob Stoops' 13+ seasons.
- Thirteen of those TDs came via a fumble return.
- The defense has scored at least one touchdown in all of Stoops' 14 seasons.

About the Special Teams

Oklahoma's special teams under Bob Stoops ...

- There have been 29 special teams touchdowns.
- Those 29 have come via five different kinds of plays -- punt returns, fake field goals, blocked punts, kickoff returns and a fake punt. Special teams also owns four safeties in that span.
- Oklahoma has returned six kickoffs and 14 punts for touchdowns.
- Oklahoma has blocked 28 kicks.

Many Happy Returns

Information on returns during the Stoops era ...

Kickoff Returns -- 111 returns of 25 yards or more

with eight touchdowns.

- Punt Returns -- 71 returns of 15 or more yards with 16 touchdowns.
- Interception Returns -- 93 returns of 10 or more yards with 25 touchdowns.
- Fumble Returns -- 8 returns of 15 or more yards with 12 touchdowns.

Way Good at Punter

- Tress Way is third among active punters in the FBS with 217 career punts and 9,498 yards.
- Way also ranks No. 8 among active punters in the NCAA with a 43.8 yards per punt average.
- His career average currently ranks No. 1 in OU history with a season left to play, just ahead of Jeff Ferguson (1998-01) at 42.5 ypp.
- This season, Way is tied for 36th in the NCAA with an average of 42.5 yards per punt.
- Tress Way kicked a 71-yard punt in the first quarter at Texas Tech (10/6). It was a season long and ties as the third-longest of his career. Way now has four career punts of 70+ yards.

Hunnicutt Through the Uprights

Returning kicker Michael Hunnicutt is in his second season as the Sooners' field goal kicker.

- This season he has made 7-of-8 field goal tries with a long of 42 against Texas Tech (10/6). After missing a 44-yarder to start the year, he has made his last seven successfully.
- Hunnicutt has made two field goals in each of his last three games. That gives him seven multi-field goal games in his career. He is now 28-of-32 in his career.

What Can Brown Do For You?

- Senior wide receiver Justin Brown ranks 10th in the NCAA, averaging 16.3 yards per punt return.
- Brown returned three punts for a career-high 102 yards against Florida A&M (9/8), which made him the first player since Ryan Broyles had 209 yards vs. Oklahoma State (11/28/09) to go over the 100-yard mark.
- A 62-yard punt return in the second quarter was a career long for Brown. It was the longest by a Sooner since Ryan Broyles' 87-yard punt return vs. Oklahoma State (11/28/09).
- Brown became the 11th player in OU history to have three separate plays of 40 yards or more (46-yard reception, 43-yard punt return, 62-yard punt return) and the first since Ryan Broyles had two punt returns and a reception of over 40 yards against Oklahoma State (11/28/09).

Best Program of the BCS Era

The Sept. 17, 2012, "Franchise Issue" of *ESPN The Magazine*, sought to find the best program in the BCS era. Sooners fans will be pleased with the results as Oklahoma was chosen as the No. 1 team.



Top 5 Progams of the BCS Era

- 1. OKLAHOMA
- 2. Ohio State
- 3. Alabama
- 4. LSU
- 5. Texas

ESPN the Magazine created three major categories of FBS success (on-field success, off-field success, traditions of success), then split them into nine factors (see below). Oklahoma ranked near the top in almost every category:

- Strength of Schedule (No. 1) Average strength of schedule since 2003.
- Stadium Edge (No. 2) SportsNation poll results for game-day experience; home win percentage; differential between home and road win percentages.
- Title Track (No. 2) National titles [since 1936, emphasizing BCS era]; BCS bowl bids and wins; league titles; years in final AP Top 25 poll and AP top 10.
- Head Coach (No. 3) Tenure [CFB and NFL]; winning percentage; average turnover margin and average penalties per game [all since 2001].
- Player Success (No. 7) NFL draft picks
 [weighted by round]; Heisman winners [all].
- Recruiting (No. 10) Total ESPN 150 signees [since 2007].
- Football Revenue (No. 12) 2010 figures, per U.S. Department of Education.
- Academics (No. 33) US News and World Report ranking in 2012; Academic Progress Rate in 2010-11.
- NCAA Violations (Grade: B) Grade based on severity of sanctions since 1998.



THE PROGRAM

- Oklahoma's all-time record stands at 825-308-53 (.718) in 117 seasons.
- Since WWII, OU leads the nation with 581 victories.
- The Sooners have captured seven national championships (1950, 1955, 1956, 1974, 1975, 1985, 2000).
- OU has 45 bowl appearances (No. 7 nationally) with 27 bowl victories (No. 4 nationally) and an all-time record of 27-17-1 (.611).
- OU has 43 conference championships, including seven Big 12 titles overall (no other school has more than three).
- Oklahoma is the only program in FBS history to have four coaches with 100 or more wins.
- With a 69-13 win over Florida A&M (9/8/12), Oklahoma became the first program in college football history to break the 32,000-mark in all-time points scored (32, 035). No program has scored more points than OU.
- OU has 153 All-Americans and 73 consensus All-Americans, including NCAA career receptions leader Ryan Broyles in 2011.
- Under Stoops, OU has had 33 All-Americans, including 23 consensus. Of the 33 players, 15 were on offense, 16 on defense and two on special teams representing 14 different positions.
- Oklahoma boasts five Heisman winners. Sooners have also won the Bednarik (1), Butkus (4), Camp (4), Lombardi (3), Maxwell (2), Nagurski (2), O'Brien (3), Outland (5), Tatupu (1), Thorpe (3) and Unitas (1).

Sooner teams have gone undefeated 14 times in program history, the first in 1896 and the latest in 2000.

- Oklahoma's 47-game win streak from 1953-57 is still the NCAA D-I record.
- Oklahoma has had 102 Academic All-Big 12 honorees under Stoops.
- The Sooners have gone 78-3 at home in Stoops' 14 seasons. In all, Oklahoma has won 81 percent of its home games since Gaylord Family – Oklahoma Memorial opened in 1923.
- Oklahoma has played in front of 81 consecutive home sellouts every game of Stoops' tenure.
- Including the seven Sooners picked in the 2012 NFL Draft, OU has had 357 players picked alltime in the draft.
- Oklahoma has 42 first-round picks, including three No. 1 overall selections.
- In 2010, Sooners were chosen with three of the first four picks in the draft, with QB Sam Bradford at No. 1, DT Gerald McCoy at No. 3 and OT Trent Williams at No. 4.
- Bob Stoops' career average of 10.7 wins per year is tops among active FBS head coaches with at least 10 years of experience.
- Stoops is the only active head coach on the FBS level to have reached a bowl game in each of his first 13 seasons. Georgia's Mark Richt (11) comes in second.
- Of the 13 bowls, eight have been BCS bowl games and four have been for the BCS title.

GAYLORD FAMILY -**OKLAHOMA MEMORIAL STADIUM**

• • • • • • • • • • • • • • • • • • • •	
Field Name	Owen Field
Field	Natural Grass
Official Capacity	
Capacity Rank (nation)	15th
Capacity Rank (Big 12)	2nd
First Year	1923
OU's Record at Stadium	
Record Under Stoops	
Most Consecutive Wins	
Sellout Streak	

SCORING MARGIN AT HOME

Year	OU	Opp.	Margin
2012	. 44.0	18.5	.+25.5
2011	. 42.0	20.0	+22.0
2010	. 40.8	13.7	.+27.1
2009	. 46.0	7.8	.+38.2
2008	. 52.7	19.7	.+33.0
2007	. 52.9		.+ 39.9
2006	. 35.3	12.2	.+23.1
2005	. 33.2	21.2	+12.0
2004	. 38.8	11.7	.+27.1
2003	. 50.3	11.4	+38.9
2002	. 45.3	11.7	+33.6
2001	. 35.9	16.7	+19.2
2000	. 39.0	13.0	+26.0
1999	. 44.4	4.6	+39.8

14-1 AT HOME AGAINST RANKED FOES UNDER STOOPS

Prior to a 24-19 loss to No. 15 Kansas State (9/22), Oklahoma had won 14 straight games against ranked teams at home, a streak that began in head coach Bob Stoops' first season. OU had outscored its opponents by an average score of 43-16 entering the matchup against the Wildcats.

0/22/12 #15 Vanage State	10 24
9/22/12#15 Kansas State	
9/11/10#17 Florida State	47-17
11/28/09#11 Oklahoma State	27-0
11/22/08#2 Texas Tech	65-21
10/18/08#16 Kansas	45-31
9/27/08#24 TCU	35-10
10/13/07#11 Missouri	41-31
11/1/03 #14 Oklahoma State	52-9
10/18/03 #24 Missouri	34-13
11/23/02 #24 Texas Tech	60-15
11/2/02#13 Colorado	27-11
10/19/02#9 lowa State	49-3
9/29/01#11 Kansas State	38-37
10/28/00#1 Nebraska	31-14
10/23/99#13 Texas A&M	51-6

TOP TEN CROWDS

Attn.	Opponent (Result)	Date
85,709	Texas A&M (W, 41-25)	11/5/11
	Texas Tech (W, 65-21)	
85,630	Florida State (W, 47-17)	9/11/10
85,606	Oklahoma State (W, 27-0)	11/28/09
85,547	Missouri (W, 38-28)	9/24/11
85,357	Miami (W, 51-13)	9/8/07
85,313	Texas Tech (W, 34-24)	11/4/06
85,276	Kansas State (L, 24-19)	9/22/12
85,241	Kansas (W, 45-31)	10/18/08
85,238	Oklahoma State (W, 49-17) .	11/24/07

GAYLORD FAMILY – OKLAHOMA MEMORIAL STADIUM

Home Dominance Under Stoops Records

- The Sooners are 78-4 on Owen Field under Stoops.
- OU is 67-4 when ranked and 11-0 when unranked at home.
- Oklahoma is 34-1 in non-conference games at home under Stoops and 44-3 in Big 12 games.
- OU is 47-0 under Stoops when scoring 40 points or more at home and 35-0 at home when allowing 10 points or fewer.

Streaks

- Oklahoma has wins over top 10 teams including No. 1 Nebraska (2000), No. 2 Texas Tech (2008) and No. 9 Iowa State (2002) during that time.
- From 2005-11, Oklahoma won 39 straight home • games, a stadium record.
- The streak was the fifth-longest home win streak in the modern football era. OU has been sold out at home for every game of the Stooops era, a school-record of 82 consecutive games.
- Under Stoops, OU won its first 17 home games stretching almost over his first three seasons from 1999-01.
- The Sooners also had a 19-game streak under Stoops from 2002-04.

Margin of Victory

- The Sooners have posted 10 shutouts against incoming opponents, including three against Big 12 foes.
- Oklahoma's biggest wins are a 77-0 defeat of Texas A&M (11/8/03) and a 68-0 win over UTEP (9/14/02).
- OU's average margin of victory at home has been 22 points or higher each of the past six seasons and 11 of 13 seasons under Stoops.
- OU's four losses at home in the last 14 seasons have come by a combined 18 points.
- Only one game has gone into overtime, a 37-30 OU win vs. Baylor (10/22/05).

Attendance Lately

- In 2011, Oklahoma ranked No. 13 nationally in average attendance at 85,161.
- OU's average attendance last season was 103.7% of Memorial Stadium's official capacity.
- Only Oregon, TCU, Nebraska and Texas A&M had • higher percentages over capacity.
- In 2011, OU's win over Texas A&M drew the highest • attendance in stadium history at 85,709.

Record-Setting Attendance

- Oklahoma has drawn 6,282,300 fans for Bob Stoops' 82 home games (started in 1999) and all have been sold out.
- The current string of sellouts is the longest in school history, eclipsing a mark of 69 from 1971-84.
- In 2011, Oklahoma fans set a record for average season attendance at 85,161.
- OU has exceeded the seating capacity of 82,112 at Gaylord Family - Oklahoma Memorial Stadium in 50 straight games.
- The top nine seasons for home attendance at Oklahoma have been during Stoops' tenure as head coach.
- Of the top 10 crowds at Gaylord Family -Oklahoma Memorial Stadium, all have come in the past six years.

Home Winning Percentage

Since the start of the 1999 season, Bob Stoops' first sesaon at OU, Oklahoma is second nationally in home winning percentage at .951, holding a record of 78-4 over that span.

	Team	Record	Win %
1.	Boise State	82-2	.976
2.	OKLAHOMA	78-4	.951
3.	TCU	69-9	.885
4.	Virginia Tech	78-12	.867
5.	Ohio State	83-13	.865





Record Watch

CAREER RECORD WATCH

Rec	eptions		
1.	Ryan Broyles	2008-11	349
6.	Trent Smith	1999-02	164
7.	Antwone Savage	1999-02	157
8.	KENNY STILLS	154	
Rec	eiving Yards		
1.	Ryan Broyles	2008-11	4,586
2.	Mark Clayton	2001-04	3,241
3.	Juaquin Iglesias	2005-08	2,861
4.	Malcolm Kelly	2005-07	2,285
5.	KENNY STILLS	2,016	
Точ	chdown Reception	nc	
1.	Ryan Broyles	2008-11	45
5.	Juaquin Iglesias	2005-08	19
<i>6</i> .	Manuel Johnson	2005-08	17
0.	Travis Wilson	2002-05	17
8.	Trent Smith	1999-02	16
0.	KENNY STILLS	2010-pres.	16
	Punting Average		
1.	TRESS WAY	2009-pres.	43.8
		2009-pres. 1998-01	43.8 42.5
1. 2.	TRESS WAY Jeff Ferguson ks by a Linebacker	1998-01	
1. 2. Sac 1.	TRESS WAY Jeff Ferguson ks by a Linebacker Rocky Calmus	1998-01 r 1998-01	42.5 14.0
1. 2. Sac	TRESS WAY Jeff Ferguson ks by a Linebacker Rocky Calmus Rufus Alexander	1998-01 r 1998-01 2002-06	42.5 14.0 10.5
 1. 2. Sac 1. 5. 6. 	TRESS WAY Jeff Ferguson ks by a Linebacker Rocky Calmus Rufus Alexander 5 players	1998-01 1998-01 2002-06 multiple	42.5 14.0 10.5 7.0
 1. 2. Sac 1. 5. 6. 11. 	TRESS WAY Jeff Ferguson ks by a Linebacker Rocky Calmus Rufus Alexander 5 players COREY NELSON	1998-01 1998-01 2002-06 multiple 2010-pres.	42.5 14.0 10.5 7.0 6.5
 1. 2. Sac 1. 5. 6. 11. 	TRESS WAY Jeff Ferguson ks by a Linebacker Rocky Calmus Rufus Alexander 5 players COREY NELSON Keenan Clayton	1998-01 1998-01 2002-06 multiple 2010-pres. 2006-09	42.5 14.0 10.5 7.0 6.5 6.0
 1. 2. Sac 1. 5. 6. 11. 	TRESS WAY Jeff Ferguson ks by a Linebacker Rocky Calmus Rufus Alexander 5 players COREY NELSON	1998-01 1998-01 2002-06 multiple 2010-pres.	42.5 14.0 10.5 7.0 6.5
 1. 2. Sac 1. 5. 6. 11. 12. 	TRESS WAY Jeff Ferguson ks by a Linebacker Rocky Calmus Rufus Alexander 5 players COREY NELSON Keenan Clayton	1998-01 1998-01 2002-06 multiple 2010-pres. 2006-09	42.5 14.0 10.5 7.0 6.5 6.0
 1. 2. Sac 1. 5. 6. 11. 12. 	TRESS WAY Jeff Ferguson ks by a Linebacker Rocky Calmus Rufus Alexander 5 players COREY NELSON Keenan Clayton TOM WORT	1998-01 1998-01 2002-06 multiple 2010-pres. 2006-09 2010-pres. 2000-03	42.5 14.0 10.5 7.0 6.5 6.0
 1. 2. Sac 1. 5. 6. 11. 12. Pas 	TRESS WAY Jeff Ferguson ks by a Linebacker Rocky Calmus Rufus Alexander 5 players COREY NELSON Keenan Clayton TOM WORT s Deflections Derrick Strait Darrius Johnson	1998-01 1998-01 2002-06 multiple 2010-pres. 2006-09 2010-pres. 2000-03 1992-95	42.5 14.0 10.5 7.0 6.5 6.0 6.0
 1. 2. Sacc 1. 5. 6. 11. 12. Pass 1. 	TRESS WAY Jeff Ferguson ks by a Linebacker Rocky Calmus Rufus Alexander 5 players COREY NELSON Keenan Clayton TOM WORT s Deflections Derrick Strait Darrius Johnson Brandon Everage	1998-01 1998-01 2002-06 multiple 2010-pres. 2006-09 2010-pres. 2000-03	42.5 14.0 10.5 7.0 6.5 6.0 6.0 55
 1. 2. Sac 1. 5. 6. 11. 12. Pass 1. 4. 5. 6. 	TRESS WAY Jeff Ferguson ks by a Linebacker Rocky Calmus Rufus Alexander 5 players COREY NELSON Keenan Clayton TOM WORT s Deflections Derrick Strait Darrius Johnson Brandon Everage Rocky Calmus	1998-01 1998-01 2002-06 multiple 2010-pres. 2006-09 2010-pres. 2000-03 1992-95 2000-03 1998-01	42.5 14.0 10.5 7.0 6.5 6.0 6.0 6.0 55 30 28 26
 1. 2. Sacc 1. 5. 6. 11. 12. Pass 1. 4. 5. 	TRESS WAY Jeff Ferguson ks by a Linebacker Rocky Calmus Rufus Alexander 5 players COREY NELSON Keenan Clayton TOM WORT s Deflections Derrick Strait Darrius Johnson Brandon Everage Rocky Calmus Darnell Walker	1998-01 1998-01 2002-06 multiple 2010-pres. 2006-09 2010-pres. 2000-03 1992-95 2000-03 1998-01 1998-01 1990-92	42.5 14.0 10.5 7.0 6.5 6.0 6.0 6.0 555 30 28 26 25
 1. 2. Sac 1. 5. 6. 11. 12. Pass 1. 4. 5. 6. 	TRESS WAY Jeff Ferguson ks by a Linebacker Rocky Calmus Rufus Alexander 5 players COREY NELSON Keenan Clayton TOM WORT s Deflections Derrick Strait Darrius Johnson Brandon Everage Rocky Calmus	1998-01 1998-01 2002-06 multiple 2010-pres. 2006-09 2010-pres. 2000-03 1992-95 2000-03 1998-01 1998-01 1990-92	42.5 14.0 10.5 7.0 6.5 6.0 6.0 5 5 30 28 26



Climbing the NCAA Career Records Going into his senior season, Landry Jones is already

ranked in the top 20 on multiple NCAA career lists and could move up the ranks quickly:

Pas	sing Yards		
1.	Case Keenum, Houston	2007-11	19,217
5.	Kellen Moore, Boise State	2008-11	14,667
б.	Colt Brennan, Hawaii	2005-07	14,193
7.	LANDRY JONES, OKLAHOMA	2009-pres.	13,731
Pas	sing Yards Per Game		
1.	Tim Rattay, Louisiana Tech	1997-99	386.2
7.	Timmy Chang, Hawaii	2000-04	322.1
8.	Chris Vargas, Nevada	1992-93	318.0
9.	Mike Perez, San Jose State	1986-87	309.7
10.	Doug Gaynor, Long Beach St.	1984-85	308.8
11.	Brandon Weeden, Okla. St.	2008-11	308.7
12.	LANDRY JONES, OKLAHOMA	2009-pres.	305.1
Тон	chdown Passes		
1.	Case Keenum, Houston	2007-11	155
1. 10.	Russell Wilson, NC St./Wisc.	2007-11	109
10.	Dan LeFevour, Central Mich.	2006-09	109
11.	LANDRY JONES, OKLAHOMA		102
	LANDINI JONES, ORLAHOMIA	2009-pres.	102
Tota	al Offense		
1.	Case Keenum, Houston	2007-11	20,114
9.	Colin Kaepernick, Nevada	2007-10	14,210
10.	Kevin Kolb, Houston	2003-06	13,715
11.	Philip Rivers, N.C. State	2000-03	13,582
12.	Chase Daniel, Missouri	2005-08	13,486
13.	LANDRY JONES, OKLAHOMA	2009-pres.	13,407
Tota	al Offense Per Game		
1.	Colt Brennan, Hawaii	2005-07	387.9
12.	Robert Griffin III, Baylor	2008-11	307.8

1995-96

2008-11

1999-00

1981-82

2006-09

1997-99

307.0

305.0

303.7

300.2

299.9

299.5

299.1

298.9

297.9

13. Josh Wallwork, Wyoming

15. Brandon Weeden, Okla. St.

17. Josh Heupel, Oklahoma

19. Dan LeFevour, Central Mich.

20. Chad Pennington, Marshall

18. Tony Eason, Illinois

14. Doug Gaynor, Long Beach St. 1984-85

16. Dominique Davis, E. Carolina 2010-11

21. LANDRY JONES, OKLAHOMA 2009-pres.

This Record's Already Taken

After three years, Jones holds multiple OU records and will look to add to his total this year.

Career

Passing Yards, Passing Attempts, Passing Completions, 300-Yard Games, 400-Yard Games, Touchdown Passes, Total Offense, Starts

Season

Passing Attempts, Pass Completions, 400-Yard Games



OKLAHOMA CAREER RECORDS

Wiı	Wins by a Quarterback									
1.	LANDRY JONES	2009-pres.	33							
2.	Steve Davis	1973-75	32							
Pas	ssing Yards									
1.	LANDRY JONES	2009-pres.	13,731							
2.	Sam Bradford	-								
Тоц	ıchdown Passes									
1.	LANDRY JONES	2009-pres.	102							
2.	Sam Bradford	2007-09	88							
2.	Sam Diautoru	2007-09	00							
Pas	s Completions									
1.	LANDRY JONES	2009-pres.	1,135							
2.	Josh Heupel	1999-00	654							
Pag	ss Attempts									
1.	•	2009-pres.	1,813							
2.		1999-00	1,025							
2.	Josh Heupel	1999-00	1,025							
Pas	s Completion Perce	entage								
1.	Sam Bradford	2007-09	.676							
2.	Josh Heupel	1999-00	.638							
3.	Jason White	1999-04	.633							
4.	LANDRY JONES	2009-pres.	.626							





SOONERS IN SI

For the 32nd time, Sports Illustrated featured the Sooners by putting senior QB Landry Jones on one of five regional covers for its college football preview issue. The magazine tabbed Jones as one of its Heisman hopefuls in the issue.

SI also named junior offensive lineman Gabe Ikard and junior defensive back Tony Jefferson to its preseason second-team All-America squad.

Ikard was named to the Outland Trophy watch list earlier this year. Playing at left guard and center, lkard earned third team All-America accolades from the Associated Press and Yahoo! in addition to receiving first-team All-Big 12 honors and second-team Academic All-America recognition.

Jefferson, who has also been named to the Bednarik, Camp, Nagurski and Thorpe watch lists, led the Sooners with four interceptions and was third on the squad with 74 tackles in 2011 to earn honorable mention All-Big 12.

WATCH THESE GUYS

Sooners on preseason award watch lists ...

AFCA Good Works	Jones
Bednarik Award	Hurst, Jefferson
Biletnikoff Award	Stills
Butkus Award	Wort
Camp Award	Jefferson, Jones, Stills
Groza Award	Hunnicutt
Hendricks Award	Washington
Lombardi Award	Habern, Ikard, Nelson
Manning Award	Jones
Maxwell Award	Jones, Stills, Whaley
Nagurski Award	Hurst, Jefferson, Wort
O'Brien Award	Jones
Outland Trophy	Habern, Ikard
Rimington Trophy	Habern
Thorpe Award	Jefferson

Climbing the Big 12 Career Records

In addition to the NCAA records (page 12), Landry Jones is also climbing his way up the Big 12 record book and ranks in the top five in several categories:

Plays

7.	LANDRY JONES, OKLAHOMA	2009-pres.	1,880
б.	Bret Meyer, Iowa State	2004-07	1,923
1.	Brad Smith, Missouri	2002-05	2,283

Total Offense

100	al Vilense		
1.	Graham Harrell, Texas Tech	2005-08	15,611
2.	Colt McCoy, Texas	2006-09	14,824
3.	Chase Daniel, Missouri	2005-08	13,486
4.	LANDRY JONES, OKLAHOMA	2009-pres.	13,407
Pas	sing Yards		
1.	Graham Harrell, Texas Tech	2005-08	15,793
2.	LANDRY JONES, OKLAHOMA	2009-pres.	13,731
Pas	sing Attempts		
1.	Graham Harrell, Texas Tech	2005-08	2,011
2.	Kliff Kingsbury, Texas Tech	1999-02	1,883
3.	LANDRY JONES, OKLAHOMA	2009-pres.	1,813
Pas	sing Completions		
1.	Graham Harrell, Texas Tech	2005-08	1,403
2.	Kliff Kingsbury, Texas Tech	1999-02	1,231
3.	Colt McCoy, Texas	2006-09	1,157
4.	LANDRY JONES, OKLAHOMA	2009-pres.	1,135

Pas	Passing Touchdowns								
1.	Graham Harrell, Texas Tech	2005-08	134						
2.	Colt McCoy, Texas	2006-09	112						
3.	LANDRY JONES, OKLAHOMA	2009-pres.	102						

SOONERS IN THE NFL

The 2012 NFL season opened with 24 former Sooners on active rosters, injured reserve (IR), practice squad (PS) and the Physically Unable to Perform List (PUP).

DE Frank Alexander	_	Carolina
DE Jeremy Beal	-	Denver (IR)
QB Sam Bradford	-	St. Louis
OT Cory Brandon	-	Chicago (PS)
OT Jammal Brown	-	Washington (PUP)
WR Ryan Broyles	-	Detroit
FS Quinton Carter	-	Denver
OG Chris Chester	-	Washington
LB Keenan Clayton	-	Oakland
DE Auston English	-	Cleveland (IR)
CB Jamell Fleming	-	Arizona
TE Jermaine Gresham	-	Cincinnati
TE James Hanna	-	Dallas
PK Garrett Hartley	-	New Orleans
OG Davin Joseph	-	Tampa Bay (IR)
DE Ronnell Lewis	-	Detroit
LB Travis Lewis	-	Detroit
OT Phil Loadholt	-	Minnesota
LB Curtis Lofton	-	New Orleans
DT Gerald McCoy	-	Tampa Bay
RB DeMarco Murray	-	Dallas (pictured)
RB Adrian Peterson	-	Minnesota
OT Donald Stephenson	-	Kansas City
OT Trent Williams		

Sooner Sports TV

•

•

•

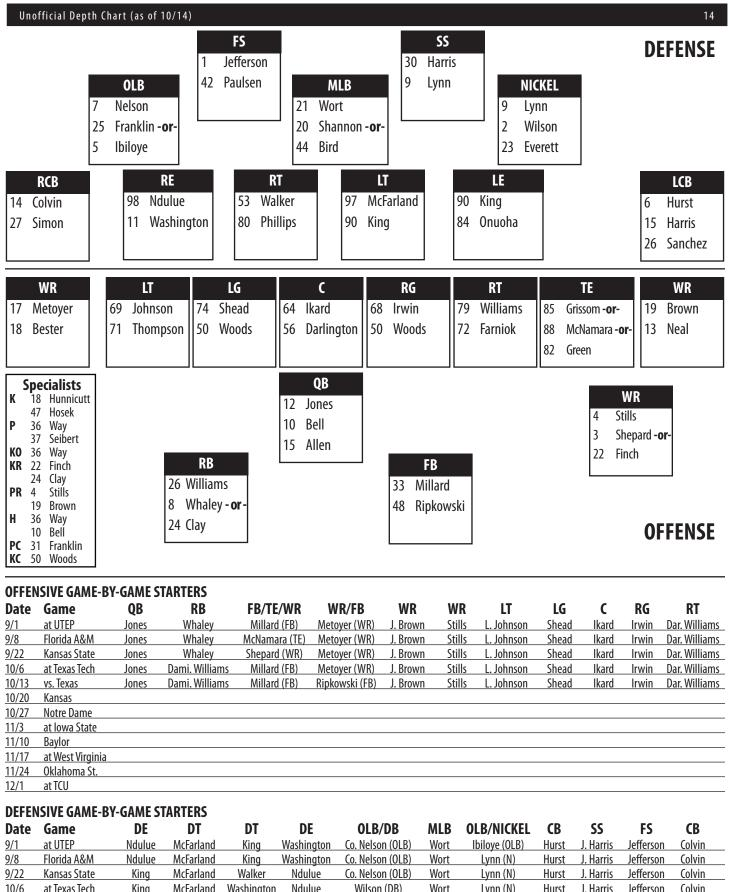
- Oklahoma and FOX Sports have agreed to a 10-year multimedia programming partnership featuring "Sooner Sports TV powered by FOX Sports."
- This multi-platform network that provides for immediate and wide distribution of at least 1,000 hours of Sooner sports programming annually on a variety of FOX Sports outlets
- "Sooner Sports TV powered by FOX Sports" has an immediate distribution reach of approximately 9 million TV homes in Oklahoma, Texas, Arkansas and Louisiana with potential for future growth." OU Director of Athletics Joe Castiglione: "This really
- gives us the best of all possible worlds. We'll have substantial OU branding and programming along with immediate and full distribution for fans throughout Oklahoma, Texas, our region through a variety of FOX platforms. The exciting part is it also gives us a chance to grow along with our media partner. We really thought this approach would serve our fans the best way possible."



OU Football on Sooner Sports TV

Date	Time	Program	Channel
10/15	Noon	FB Press Conference	FS Okla.
	3 p.m.	OU Review: FB vs. Texas	FS Okla.
10/16	6:30 p.m.	Sooner Sports Pad	FS Okla.
	7 p.m.	Sooner Sports Talk	FS Okla.
10/18	11 p.m.	Coach's Corner	FS Okla.
10/20	10 a.m.	Sooner Sports Game Day	FS Okla.
	10 p.m.	Sooner Sports Overtime	FS Okla.
10/21	7 p.m.	Sooner FB w/ Bob Stoops	FS SW





10/0	al lexas lech	NIIIQ	INCLUTION	washington	Nuulue	WIISOII (DD)	WUIL	Lyttit (IN)	пиізі	J. Mailis	Jellelzoll	COIVIII
10/13	vs. Texas	King	McFarland	Walker	Ndulue	Co. Nelson (OLB)	Wort	Lynn (N)	Hurst	J. Harris	Jefferson	Colvin
10/20	Kansas	2						•				
10/27	Notre Dame											
11/3	at lowa State											
<u>11/10</u>	Baylor											
<u>11/17</u>	at West Virginia											
11/24	Oklahoma St.											

12/1 at TCU

QUARTERBACKS

#12 LANDRY JONES

- Named to Walter Camp, O'Brien, Manning and Maxwell Award watch lists and is a candidate for the Senior CLASS Award
- Owns a 33-9 (.786) record as a starter, becoming the winningest QB in OU history vs. Texas (10/13).
- OU is 26-2 (.929) in games when he throws two or more TDs.
- All-time career leader at OU in pass yards (13,732), pass yards per game (312.1), pass attempts (1,812), pass completions (1,135), 300-yard games (22), 400yard games (9), TD passes (102), total offense (13,407) and total offense per game (304.7).
- One of three players in Big 12 history and one of 23 in NCAA history to have 100 TD passes and 13,000 passing yards in his career.
- Second in Big 12 history in career passing yards behind Texas Tech's Graham Harrell (15,793).
- Top 25 in NCAA history in career pass yards, pass yards per game, TD passes, total offense, total offense per game.

#10 BLAKE BELL

- Scored four rushing TDs vs. Texas (10/13), becoming the third player in OU history to have two or more games with four or more rushing TDs.
- Scored two rushing TDs at Texas Tech (10/6).
- Scored his first TD of the season vs. Kansas State (9/22).
- Set career passing highs vs. Florida A&M (9/8), going 4 for 5 for 61 yards, including a 28-yard long.
- Set OU record last year for most rushing TDs by a freshman quarterback with 13.

#15 DREW ALLEN

- Played against Florida A&M (9/8).
- Against Tulsa (9/3/11) had four completions for 24 yards. Has played in 11 career games, totaling 160 yards on 18 for 30 passing.

RUNNING BACKS

#12 DOMINIQUE WHALEY

- Named to Maxwell Award watch list. Former walk-on earned a scholarship in 2012 after
- being a Burlsworth Trophy finalist in 2011. Registered a season-high 63 yards on 10 carries and a
- TD vs. Florida A&M (9/8).
- Played in six games in 2011 before suffering a broken left ankle on the first play at Kansas State (10/29/11).
- 2011 All Big-12 honorable mention, rushing for teamhigh 627 yards on 113 carries, 9 TDs.

#26 DAMIEN WILLIAMS

- Ranks No. 2 in the Big 12 averaging 101.6 rushing ypg.
- Rushed for a career-high 167 yards vs. Texas (10/13), including a 95-yard TD run, the third-longest in OU history.
- Recorded a career-high 82 rec. yards on six catches, adding 48 yards on 14 carries at Texas Tech (10/6).
- Rushed for a team-high 156 yards on 10 carries (15.6 avg) with four TDs vs. Florida A&M (9/8).
- His 156 rushing yards were the most by a Sooner in his home debut in program history and his back-to-back 100-yard rushing games were the first by a Sooner to start his career since Adrian Peterson in 2004.
- Rushed for a team-high 103 yards on 10 carries in his OU debut, including a 65-yard run for a TD at UTEP (9/1).

#24 BRENNAN CLAY

- Rushed for 59 yards and a TD vs. Texas (10/13).
- Scored two TDs and had 62 yards vs. Florida A&M (9/8).

FULLBACKS

#33 TREY MILLARD

SR

SO

JR

SR

JR

JR

- 2011 All-Big 12 First Team, Academic All-District. . Rushed 24 times for 169 yards and 2 TDs; added 13
- catches for 127 yards, 1 TD in 2011.
- Had a career-high 119 receiving yards, including a 73-yard reception and a 24-yard TD, adding 45 rush yards vs. Texas (10/13).

#48 AARON RIPKOWSKI

Has played in 13 games in his career.

WIDE RECEIVERS

KENNY STILLS #4

- Ranks fourth in the Big 12 with 6.4 receptions per game and is fifth in the Big 12 at 76.2 receiving ypg.
- Had seven catches for 43 yards and a TD along with a 13-yard rush at Texas Tech (10/6).
- Posted a career-high 10 receptions for 120 yards and a TD vs. Florida A&M (9/8).
- Had a team-high 121 receiving yards (104 in the first half) on six receptions, including a career-high 68-yard TD catch at UTEP (9/1).
- Named to Walter Camp, Maxwell, Biletnikoff Award watch lists.
- Ranks No. 5 in the OU career record books in receiving yards (2,016) and 100-yard receiving games (5) and No. 8 in receiving TDs (16) and receptions (154).
- Registered a career-high 135 receiving yards and tied a career high with two TDs vs. Texas Tech (10/22/11).

#19 JUSTIN BROWN

- SR Ranks fourth in the Big 12 and 10th in the country averaging 16.3 yards per punt return.
- Had five catches for 73 yards and a TD vs. Texas (10/13), adding a 44-yard punt return.
- Scored his first TD as a Sooner and fourth career TD on a 13-vard catch at Texas Tech (10/6).
- Had a season-high six recs. for 48 yards vs. Kansas State (9/22).
- Had 55 yards on two catches and 102 yards on three . punt returns vs. Florida A&M (9/8).
- Became the 11th player in program history to record three plays of 40 yards or more in a single game (46-yard reception, 43-yard punt return, a career-long 62-yard punt return) vs. Florida A&M (9/8).
- Played in 37 games (30 starts) in three seasons at Penn State, posting 1,047 yards on 73 catches and 3 TDs.

#17 TREY METOYER

- Set a career best with 39 yards on three catches vs. Kansas State (9/22).
- Caught his first career TD on an 18-yard pass vs. Florida A&M (9/8), finishing with three catches for 30 yards.

#3 STERLING SHEPARD

- Set career highs in his first career start vs. Kansas State (9/22) with 108 yards on seven receptions along with his first career TD.
- Became the seventh freshman in OU history to go • over 100 yards receiving and the first since Ryan Broyles gained 141 yards at Cincinnati (9/6/08).
- Caught his first career reception vs. Florida A&M (9/8), finishing with three catches for 48 yards.
- Wears the same jersey number (#3) as his late father, Derrick, who lettered at WR for OU from 1983-86.

#14 JALEN SAUNDERS

- Caught two passes for 54 yards vs. Texas (10/13) in his Sooner debut.
- Fresno State transfer.

#81 LACOLTAN BESTER

Caught a six-yard pass vs. Florida A&M (9/8).

#13 DURRON NEAL

JR

SO

JR

First catch of his career was a 13-yard reception at Texas Tech (10/6), finishing with 2 receptions for 38 yards.

15

JR

FR

JR

SO

JR

JR

SR

SO

SO

SO

FR

FR

FR

JR

TIGHT ENDS

#82 BRANNON GREEN

- Caught an 18-yard TD pass at UTEP (9/1) for the first reception of his OU career.
- Attended Fort Scott CC the last two years.

#85 GENEO GRISSOM

- Switched to tight end in the spring after playing defensive end last season.
- Played in six games in 2011, totaling five tackles, 1 TFL.

#88 TAYLOR MCNAMARA

FR Started in his first career game vs. Florida A&M (9/8).

OFFENSIVE LINE

#64 GABE IKARD

- Has started at center in every game in 2012.
- 2012 Sports Illustrated Preseason All-American in • addition to being named to Outland Trophy, Lombardi Award watch lists.
- 2011 All-Big 12 First Team, Academic All-America Second Team.
- Has started 12 games at center (7 in 2011, 5 in 2012) and 15 games at left guard in his career (12 in 2010, 6 in 2011).

#68 BRONSON IRWIN

- Made his first start at right guard at UTEP (9/1) and has started at that position every game this season. Has seen action in 27 career games, including all 13 in
- 2011 and every game in 2012.

#69 LANE JOHNSON

- Has started in every game this season at left tackle in addition to seeing time at right tackle.
- Played in 17 career games over the past two seasons.

#74 ADAM SHEAD

FR

FR

JR

Has started at left guard in every game this season and has 15 games played (10 starts) in his career.

#79 DARYL WILLIAMS

#71 TYRUS THOMPSON

#56 TY DARLINGTON

A&M (9/8).

#72 DEREK FARNIOK

#54 NILA KASITATI

#50 AUSTIN WOODS

Has started at right tackle in every game this season in addition to seeing time at right guard. Played in nine games with one start vs. Tulsa (9/3/11) at

Has played in every game this season at left tackle.

Played in five games as a redshirt freshman in 2011.

Backup center played in his first career game vs. Florida

Backup right tackle played his first career game vs.

Played in every game this year as backup left guard.

Returned to action at camp after undergoing a non-life-

Finished chemotheraphy on Oct. 1 after being treated

throughout the summer and fall after being diagnosed

Florida A&M (9/8) after redshirting in 2011.

Backup left guard and starting deep snapper.

with Hodgkin's lymphoma this past spring.

threatening heart procedure.

right tackle as a redshirt freshman in 2011.

DEFENSIVE ENDS

#90 DAVID KING

- Versatile lineman started at right DT in first two games. Started at left DE in last three games.
- Can play any spot on the defensive front if called upon.
- Played in 13 games (five starts) in 2011 with 31 tackles, four TFLs, 2.0 sacks.
- Has played in 46 career games with 13 starts and 53 total tackles.

#98 CHUKA NDULUE

- Had a career-high 1.0 sack and added two tackles vs. Florida A&M (9/8).
- Made his first career start at UTEP (9/1) at left DE, totaling a career-best seven tackles and 0.5 sacks.
- Played in seven games in 2011 as a redshirt freshman.

#11 R.J. WASHINGTON

- Named to Hendricks Award watch list.
- Started at right DT, posting five tackles and a TFL at Texas Tech (10/6).
- Made his first career start at right DE at UTEP (9/1), producing a career-high six tackles.
- Played in 30 career games, including all 13 in 2011.

#84 MIKE ONUOHA

- Backup at left DE played in first career game vs. Florida A&M (9/8), totaling one tackle.
- Three-star recruit out of Sante Fe HS in Edmond, Okla.

DEFENSIVE TACKLES

#53 CASEY WALKER

- Started at right DT vs. Texas (10/13) with two tackles and 1.0 TFL.
- Has 27 tackles, 3.5 TFL, 1.0 sack and two FF in 24 career games with 13 starts.

#97 JAMARKUS MCFARLAND

- Had first INT of his career in a start at Texas Tech (10/6).
- Left DT registered first 2.0 career sacks and three total tackles vs. Florida A&M (9/8).
- Started at left DT at UTEP (9/1) and vs. Kansas State (9/22), recording five tackles in each game.
- Has played in 41 games with 15 starts in his career.

#80 JORDAN PHILLIPS

Backup at right DT played in first career game vs. Florida A&M (9/8) after redshirting in 2011.

LINEBACKERS

#7 COREY NELSON

- Named to Lombardi Award watch list.
- Had 2.0 TFL, one PBU and a QBH vs. Texas (10/13).
- Had six tackles and a sack at Texas Tech (10/6).
- 2011 All-Big 12 honorable mention and Academic All-Big 12 has 99 tackles, 14.5 TFL, 7.0 sacks, and six PBU in his career.

#21 TOM WORT

- Nagurski Trophy and Butkus Award watch list honoree.
- Has started every game in 2012 at MLB, posting a season-high seven tackles at UTEP (9/1).
- Forced a fumble vs. Texas (10/13).
- 2011 All-Big 12 honorable mention has 156 tackles, 13.5 TFL, 9.0 sacks and two INTs in his career.

#44 JAYDAN BIRD

- SR Contributor at inside linebacker has played in 44 career games with 38 tackles and 4.5 TFLs.
- Tallied 16 tackles in 2011 with 3.5 TFLs, 1.0 sack and one PBU.

#25 AARON FRANKLIN

SR

SO

SR

FR

SR

SR

FR

JR

JR

- Led team with career-high six tackles vs. Florida A&M (9/8), adding 1.0 TFL.
- Backup at outside linebacker after playing in 10 games in 2011 with four total tackles on the year.
- 2011 Academic All-Big 12 First Team.

#5 JOSEPH IBILOYE

- Started at OLB at UTEP (9/1) when the team opened in a three-LB set, totaling one tackle.
- Backup at middle linebacker after redshirting in 2011. FR

#20 FRANK SHANNON

- Had a career-high six tackles and 1.0 sack at Texas Tech (10/6).
- Backup at middle linebacker played in his first career game vs. Florida A&M (9/8), racking up three tackles.

CORNERBACKS

#14 AARON COLVIN

- Has started five games at right CB.
- Had an INT vs. Texas (10/13), his second in as many games.
- Ranks second in the Big 12 with 1.6 passes defended per game.
- Notched six tackles and an INT at Texas Tech (10/6) and had a PBU that led to a 46-yard INT return by S Javon Harris.
- Had career high three PBUs vs. Florida A&M (9/8).
- Started 12 games in 2011, totaling team-high 84 tackles with 4.5 TFLs, six PBUs and two FR.

DEMONTRE HURST #6

- Named to Bednarik Award, Nagurski Trophy watch lists.
- Had four tackles and a fumble recovery vs. Texas (10/13). Recorded a season-high five tackles vs. Kansas State
- (9/22), including two on special teams coverage.
- Had three tackles and two PBUs at UTEP (9/1) and three tackles vs. Florida A&M (9/8).
- 2011 All-Big 12 Second Team
- Has 137 tackles, 9.0 TFL, 26 PBUs and two INTs in his career.

#15 LAMAR HARRIS

Has six tackles in 2012. Has played in 18 career games. .

#26 ZACK SANCHEZ

- Backup at left corner.
- . Three-star recruit out of Central HS in Keller, Texas.

#27 GARY SIMON

Backup at right corner recorded his first-career tackle at Texas Tech (10/6).

SAFETIES

#30 JAVON HARRIS

- Second on the team with 30 tackles with 18 solo tackles.
- Has started five games at SS.
- Returned an INT for a 46-yard TD at Texas Tech (10/6). Had a career-high 12 tackles vs. Kansas State (9/22).
- Started at strong safety vs. Florida A&M (9/8), intercepting his first pass of the season.
- At UTEP (9/1), had eight tackles and 1 TFL

#1 TONY JEFFERSON

- 2012 Sports Illustrated Preseason All-American along with being named to the Bednarik, Nagurski, Thorpe and Walter Camp Award watch lists.
- . Has started five games at FS.
- Leads the team with 37 total tackles (25 solo). Had a team-high seven tackles with 2.0 TFL and an INT vs. Texas (10/13).
- Had a career-high 14 tackles vs. Kansas State (9/22). .
- Started at free safety at UTEP (9/1), totaling a team-•

SOONERSPORTS.COM

high 10 tackles and a PBU.

#9 GABE LYNN

SO

SR

JR

SR

SR

FR

FR

SR

JR

Had 1.5 TFL at UTEP (9/1). Played in 10 games with two starts in 2011, totaling 22 tackles, two TFLs and two PBUs.

16

JR

JR

SR

SO

SO

SR

SR

JR

JR

SR

JR

Played in seven games in 2010 with a FR and PBU vs. Florida State (9/11/10).

#23 KASS EVERETT

- First-year transfer out of Pierce College (Calif.) played in first career game vs. Florida A&M (9/8).
 - First-team Southern California Football Association.

#42 JESSE PAULSEN

Backup at FS had three tackles vs. Texas (10/13) and vs. Florida A&M (9/8).

Backup at nickelback had two tackles vs. Kansas State (9/22).

Scored 13 points on two FGs and seven PATs vs. Texas (10/13).

Kicked a career-high nine PATs vs. Florida A&M (9/8).

Tied the OU record for field goals in a season with 21

and tied the school record for points by a freshman

Ranked fifth in the nation with an 87.5 conversion

percentage (21-24) among kickers with 20 or more field

Kicked a season-long 71-yard punt at Texas Tech (10/6).

Had punts of 54, 52 and 50 yards at UTEP (9/1), giving

Ranks No. 3 among active punters in the NCAA with

9,498 total punt yards and No. 10 with a 43.8 average.

Career average currently ranks No. 1 in OU history just

Kickoff specialist has 10 touchbacks in three games.

RETURN MEN

Had three kickoff returns for 87 yards, including a 39-

Had two kickoff returns for 69 yards vs. Kansas State

Ranks fourth in the Big 12 and 10th in the country

Had a career-long 42-yard kickoff return, finishing with

Ranked second on the team in 2011 with 11 kick returns

yard long vs. Florida A&M (9/8).

for 223 yards and a 20.3 average.

(9/22), including a 36-yard long.

96 yards on three returns vs. Texas (10/13).

averaging 16.3 yards per punt return return.

Had a 44-yard punt return vs. Texas (10/12).

three returns for 30 yards at UTEP (9/1).

seasons returning at Penn State.

Had 102 total punt return yards vs. Florida A&M

(9/8), including a career-long 62-yard return and a

Went 26 yards on first career punt return at OU, totaling

Totaled 49 returns and 338 yards (8.1-yard avg.) in three

Returned eight punts for 38 yards (4.8-yard avg.) in

him 61 punts of 50 yards or longer in his career.

ahead of Jeff Ferguson (1998-01) at 42.5 ypp.

SPECIALISTS

Had two tackles in three games in 2011.

#2 JULIAN WILSON Started at Texas Tech (10/6), totaling six tackles and 1 TFL.

#18 MICHAEL HUNNICUTT

(118) last year.

#36 TRESS WAY

#43 PATRICK O'HARA

#22 ROY FINCH

#24 BRENNAN CLAY

#19 JUSTIN BROWN

43-vard effort.

#4 KENNY STILLS

2011.

goal conversions in 2011.

							Γ.	_					0.0 50	
1	Jefferson, Tony	5-11	212	DB	JR	Chula Vista, Calif. (Eastlake HS)		17	Hosek, Eric	5-10	150	K	RS FR	Sherman, Texas (Sherman HS)
2	Wilson, Julian	6-2	191	DB	S0	Moore, Okla. (Southmoore HS)		18	Ripkowski, Aaron	6-1	260	FB	SO	Dayton, Texas (Dayton HS)
3	Shepard, Sterling	5-10	188	WR	FR	Oklahoma City, Okla. (Heritage Hall HS)		19	Driskill, David	6-1	239	DE	S0	Oklahoma City, Okla. (Casady HS)
4	Stills, Kenny	6-1	190	WR	JR	Encinitas, Calif. (La Costa Canyon HS)		50 -1	Woods, Austin	6-4	293	0L	JR	Rockwall, Texas (Rockwall-Heath HS)
5	lbiloye, Joseph Hurst, Demontre	6-3 5-10	218 183	LB DB	SR SR	Garland, Texas (South Garland HS) Lancaster, Texas (Lancaster HS)		51 52	Thompson, Kaleb Hughes, John-Philip	5-11	200 250	LB OL	FR RS FR	Moore, Okla. (Southmoore HS) Tulsa, Okla. (Edison HS)
6	Nelson, Corey	6-1	219	LB	JR	Dallas, Texas (Skyline HS)		52 53	Walker, Casey	6-4 6-2	309	DT	SR	Garland, Texas (Garland HS)
8	Powell, Joe	6-0	173	DB	JR	Dallas, Texas (Skyline HS)		53 54	Kasitati, Nila	0-2 6-4	309	0L	RS FR	Euless, Texas (Trinity HS)
8	Whaley, Dominique	5-11	204	RB	SR	Lawton, Okla. (Langston)		i6	Darlington, Ty	6-3	266	0L 0L	FR	Apopka, Fla. (Apopka HS)
9	Knight, Trevor	6-1	197	QB	FR	San Antonio, Texas (Reagan HS)		58	Pounds, Paul	6-2	200	DE	FR	El Paso, Texas (Coronado HS)
9	Lynn, Gabe	6-0	197	DB	JR	Tulsa, Okla. (Jenks HS)		;9	Hughes, Nathan	6-6	248	OL	RS FR	Spring, Texas (Klein Oak HS)
10	Bell, Blake	6-6	254	QB	SO	Wichita, Kan. (Bishop Carroll HS)		52	Colling, Kyle	6-5	275	OL	SO	Arcade, N.Y. (Pioneer HS)
10	Favors, Rashod	6-1	250	DE	SO	Fort Worth, Texas (Dunbar HS)		54	Ikard, Gabe	6-3	288	0L	JR	Oklahoma City, Okla. (Bishop McGuinness HS)
11	Thompson, Kendal	6-1	184	QB	RS FR	Oklahoma City, Okla. (Southmoore HS)		57	Hollis, Robert	6-4	333	OL	RS FR	Tulsa, Okla. (Edison HS)
11	Washington, R.J.	6-3	256	DE	SR	Fort Worth, Texas (Keller Fossil Ridge HS)			Irwin, Bronson	6-5	307	0L	JR	Mustang, Okla. (Mustang HS)
12	Jones, Landry	6-4	218	QB	SR	Artesia, N.M. (Artesia HS)		59	Johnson, Lane	6-7	303	0L	SR	Groveton, Texas (Kilgore College)
13	Anderson, Tyler	6-2	210	LB	FR	Magnolia, Texas (Magnolia West HS)		1	Thompson, Tyrus	6-5	303	0L	SO	Pflugerville, Texas (Pflugerville HS)
13	Neal, Durron	5-11	201	WR	FR	St. Louis, Mo. (De Smet Jesuit HS)		2	Farniok, Derek	6-9	319	0L	RS FR	Sioux Falls, S.D. (Washington HS)
14	Colvin, Aaron	6-0	181	DB	JR	Owasso, Okla. (Owasso HS)	7	3	Hartsook, Dylan	6-4	275	0L	FR	Midwest City, Okla. (Choctaw HS)
14	Saunders, Jalen	5-9	160	WR	JR	Elk Grove, Calif. (Fresno State)	7	4	Shead, Adam	6-4	307	0L	SO	Cedar Hill, Texas (Cedar Hill HS)
15	Allen, Drew	6-5	226	QB	JR	San Antonio, Texas (Alamo Heights HS)	7	5	Evans, Tyler	6-5	315	0L	SR	Strafford, Mo. (Strafford HS)
15	Harris, Lamar	6-1	186	DB	SR	Gilmer, Texas (Gilmer HS)	7	6	Reed, Jake	6-4	300	0L	JR	Ardmore, Okla. (Ardmore HS)
16	Reynolds, Jaz	6-2	198	WR	JR	Houston, Texas (Eisenhower HS)	7	7	Anderson, Marquis	6-3	265	DT	RS FR	Cibolo, Texas (Byron M. Steele HS)
17	Metoyer, Trey	6-1	190	WR	FR	Whitehouse, Texas (Hargrave Academy)	7	8	Marrs, Kyle	6-5	320	0L	FR	San Antonio, Texas (Brandeis HS)
18	Hunnicutt, Michael	6-0	173	К	SO	Richardson, Texas (Pearce HS)	7	'9	Williams, Daryl	6-6	299	0L	SO	Lake Dallas, Texas (Lake Dallas HS)
19	Brown, Justin	6-3	209	WR	SR	Wilmington, Del. (Penn State)	8	80	Phillips, Jordan	6-6	318	DT	RS FR	Towanda, Kan. (Circle HS)
20	Shannon, Frank	6-1	230	LB	RS FR	Dallas, Texas (Skyline HS)	8	80	Woods, Derrick	6-1	185	WR	FR	Inglewood, Calif. (Inglewood HS)
21	Brown, Austin	6-5	204	WR	RS FR	Buffalo, S.D. (Sioux Falls)	8	31	Bester, Lacoltan	6-3	205	WR	JR	Scooba, Miss. (East Mississippi CC)
21	Wort, Tom	6-0	237	LB	JR	New Braunfels, Texas (New Braunfels HS)	8	81	Grant, Sam	6-7	234	TE	FR	North Royalton, Ohio (St. Edward HS)
22	Finch, Roy	5-7	175	RB	JR	Niceville, Fla. (Niceville HS)	8	32	Green, Brannon	6-2	250	TE	JR	Altamont, Kan. (Fort Scott CC)
22	Johnson, Cortez	6-2	191	DB	SO	New Orleans, La. (Arizona)	8	34	Caudill, Don	6-1	194	WR	JR	Muldrow, Okla. (Muldrow HS)
23	Everett, Kass	5-10	180	DB	JR	Philadelphia, Pa. (Pierce College)	8	84	Onuoha, Mike	6-5	235	DE	FR	Edmond, Okla. (Santa Fe HS)
23	Williams, Danzel	5-8	189	RB	RS FR	Arlington, Texas (James Martin HS)		35	Grissom, Geneo	6-4	247	TE	SO	Hutchinson, Kan. (Hutchinson HS)
24	Clay, Brennan	5-11	201	RB	JR	San Diego, Calif. (Scripps Ranch HS)		36	Kitchens, Brandon	5-11	161	WR	FR	Jenks, Okla. (Jenks HS)
24	Franks, Trey	5-10	184	DB	JR	Orange, Texas (West Organe-Stark HS)		37	Bradley, Derrick	5-8	173	WR	SR	Houston, Texas (Alief Elsik HS)
25	Franklin, Aaron	6-1	212	LB	S0	Marshall, Texas (Marshall HS)		38	McNamara, Taylor	6-5	238	TE	FR	San Diego, Calif. (Westview HS)
25	Smith, David	5-10	193	RB	FR	Midlothian, III. (Bremen HS)		39	Buck, Chase	6-3	231	TE	JR	Edmond, Okla. (Derr Creek HS)
26	Sanchez, Zack	5-11	170	DB	FR	Keller, Texas (Central HS)		39	Knight, Connor	6-4	212	TE	FR	San Antonio, Texas (Reagan HS)
26	Williams, Damien	6-0	208	RB	JR	San Diego, Calif. (Arizona Western)		90	King, David	6-5	286	DE	SR	Houston, Texas (Strake Jesuit Prep)
27	Carter, Seth	5-9	177	WR	S0	Wichita Falls, Texas (Rider HS))1 \\\\	Tapper, Charles McGee, Stacy	6-4	265	DE	FR	Baltimore, Md. (City College HS)
27	Simon, Gary	6-1 6-1	180	DB	FR FR	St. Petersburg, Fla. (Gibbs HS))2)3	Wade, Jordan	6-4 6-4	299 290	DT DT	SR FR	Muskogee, Okla. (Muskogee HS) Round Rock, Texas (Stony Point HS)
28	Ross, Alex Bothun, Grant	5-11	204 183	RB WR	FR	Jenks, Okla. (Jenks HS) Rowlett, Texas (Rowlett HS)		, 94	Peterson, Torrea	0-4 6-3	290	DT	S0	San Antonio, Texas (East Central HS)
29	Hayes, Quentin	6-0	181	DB	50	Lancaster, Texas (Lancaster HS)		,4)5	Williams, Damon	6-3	305	DT	50 S0	Irving, Texas (Nimitz HS)
30	Harris, Javon	5-11	206	DB	SR	Lawton, Okla. (MacArthur HS)		, s)6	Tate, Mitch	6-4	238	DE	RS FR	Bartlesville, Okla. (Bartlesville HS)
31	Franklin, Daniel	6-2	200	LB	SR	Mount Airy, Ga. (Habersham Central HS))7	McFarland, Jamarkus	6-2	288	DT	SR	Lufkin, Texas (Lufkin HS)
32	Musil, Marshall	6-2	241	FB	JR	La Crosse, Kan. (La Crosse HS))8	Ndulue, Chuka	6-3	256	DE	SO	Dallas, Texas (Dallas Jesuit Prep)
33	Millard, Trey	6-2	256	FB	JR	Columbia, Mo. (Rock Bridge HS))9	Nelson, Chaz	6-2	239	DE	JR	Columbus, Ohio (Garden City CC)
34	Brooks, Daniel	5-8	163	RB	FR	Port Lavaca, Texas (Calhoun HS)		-		• -	207		211	
36	Ossom, Joel	5-9	235	FB	SR	Denton, Texas (Ryan HS)	l r							
36	Way, Tress	6-1	215	Р	SR	Tulsa, Okla. (Union HS)		0	KLAHOMA COA	снім	IG ST	ΔFF		
37	Booker, Chris	5-7	165	WR	RS-FR	Hempstead, Texas (Waller HS)								
37	Seibert, Dylan	6-3	215	Р	RS FR	Tulsa, Okla. (Booker T. Washington HS)								Head Coach
38	Steed, Jack	6-5	200	К	FR	Katy, Texas (Cinco Ranch HS)								e Head Coach/Defensive Coord./DB
38	Young, Brandon	5-10	173	DB	SO	Frisco, Texas (Frisco HS)								ead Coach/Special Teams Coord./DE
39	Hodgson, Nick	6-2	189	К	SO	N. Richland Hills, Texas (N. Richland Hills HS)								Co-Offensive Coordinator/WR
40	Lindley, P.L.	6-2	240	LB	RS FR	Round Rock, Texas (Stony Point HS)								Co-Offensive Coordinator/QB
41	Striker, Eric	6-0	198	LB	FR	Seffner, Fla. (Armwood HS)								Recruiting Coordinator/RB
42	Paulsen, Jesse	6-0	193	DB	SR	Albuquerque, N.M. (New Mexico)								Assistant Defensive Coordinator/LB
43	O'Hara, Patrick	6-0	192	К	SR	Topeka, Kan. (Washburn)								Defensive Line
44	Bird, Jaydan	6-2	236	LB	SR	Wichita, Kan. (Conway Springs HS)								Centers/Offensive Guards
45	Gastelum, Caleb	6-1	196	LB	SO	Claremore, Okla. (Home School)		Br	uce Kittle					Tackles/Tight Ends
1 10	Develatio Frie	< 0	107	DD	ГD	Sugarland Toyac (Ft Band Christian Acad)	l l							

Numerical Roster

6-0 197 DB FR Sugarland, Texas (Ft. Bend Christian Acad.)

46 Doughtie, Eric

							Г								
15	Allen, Drew	6-5	226	QB	JR	San Antonio, Texas (Alamo Heights HS)		33	Millard, Trey	6-2	256	FB	JR	Columbia, Mo.	(Rock Bridge HS)
77	Anderson, Marquis	6-3	265	DT	RS FR	Cibolo, Texas (Byron M. Steele HS)		32	Musil, Marshall	6-2	241	FB	JR	La Crosse, Kan.	(La Crosse HS)
13	Anderson, Tyler	6-2	210	LB	FR	Magnolia, Texas (Magnolia West HS)		98	Ndulue, Chuka	6-3	256	DE	SO	Dallas, Texas (D	allas Jesuit Prep)
10	Bell, Blake	6-6	254	QB	SO	Wichita, Kan. (Bishop Carroll HS)		13	Neal, Durron	5-11	201	WR	FR	St. Louis, Mo. (I	De Smet Jesuit HS)
81	Bester, Lacoltan	6-3	205	WR	JR	Scooba, Miss. (East Mississippi CC)		99	Nelson, Chaz	6-2	239	DE	JR	Columbus, Ohio	o (Garden City CC)
44	Bird, Jaydan	6-2	236	LB	SR	Wichita, Kan. (Conway Springs HS)		7	Nelson, Corey	6-1	219	LB	JR	Dallas, Texas (S	kyline HS)
37	Booker, Chris	5-7	165	WR	FR	Hempstead, Texas (Waller HS)		43	O'Hara, Patrick	6-0	192	К	SR	Topeka, Kan. (V	Vashburn)
29	Bothun, Grant	5-11	183	WR	FR	Rowlett, Texas (Rowlett HS)		84	Onuoha, Mike	6-5	235	DE	FR	Edmond, Okla.	(Santa Fe HS)
87	Bradley, Derrick	5-8	173	WR	SR	Houston, Texas (Alief Elsik HS)		36	Ossom, Joel	5-9	235	FB	SR	Denton, Texas (Ryan HS)
34	Brooks, Daniel	5-8	163	RB	FR	Port Lavaca, Texas (Calhoun HS)		42	Paulsen, Jesse	6-0	193	DB	SR	Albuquerque, N	I.M. (New Mexico)
21	Brown, Austin	6-5	204		RS FR	Buffalo, Wyo. (Sioux Falls)		94	Peterson, Torrea	6-3	277	DT	SO	San Antonio, Te	xas (East Central HS)
19	Brown, Justin	6-3	209	WR	SR	Wilmington, Del. (Penn State)		80	Phillips, Jordan	6-6	318	DT	RS FR	Towanda, Kan.	(Circle HS)
89	Buck, Chase	6-3	231	TE	JR	Edmond, Okla. (Derr Creek HS)		8	Powell, Joe	6-0	173	DB	JR	Dallas, Texas (S	kyline HS)
27	Carter, Seth	5-9	177	WR	SO	Wichita Falls, Texas (Rider HS)		58	Pounds, Paul	6-2	220	DE	FR	El Paso, Texas (O	Coronado HS)
84	Caudill, Don	6-1	194	WR	JR	Muldrow, Okla. (Muldrow HS)		76	Reed, Jake	6-4	300	0L	JR	Ardmore, Okla	(Ardmore HS)
24	Clay, Brennan	5-11	201	RB	JR	San Diego, Calif. (Scripps Ranch HS)		16	Reynolds, Jaz	6-2	198	WR	JR		(Eisenhower HS)
62	Colling, Kyle	6-4	275	0L	SO	Arcade, N.Y. (Pioneer HS)		48	Ripkowski, Aaron	6-1	260	FB	S0	Dayton, Texas (•
14	Colvin, Aaron	6-0	181	DB	JR	Owasso, Okla. (Owasso HS)		28	Ross, Alex	6-1	204	RB	FR	Jenks, Okla. (Je	
56	Darlington, Ty	6-3	266	0L	FR	Apopka, Fla. (Apopka HS)		26	Sanchez, Zack	5-11	170	DB	FR	Keller, Texas (Ce	
46	Doughtie, Eric	6-0	197	DB	FR	Sugarland, Texas (Ft. Bend Christian Acad.)		14	Saunders, Jalen	5-9	160	WR	JR	Elk Grove, Calif.	
49	Driskill, David	6-1	239	DE	SO	Oklahoma City, Okla. (Casady HS)		37	Seibert, Dylan	6-3	215	Р	RS FR		oker T. Washington HS)
75	Evans, Tyler	6-5	315	0L	SR	Strafford, Mo. (Strafford HS)		20	Shannon, Frank	6-1	230	LB	RS FR	Dallas, Texas (S	
23	Everett, Kass	5-10	180	DB	JR	Philadelphia, Pa. (Pierce College)		74	Shead, Adam	6-4	307	0L	SO		s (Cedar Hill HS)
72	Farniok, Derek	6-9	319	0L	RS FR	Sioux Falls, S.D. (Washington HS)		3	Shepard, Sterling	5-10	188	WR	FR		Okla. (Heritage Hall HS)
10	Favors, Rashod	6-1	250	DE	S0	Fort Worth, Texas (Dunbar HS)		27	Simon, Gary	6-1	180	DB	FR	St. Petersburg,	
22	Finch, Roy	5-7	175	RB	JR	Niceville, Fla. (Niceville HS)		25	Smith, David	5-10	193	RB	FR	Midlothian, III.	
25	Franklin, Aaron	6-1	212	LB	S0	Marshall, Texas (Marshall HS)		38	Steed, Jack	6-5	200	K	FR	Katy, Texas (Cin	
31	Franklin, Daniel	6-2	224	LB	SR	Mount Airy, Ga. (Habersham Central HS)		4	Stills, Kenny	6-1	190	WR	JR		(La Costa Canyon HS)
24	Franks, Trey	5-10	184	DB	JR	Orange, Texas (West Organe-Stark HS)		41	Striker, Eric	6-0	198	LB	FR	Seffner, Fla. (Ar	
45	Gastelum, Caleb	6-1	196	LB	S0	Claremore, Okla. (Home School)		91 07	Tapper, Charles	6-4	265	DE	FR		(City College HS)
81	Grant, Sam	6-7	234	TE	FR	North Royalton, Ohio (St. Edward HS)		96	Tate, Mitch	6-4	238	DE	RS FR		la. (Bartlesville HS)
82	Green, Brannon	6-2	250	TE	JR	Altamont, Kan. (Fort Scott CC)		51	Thompson, Kaleb	5-11	200	LB	FR	Moore, Okla. (S	
85	Grissom, Geneo	6-4	247	TE DB	SO SD	Hutchinson, Kan. (Hutchinson HS)		11	Thompson, Kendal	6-1	184	QB	RS FR		Okla. (Southmoore HS)
30 15	Harris, Javon Harris, Lamar	5-11 6-1	206 186	DB	SR SR	Lawton, Okla. (MacArthur HS) Gilmer, Texas (Gilmer HS)		71	Thompson, Tyrus	6-5	303	0L DT	S0	-	kas (Pflugerville HS)
73	Hartsook, Dylan	6-4	275	0L	FR	Midwest City, Okla. (Choctaw HS)		93 53	Wade, Jordan Walker, Casey	6-4	290	DT	FR	Garland, Texas	xas (Stony Point HS)
29	Hayes, Quentin	6-0	181	DB	SO	Lancaster, Texas (Lancaster HS)		55 11	Warker, Casey Washington, R.J.	6-2 6-3	309 256	DT DE	SR SR	,	as (Keller Fossil Ridge HS)
39	Hodgson, Nick	6-2	189	K	SO	N. Richland Hills, Texas (N. Richland Hills HS)		36	Washington, K.J. Way, Tress	6-1	230	P	SR	Tulsa, Okla. (Un	-
67	Hollis, Robert	6-4	333	0L	RS FR	Tulsa, Okla. (Edison HS)		30 8	Whaley, Dominique			RB	SR	Lawton, Okla. (01	
47	Hosek, Eric	5-10	150		RS FR	Sherman, Texas (Sherman HS)		26	Williams, Damien	6-0	204	RB	JR		f. (Arizona Western)
52	Hughes, John-Philip	6-4	250		RS FR	Tulsa, Okla. (Edison HS)		20 95	Williams, Damon	6-3	305	DT	SO	Irving, Texas (N	
59	Hughes, Nathan	6-6	248		RS FR	Spring, Texas (Klein Oak HS)		23	Williams, Danzel	5-8	189	RB	RS FR	-	s (James Martin HS)
18	Hunnicutt, Michael	6-0	173	K	SO	Richardson, Texas (Pearce HS)		23 79	Williams, Daryl	6-6	299	OL	SO	-	as (Lake Dallas HS)
6	Hurst, Demontre	5-10	183		SR	Lancaster, Texas (Lancaster HS)		2	Wilson, Julian	6-2	191	DB	50 S0	Moore, Okla. (S	
5	Ibiloye, Joseph	6-3	218		SR	Garland, Texas (South Garland HS)		2 50	Woods, Austin	6-4	293	OL	JR		(Rockwall-Heath HS)
64	Ikard, Gabe	6-3	288		JR	Oklahoma City, Okla. (Bishop McGuinness HS)		80	Woods, Derrick	6-1	185	WR	FR		if. (Inglewood HS)
68	Irwin, Bronson	6-5	307	0L	JR	Mustang, Okla. (Mustang HS)		21	Wort, Tom	6-0	237	LB	JR	-	Texas (New Braunfels HS)
1	Jefferson, Tony	5-11	212		JR	Chula Vista, Calif. (Eastlake HS)		38	Young, Brandon	5-10	173	DB	SO	Frisco, Texas (Fr	
22	Johnson, Cortez	6-2	191		SO	New Orleans, La. (Arizona)		20	.cang, brandon	5 10	., ,	55	55		
69	Johnson, Lane	6-7	303	OL	SR	Groveton, Texas (Kilgore College)									
12	Jones, Landry	6-4	218		SR	Artesia, N.M. (Artesia HS)									
54	Kasitati, Nila	6-4	309	0L	RS FR	Euless, Texas (Trinity HS)		PR	RONUNCIATION	GUI	DE				
90	King, David	6-5	286		SR	Houston, Texas (Strake Jesuit Prep)			Doughtie		Da	aw-tee		rey Metoyer	muh-TWY-er
86	Kitchens, Brandon	5-11	161	WR	FR	Jenks, Okla. (Jenks HS)			s Everett			Kaas		rey Milliard	MILL-erd
89	Knight, Connor	6-4	212		FR	San Antonio, Texas (Reagan HS)		Derek Farniok FAR-nee-ock		<u> </u>	Aarshal Musil	MUE-sill			
9	Knight, Trevor	6-1	197		FR	San Antonio, Texas (Reagan HS)		Caleb Gastelum Gas-tee-limb		_ 7	Jurron Neal	der-RON			
40	Lindley, P.L.	6-2	240		RS FR	Round Rock, Texas (Stony Point HS)		Geneo Grissom Gee-no Chuke Ndulue		CHOO-kuh en-DOO-lay					
9	Lynn, Gabe	6-0	199		JR	Tulsa, Okla. (Jenks HS)			on Harris			JH-von	<u> </u>	Aike Onuoha	oh-NO-hah
78	Marrs, Kyle	6-5	320	OL	FR	San Antonio, Texas (Brandeis HS)		—	Hosek			0-sed	<u> </u>	oel Ossom orrea Peterson	awesome Torrie-ah
97	McFarland, Jamarkus		288	DT	SR	Lufkin, Texas (Lufkin HS)			nontre Hurst		UH-mo			lylan Seibert	Sigh-bert
92	McGee, Stacy	6-4	299	DT	SR	Muskogee, Okla. (Muskogee HS)			eph Ibiloy	eee	-buh-l			Idam Shead	Shed
88	McNamara, Taylor	6-5	238	TE	FR	San Diego, Calif. (Westview HS)		I —	e Ikard Kasitati NEE	lub kel		E-curd		aam shcuu	Sheu
17	Metoyer, Trey	6-1	190	WR	FR	Whitehouse, Texas (Hargrave Academy)			NEE NEE	-luh kal	1-2011-0		_		
1							- 1								

Alphabetical Roster



Career Bests

#10 QB BLAKE BELL

Completions	4, Florida A&M (9/8/12)
Attempts	5, Florida A&M (9/8/12)
Long pass	28, Florida A&M (9/8/12)
Yards	61, Florida A&M (9/8/12)
Rushes	12, vs. Texas A&M (11/5/11)
Rushing yards	
Rushing touchdowns	4, 2x, MR: vs. Texas (10/13/12)
Long rush	, at Oklahoma State (12/3/11)

<u>#44 LB JAYDAN BIRD</u>

Tackles	6, vs. Texas (10/8/11)
TFL	
Sacks	1, vs. Texas (10/8/11)
Fumbles forced	1, vs. Florida State (9/11/10)

<u>#19 WR JUSTIN BROWN</u>

Receptions	6, 3x, MR: Kansas State (9/22/12)
Receiving yards	. 106, Michigan State (11/27/10)
Long reception	
Receiving touchdowns	1, 5x, MR: vs. Texas (10/13/12)
Punt returns	5, 2x, MR: vs. Texas (10/13/12)
Punt return yards	102, Florida A&M (9/8/12)
Long punt return	

#24 RB BRENNAN CLAY

Rushes	
Rushing yards	64, vs. Tulsa (9/3/11)
Rushing touchdowns	
Long rush	24, vs. Texas (10/13/12)
Receptions	4, 2x, MR: at Baylor (11/19/11)
Receiving yards	41, vs. Tulsa (9/3/11)
Long reception	

#14 DB AARON COLVIN

Tackles	13, vs. Texas Tech (10/22/11)
TFL	2, vs. Texas A&M (11/5/11)
Fumbles forced	1, vs. Florida State (9/11/10)
Fumbles recovered	1, 2x, MR: Iowa St. (11/26/11)
PBU	

#10 DE RASHOD FAVORS

Tackles	4, at UTEP (9/1/12)
TFL	
Sacks	

#22 RB ROY FINCH

Rushes	26, vs. Texas A&M (11/5/11)
Rushing yards	99, vs. Texas A&M (11/5/11)
Long Rush	55, vs. Texas Tech (10/22/11)
Rush touchdowns	1, 6x, MR: Florida A&M (9/8/12)
Receptions	7, at Kansas State (10/29/11)
Receiving yards	. 69, at Kansas State (10/29/11)
Long reception	47, Ball State (10/1/11)

#25 LB AARON FRANKLIN

Tackles	6, Florida A&M (9/8/12)
TFL	1, Florida A&M (9/8/12)
Sacks	1, Florida A&M (9/8/12)

#82 TE BRANNON GREEN

Receptions	1, 3x, MR: Kansas State (9/8/12)
Receiving yards	. 18, 2x, MR: Florida A&M (9/8/12)
Long reception	. 18, 2x, MR: Florida A&M (9/8/12)
Receiving touchdowns .	1, at UTEP (9/1/12)

#30 DB JAVON HARRIS

Tackles	12, Kansas State (9/22/12)
TFL	1, at UTEP (9/1/12)
Interceptions	2, at Florida State (9/17/11)
INT return TD	1, at Texas Tech (10/6/12)
PBU 1,	2x, MR: Kansas State (9/22/12)

#18 K MICHAEL HUNNICUTT

 Field goals
 4, 2x, MR: Iowa State (11/26/11)

 Long field goal
 53, at Kansas State (10/29/11)

 Extra points made
 9, Florida A&M (9/8/12)

#6 DB DEMONTRE HURST

Tackles	.8, at Oklahoma State (11/27/10)
Tackles for loss	2, at Cincinnati (10/25/10)
Sacks	1, vs. Texas (10/17/09)
Interceptions	1, 2x, MR: vs. Texas (10/8/11)
PBU	3, at Texas A&M (11/6/10)

#5 LB JOSEPH IBILOYE

#1 DB TONY JEFFERSON

Tackles	14, Kansas State (9/22/12)
TFL	3, at Florida State (9/17/11)
Sacks	1, 6x, MR: Iowa State (11/26/11)
Interceptions	
PBU	3, vs. Florida State (9/11/10)

#12 QB LANDRY JONES

Completions	37, at Oklahoma State (11/27/10)
Attempts	62, at Oklahoma State (11/27/10)
Yards	505*, at Kansas State (10/29/11)
Touchdowns	6*, Tulsa (9/19/09)
Interceptions	5*, at Nebraska (11/7/09)
Long pass	86, at Oklahoma State (11/27/10)
Rushes	11, at Texas A&M (11/6/10)
Rushing yards	11, 3x, MR: Missouri (9/24/11)
Long rush	18, Utah State (9/4/10)

#90 DE DAVID KING

Tackles	4, 4x, MR: Kansas State (9/22/12)
TFL	1.5, at Baylor (11/19/11)
Sacks	1, 5x, MR: vs. Texas (10/13/12)
Fumbles forced	
Fumbles recovered	1, vs. Texas (10/8/11)

#9 DB GABE LYNN

Tackles	7, Texas Tech (10/22/11)
TFL	1.5, at UTEP (9/1/12)
PBU	1, Missouri (9/24/11)

#97 DT JAMARKUS MCFARLAND

Tackles	5, 4x, MR: Kansas State (9/22/12)
TFL	2, 3x, MR: Florida A&M (9/8/12)
Sacks	
Interceptions	

#17 WR TREY METOYER

Receptions	4, at UTEP (9/1/12)
Receiving yards	
Long reception	
Receiving touchdowns	1, Florida A&M (9/8/12)

#33 FB TREY MILLARD

Rushes	.5, 2x, MR: at Oklahoma State (12/3/11)
Rushing yards	61, at Kansas State (10/29/11)
Long rush	61, at Kansas State (10/29/11)
Rushing touchdow	rns1, 5x, MR: at Baylor (11/19/11)
Receptions	5, vs. Texas (10/13/12)
Receiving yards	119, vs. Texas (10/13/12)
Long reception	
Rec. touchdowns .	1, 3x, MR: vs. Texas (10/13/12)

#13 WR DURRON NEAL

Receptions	2, Texas Tech (10/6/12)
Receiving yards	38, Texas Tech (10/6/12)
Long reception	25, Texas Tech (10/6/12)

#98 DE CHUKA NDULUE

Tackles	
TFL	. 1, 2x, MR: Texas Tech (10/6/12)
Sacks	1, Florida A&M (9/8/12)

#7 LB COREY NELSON

Tackles	9, 2x, MR: Iowa State (11/26/11)
TFL	3, at Kansas (10/15/11)
Sacks	3, at Kansas (10/15/11)

#8 DB JOE POWELL

Tackles 2, vs. Texas Tech (10/22/11)

#14 WR JALEN SAUNDERS

 Receptions
 8, Louisiana Tech (11/5/11)

 Receiving yards.
 174, at New Mexico State (11/12/11)

 Long reception
 88, at San Diego State (12/3/11)

 Touchdowns
 2, 3x, MR: at New Mexico State (11/12/11)

#3 WR STERLING SHEPARD

Receptions	7, Kansas State (9/22/12)
Receiving yards	108, Kansas State (9/22/12)
Long reception	24, Kansas State (9/22/12)
Receiving touchdowns1, 2	x, MR: Kansas State (9/22/12)

#4 WR KENNY STILLS

Receptions	10, Florida A&M (9/8/12)
Receiving yards	. 135, vs. Texas Tech (10/22/11)
Long reception	68, at UTEP (9/1/12)
Touchdown rec	2, 2x, MR: Texas Tech (10/22/11)

#53 DT CASEY WALKER

Tackles	2, 10x, MR: vs. Texas, (10/13/12)
TFL	2, vs. Texas (10/8/11)
Sacks	1, vs. Texas (10/8/11)

<u>#11 DE R.J. WASHINGTON</u>

Tackles	6, at UTEP (9/1/12)
TFL	2, vs. Iowa (12/30/11)
Sacks	2, vs. Iowa (12/30/11)

#36 P TRESS WAY

Punts	
Punt Yards	
Punt Average	.58.8*, Oklahoma State (11/28/09)
Long Punt	

#8 RB DOMINIQUE WHALEY

Rushes	30, at Kansas (10/15/11)
Rushing yards	165, at Kansas (10/15/11)
Long Rush	64, vs. Texas (10/8/11)
Rushing touchdowns	4, Tulsa (9/3/11)
Receptions	5, Missouri (9/24/11)
Receiving yards	82, Missouri (9/24/11)
Long reception	24, Missouri (9/24/11)

#26 RB DAMIEN WILLIAMS

Rushes	22, vs. Texas (10/13/12)
Rushing yards	167, vs. Texas (10/13/12)
Long Rush	95, vs. Texas (10/13/12)
Rushing touchdowns	4, Florida A&M (9/8/12)
Receptions	6, Texas Tech (10/6/12)
Receiving Yards	82, Texas Tech (10/6/12)

#2 DB JULIAN WILSON

Tackles	6,	Texas	Tech	(10/6/	12)
---------	----	-------	------	--------	-----

#21 LB TOM WORT

Tackles	11, vs. Iowa State (11/26/11)
Tackles for loss	. 2.5, at Florida State (9/17/11)
Sacks	. 2, at Kansas State (10/29/11)
Interceptions	. 1, 2x, MR: vs. Iowa (12/30/11)
* Indicates school record.	



Scoring Plays & Special Teams Tackles

	ahoma	-		<i>c</i> .		705	-
Qtr.	Opp.	Time	Scoring Play	Conversion	Play-Yards	TOP	Score
1	at UTEP	5:06	Kenny Stills 68 yd pass from Landry Jones	Hunnicutt kick	3-67	0:54	7-7
3	at UTEP	10:05	Mike Hunnicutt 38 yd field goal		13-54	4:55	10-7
4	at UTEP	10:32	Brannon Green 18 yd pass from Landry Jones	Hunnicutt kick	7-41	3:01	17-7
4	at UTEP	2:55	Damien Williams 65 yd run	Hunnicutt kick	2-69	0:59	24-7
1	Florida A&M	7:05	Damien Williams 3 yd run	Hunnicutt kick	5-67	1:18	7-0
1	Florida A&M	5:17	Damien Williams 4 yd run	Hunnicutt kick	1-4	0:05	14-0
2	Florida A&M	9:20	Damien Williams 15 yd run	Hunnicutt kick	7-75	1:32	21-3
2	Florida A&M	5:59	Kenny Stills 16 yd pass from Landry Jones	Hunnicutt kick	3-8	1:15	28-10
2	Florida A&M	0:36	Trey Metoyer 18 yd pass from Landry Jones	Hunnicutt kick	11-87	3:43	35-10
3	Florida A&M	12:11	Brennan Clay 3 yd run	Hunnicutt kick	8-67	2:43	42-10
3	Florida A&M	10:34	Damien Williams 89 yd run	Hunnicutt kick	1-89	0:11	49-10
3	Florida A&M	6:49	Brennan Clay 10 yd run	Hunnicutt kick	6-74	2:36	56-10
4	Florida A&M	13:52	Dominique Whaley 4 yd run	Hunnicutt kick failed	8-54	3:10	62-13
4	Florida A&M	5:59	Roy Finch 15 yd run	Hunnicutt kick	8-71	4:40	69-13
1	Kansas State	6:16	Mike Hunnicutt 28 yd field goal		15-80	3:09	3-0
2	Kansas State	0:35	Mike Hunnicutt 34 yd field goal		9-58	1:53	6-10
3	Kansas State	5:00	Blake Bell 3 yd run	Hunnicutt kick	11-88	3:46	10-13
4	Kansas State	4:09	Sterling Shepard 10 yd pass from Landry Jones	Pass failed	10-65	3:14	19-24
1	Texas Tech	10:59	Justin Brown 13 yd pass from Landy Jones	Hunnicutt kick	12-75	4:01	7-0
2	Texas Tech	11:08	Blake Bell 1 yd run	Hunnicutt kick	9-66	3:14	14-10
2	Texas Tech	3:27	Kenny Stills 13 yd pass from Landry Jones	Hunnicutt kick	8-75	3:31	21-13
2	Texas Tech	0:31	Mike Hunnicutt 33 yd field goal		6-25	1:07	24-13
3	Texas Tech	9:13	Blake Bell 1 yd run	Hunnicutt kick	6-54	3:08	31-13
3	Texas Tech	8:40	Javon Harris 46 yd interception return	Hunnicutt kick	-	-	38-13
3	Texas Tech	0:47	Mike Hunnicutt 42 yd field goal	Humileute Nex	10-32	5:59	41-13
1	Texas	8:48	Blake Bell 8 yd run	Hunnicutt kick blocked	14-75	6:12	6-0
1	Texas	4:09	Damien Williams 95 yd run	Hunnicutt kick	2-95	0:20	13-2
2	Texas	12:39	Blake Bell 1 yd run	Hunnicutt kick	11-62	4:42	20-2
2	Texas	9:41	Blake Bell 1 yd run	Hunnicutt kick	4-77	1:48	20-2
2	Texas	6:28	Team safety		-	-	27-2
2		3:28	Blake Bell 1 yd run	Hunnicutt kick	8-47	2:53	36-2
	Texas	5.28 7:42	Mike Hunnicutt 36 yd field goal			4:55	30-2 39-8
3	Texas			llum ni auto ki ak	10-49		
3	Texas	1:25	Trey Millard 25 yd pass from Landry Jones	Hunnicutt kick	6-79	2:31	46-8
4	Texas	14:02	Mike Hunnicutt 32 yd field goal		5-24	1:10	49-8
4	Texas	6:41	Justin Brown 14 yd pass from Landry Jones	Hunnicutt kick	7-56	3:02	56-8
4	Texas	2:15	Brennan Clay 1 yd run	Hunnicutt kick	6-56	2:22	63-15
0pp	onent						
Qtr.	Opp.	Time	Scoring Play	Conversion	Play-Yards	TOP	Score
1	at UTEP	9:00	Nathan Jeffery 24 yd blocked punt return	Warren kick	-	-	7-0
2	Florida A&M	10:52	Chase Varnadore 41 yd field goal	Warren kiek	4-6	1:30	3-14
2	Florida A&M	4:26	Travis Harvey 75 yd pass from Damien Fleming	Varnadore kick	3-78	1:28	10-28
3	Florida A&M	2:10	Chase Varnadore 46 yd field goal	Valiadore Rick	8-51	4:34	13-56
2	Kansas State	12:20	Jarell Childs 1 yd fumble return	Cantele kick	0.21	-	7-3
				Califele KICK	12 00		
2	Kansas State	2:28	Anthony Cantele 23 yd field goal	Cantala List	13-88	6:59	10-3
4	Kansas State	13:16	Collin Klein 5 yd run	Cantele kick	7-38	3:04	17-13
4	Kansas State	7:27	John Hubert 9 yd run Konny Williams 7 yd nyn	Cantele kick	8-77	4:32	24-13
1	Texas Tech	7:11	Kenny Williams 7 yd run	Bustin kick	9-71	3:48	7-7
2	Texas Tech	14:22	Ryan Bustin 35 yd field goal		13-78	4:56	7-10
2	Texas Tech	6:58	Ryan Bustin 43 yd field goal		9-54	4:10	13-14
4	Texas Tech	0:56	SaDale Foster 3 yd run	Bustin kick	10-86	4:29	20-41
1	Texas	8:48	Quandre Diggs PAT return		-	-	6-2
3	Texas	12:43	Carring Byndom 28 yd interception return	Fera kick failed	-	-	36-8
4	Texas	4:43	Mike Davis 44 yd pass from Case McCoy	Jordan kick	4-75	1:57	56-15
4	Texas	0:00	John Harris 19 yd pass from Case McCoy		9-74	2:10	63-21

SPECIAL TEAMS TACKLES

Player	Total	UA/A	UTEP	FAMU	KSU	TT	UT	KU	UND	ISU	BAY	WVU	OKST	TCU
Franklin, Aaron	5	4-1	-	1-1	-	3-0	-							
Bird, Jaydan	5	2-3	0-1	2-1	-	-	0-1							
Millard, Trey	4	1-3	0-2	1-1	-	-	-							
Hurst, Demontre	3	1-2	0-1	-	1-1	-	-							
Harris, Javon	3	1-2	-	1-1	-	-	0-1							
Harris, Lamar	2	2-0	1-0	-	-	-	1-0							
Hunnicutt, Michael	2	2-0	1-0	-	-	-	1-0							
Jefferson, Tony	2	0-2	0-2	-	-	-	-							
Wilson, Julian	2	1-1	0-1	-	-	-	1-0							
Bester, Lacoltan	1	1-0	-	-	-	-	1-0							
O'Hara, Patrick	1	-	-	-	0-1	-	-							
Paulsen, Jesse	1	1-0	-	1-0	-	-	-							
Way, Tress	1	1-0	1-0	-	-	-	-							



BIG YARDAGE GAMES

OKLAHOMA

			100-Yard Receive	ers			
	Date	Opponent	Player	Rec.	Yds.	Avg.	Long
1.	9/1	at UTEP	Kenny Stills	6	121	20.2	68t
2.	9/8	Florida A&M	Kenny Stills	10	120	12.0	23
3.	9/22	Kansas State	Sterling Shepard	7	108	15.4	24
4.	10/13	vs. Texas	Trey Millard	5	119		73
			100-Yard Rushe	rs			
	Date	Opponent	Player	Att.	Yds.	Avg.	Long
1.	9/1	at UTEP	Damien Williams	10	103	10.3	65t
2.	9/8	Florida A&M	Damien Williams	10	156	15.6	89t
3.	10/13	vs. Texas	Damien Williams	22	167	7.6	95t
			300-Yard Passer	rs			
	Date	Opponent	Player	Att.	Comp.	Yds.	Long
1.	10/13	vs. Texas	Landry Jones	37	21	321	73

. <u> </u>	9/8	Florida A&M	Travis Harvey	4	118	29.5	75.
						29.5	75t
			100-Yard Rushe	ers			
Į	Date	Opponent	Player	Att.	Yds.	Avg.	Long
. 9	9/1	at UTEP	Nathan Jeffery	21	177	8.4	71
2. 9	9/22	Kansas State	John Hubert	23	130	5.7	36
			300-Yard Passe	ers			
	Date	Opponent	Player	A++	Comp.	Vde	Long
	ναιε	ομροπειτ	i layei		comp.	Tus.	LUIIG

OPPONENT

GOAL-TO-GO SITUATIONS

	GAN	NE-BY-GAME			SUMMAR	1
Date	Opponent	Offense	Defense	Totals	Offense	Defense
9/1	at UTEP	None	None	Goal-to-Go Situations	18	3
9/8	Florida A&M	TD - Run	None	Scores	17	3
		TD - Run		Total Points	99	18
		TD - Pass TD - Run		Touchdowns	16	3
		TD - Run		Field Goals	1	0
		TD - Run		Fumbles	1	0
9/22	Kansas State	Field Goal	TD - Run	Interceptions	0	0
		Fumble	TD - Run	Missed Field Goals	0	0
		TD - Run		Lost on Downs	0	0
10/6	at Texas Tech	TD - Pass TD - Run	TD - Run	End of Half/Game	0	0
10/6	at lexas lecti	TD - Run	ID - Kuli	Ran Out Clock	0	0
10/13	vs. Texas	TD - Run	None			
		TD - Run				
		TD - Run				
		TD - Run				
		TD - Pass				
		TD - Run				

TURNOVER CHART

OKLAHOMA TAKEAWAYS

Date 9/8 10/6 10/6 10/6 10/13 10/13 10/13	Opponent Florida A&M at Texas Tech at Texas Tech at Texas Tech vs. Texas vs. Texas vs. Texas vs. Texas	Takeaway J. Harris - INT J. McFarland - INT A. Colvin - INT J. Harris - INT A. Colvin - INT T. Jefferson - INT D. Hurst - FUM	Qtr. 1st 2nd 3rd 2nd 2nd 3rd	Yd-Line FAMU49 TTU14 TTU47 TTU46 OU15 OU4 OU36	Result Punt Fumble FG TD Punt Halftime TD	Date 9/8 9/8 9/22 9/22 9/22 10/13	Opi Flor Flor Kan Kan Kan vs. 1

OKL	АНОМА	GIVEAWAYS	

)ate	Opponent	Giveaway	Qtr.	Yd-Line	Result
/8	Florida A&M	Jones - INT	2nd	FAMU35	Punt
/8	Florida A&M	Whaley - Fumble	2nd	0U30	FG
/22	Kansas State	Jones - Fumble	2nd	0U1	TD
/22	Kansas State	Bell - Fumble	2nd	KSU6	FG
/22	Kansas State	Jones - INT	3rd	0U38	TD
0/13	vs. Texas	Jones - INT	3rd	0U28	TD

	SPECIAL TEAMS										
Date	Opponent	Takeaway	Qtr.	Yd-Line	Result	Date	e Opponent	Giveaway	Qtr.	Yd-Line	Result

	TURNOVER SUMMARY									
Date	Opponent	Takeaways	Points Off	Giveaways	Points Off	TO Margin	Points Off Margin			
9/1	at UTEP	0	0	0	0	0	0			
9/8	Florida A&M	1	0	2	3	-1	-3			
9/22	Kansas State	0	0	3	17	-3	-17			
10/6	at Texas Tech	3	10	0	0	+3	+10			
10/13	vs. Texas	3	7	1	7	0	0			
10/20	Kansas									
10/27	Notre Dame									
11/3	at lowa State									
11/10	Baylor									
11/17	at West Virginia									
11/24	Oklahoma State									
12/1	at TCU									
	Totals	7	17	6	27	-1	-10			



BIG PLAY SUMMARY

RUSHES (10+ YARDS)

	OFFENSE Data Distance Distance Distance Distance								
Dat	e	Opponent	Oklahoma Player	Yards					
9/1		at UTEP	Dominique Whaley	18					
9/1		at UTEP	Damien Williams	12					
9/1		at UTEP	Damien Williams	65t					
9/1		at UTEP	Blake Bell	19					
9/8		Florida A&M	Dominique Whaley	13					
9/8		Florida A&M	Damien Williams	15t					
9/8		Florida A&M	Damien Williams	12					
9/8		Florida A&M	Brennan Clay	12					
9/8		Florida A&M	Brennan Clay	18					
9/8		Florida A&M	Damien Williams	89t					
9/8		Florida A&M	Trey Millard	15					
9/8		Florida A&M	Trey Millard	15					
9/8		Florida A&M	Damien Williams	18					
9/8		Florida A&M	Brennan Clay	10t					
9/8		Florida A&M	Dominique Whaley	11					
9/8		Florida A&M	Dominique Whaley	14					
9/8		Florida A&M	Blake Bell	10					
9/8		Florida A&M	Roy Finch	11					
9/8		Florida A&M	Roy Finch	15t					
9/8		Florida A&M	Roy Finch	17					
9/22	2	Kansas State	Dominique Whaley	10					
9/22	2	Kansas State	Roy Finch	11					
9/22	2	Kansas State	Dominique Whaley	10					
9/22	2	Kansas State	Brennan Clay	11					
10/6	б	at Texas Tech	Kenny Stills	13					
10/6	б	at Texas Tech	Dominique Whaley	18					
10/6	б	at Texas Tech	Trey Millard	11					
10/6	6	at Texas Tech	Damien Williams	12					
10/	13	vs. Texas	Trey Millard	10					
10/	13	vs. Texas	Damien Williams	95t					
10/	13	vs. Texas	Trey Millard	15					
10/	13	vs. Texas	Damien Williams	10					
10/	13	vs. Texas	Brennan Clay	12					
10/	13	vs. Texas	Dominique Whaley	11					
10/	13	vs. Texas	Damien Williams	15					
10/	13	vs. Texas	Dominique Whaley	18					
10/	13	vs. Texas	Trey Millard	20					
10/	13	vs. Texas	Dominique Whaley	10					
10/		vs. Texas	Brennan Clay	21					
10/		vs. Texas	Brennan Clay	24					

DEFENSE							
Date	Opponent	Opponent Player	Yards				
9/1	at UTEP	Nathan Jeffery	14				
9/1	at UTEP	Nathan Jeffrey	14				
9/1	at UTEP	Carson Meger	10				
9/1	at UTEP	Nathan Jeffrey	20				
9/1	at UTEP	Nathan Jeffrey	71				
9/1	at UTEP	Nathan Jeffrey	12				
9/8	Florida A&M	James Owens	14				
9/8	Florida A&M	Eddie Rocker	16				
9/8	Florida A&M	Eddie Rocker	10				
9/8	Florida A&M	James Owens	12				
9/22	Kansas State	Collin Klein	13				
9/22	Kansas State	John Hubert	10				
9/22	Kansas State	John Hubert	36				
9/22	Kansas State	Collin Klein	17				
9/22	Kansas State	John Hubert	11				
10/6	at Texas Tech	Eric Stephens	13				
10/6	at Texas Tech	SaDale Foster	14				
10/13	vs. Texas	David Ash	15				
10/13	vs. Texas	Daje Johnson	29				

PASS PLAYS (20+ YARDS)

OFFENSE								
	Date	Opponent	Oklahoma Players	Yards				
1.	9/1	at UTEP	Landry Jones to Kenny Stills	68t				
2.	9/8	Florida A&M	Landry Jones to Kenny Stills	23				
3.	9/8	Florida A&M	Landry Jones to Justin Brown	51				
4.	9/8	Florida A&M	Landry Jones to Kenny Stills	22				
5.	9/8	Florida A&M	Landry Jones to Kenny Stills	22				
6.	9/8	Florida A&M	Blake Bell to Sterling Shepard	28				
7.	9/22	Kansas State	Landry Jones to Sterling Shepard	24				
8.	9/22	Kansas State	Landry Jones to Sterling Shepard	21				
9.	9/22	Kansas State	Landry Jones to Trey Metoyer	27				
10.	10/6	at Texas Tech	Landry Jones to Durron Neal	25				
11.	10/6	at Texas Tech	Landry Jones to Damien Williams	38				
12.	10/13	vs. Texas	Landry Jones to Trey Millard	73				
13.	10/13	vs. Texas	Landry Jones to Justin Brown	28				
14.	10/13	vs. Texas	Landry Jones to Jalen Saunders	32				
15.	10/13	vs. Texas	Landry Jones to Jalen Saunders	22				
16.	10/13	vs. Texas	Landry Jones to Trey Millard	25				

		DEFENSE	
Date	Opponent	Opponent Players	Yards
9/8	Florida A&M	Damien Fleming to Travis Harvey	26
9/8	Florida A&M	Damien Fleming to Travis Harvey	75t
9/22	Kansas State	Collin Klein to Chris Harper	21
9/22	Kansas State	Collin Klein to Travis Tannahill	21
9/22	Kansas State	Collin Klein to Tramaine Thompson	26
10/6	at Texas Tech	Seth Doege to Darrin Moore	35
10/6	at Texas Tech	Seth Doege to SaDale Foster	22
10/6	at Texas Tech	Michael Brewer to Javon Bell	36
10/6	at Texas Tech	Michael Brewer to Darrin Moore	25
10/13	vs. Texas	David Ash to Mike Davis	31
10/13	vs. Texas	Case McCoy to Mike Davis	44t



INDIVIDUAL

Rushed 30 times OU: 30, Dominique Whaley at Kansas (10/15/11) Opp.: 32, Jordan Todman, Connecticut (1/1/11) **Rushed 40 times** OU: 55, Steve Owens at Oklahoma State (11/29/69) Opp.: 40, Ricky Williams, Texas (10/11/97) **Rushed 50 times** OU: 55, Steve Owens at Oklahoma State (11/29/69) **Opp.:** Under research **Rushed for 100 yards** OU: 167, Damien Williams, vs. Texas (10/13/12) Opp.: 130, John Hubert, Kansas State (9/22/12) Rushed for 200 yards OU: 208, DeMarco Murray vs. Utah State (9/4/10) Opp.: 213, Brad Smith, Missouri (10/5/02) **Rushed for 250 yards** OU: 291, De'Mond Parker vs. Texas (10/11/97) **Opp.:** Never Two 100-yard rushers OU: 122, Chris Brown and 114, Mossis Madu vs. Missouri (12/6/08) Opp.: 151, Joseph Randle and 119, Jeremy Smith, Oklahoma State (12/3/11) Three 100-yard rushers OU: 122, Kenyon Rasheed, 110, Ike Lewis and 107, Dewell Brewster vs. Pittsburgh (9/15/90) **Opp.:** Under research Quarterback rushed for 100 yards OU: 117, Jason White at Kansas (10/13/01) Opp.: 103, James Franklin, Missouri (9/24/11) Had a 70-yard run from scrimmage OU: 95, Damien Williams, vs. Texas, (10/13/12) Opp.: 71, Nathan Jeffery at UTEP (9/1/12) **Rushed for three touchdowns** OU: 4, Blake Bell, vs. Texas (10/13/12) Opp.: 3, Ell Roberson, Kansas State (9/29/01) **Rushed for four touchdowns** OU: 4, Blake Bell, vs. Texas (10/13/12) **Opp.:** Under research **Rushed for five touchdowns** OU: 5, DeMarco Murray vs. North Texas (9/1/07) **Opp.: Under research Rushed for six touchdowns** OU: 6, Quentin Griffin vs. Texas (10/7/00) Opp.: Under research Passed for 300 yards OU: 321, Landry Jones, vs. Texas (10/13/12) Opp.: 479, Robert Griffin III, Baylor (11/19/11) Passed for 400 yards OU: 447, Landry Jones at Baylor (11/19/11) Opp.: 479, Robert Griffin III, Baylor (11/19/11) Passed for 500 yards OU: 505, Landry Jones at Kansas State (10/29/11) Opp.: Under research **Attempted 40 passes** OU: 40, Landry Jones, Texas Tech (10/6/12) Opp.: 44, James Vandenberg, Iowa (12/30/11) Attempted 50 passes OU: 50, Landry Jones at Oklahoma State (12/3/11) Opp.: 64, Ryan Tannehill, Texas A&M (11/5/11) Attempted 60 passes OU: 62, Landry Jones at Oklahoma State (11/27/10) Opp.: 64, Ryan Tannehill, Texas A&M (11/5/11)

Threw three touchdown passes OU: 5, Landry Jones at Kansas State (10/29/11) Opp.: 4, Robert Griffin III, Baylor (11/19/11) Threw four touchdown passes OU: 5, Landry Jones at Kansas State (10/29/11) Opp.: 4, Robert Griffin III, Baylor (11/19/11) Threw five touchdown passes OU: 5, Landry Jones at Kansas State (10/29/11) Opp.: 5, Matt Leinart, USC (1/4/05) Threw six touchdown passes OU: 6, Landry Jones vs. Tulsa (9/19/09) **Opp.: Under research** Non-quarterback touchdown pass OU: 17, Mark Bradley to Mark Clayton vs. Oklahoma State (11/1/03) Opp.: 5, Rex Burkhead to Kyler Reed, Nebraska (12/4/10) Caught 10 passes OU: 10, Kenny Stills, Florida A&M (9/8/12) Opp.: 10, Justin Blackmon, Oklahoma State (12/3/11) Had 100 yards receiving OU: 119, Trey Millard, vs. Texas (10/13/12) Opp.: 118, Travis Harvey, Florida A&M (9/8/12) Had 150 yards receiving OU: 171, Ryan Broyles at Kansas State (10/29/11) Opp.: 208, Kendall Wright, Baylor (11/19/2011) Had 200 yards receiving OU: 217, Ryan Broyles at Kansas (10/15/11) Opp.: 208, Kendall Wright, Baylor (11/19/11) Had a 70-yard pass completion OU: 73, Landry Jones to Trey Millard vs. Texas (10/13/12) Opp.: 75, Damien Fleming to Travis Harvey, Florida A&M (9/8/12) Caught two touchdown passes OU: 2, Jaz Reynolds at Kansas State (10/29/11) Opp.: 3, Alex Torres, Texas Tech (10/22/11) Caught three touchdown passes OU: 3, Ryan Broyles vs. Missouri (9/24/11) Opp.: 3, Alex Torres, Texas Tech (10/22/11) Caught four touchdown passes OU: 4, Jermaine Gresham vs. Texas A&M (11/3/07) **Opp.: Under research Two 100-yard receivers** OU: 171, Ryan Broyles and 101, Kenny Stills at Kansas State (10/29/11) Opp.: 176, Ernie Pierce and 145, Brandon Banks, Kansas State (10/25/08) 100-yard rusher and 100-yard receiver OU: 167 (rush) Damien Williams & 119 (rec.) Trey Millard vs. Texas (10/13/12) Opp.: 133 (rush), Henry Josey, 103 (rush), James Franklin and 119 (rec.), T.J. Moe, Missouri (9/24/11) **Returned a punt for a touchdown** OU: 87, Ryan Broyles vs. Oklahoma State (11/28/09) Opp.: 80, Jeremy Bloom, Colorado (12/7/02) Returned a kickoff for a touchdown OU: 91, DeMarco Murray vs. Baylor (11/10/07) Opp.: 100, Fozzy Whittaker, Texas (10/8/11) Returned an interception for a touchdown OU: 46, Javon Harris vs. Texas Tech (10/6/12) Opp.: 28, Carring Byndom vs. Texas (10/13/12) Returned a fumble for a touchdown OU: 56, Jamell Fleming and 19, David King vs. Texas (10/8/11) Opp.: 1, Jarell Childs, Kansas State (9/22/12) Returned a blocked field goal for a touchdown OU: 48, Darryl Bright vs. Texas Tech (11/21/98) **Opp.:** Under research

Returned a blocked punt for a touchdown OU: 0, Will Peoples vs. Texas Tech (11/23/02) Opp.: 24, Nathan Jeffery at UTEP (9/1/12) Had 10 tackles OU: 14, Tony Jefferson & 12, Javon Harris, Kansas State (9/22/12) Opp.: Three players, vs. Texas (10/13/12) Had 15 tackles OU: 17, Quinton Carter vs. Texas Tech (11/13/10) Opp.: 16, Sam Holl, Baylor (11/19/11) Had 20 tackles OU: 22, Rocky Calmus at Colorado (10/30/99) Opp.: Under research **Blocked** a punt OU: Corey Nelson vs. Texas A&M (11/6/10) Opp.: Richard Spencer at UTEP (9/1/12) **Blocked a field goal** OU: Brodney Pool vs. Oregon (9/18/04) Opp.: Horace Miller at UTEP (9/1/12) Blocked an extra point attempt OU: Adrian Taylor vs. Kansas State (10/31/09) Opp.: Chris Whaley vs. Texas (10/13/12) **Recorded** a safety OU: Team vs. Texas (10/13/12) (Tackled runner) Opp.: Team, Texas A&M (11/6/10) (Bad snap thru end zone) **Kicked three field goals** OU: 4, Michael Hunnicutt vs. Iowa State (11/26/11) Opp.: 3, Quinn Sharp, Oklahoma State (12/3/11) Had 50-yard field goal OU: 53, Michael Hunnicutt at Kansas State (10/29/11) Opp.: 54, Anthony Cantele, Kansas State (10/29/11) Had a 70-yard punt OU: 71, Tress Way, Texas Tech (10/6/12) Opp.: 73, Mike Brandtner, Iowa State (10/14/06) **Converted a two-point PAT** OU: Paul Thompson to Juaquin Iglesias vs. Boise State (1/1/07) Opp.: Ryan Tannehill to Malcome Kennedy, Texas A&M (11/5/11) TEAM **Scored 40 points** OU: 63-21, vs. Texas (10/13/12) Opp.: 44-10, Oklahoma State (12/3/11) **Scored 50 points** OU: 63-21, vs. Texas (10/13/12) Opp.: 55-19, USC (1/4/05) **Scored 60 points** OU: 63-21, vs. Texas (10/13/12) Opp.: 69-7, Nebraska (11/1/97) **Scored 70 points** 0U: 79 vs. North Texas (9/1/07) Opp.: 73-21, Nebraska (11/2/96) Posted a shutout OU: 52-0 vs. Iowa State (10/16/10) Opp.: 29-0, at Texas A&M (11/7/98) **Rushed for 200 yards**

OU: 343, vs. Texas (10/13/12) Opp.: 213, Kansas State (9/22/12) **Rushed for 300 yards** OU: 343, vs. Texas (10/13/12)

Opp.: 351, Air Force (9/18/10) **Rushed for 400 yards** OU: 411 vs. Louisville (9/27/97)

Opp.: 409, Nebraska (11/1/97)

Rushed for 500 yards OU: Under research Opp.: Under research Rushed for 600 yards OU: 768 vs. Kansas State (10/15/88) **Opp.: Under research Rushed for 700 yards** OU: 768 vs. Kansas State (10/15/88) Opp.: Under research Rushed for less than 100 yards OU: 88, Kansas State (9/22/12) Opp.: 74, vs. Texas (10/13/12) **Rushed for five touchdowns** OU: 6, vs. Texas (10/13/12) Opp.: 5, Texas A&M (11/15/97) **Rushed for six touchdowns** OU: 6, vs. Texas (10/13/12) Opp.: 8, Nebraska (11/1/97) **Rushed for seven touchdowns** OU: 8, Florida A&M (9/8/12) Opp.: 8, Nebraska (11/1/97) **Rushed for eight touchdowns** OU: 8, Florida A&M (9/8/12) Opp.: 8, Nebraska (11/1/97) Passed for 300 yards OU: 334, vs. Texas, (10/13/12) Opp.: 485, Baylor (11/19/11) Passed for 400 yards OU: 447 at Baylor (11/19/11) Opp.: 485, Baylor (11/19/11) Passed for 500 yards OU: 520 at Kansas State (10/29/11) **Opp.: Under research** Passed for less than 100 yards 0U: 77 at Oklahoma State (11/25/06) Opp.: 48 at UTEP (9/1/12) Passed for five touchdowns OU: 5 at Kansas State (10/29/11) Opp.: 5, USC, (1/4/05) Passed for six touchdowns OU: 6 vs. Miami (9/8/07) **Opp.: Under research** Gained 500 yards total offense OU: 677, vs. Texas (10/13/12) Opp.: 616, Baylor (11/19/11) Gained 600 yards total offense OU: 677, vs. Texas (10/13/12) Opp.: 616, Baylor (11/19/11) Gained 700 yards total offense OU: 829 vs. Kansas State (10/15/88) Opp.: Under research Gained 800 yards total offense OU: 829 vs. Kansas State (10/15/88) **Opp.: Under research** Held under 100 total yards **OU: Under research** Opp.: 44, Idaho State (9/12/09) Held under 200 total yards OU: 183 vs. Iowa State (10/16/10) Opp.: 171, Texas (10/8/05) **Gained 30 first downs** OU: 30, vs. Texas (10/13/12) Opp.: 32, Texas Tech (11/21/09)

9.1.12 • Sun Bowl (51,500) • El Paso, Texas



EL PASO, Texas -- Riding its defense all night and scoring a pair of touchdowns in the fourth quarter, No. 4 Oklahoma survived a scare by slogging out a 24-7 win over Texas-El Paso on Saturday night. Oklahoma labored from the start of its opener, unable to generate much of a running game or get

anything going downfield.

Tied at halftime and up just 10-7 after three quarters, the Sooners finally created a gap from the gritty Miners by stuffing UTEP on a fake punt to set up an 18-yard touchdown pass to Brannon Green midway through the fourth quarter.

They finally sealed it in the closing minutes, when Damien Williams burst through the right side and ran to the left pylon for a 65-yard touchdown run.

Jones threw for 222 yards and a pair of touchdowns on 21 of 36 passing while Williams had 103 yards on 10 carries, giving the Sooners a respectable 204 yards on the ground with his big run late. Nathan Jeffery ran for 177 yards and returned a blocked punt 24 yards for a touchdown for UTEP,

which also blocked a field goal to remain tied with Oklahoma at the half.

Score by Quarters	1	2	3	4		Score	
Oklahoma	7	0	3	14	-	24	Record: (1-0)
UTEP	7	0	0	0	-	7	Record: (0-1)

Scoring Summary

1st 09:00 UTEP - Jeffery, Nathan 24 yd blocked punt return (Warren, Dakota kick)

- 05:06 OU Stills, Kenny 68 yd pass from Jones, Landry (Hunnicutt, Mike kick), 3-67 0:54
- 3rd 10:05 OU Hunnicutt, Mike 38 yd field goal, 13-54 4:55
- 4th 10:32 OU Green, Brannon 18 yd pass from Jones, Landry (Hunnicutt, Mike kick), 7-41 3:01 02:55 OU - Williams, Damien 65 yd run (Hunnicutt, Mike kick), 2-69 0:59

FIRST DOWNS	UTEP 19	OU 12
RUSHES-YARDS (NET)	37-205	36-207
PASSING YDS (NET)	222	48
Passes Att-Comp-Int	36-21-0	26-7-0
TOTAL OFFENSE PLAYS-YARDS	73-427	62-255
Fumble Returns-Yards	0-0	0-0
Punt Returns-Yards	3-30	5-66
Kickoff Returns-Yards	0-0	4-66
Interception Returns-Yards	0-0	0-0
Punts (Number-Avg)	8-40.6	8-45.9
Fumbles-Lost	3-0	2-0
Penalties-Yards	7-55	6-28
Possession Time	31:37	28:23
Third-Down Conversions	5 of 16	3 of 16
Fourth-Down Conversions	1 of 1	0 of 2
Red-Zone Scores-Chances	1-1	0-1
Sacks By: Number-Yards	2-5	3-19

RUSHING: Oklahoma-Williams, Damie 10-103; Whaley,Dom 11-54; Clay,Brennan 6-26; Shannon, Frank 1-19; Stills,Kenny 1-9; Bell,Blake 3-7; Millard,Trey 2-6; Jones,Landry 3-minus 19. UTEP-JEFFERY, Nathan 21-177; WILLIAMS, Xay 5-16; MEGER, Carson 1-10; DOWELL, L. 3-7; GOLDEN, Autrey 1-3; BELL, Josh 1-3; LESLIE, Jordan 1-minus 4; LAMAISON, Nick 3-minus 5.

PASSING: Oklahoma-Jones,Landry 21-36-0-222. UTEP-LAMAISON, Nick 6-23-0-39; MEGER, Carson 1-3-0-9.

RECEIVING: Oklahoma-Stills,Kenny 6-121; Brown, Justin 4-32; Metoyer, Trey 4-21; Whaley,Dom 3-1; Millard,Trey 2-19; Green, Brannon 1-18; Clay,Brennan 1-10. UTEP-PERRY, Kevin 1-13; TOMLINSON, Eric 1-11; TRAIL, Malcolm 1-9; WENRICK, Craig 1-7; LESLIE, Jordan 1-6; HAMILTON, Ian 1-4; JEFFERY, Nathan 1-minus 2.

INTERCEPTIONS: Oklahoma-None. UTEP-None.

FUMBLES: Oklahoma-Brown, Justin 1-0; Metoyer, Trey 1-0; Whaley, Dom 1-0. UTEP-WILLIAMS, Xay 1-0; EDWARDS, M. 1-0.

SACKS (UA-A): Oklahoma-Ndulue, Chuka 0-1; King, David 1-0; Favors, Rashod 1-0. UTEP-LITTLE, DeAndre 1-0; REED, Germard 1-0; ROBERTSON, Roy 1-0.

TACKLES (UA-A): Oklahoma-Jefferson, Tony 8-2; Harris, Javon 5-3; Ndulue, Chuka 6-1; Wort, Tom 4-3; Colvin, Aaron 4-2; Washington, R.J. 3-3; Favors, Rashod 3-1; Nelson, Corey 2-2; King, David 1-3; Hurst, Demontre 2-1; Lynn, Gabe 2-1; Bird, Jaydan 2-1; McFarland, Jama 1-2; Millard, Trey 1-1; Wilson, Julian 1-1; Harris, Lamar 1-0; Way, Tress 1-0; Hunnicutt, Mike 1-0; Everett, Kass 1-0; Ibiloye, Joseph 0-1. UTEP-FELY, Josh 4-8; GRAYSON, D. 4-5; ALEXIUS, Aubrey 4-3; BAGLEY, Marcus 3-4; ROPATI, A.J. 4-2; SHARP, Gage 5-0; THOMAS, Drew 4-1; SPENCER, R. 4-1; REED, Germard 4-1; LITTLE, DeAndre 3-1; PUENTE, Anthony 2-2; WOODARD, Darren 3-0; MORGAN, Derrick 3-0; DAVIDSON, James 2-1; MARK, Terr'l 1-2; WATKINS, Greg 2-0; ROBERTSON, Roy 1-1; MUNOZ, Ruben 0-2; CORDOVA, Justin 0-2; MILLER, Wesley 1-0; HUHN, Shane 1-0; JAMES, Adrian 1-0; JEFFERY, Nathan 1-0; CAMPBELL, Ian 0-1; MILLER, Horace 0-1.

9.8.12 • Gaylord Family - Oklahoma Mem. Stadium (84,852) • Norman, Okla.

FLORIDA A&M	13
#5 OKLAHOMA	69

NORMAN, Okla. -- Running back Damien Williams ran for 156 yards and four touchdowns in a recordsetting Owen Field debut, Kenny Stills added 120 yards receiving and a score, and No. 5 Oklahoma beat Florida A&M 69-13 on Saturday night.

Williams' rushing total was the most for a player in his first game at the Sooners' home field, and he became only the fourth player at the school to eclipse 100 yards rushing in each of his first two games. Williams surpassed the record set just last year by Dominique Whaley in his Owen Field debut,

running for 136 yards in last season's opener against Tulsa.

He had the clinching 65-yard touchdown run in the fourth quarter of last week at UTEP, and one-upped that by dashing 89 yards untouched for a score in the third quarter. That tied for the seventhlongest run in Oklahoma history.

Score by Quarters	1	2	3	4		Score	
Florida A&M	0	10	3	0	-	13	Record: (0-2)
Oklahoma	14	21	21	13	-	69	Record: (2-0)

Scoring Summary

- 1st 07:05 OU Williams, Damien 3 yd run (Hunnicutt, Mike kick), 5-67 1:18 05:17 OU - Williams, Damien 4 yd run (Hunnicutt, Mike kick), 1-4 0:05
- 2nd 10:52 FAMU VARNADORE, Chase 41 yd field goal, 4-6 1:30
 09:20 OU Williams, Damien 15 yd run (Hunnicutt, Mike kick), 7-75 1:32
 05:59 OU Stills, Kenny 16 yd pass from Jones, Landry (Hunnicutt, Mike kick), 3-8 1:15
 04:26 FAMU HARVEY, Travis 75 yd pass from FLEMING, Damien (VARNADORE, Chase kick), 3-78 1:28
 00:36 OU Metoyer, Trey 18 yd pass from Jones, Landry (Hunnicutt, Mike kick), 11-87 3:43
- 3rd
 12:11 OU Clay, Brennan 3 yd run (Hunnicutt, Mike kick), 8-67 2:43

 10:34 OU Williams, Damien 89 yd run (Hunnicutt, Mike kick), 1-89 0:11

 06:49 OU Clay, Brennan 10 yd run (Hunnicutt, Mike kick), 6-74 2:36

 02:10 FAMU VARNADORE, Chase 46 yd field goal, 8-51 4:34
- 4th 13:52 0U Whaley,Dom 4 yd run (Hunnicutt,Mike kick failed), 8-54 3:10 05:59 0U - Finch,Roy 15 yd run (Hunnicutt,Mike kick), 8-71 4:40

	FAMU	00
FIRST DOWNS	9	33
RUSHES-YARDS (NET)	28-61	41-349
PASSING YDS (NET)	174	313
Passes Att-Comp-Int	28-17-1	33-23-1
TOTAL OFFENSE PLAYS-YARDS	56-235	74-662
Fumble Returns-Yards	0-0	0-0
Punt Returns-Yards	14	3-102
Kickoff Returns-Yards	7-132	3-87
Interception Returns-Yards	11	1-1
Punts (Number-Avg)	10-36.0	2-38.5
Fumbles-Lost	0-0	1-1
Penalties-Yards	6-50	8-80
Possession Time	31:23	28:37
Third-Down Conversions	3 of 16	7 of 10
Fourth-Down Conversions	0 of 0	0 of 0
Red-Zone Scores-Chances	0-0	9-9
Sacks By: Number-Yards	3-24	5-22

RUSHING: FLORIDA A&M-OWENS, James 6-35; ROCKER, Eddie 8-34; STANLEY, JORDON 4-7; WILLIAMS, Lee 2-2; TEAM 1-minus 2; BASS, Tyler 2-minus 2; FLEMING, Damien 5-minus 13. OKLAHOMA-Williams, Damie 10-156; Whaley, Dom 10-63; Clay, Brennan 8-62; Finch, Roy 5-50; Millard, Trey 2-30; Bell, Blake 5-minus 2; Jones, Landry 1-minus 10.

PASSING: FLORIDA A&M-FLEMING, Damien 11-21-1-133; BASS, Tyler 6-7-0-41. OKLAHOMA-Jones, Landry 19-28-1-252; Bell, Blake 4-5-0-61.

RECEIVING: FLORIDA A&M-FELIX, Admasen 5-19; HARVEY, Travis 4-118; ETHERIDGE, Micha 2-19; OWENS, James 2-8; WILLIAMS, Anthon 2-4; ROCKER, Eddie 1-7; MORRIS, Michael 1-minus 1. OKLAHOMA-Stills, Kenny 10-120; Shepard, S. 3-48; Metoyer, Trey 3-30; Brown, Justin 2-55; Green, Brannon 1-18; Whaley, Dom 1-13; Musil, Marshall 1-12; Clay, Brennan 1-11; Bester, L. 1-6.

INTERCEPTIONS: FLORIDA A&M-ROBERTS, Devan 1-minus 1. OKLAHOMA-Harris, Javon 1-1.

FUMBLES: FLORIDA A&M-None. OKLAHOMA-Whaley, Dom 1-1.

SACKS (UA-A): FLORIDA A&M-MAYES, Frances 1-0; SCOTT, Padric 1-0; JACKSON, Bobby 1-0. OKLAHOMA-McFarland, Jama 2-0; Ndulue, Chuka 1-0; Franklin, Aaron 1-0; Anderson, M. 1-0.

TACKLES (UA-A): FLORIDA A&M-PILLOW, Jonathan 10-3; DENMARK, Brandon 1-5. OKLAHOMA-Franklin, Aaron 5-1; Wort, Tom 3-2; Harris, Javon 3-1; Hurst, Demontre 3-0; Anderson, M. 3-0; Phillips, J. 3-0; Paulsen, Jesse 3-0; Nelson, Corey 2-1; McFarland, Jama 2-1; Bird, Jaydan 2-1; Shannon, Frank 1-2; Washington, R.J. 0-3; Colvin, Aaron 1-1; Millard, Trey 1-1; Harris, Lamar 1-1; Ndulue, Chuka 1-1; Simon, Gary 1-0; King, David 1-0; Stills, Kenny 1-0; Lynn, Gabe 1-0; Favors, Rashod 0-1; Jefferson, Tony 0-1; Wilson, Julian 0-1; Onuoha, Mike 0-1.



9.22.12 • Gaylord Family - Oklahoma Mem. Stadium (85,276) • Norman, Okla.



NORMAN, Okla. --- John Hubert ran for 130 yards and a touchdown, Jarell Childs scooped up a fumble and returned it for a score and No. 15 Kansas State beat No. 6 Oklahoma 24-19.

Oklahoma held a 3-0 lead with the ball in the second quarter when a one-yard fumble return by Kansas State's Jarell Childs put the Wildcats ahead, 7-3. OU appeared poised to retake the lead, but fumbled on the Kansas State one-yard line, setting up a K-State field goal. In total, three Oklahoma turnovers led to 17 Kansas State points.

Sooner quarterback Blake Bell put Oklahoma back on top 13-10 with five minutes remaining in the third quarter on a three-yard run for a touchdown, but 14-unanswered points by K-State were enough to hold on for the win.

Collin Klein picked up 228 yards of total offense and ran for the go-ahead touchdown early in the fourth quarter in a solid performance.

Landry Jones threw for 298 yards and a late touchdown to get Oklahoma (2-1, 0-1 Big 12) within five but Kansas State (4-0, 1-0) was able to run out the clock to pull out the victory.

Score by Quarters	1	2	3	4		Score	
Kansas State	0	10	0	14	-	24	Record: (4-0, 1-0)
Oklahoma	3	3	7	6	-	19	Record: (2-1, 0-1)

Scoring Summary

- 1st 06:16 OU Hunnicutt, Mike 28 yd field goal, 15-80 5:35
- 2nd 12:20 KSU Childs, Jarell 1 yd fumble recovery (Cantele, A. kick)
 - 02:28 KSU Cantele, A. 23 yd field goal, 13-88 6:59
 - 00:35 OU Hunnicutt, Mike 34 yd field goal, 9-58 1:53
- 3rd
 05:00 OU Bell,Blake 3 yd run (Hunnicutt,Mike kick), 11-88 3:46

 4th
 13:16 KSU Klein, Collin 5 yd run (Cantele, A. kick), 7-38 3:04

 07:27 KSU Hubert, John 9 yd run (Cantele, A. kick), 8-77 4:32
 - 04:09 OU Shepard, S. 10 yd pass from Jones,Landry (Jones,Landry pass failed), 10-65 3:14

	00	KSU
FIRST DOWNS	19	24
RUSHES-YARDS (NET)	44-213	27-88
PASSING YDS (NET)	149	298
Passes Att-Comp-Int	21-13-0	43-28-1
TOTAL OFFENSE PLAYS-YARDS	65-362	70-386
Fumble Returns-Yards	1-1	0-0
Punt Returns-Yards	0-0	0-0
Kickoff Returns-Yards	2-50	3-82
Interception Returns-Yards	1-0	0-0
Punts (Number-Avg)	5-37.0	3-37.7
Fumbles-Lost	0-0	3-2
Penalties-Yards	3-24	4-25
Possession Time	34:47	25:13
Third-Down Conversions	7 of 14	4 of 10
Fourth-Down Conversions	1 of 1	0 of 0
Red-Zone Scores-Chances	3-3	4-5
Sacks By: Number-Yards	1-11	0-0

RUSHING: Kansas State-Hubert, John 23-130; Klein, Collin 17-79; Thompson, T. 1-5; Lockett, Tyler 1-3; TEAM 2-minus 4. OKLAHOMA-Whaley,Dom 9-51; Williams, Damie 10-34; Clay,Brennan 2-15; Finch,Roy 1-11; Millard,Trey 1-minus 1; Bell,Blake 2-minus 2; Jones,Landry 2-minus 20.

PASSING: Kansas State-Klein, Collin 13-21-0-149. OKLAHOMA-Jones, Landry 28-43-1-298.

RECEIVING: Kansas State-Lockett, Tyler 4-37; Thompson, T. 3-49; Tannahill, T. 2-34; Harper, Chris 2-23; Hubert, John 1-5; Wilson, Braden 1-1. OKLAHOMA-Shepard, S. 7-108; Stills, Kenny 6-60; Brown, Justin 6-48; Metoyer, Trey 3-39; Williams, Damie 2-19; Millard, Trey 2-1; Clay, Brennan 1-14; Green, Brannon 1-9.

INTERCEPTIONS: Kansas State-Zimmerman, Ty 1-0. OKLAHOMA-None.

FUMBLES: Kansas State-None. OKLAHOMA-Jones, Landry 2-1; Bell, Blake 1-1.

SACKS (UA-A): Kansas State-Tuggle, Justin 1-0. OKLAHOMA-None.

TACKLES (UA-A): Kansas State-Brown, Arthur 3-5; Chapman, Allen 5-2; Milo, Jarard 4-2; Evans, Randall 4-2; Malone, Nigel 3-3; Childs, Jarell 2-3; Davis, Adam 2-2; Mueller, Ryan 3-0; Zimmerman, Ty 2-1; Lutui, Vai 2-0; Tuggle, Justin 1-1; Walker, Tre 1-1; Williams, M. 1-0; Truman, J. 1-0; Britz, Travis 1-0; Boyd, Javonta 1-0; Burns, Morgan 1-0; Barnett, Dante 0-1; Cantele, A. 0-1; Sua, John 0-1. 0KLAHOMA-Jefferson, Tony 8-6; Harris, Javon 7-5; Colvin, Aaron 5-1; Hurst, Demontre 4-1; McFarland, Jama 3-2; Nelson, Corey 3-1; King, David 2-2; Wort, Tom 1-3; Ndulue, Chuka 1-3; Lynn, Gabe 3-0; Washington, R.J. 1-1; Franklin, Aaron 1-1; Walker, Casey 0-2; Wilson, Julian 0-2; Stills, Kenny 1-0; O'Hara, Patrick 0-1.

10.6.12 • Jones AT&T Stadium (60,800) • Lubbock, Texas

#17 OKLAHOMA	41
TEXAS TECH	20

LUBBOCK, Texas -- Landry Jones passed for two touchdowns, Blake Bell ran for two more and No. 17 Oklahoma beat Texas Tech 41-20, avenging a home loss to the Red Raiders last season.

Both of Jones' touchdown passes went for 13 yards -- one each to Justin Brown and Kenny Stills. Bell, in at quarterback, scored his touchdowns from a yard out.

Javon Harris put the game out of reach midway through the third quarter when he returned an interception 46 yards for a TD to put the Sooners (3-1, 1-1) up 38-13.

The Red Raiders had their worst defensive performance this year, giving up 380 total yards after coming in ranked No. 1 in the nation.

The win was sweet for the Sooners, who lost 41-38 to the Red Raiders last season -- a defeat that broke Oklahoma's 39-game win streak in Norman. It was the first time the Sooners won in Lubbock since 2003.

It also upped the Sooners' record to 19-0 in games following a loss going back to 2004. They lost at home 24-19 to Kansas State (9/22). OU has never lost back-to-back Big 12 games under head coach Bob Stoops.

Score by Quarters	1	2	3	4		Score	
Oklahoma Texas Tech	'	17 6	17 0	0 7	-	41 20	Record: (3-1, 1-1) Record: (4-1, 1-1)

Scoring Summary

- 1st 10:59 OU Brown, Justin 13 yd pass from Jones,Landry (Hunnicutt,Mike kick), 12-75 4:01 07:11 TTU - Williams, Kenny 7 yd run (Bustin, Ryan kick), 9-71 3:48
- 2nd 14:22 TTU Bustin, Ryan 35 yd field goal, 13-78 4:56 11:08 OU - Bell,Blake 1 yd run (Hunnicutt,Mike kick), 9-66 3:14 06:58 TTU - Bustin, Ryan 43 yd field goal, 9-54 4:10 03:27 OU - Stills,Kenny 13 yd pass from Jones,Landry (Hunnicutt,Mike kick), 8-75 3:31 00:31 OU - Hunnicutt,Mike 33 yd field goal, 6-25 1:07
- 3rd 09:13 OU Bell,Blake 1 yd run (Hunnicutt,Mike kick), 6-54 3:08
 08:40 OU Harris,Javon 46 yd interception return (Hunnicutt,Mike kick)
 00:47 OU Hunnicutt,Mike 42 yd field goal, 10-32 5:59
- 4th 00:56 TTU Foster, SaDale 3 yd run (Bustin, Ryan kick), 10-86 4:29

	OU	TTU
FIRST DOWNS	22	21
RUSHES-YARDS (NET)	29-121	32-89
PASSING YDS (NET)	259	271
Passes Att-Comp-Int	40-25-0	41-26-3
TOTAL OFFENSE PLAYS-YARDS	69-380	73-360
Fumble Returns-Yards	0-0	0-0
Punt Returns-Yards	13	0-0
Kickoff Returns-Yards	2-28	3-63
Interception Returns-Yards	3-65	0-0
Punts (Number-Avg)	4-45.2	4-41.0
Fumbles-Lost	2-1	1-0
Penalties-Yards	5-42	4-33
Possession Time	29:38	30:22
Third-Down Conversions	8 of 14	9 of 15
Fourth-Down Conversions	0 of 0	0 of 1
Red-Zone Scores-Chances	6-6	3-3
Sacks By: Number-Yards	2-18	0-0

RUSHING: Oklahoma-Williams, Damie 14-48; Whaley,Dom 2-22; Millard,Trey 4-19; Bell,Blake 7-17; Stills,Kenny 1-13; Clay,Brennan 1-2. Texas Tech-Foster, SaDale 11-44; Stephens, Eric 11-39; Williams, Kenny 7-24; Ward, Eric 1-0; Doege, Seth 2-minus 18.

PASSING: Oklahoma-Jones, Landry 25-40-0-259. TTU-Doege, Seth 22-36-3-203; Brewer, Michael 4-5-0-68.

RECEIVING: Oklahoma-Stills, Kenny 7-43; Williams, Damie 6-82; Shepard, S. 4-41; Brown, Justin 3-19; Neal, Durron 2-38; Millard, Trey 2-26; Bester, L. 1-10. Texas Tech-Moore, Darrin 5-80; Bell, Javon 3-55; Amaro, Jace 3-29; Foster, SaDale 3-26; Ward, Eric 3-20; Stephens, Eric 3-6; Williams, Tyson 2-15; Ontiveros, Omar 1-19; Williams, Kenny 1-10; Marquez, Brad 1-7; Torres, Alex 1-4.

INTERCEPTIONS: Oklahoma-Harris, Javon 1-46; McFarland, Jama 1-13; Colvin, Aaron 1-6. TTU-None.

FUMBLES: Oklahoma-Shepard, S. 1-0; McFarland, Jama 1-1. Texas Tech-Ontiveros, Omar 1-0.

SACKS (UA-A): Oklahoma-Shannon, Frank 1-0; Nelson, Corey 1-0. Texas Tech-None.

TACKLES (UA-A): Oklahoma-Nelson, Corey 6-0; Colvin, Aaron 6-0; Shannon, Frank 5-1; Wilson, Julian 5-1; Washington, R.J. 5-0; Jefferson, Tony 4-1; Ndulue, Chuka 4-0; Franklin, Aaron 3-1; Hurst, Demontre 3-0; Lynn, Gabe 2-1; Harris, Javon 2-0; Lindley, PLL 2-0; Harris, Lamar 1-0; Paulsen, Jesse 1-0; Anderson, M. 1-0; Simon, Gary 1-0; Walker, Casey 1-0; Finch, Roy 1-0; Wort, Tom 1-0; Ibiloye, Joseph 0-1. Texas Tech-Johnson, D.J. 9-1; Davis, Cody 9-0; Douglas, Corne. 7-0; Smith, Will 1-2; Wesley, Dennell 2-0; Bullitt, Terr. 2-0; Porter, Tre' 2-0; Hyder, Kerry 2-0; Phillips, Jav. 2-0; Neboh, Eugene 2-0; Simmons, Delvon 1-1; Awe, Micah 1-0.



DALLAS, Texas (AP) -- Damien Williams broke off a 95-yard touchdown run for the longest rush in Red River Rivalry history, Blake Bell powered his way in for four TDs and No. 13 Oklahoma beat No. 15 Texas 63-21 for its third straight victory in the series.

Landry Jones threw for 321 yards and two touchdowns, and fullback Trey Millard had a career-best 119 yards receiving as the Sooners (4-1, 2-1 Big 12) added another rout to Bob Stoops' impressive rivalry resume.

Oklahoma ended up with a 677-289 advantage in total yardage, with 343 yards on the ground. Williams and Millard delivered the back-breaking plays. After Texas' second of four straight threeand-outs to start the game, Williams zipped through a hole on the right side of the line and got a smashing block from receiver Kenny Stills against Quandre Diggs to clear the way for the longest run in the rivalry's 107 games. Millard then went hurdling over safety Mykkele Thompson to turn a short pass into a 73-yard gain and set up Bell's third score as the Sooners reeled off 23 straight points in the second quarter.

Score by Quarters	1	2	3	4	Score	
 Texas Oklahoma	-	•	 6 10	 13 17	21 63	Record: (4-2, 1-2) Record: (4-1, 2-1)

Scoring Summary

- 1st 08:48 OU Bell,Blake 8 yd run (Hunnicutt,Mike kick blockd), 14-75 6:12 08:48 UT - Diggs, Quandre PAT return
- 04:09 OU Williams, Damie 95 yd run (Hunnicutt, Mike kick), 2-95 0:20
- 2nd 12:39 OU Bell,Blake 1 yd run (Hunnicutt,Mike kick), 11-62 4:42
- 09:41 OU Bell,Blake 1 yd run (Hunnicutt,Mike kick), 4-77 1:48
 - 06:28 OU team safety
- 03:28 OU Bell,Blake 1 yd run (Hunnicutt,Mike kick), 8-47 2:53
- 3rd 12:43 UT Byndom, Carring 28 yd interception return (Fera, Anthony kick failed) 07:42 OU - Hunnicutt, Mike 36 yd field goal, 10-49 4:55
- 01:25 OU Millard, Trey 25 yd pass from Jones, Landry (Hunnicutt, Mike kick), 6-79 2:31 4th 14:02 OU - Hunnicutt, Mike 32 yd field goal, 5-24 1:10
 - 06:41 OU Brown, Justin 14 yd pass from Jones,Landry (Hunnicutt,Mike kick), 7-56 3:02 04:43 UT - Davis, Mike 44 yd pass from McCoy, Case (Jordan, Nick kick), 4-75 1:57 02:15 OU - Clay,Brennan 1 yd run (Hunnicutt,Mike kick), 6-56 2:22
 - 00:00 UT Harris, John 19 yd pass from McCoy, Case, 9-74 2:10

	UT	OU
FIRST DOWNS	13	30
RUSHES-YARDS (NET)	23-74	51-343
PASSING YDS (NET)	215	334
Passes Att-Comp-Int	37-18-2	39-22-1
TOTAL OFFENSE PLAYS-YARDS	60-289	90-677
Fumble Returns-Yards	0-0	0-0
Punt Returns-Yards	0-0	5-67
Kickoff Returns-Yards	6-125	3-96
Interception Returns-Yards	1-28	2-14
Punts (Number-Avg)	8-49.6	4-38.5
Fumbles-Lost	1-1	1-0
Penalties-Yards	5-37	8-60
Possession Time	22:58	37:02
Third-Down Conversions	4 of 13	11 of 18
Fourth-Down Conversions	0 of 1	1 of 1
Red-Zone Scores-Chances	1-1	8-8
Sacks By: Number-Yards	1-10	1-5

RUSHING: Texas-Johnson, Daje 4-41. Oklahoma-Williams, Damie 22-167; Clay, Brennan 8-59; Whaley, Dom 6-51; Millard, Trey 3-45; Bell, Blake 11-31; Jones, Landry 1-minus 10.

PASSING: Texas-Ash, David 13-29-2-113; McCoy, Case 5-8-0-102. Oklahoma-Jones,Landry 21-37-1-321; Bell,Blake 1-2-0-13.

RECEIVING: Texas-Davis, Mike 5-89. Oklahoma-Millard, Trey 5-119; Brown, Justin 5-73; Stills, Kenny 3-37; Saunders, Jalen 2-54; Metoyer, Trey 2-14; Shepard, S. 2-9; Bester, L. 1-13; Williams, Damien 1-10; Finch, Roy 1-5.

INTERCEPTIONS: Texas-Byndom, Carring 1-28. Oklahoma-Jefferson, Tony 1-14; Colvin, Aaron 1-0.

FUMBLES: Texas-Ash, David 1-1. Oklahoma-Millard, Trey 1-0.

SACKS (UA-A): Texas-Moore, Brandon 1-0. Oklahoma-King, David 1-0.

TACKLES (UA-A): Texas-Thompson, Mykke 5-7. Oklahoma-Jefferson,Tony 5-2; Hurst,Demontre 1-3; Harris, Javon 1-3; Paulsen,Jesse 2-1; McFarland,Jama 2-1; Lynn,Gabe 2-1; Bird,Jaydan 1-2; Wort, Tom 2-0; Harris,Lamar 2-0; Wilson,Julian 2-0; Nelson,Corey 2-0; Walker,Casey 1-1; Franklin, Aaron 1-1; Hunnicutt,Mike 1-0; Shannon, Frank 1-0; Anderson, M. 1-0; Onuoha, Mike 1-0; Bester, Lacoltan 1-0; Ndulue,Chuka 1-0; Favors,Rashod 1-0; King,David 1-0; Washington,R.J. 0-1.



BIG 12 TELECONFERENCE

This call is available to media only each Monday. To receive the media dial-in number, please email Joni Lehmann at joni@big12sports.com. Here is the order of participants ...

9:50 a.m. – Mack Brown, Texas 10:00 a.m. – Charlie Weis, Kansas **10:10 a.m. – Bob Stoops, Oklahoma** 10:20 a.m. – Mike Gundy, Oklahoma State 10:30 a.m. – Bill Snyder, Kansas State 10:40 a.m. – Dana Holgorsen, West Virginia 10:50 a.m. – Tommy Tuberville, Texas Tech 11:00 a.m. – Art Briles, Baylor 11:10 a.m. – Paul Rhoads, Iowa State 11:20 a.m. – Gary Patterson, TCU

The call will be available live and archived on www. Big12Sports.com. A replay will also be provided for 48 hours, beginning at 4 p.m. CT on Mondays at 866-243-0021.



BIG 12 MEDIA PRESEASON POLL

1. Oklahoma (32)	. 396
2. West Virginia (7)	339
3. Texas	291
4. Oklahoma State	267
5. TCU (1)	260
6. Kansas State (1)	257
7. Baylor	162
8. Iowa State	121
9. Texas Tech	116
10. Kansas	46

BIG 12 NEWS AND NOTES

- Big 12 teams have combined for 40 wins thus far this season, with the winning team scoring 40 or more points 24 times and posting 50 or more points on 13 occasions.
- In the first BCS standings of the 2012 season, the Big 12 is tied with a nation-leading seven teams in the top 25.
- The Big 12 has five of the top 15 teams in total offense and three of the top 15 in total defense.
- The conference also has seven teams in the top 25 in scoring offense, including five in the top 10, as well as five squads in the top 25 of scoring defense.
- Nine Big 12 teams are listed in the NCAA's top 25 for toughest schedule, based on cumulative opposition.

COVERING THE SOONERS

CREDENTIALS

Requests for credentials are accepted online. To receive the link to the web site, e-mail Karl Anderson at karl.anderson@ou.edu. Requests must be submitted by a sports director/editor at least eight days prior to the contest. Media must show government issued photo identification upon entering the stadium. If the name on the credential and the photo ID do not match, the credential is void.

FOR MEDIA ONLY

The University of Oklahoma Communicatoins office has opened a media-only website to assist in covering Sooner sports. The site is valuable for reporters, but also to desk personnel needing stock photographs or similar support. For information on accessing the site, contact Karl Anderson.

PRACTICE

All practice sessions are closed to media and public unless otherwise posted.

On days when post-practice interviews are conducted, media should gather outside the practice site 10-15 minutes before the workout is complete. Members of the athletics communications staff will escort media into the practice facility at the appropriate time.

ON THE INTERNET - SOONERSPORTS.COM

- Live audio of Bob Stoops' Monday media conference (Live air at 12:05 p.m.).
- Live/archived audio of Sooner Sports Talk with Bob Stoops (Tuesday nights starting at 7 p.m. CT).
- Live/archived audio of Coaches' Corner radio show (Thursday nights, starting at 7 p.m. CT).
 - Live in-game stats, blog and audio from the Sooner Radio Network.
 - Live/archived video of Bob Stoops' postgame press conference.
 - Archived full-game video and Bob Stoops' review TV show (Taped on Sunday each week).
 - Roster, schedules, media guides, game notes, depth chart and more at Sooner Gameday Central.

DAILY MEDIA AVAILABILITY (SUBJECT TO CHANGE)

Monday - Bob Stoops participates on the Big 12's weekly teleconference at 10:10 a.m. A weekly media luncheon will begin at 11:30 a.m. at the east-side stadium club on the third floor. Select players will be available at media tables at approximately 11:15 a.m. Coach Stoops' comments at the podium will begin at 12:05 p.m. QB Landry Jones will follow Coach Stoops at the podium. Defensive coaches and players are available following practice at approximately 5:40 p.m. Please wait at the SW corner of the stadium to be escorted to the Adrian Peterson Team Meeting Room for interviews.**

Tuesday - Offensive players and coaches will be available for post-practice interviews at approximately 5:40 p.m. Please wait at the SW corner of the stadium to be escorted to the Adrian Peterson Team Meeting Room for interviews.**

Wednesday - Head coach Bob Stoops will be available for a five-minute, off-camera media briefing immediately following practice at approximately 5:40 p.m. Media wishing to utilize this opportunity should advise Pete Moris on Wednesdays if they have a need to participate.

Thursday, Friday - No availability

Saturday - Postgame availability only. Members of the OU Athletics Communications staff will escort media representatives to the appropriate postgame interview areas with five minutes remaining in the game. The Oklahoma locker room, home or away, is closed to the media at all times. Coach Stoops and several Sooner players will be brought to a designated interview area; for home games that area is the Adrian Peterson Team Meeting Room.

- *Coaches and players available at the luncheon will be unavailable the remainder of the week.
- **Some players may have evening classes and will not available. Coach Stoops' radio show is Tuesday evenings and he may not be available after practice that evening.

The communications office extends a special thank you to **Mike Brooks**. The Blanchard, Okla., resident possesses what is likely the most comprehensive statistical database on OU football. His assistance and tireless research on game day and numerous other research projects is greatly appreciated.

2012 Oklahoma Football Oklahoma Overall Team Statistics (as of Oct 14, 2012) All games

Team Statistics	OU	OPP
SCORING	216	85
Points Per Game	43.2	17.0
FIRST DOWNS	128	74
Rushing	54	28
Passing	70	40
Penalty	4	6
RUSHING YARDAGE	1105	644
Yards gained rushing	1209	726
Yards lost rushing	104	82
Rushing Attempts	185	163
Average Per Rush	6.0	4.0
Average Per Game	221.0	128.8
TDs Rushing	18	4
PASSING YARDAGE	1427	857
Comp-Att-Int	119-191-3	81-153-6
Average Per Pass	7.5	5.6
Average Per Catch	12.0	10.6
Average Per Game	285.4	171.4
TDs Passing	9	3
TOTAL OFFENSE	2532	1501
Total Plays	376	316
Average Per Play	6.7	4.8
Average Per Game	506.4	300.2
KICK RETURNS: #-Yards	11-293	22-436
PUNT RETURNS: #-Yards	12-196	6-62
INT RETURNS: #-Yards	6-80	3-27
KICK RETURN AVERAGE	26.6	19.8
PUNT RETURN AVERAGE	16.3	10.3
INT RETURN AVERAGE	13.3	9.0
FUMBLES-LOST	10-4	4-1
PENALTIES-Yards	32-262	24-172
Average Per Game	52-202	34.4
PUNTS-Yards	21-850	35-1473
Average Per Punt	40.5	42.1
Net punt average	36.6	35.9
KICKOFFS-Yards	40-2531	20-1238
Average Per Kick	63.3	61.9
	50.5	36.0
Net kick average TIME OF POSSESSION/Game	30:25	29:35
3RD-DOWN Conversions	35/68	29.33
3rd-Down Pct	51%	35%
	2/2	1/5
4TH-DOWN Conversions 4th-Down Pct	100%	
SACKS BY-Yards	10-50	20% 9-73
MISC YARDS	0	24
TOUCHDOWNS SCORED	28	10
FIELD GOALS-ATTEMPTS	7-8	5-8
ON-SIDE KICKS	0-0	0-0
RED-ZONE SCORES	(28-29) 97%	(7-8) 88%
RED-ZONE TOUCHDOWNS	(22-29) 76%	(5-8) 63%
PAT-ATTEMPTS	(25-27) 93%	(8-9) 89%
ATTENDANCE	170128	100937
Games/Avg Per Game	2/85064	2/50468
Neutral Site Games		1/92500
Score by Quarters 1st 2nd 3rd 4th OT	Total	

Score by Quarters	1st	2nd	3rd	4th	от	Total
Oklahoma	44	64	58	50	0	216
Opponents	16	26	9	34	0	85

2012 Oklahoma Football Oklahoma Overall Individual Statistics (as of Oct 14, 2012) All games

Rushing	gp	att	gain	loss	net	avg	td	lg	avg	/g
Williams, Damie	5	66	528	20	508	7.7	6	95	101	
Whaley,Dom	5	38	241	0	241	6.3	1	18	48	.2
Clay, Brennan	5	25	167	3	164	6.6	3	24	32	.8
Millard, Trey	5	12	100	1	99	8.2	0	20	19	.8
Finch,Roy	5	6	61	0	61	10.2	1	17	12	.2
Bell,Blake	5	28	71	20	51	1.8	7	10	10	.2
Stills,Kenny	5	2	22	0	22	11.0	0	13	4	.4
Shannon, Frank	4	1	19	0	19	19.0	0	19	4	.8
Jones,Landry	5	7	0	60	-60	-8.6	0	0	-12	.0
Total	5	185	1209		1105	6.0	18	95	221	.0
Opponents	5	163	726	82	644	4.0	4	71	128	.8
Passing	gp			np-att-in			yds	td	lg	avg/g
Jones,Landry	5	136.6		4-184-3			353	9	73	270.6
Bell,Blake	5	160.2		5-7-0		.4	74	0	28	14.8
Total	5	137.4		9-191-3			427	9		285.4
Opponents	5	98.6	2 81	-153-6	52	2.9	857	3	75	171.4
Receiving	gp	no.	yds	avg	td	lg	avg			
Stills,Kenny	5	32	381	11.9	3	68	76			
Brown, Justin	5	20	227	11.4	2	46	45			
Shepard, S.	5	16	206	12.9	1	28	41			
Metoyer, Trey	5	12	104	8.7	1	27	20			
Millard, Trey	5	11	165	15.0	1	73	33			
Williams, Damie	5	9	112	12.4	0	38	22			
Whaley,Dom	5	4	14	3.5	0	13		.8		
Green, Brannon	5	3	45	15.0	1	18	9	.0		
Clay,Brennan	5	3	35	11.7	0	14	7	.0		
Bester, L.	5	3	29	9.7	0	13	5	.8		
Saunders, Jalen	1	2	54	27.0	0	32	54	.0		
Neal, Durron	4	2	38	19.0	0	25	9	.5		
Musil,Marshall	2	1	12	12.0	0	12	6	.0		
Finch,Roy	5	1	5	5.0	0	5	1	.0		
Total	5	119	1427	12.0	9	73	285			
Opponents	5	81	857	10.6	3	75	171	.4		

Punt Returns	no.	yds avg	td	lg
Brown, Justin	12	196 16.3	0	62
Total	12	196 16.3	0	62
Opponents	6	62 10.3	1	26
Interceptions	no.	yds avg	td	lg
Harris, Javon	2	47 23.5	1	46
Colvin,Aaron	2	6 3.0	0	6
McFarland, Jama	1	13 13.0	0	13
Jefferson, Tony	1	14 14.0	0	14
Total	6	80 13.3	1	46
Opponents	3	27 9.0	1	28
Kick Returns	no.	yds avg	td	lg
Clay,Brennan	6	178 29.7	0	42
Finch, Roy	4	102 25.5	0	39
Millard, Trey	1	13 13.0	0	13
Total	11	293 26.6	0	42
Opponents	22	436 19.8	0	34
Fumble Returns	no.	yds avg	td	lg
Total	0	0.0	0	0
Opponents	1	1 1.0	1	1
• •				

2012 Oklahoma Football Oklahoma Overall Individual Statistics (as of Oct 14, 2012) All games

				PAT				
Scoring	td	fg	kick	rush	rcv pass	dxp	saf	pts
Hunnicutt,Mike	-	7-8	25-27	-		-	-	46
Bell,Blake	7	-	-	-		-	-	42
Williams, Damie	6	-	-	-		-	-	36
Stills,Kenny	3	-	-	-		-	-	18
Clay,Brennan	3	-	-	-		-	-	18
Brown, Justin	2	-	-	-		-	-	12
Metoyer, Trey	1	-	-	-		-	-	6
Shepard, S.	1	-	-	-		-	-	6
Green, Brannon	1	-	-	-		-	-	6
Whaley,Dom	1	-	-	-		-	-	6
Millard, Trey	1	-	-	-		-	-	6
Finch,Roy	1	-	-	-		-	-	6
Harris, Javon	1	-	-	-		-	-	6
team	-	-	-	-		-	1	2
Jones,Landry	-	-	-	-	- 0-1	-	-	0
Total	28	7-8	25-27	-	- 0-1	-	1	216
Opponents	10	5-8	8-9	-		1	-	85

Total Offense	g	plays	rush	pass	total	avg/g
Jones,Landry	5	191	-60	1353	1293	258.6
Williams, Damie	5	66	508	0	508	101.6
Whaley,Dom	5	38	241	0	241	48.2
Clay, Brennan	5	25	164	0	164	32.8
Bell, Blake	5	35	51	74	125	25.0
Millard, Trey	5	12	99	0	99	19.8
Finch, Roy	5	6	61	0	61	12.2
Stills, Kenny	5	2	22	0	22	4.4
Shannon, Frank	4	1	19	0	19	4.8
Total	5	376	1105	1427	2532	506.4
Opponents	5	316	644	857	1501	300.2

	,							D									
Field Goals	fg	pct. 01-19	20-29	30-39	40-49	50-99	lg blk	Punting	no.	yds	avg	lg	tb	tc	i20 5	+0	blk
Hunnicutt,Mike	7-8	87.5 0-0	1-1	5-5	1-2	0-0	42 1	Way, Tress	20	850	42.5	71	1	5	9	4	1
								team	1	0	0.0	0	0	0	0	0	0
FG Sequence	Oklaho	ma		Орро	nents			Total	21	850	40.5	71	1	5	9	4	1
UTEP	44,(38))		45,31	,41			Opponents	35	1473	42.1	67	1	13	8	6	0
FLORIDA A&M	-			(41),(46)												
Kansas State	(28),(3	4)		(23)				Kickoffs	no.	yds	avg	tb	ob	retn	ne	et y	dIn
Texas Tech	(33),(4)	2)		(35),(43)			O'Hara, Patrick	28	1785	63.8	13	0				
Texas	(36),(3	2)		-				Hunnicutt,Mike	11	690	62.7	5	0				
									1	F/	F (0	~	~				

Punting	no.	yds	avg	Ig	tb	TC	120	50+	DIK
Way, Tress	20	850	42.5	71	1	5	9	4	1
team	1	0	0.0	0	0	0	0	0	0
Total	21	850	40.5	71	1	5	9	4	1
Opponents	35	1473	42.1	67	1	13	8	6	0
Kickoffs	no	vdc	01/0	th	oh	rotr		not y	dln
NICKUIIS	110.	yus	avg	ເມ	uu	reu	I I	net y	yuiii
O'Hara, Patrick			63.8		0	Teu		let	yum
		1785				Teu	<u> </u>		yum
O'Hara, Patrick	28	1785 690	63.8	13	0	Teu	1 1	let	yum
O'Hara,Patrick Hunnicutt,Mike	28 11 1	1785 690 56	63.8 62.7	13 5 0	0 0 0	19.8			23
O'Hara,Patrick Hunnicutt,Mike Way,Tress	28 11 1 40	1785 690 56	63.8 62.7 56.0 63.3	13 5 0	0 0 0 0		8 41	.1	

Numbers in (parentheses) indicate field goal was made.

2012 Oklahoma Football Oklahoma Overall Individual Statistics (as of Oct 14, 2012) All games

All Purpose	g	rush	rcv	pr	kr	ir	total	avg/g
Williams, Damie	5	508	112	0	0	0	620	124.0
Brown, Justin	5	0	227	196	0	0	423	84.6
Stills,Kenny	5	22	381	0	0	0	403	80.6
Clay,Brennan	5	164	35	0	178	0	377	75.4
Millard, Trey	5	99	165	0	13	0	277	55.4
Whaley,Dom	5	241	14	0	0	0	255	51.0
Shepard, S.	5	0	206	0	0	0	206	41.2
Finch,Roy	5	61	5	0	102	0	168	33.6
Metoyer, Trey	5	0	104	0	0	0	104	20.8
Saunders, Jalen	1	0	54	0	0	0	54	54.0
Bell,Blake	5	51	0	0	0	0	51	10.2
Harris, Javon	5	0	0	0	0	47	47	9.4
Green, Brannon	5	0	45	0	0	0	45	9.0
Neal, Durron	4	0	38	0	0	0	38	9.5
Bester, L.	5	0	29	0	0	0	29	5.8
Shannon, Frank	4	19	0	0	0	0	19	4.8
Jefferson, Tony	5	0	0	0	0	14	14	2.8
McFarland, Jama	5	0	0	0	0	13	13	2.6
Musil,Marshall	2	0	12	0	0	0	12	6.0
Colvin,Aaron	5	0	0	0	0	6	6	1.2
Jones,Landry	5	-60	0	0	0	0	-60	-12.0
Total	5	1105	1427	196	293	80	3101	620.2
Opponents	5	644	857	62	436	27	2026	405.2

2012 Oklahoma Football Oklahoma Overall Defensive Statistics (as of Oct 14, 2012) All games

			Tackles		Sacks	Pass of	defens	e ,	Fumbles	blkd			
# Defensive Leaders		ua	а	tot	tfl/yds	no-yds	int-yds	brup	qbh	rcv-yds	ff	kick	saf
1 Jefferson, Tony	5	25	12	37	2.0-3		1-14	1					
30 Harris, Javon	5	18	12	30	1.0-4		2-47	1					
14 Colvin, Aaron	5	16	4	20			2-6	6					
7 Nelson,Corey	5	15	4	19	3.5-13	1.0-8		2	2				
21 Wort,Tom	5	11	8	19	1.5-6			1			1		
6 Hurst, Demontre	5	13	5	18				2		1-0			
98 Ndulue,Chuka	5	13	5	18	2.0-2	1.5-1			2				
11 Washington, R.J.	5	9	8	17	1.5-6			1	3				
97 McFarland, Jama	5	7	7	14	3.0-10	2.0-9	1-13		1				
25 Franklin, Aaron	5	10	4	14	1.0-8	1.0-8							
2 Wilson, Julian	5	8	5	13	1.0-2								
9 Lynn,Gabe	5	10	3	13	2.0-3								
90 King, David	5	5	5	10	1.0-5	2.0-5			2				
20 Shannon, Frank	4	7	3	10	1.0-10	1.0-10							
44 Bird, Jaydan	5	5	4	9	0.5-1								
42 Paulsen, Jesse	5	6	1	7									
1F Favors, Rashod	5	4	2	6	1.0-5	1.0-5			1				
1H Harris,Lamar	5	5	1	6									
77 Anderson, M.	4	5		5	2.0-5	1.0-4							
53 Walker, Casey	3	2	3	5	1.0-4				1				
33 Millard, Trey	5	2	2	4									
80 Phillips, J.	5	3		3									
27 Simon, Gary	3	2		2									
40 Lindley, P.L.	3	2		2					2				
5 Ibiloye, Joseph	5		2	2									
4 Stills,Kenny	5	2		2									
18 Hunnicutt, Mike	5	2		2									
84 Onuoha, Mike	3	1	1	2					1				
81 Bester, L.	5	1		1									
23 Everett, Kass	4	1		1							1		
36 Way, Tress	5	1		1									
43 O'Hara, Patrick	4		1	1									
22 Finch, Roy	5	1		1									
TM team	2												1
Total	5	212	102	314	25-87	10-50	6-80	14	15	1-0	2		1
Opponents	5	231	149	380	28-115	9-73	3-27	21	10	4-1	7	3	

2012 Oklahoma Football Oklahoma Team Game-by-Game (as of Oct 14, 2012) All games

TEAM STATISTICS

			Rushing				Receiving]	Passing				Kick Returns									tot
	oponent		no.	yds to		no.		td lo	g cm	p-att-int	yds	td		no.	yds	td	lg	no.	yds	td	lg	off
Sept 1 at	UTEP		37	205	1 65	21	222	2 68	3 2	21-36-0	222	2	68	0	0	0	0	3	30	0	26	427
Sep 08 FL	_ORIDA A&M				3 89	23	313	2 46		23-33-1	313	2	46	3	87	0	39	3	102	0	62	662
	ANSAS STATE		27		1 11	28	299	1 27		28-43-1	299	1	27	3	82	0	36	0	0	0	0	386
	Texas Tech				2 18	25	259	2 38		25-40-0	259		38	2	28	0	15	1	-3	0	0	380
Oct 13 vs	Texas				5 95	22	334	2 73	-	22-39-1	334		73	3	96	0	42	5	67	0	44	677
				105 18		119	1427	9 73		9-191-3	1427		73		293	0	42	12	196	0		2532
Opponents			163	644 4	1 71	81	857	3 75	5 8	1-153-6	857	3	75	22	436	0	34	6	62	1	26	1501
Games playe	d: 5																					
Avg per rush:	6.0																					
Avg per catch	n: 12.0																					
Pass efficience	cy: 137.47																					
Kick ret avg: 2	26.6																					
Punt ret avg:	16.3																					
All purpose av	vg/game: 620.2																					
Total offense	avg/gm: 506.4																					
			Та	ckles			Sac	ks	Fumb	le	Pass	s Def	ense		Blk	d	PAT	Atter	npts			
Date Oppo	onent	ua	а	total	tfl	-yds	no-y	ds	ff	fr-yds	int-yds	5 C	lph	brup	kic	:k	kic	k rus	sh ro	cv	saf	pts
Sept 1 at UT	ΓEP	49	28	77	5.	0-17	2.0)-5	1	0-0	0-0)	7	6		0	3-	3	0	0	0	24
Sep 08 FLOF		38	20	58		0-23	5.0-		0	0-0	1-1		2	3		0	9-1	0	0	0	0	69
	SAS STATE	39	32	71		.0-2	0.0		0	0-0	0-0		0	2		0	1-		0	0	0	19
	exas Tech	54	6	60		0-27	2.0-		0	0-0	3-65		2	2		0	5-		0	0	0	41
Oct 13 vs Te	exas	32	16	48		D-18	1.0		1	1-0	2-14		4	1		0	7-		0	0	1	63
		212	102	314		0-87	10.5-		2	1-0	6-80		15	14		0	25-2		0	0	1	216
Opponents		231	149	380	28.5	115	9.0-	73	7	4-1	3-27	1	10	21		3	8-	9	0	0	0	85
						Pun	tina				1		Field	Goal	S	Ι			Kicko	ffs		
Date Oppo	onent	no.	yds	avo	a lo	ng	blkd	tb	fc	50+	i20	m	d-att	lond	j blk	d	no.	yds	5	avg	tb	ob
Sept 1 at UT		8	325	40.0		54	1	1	2		4		1-2	38	/	1	5	324		4.8	1	0
Sep 08 FLOF	RIDA A&M	2	77	38.5	5	45	0	0	0		2		0-0	(0	11	698		3.5	4	0
Sep 22 KANS		3	113	37.		44	0	0	0		0		2-2	34	1	0	5	308		1.6	3	0
	xas Tech	4	181	45.2		71	0	0	3		2		2-2	42		0	8	511		3.9	5	0
Oct 13 vs Te		4	154	38.5		49	0	0	0		1		2-2	36		0	11	690		2.7	5	0
		21	850	40.5		71	1	1	5	4	9		7-8	42		1	40	2531		3.3	18	0
Opponents		35	1473	42.7		67	0	1	13		8		5-8	46		0		1238		1.9	9	0

2012 Oklahoma Football Oklahoma Opponent Game-by-Game (as of Oct 14, 2012) All games

OPPONENT STATISTICS

		Rushing				Receivin	q	Passing				Kick Returns				s Punt Returns					tot
Date Opponent		no.	yds	td	lg no.	yds	td lo	g cm	p-att-int	yds	td	Ig	no.	yds	td	Ig	no.	yds	td	Ig	off
Sept 1 at UTEP		36	207	0	71 7	48	0 13	3	7-26-0	48	0	13	4	66	0	23	5	66	1	26	255
Sep 08 FLORIDA A&M		28	61	0	16 17	174	1 75	5 '	17-28-1	174	1	75	7	132	0	24	1	-4	0	0	235
Sep 22 KANSAS STATE		44	213	2	36 13	149	0 26	6 [.]	13-21-0	149	0	26	2	50	0	28	0	0	0	0	362
Oct 06 at Texas Tech		32	89	2	14 26	271	0 36		26-41-3	271	0	36	3	63	0	29	0	0	0	0	360
Oct 13 vs Texas		23	74	0	29 18	215	2 44		18-37-2	215		44		125	0	34	0	0	0	0	289
		163	644	4	71 81	857	3 75	5 8 [.]	1-153-6	857	3	75		436	0	34	6	62	1	26	1501
Oklahoma		185	1105	18	95 119	1427	9 73	3 11	9-191-3	1427	9	73	11	293	0	42	12	196	0	62	2532
Games played: 5																					
Avg per rush: 4.0																					
Avg per catch: 10.6																					
Pass efficiency: 98.62																					
Kick ret avg: 19.8																					
Punt ret avg: 10.3																					
All purpose avg/game: 405.2																					
Total offense avg/gm: 300.2																					
		T	ackles			Sac	:ks	Fumb	le	Pass	s Def	fense		Blk	d	PAT	Atter	npts			
Date Opponent	ua		tota		tfl-yds	no-y	ds		fr-yds	int-yds	5 (qbh	brup	kic	:k	kic	k rus	sh r	cv	saf	pts
Sept 1 at UTEP	57	38	9	95	6.0-26	3.0-	19	2	0-0	0-0)	8	5		2	1-	1	0	0	0	7
Sep 08 FLORIDA A&M	43	23	6	6	5.0-28	3.0-	24	1	1-0	11		0	4		0	1-	1	0	0	0	13
Sep 22 KANSAS STATE	37	26	6		4.0-23	2.0-	20	2	2-1	1-0)	2	2		0	3-	3	0	0	0	24
Oct 06 at Texas Tech	51	4		5	7.0-16	0.0		1	1-0	0-0		0	7		0	2-		0	0	0	20
Oct 13 vs Texas	43		10		6.5-22	1.0-		1	0-0	1-28		0	3		1	1-:		0	0	0	21
	231	149	38		28.5-115	9.0-		7	4-1	3-27		10	21		3	8-		0	0	0	85
Oklahoma	212	102	31	4	25.0-87	10.5-	50	2	1-0	6-80)	15	14		0	25-2	7	0	0	1	216
	1				Pun	ting				1		Field	Goal	s	T			Kicko	ffs		
Date Opponent	no.	yd	s a	avq	long	blkd	tb	fc	50+	i20		nd-att		ı blk	d	no.	yds		avg	tb	ob
Sept 1 at UTEP	8			5.9	67	0	1	1		1		0-3	(/	0	2	130		5.0	2	0
Sep 08 FLORIDA A&M	10			6.0	45	Û	0	4		0		2-2	46		0	4	245		1.2	1	0
Sep 22 KANSAS STATE	5			7.0	49	0	0	3		5		1-1	23		0	5	302		0.4	2	0
Oct 06 at Texas Tech	4	16		1.0	47	0	0	3		0		2-2	43		0	5	304		0.8	3	0
Oct 13 vs Texas	8	39		9.6	65	0	0	2		2		0-0	(0	4	257		4.2	1	0
	35	147		2.1	67	0	1	13		8		5-8	46		0	20	1238		1.9	9	0
Oklahoma	21	85		0.5	71	1	1	5		9		7-8	42		1		2531		3.3	18	0
															'						

INDIVIDUAL GAME HIGHS

Rushes	22	Williams, Damie vs Texas (Oct 13, 2012)
Yards Rushing	167	Williams, Damie vs Texas (Oct 13, 2012)
TD Rushes	4	Williams, Damie vs FLORIDA A&M (Sep 08, 2012)
	4	Bell,Blake vs Texas (Oct 13, 2012)
Long Rush	95	Williams, Damie vs Texas (Oct 13, 2012)
Pass attempts	43	Jones,Landry vs Kansas State (Sep 22, 2012)
Pass completions	28	Jones,Landry vs Kansas State (Sep 22, 2012)
Yards Passing	321	Jones, Landry vs Texas (Oct 13, 2012)
TD Passes	2	Jones, Landry at UTEP (Sept 1, 2012)
12 1 00000	2	Jones, Landry vs FLORIDA A&M (Sep 08, 2012)
	2	Jones, Landry at Texas Tech (Oct 06, 2012)
	2	Jones, Landry vs Texas (Oct 13, 2012)
Long Pass	73	Jones, Landry vs Texas (Oct 13, 2012)
Receptions	10	Stills, Kenny vs FLORIDA A&M (Sep 08, 2012)
Yards Receiving	121	Stills,Kenny at UTEP (Sept 1, 2012)
TD Receptions	1	Stills,Kenny at UTEP (Sept 1, 2012)
TD Receptions	1	Green, Brannon at UTEP (Sept 1, 2012)
	1	Stills,Kenny vs FLORIDA A&M (Sep 08, 2012)
	1	Metoyer, Trey vs FLORIDA A&M (Sep 08, 2012)
	1	Shepard, S. vs Kansas State (Sep 22, 2012)
	1	Stills,Kenny at Texas Tech (Oct 06, 2012)
	1	Brown, Justin at Texas Tech (Oct 06, 2012)
	1	
	1	Brown, Justin vs Texas (Oct 13, 2012)
Long Depention		Millard,Trey vs Texas (Oct 13, 2012)
Long Reception	73	Millard, Trey vs Texas (Oct 13, 2012)
Field Goals	2	Hunnicutt, Mike vs Kansas State (Sep 22, 2012)
	2	Hunnicutt, Mike at Texas Tech (Oct 06, 2012)
Lang Field Cool	2	Hunnicutt, Mike vs Texas (Oct 13, 2012)
Long Field Goal	42	Hunnicutt, Mike at Texas Tech (Oct 06, 2012)
Punts	7	Way, Tress at UTEP (Sept 1, 2012)
Punting Avg	46.4	Way, Tress at UTEP (Sept 1, 2012)
Long Punt	71	Way, Tress at Texas Tech (Oct 06, 2012)
Punts inside 20	4	Way, Tress at UTEP (Sept 1, 2012)
Long Punt Return	62	Brown, Justin vs FLORIDA A&M (Sep 08, 2012)
Long Kickoff Return	42	Clay, Brennan vs Texas (Oct 13, 2012)
Tackles	14	Jefferson, Tony vs Kansas State (Sep 22, 2012)
Sacks	2.0	McFarland, Jama vs FLORIDA A&M (Sep 08, 2012)
Tackles For Loss	2.0	Lynn,Gabe at UTEP (Sept 1, 2012)
	2.0	McFarland, Jama vs FLORIDA A&M (Sep 08, 2012)
	2.0	Nelson, Corey vs Texas (Oct 13, 2012)
Interceptions	1	Harris, Javon vs FLORIDA A&M (Sep 08, 2012)
	1	Colvin, Aaron at Texas Tech (Oct 06, 2012)
	1	Harris, Javon at Texas Tech (Oct 06, 2012)
	1	McFarland, Jama at Texas Tech (Oct 06, 2012)
	1	Jefferson, Tony vs Texas (Oct 13, 2012)
	1	Colvin, Aaron vs Texas (Oct 13, 2012)

TEAM GAME HIGHS

	1	
Rushes	51	vs Texas (Oct 13, 2012)
Yards Rushing	349	vs FLORIDA A&M (Sep 08, 2012)
Yards Per Rush	8.5	vs FLORIDA A&M (Sep 08, 2012)
TD Rushes	8	vs FLORIDA A&M (Sep 08, 2012)
Pass attempts	43	vs Kansas State (Sep 22, 2012)
Pass completions	28	vs Kansas State (Sep 22, 2012)
Yards Passing	334	vs Texas (Oct 13, 2012)
Yards Per Pass	9.5	vs FLORIDA A&M (Sep 08, 2012)
TD Passes	2	at UTEP (Sept 1, 2012)
	2	vs FLORIDA A&M (Sep 08, 2012)
	2	at Texas Tech (Oct 06, 2012)
	2	vs Texas (Oct 13, 2012)
Total Plays	90	vs Texas (Oct 13, 2012)
Total Offense	677	vs Texas (Oct 13, 2012)
Yards Per Play	8.9	vs FLORIDA A&M (Sep 08, 2012)
Points	69	vs FLORIDA A&M (Sep 08, 2012)
Sacks By	5	vs FLORIDA A&M (Sep 08, 2012)
First Downs	33	vs FLORIDA A&M (Sep 08, 2012)
Penalties	8	vs FLORIDA A&M (Sep 08, 2012)
	8	vs Texas (Oct 13, 2012)
Penalty Yards	80	vs FLORIDA A&M (Sep 08, 2012)
Turnovers	3	vs Kansas State (Sep 22, 2012)
Interceptions By	3	at Texas Tech (Oct 06, 2012)
Punts	8	at UTEP (Sept 1, 2012)
Punting Avg	45.2	at Texas Tech (Oct 06, 2012)
Long Punt	71	at Texas Tech (Oct 06, 2012)
Punts inside 20	4	at UTEP (Sept 1, 2012)
Long Punt Return	62	vs FLORIDA A&M (Sep 08, 2012)

OPPONENT INDIVIDUAL GAME HIGHS

Rushes	23	Hubert, John, vs Kansas State (Sep 22, 2012)
Yards Rushing	177	JEFFERY, Nathan, at UTEP (Sept 1, 2012)
TD Rushes	1	Klein, Collin, vs Kansas State (Sep 22, 2012)
	1	Hubert, John, vs Kansas State (Sep 22, 2012)
	1	Foster, SaDale, at Texas Tech (Oct 06, 2012)
	1	Williams, Kenny, at Texas Tech (Oct 06, 2012)
Long Rush	71	JEFFERY, Nathan, at UTEP (Sept 1, 2012)
Pass attempts	36	Doege, Seth, at Texas Tech (Oct 06, 2012)
Pass completions	22	Doege, Seth, at Texas Tech (Oct 06, 2012)
Yards Passing	203	Doege, Seth, at Texas Tech (Oct 06, 2012)
TD Passes	2	McCoy, Case, vs Texas (Oct 13, 2012)
Long Pass	75	FLEMING, Damien, vs FLORIDA A&M (Sep 08, 2012)
Receptions	5	FELIX, Admasen, vs FLORIDA A&M (Sep 08, 2012)
	5	Moore, Darrin, at Texas Tech (Oct 06, 2012)
	5	Davis, Mike, vs Texas (Oct 13, 2012)
Yards Receiving	118	HARVEY, Travis, vs FLORIDA A&M (Sep 08, 2012)
TD Receptions	1	HARVEY, Travis, vs FLORIDA A&M (Sep 08, 2012)
	1	Davis, Mike, vs Texas (Oct 13, 2012)
	1	Harris, John, vs Texas (Oct 13, 2012)
Long Reception	75	HARVEY, Travis, vs FLORIDA A&M (Sep 08, 2012)
Field Goals	2	VARNADORE, Chase, vs FLORIDA A&M (Sep 08, 2012)
	2	Bustin, Ryan, at Texas Tech (Oct 06, 2012)
Long Field Goal	46	VARNADORE, Chase, vs FLORIDA A&M (Sep 08, 2012)
Punts	10	HOLDREN, Branden, vs FLORIDA A&M (Sep 08, 2012)
Punting Avg	49.6	King, Alex, vs Texas (Oct 13, 2012)
Long Punt	67	CAMPBELL, Ian, at UTEP (Sept 1, 2012)
Punts inside 20	5	Doerr, Ryan, vs Kansas State (Sep 22, 2012)
Long Punt Return	26	EDWARDS, M., at UTEP (Sept 1, 2012)
Long Kickoff Return	34	Goodwin, Marqui, vs Texas (Oct 13, 2012)
Tackles	13	PILLOW, Jonathan, vs FLORIDA A&M (Sep 08, 2012)
Sacks	1.0	ROBERTSON, Roy, at UTEP (Sept 1, 2012)
	1.0	LITTLE, DeAndre, at UTEP (Sept 1, 2012)
	1.0	REED, Germard, at UTEP (Sept 1, 2012)
	1.0	JACKSON, Bobby, vs FLORIDA A&M (Sep 08, 2012)
	1.0	MAYES, Frances, vs FLORIDA A&M (Sep 08, 2012)
	1.0	SCOTT, Padric, vs FLORIDA A&M (Sep 08, 2012)
	1.0	Tuggle, Justin, vs Kansas State (Sep 22, 2012)
	1.0	Boyd, Javonta, vs Kansas State (Sep 22, 2012)
	1.0	Moore, Brandon, vs Texas (Oct 13, 2012)
Tackles For Loss	3.0	Douglas, Corne., at Texas Tech (Oct 06, 2012)
Interceptions	1	ROBERTS, Devan, vs FLORIDA A&M (Sep 08, 2012)
	1	Zimmerman, Ty, vs Kansas State (Sep 22, 2012)
	1	Byndom, Carring, vs Texas (Oct 13, 2012)

OPPONENT TEAM GAME HIGHS

Rushes44vs Kansas State (Sep 22, 2012)Yards Rushing213vs Kansas State (Sep 22, 2012)Yards Per Rush5.8at UTEP (Sept 1, 2012)TD Rushes2vs Kansas State (Sep 22, 2012)
Yards Per Rush 5.8 at UTEP (Sept 1, 2012)
2 at Texas Tech (Oct 06, 2012)
Pass attempts 41 at Texas Tech (Oct 06, 2012)
Pass completions 26 at Texas Tech (Oct 06, 2012)
Yards Passing 271 at Texas Tech (Oct 06, 2012)
Yards Per Pass 7.1 vs Kansas State (Sep 22, 2012)
TD Passes 2 vs Texas (Oct 13, 2012)
Total Plays 73 at Texas Tech (Oct 06, 2012)
Total Offense 362 vs Kansas State (Sep 22, 2012)
Yards Per Play 5.6 vs Kansas State (Sep 22, 2012)
Points 24 vs Kansas State (Sep 22, 2012)
Sacks By 3 at UTEP (Sept 1, 2012)
3 vs FLORIDA A&M (Sep 08, 2012)
First Downs 21 at Texas Tech (Oct 06, 2012)
Penalties 6 at UTEP (Sept 1, 2012)
6 vs FLORIDA A&M (Sep 08, 2012)
Penalty Yards 50 vs FLORIDA A&M (Sep 08, 2012)
Turnovers 3 at Texas Tech (Oct 06, 2012)
3 vs Texas (Oct 13, 2012)
Interceptions By 1 vs FLORIDA A&M (Sep 08, 2012)
1 vs Kansas State (Sep 22, 2012)
1 vs Texas (Oct 13, 2012)
Punts 10 vs FLORIDA A&M (Sep 08, 2012)
Punting Avg 49.6 vs Texas (Oct 13, 2012)
Long Punt 67 at UTEP (Sept 1, 2012)
Punts inside 205vs Kansas State (Sep 22, 2012)
Long Punt Return 26 at UTEP (Sept 1, 2012)

2012 Oklahoma Football Oklahoma Rushing/Receiving Game-by-Game (as of Oct 14, 2012) All games

RUSHING	No-Yds/TD	UTEP	FAMU	KSU	TTU	UT
Williams, Damie	66-508/6	10-103/1	10-156/4	10-34/0	14-48/0	22-167/1
Whaley,Dom	38-241/1	11-54/0	10-63/1	9-51/0	2-22/0	6-51/0
Clay, Brennan	25-164/3	6-26/0	8-62/2	2-15/0	1-2/0	8-59/1
Millard, Trey	12-99/0	2-6/0	2-30/0	11/0	4-19/0	3-45/0
Finch,Roy	6-61/1	-	5-50/1	1-11/0	-	-
Bell,Blake	28-51/7	3-7/0	52/0	22/1	7-17/2	11-31/4
Stills,Kenny	2-22/0	1-9/0	-	-	1-13/0	-
Shannon, Frank	1-19/0	1-19/0	-	DNP	-	-
Jones,Landry	760/0	319/0	110/0	221/0	-	110/0
RECEIVING	No-Yds/TD	UTEP	FAMU	KSU	TTU	UT
Stills,Kenny	32-381/3	6-121/1	10-120/1	6-60/0	7-43/1	3-37/0
Brown, Justin	20-227/2	4-32/0	2-55/0	6-48/0	3-19/1	5-73/1
Shepard, S.	16-206/1	-	3-48/0	7-108/1	4-41/0	2-9/0
Millard, Trey	11-165/1	2-19/0	-	2-1/0	2-26/0	5-119/1
Williams, Damie	9-112/0	-	-	2-20/0	6-82/0	1-10/0
Metoyer, Trey	12-104/1	4-21/0	3-30/1	3-39/0	-	2-14/0
Saunders, Jalen	2-54/0	DNP	DNP	DNP	DNP	2-54/0
Green, Brannon	3-45/1	1-18/1	1-18/0	1-9/0	-	-
Neal, Durron	2-38/0	-	-	DNP	2-38/0	-
Clay,Brennan	3-35/0	1-10/0	1-11/0	1-14/0	-	-
Bester, L.	3-29/0	-	1-6/0	-	1-10/0	1-13/0
Whaley,Dom	4-14/0	3-1/0	1-13/0	-	-	-
Musil, Marshall	1-12/0	-	1-12/0	DNP	DNP	DNP
Finch,Roy	1-5/0	-	-	-	-	1-5/0

2012 Oklahoma Football Oklahoma Passing Game-by-Game (as of Oct 14, 2012) All games

#12 Jones,Landry	Comp	Att	Int	Pct	Yards	TD L	.ong	Sacked	Effic
UTEP	21	36	0	58.3	222	2	68	3-19	128.47
FLORIDA A&M	19	28	1	67.9	252	2	46	1-10	159.89
Kansas State	28	43	1	65.1	299	1	27	2-20	126.55
Texas Tech	25	40	0	62.5	259	2	38	0-0	133.39
Texas	21	37	1	56.8	321	2	73	1-10	142.06
TOTALS	114	184	3	62.0	1353	9	73	7-59	136.60
#10 Bell,Blake	Comp	Att	Int	Pct	Yards	TD L	.ong	Sacked	Effic
FLORIDA A&M	4	5	0	80.0	61	0	28	2-14	182.48
Texas	1	2	0	50.0	13	0	13	0-0	104.60
TOTALS	5	7	0	71.4	74	0	28	2-14	160.23

2012 Oklahoma Football Oklahoma Total Tackles Game-by-Game (as of Oct 14, 2012) All games

Total Tackles	UA-A	Total	UTEP	FAMU	KSU	TTU	UT
Jefferson, Tony	25-12	37	8-2	0-1	8-6	4-1	5-2
Harris, Javon	18-12	30	5-3	3-1	7-5	2-0	1-3
Colvin,Aaron	16-4	20	4-2	1-1	5-1	6-0	-
Wort,Tom	11-8	19	4-3	3-2	1-3	1-0	2-0
Nelson,Corey	15-4	19	2-2	2-1	3-1	6-0	2-0
Ndulue,Chuka	13-5	18	6-1	1-1	1-3	4-0	1-0
Hurst, Demontre	13-5	18	2-1	3-0	4-1	3-0	1-3
Washington, R.J.	9-8	17	3-3	0-3	1-1	5-0	0-1
McFarland, Jama	7-7	14	1-2	2-1	2-3	-	2-1
Franklin, Aaron	10-4	14	-	5-1	1-1	3-1	1-1
Lynn,Gabe	10-3	13	2-1	1-0	3-0	2-1	2-1
Wilson, Julian	8-5	13	1-1	0-1	0-2	5-1	2-0
Shannon, Frank	7-3	10	-	1-2	DNP	5-1	1-0
King,David	5-5	10	1-3	1-0	2-2	-	1-0
Bird,Jaydan	5-4	9	2-1	2-1	-	-	1-2
Paulsen, Jesse	6-1	7	-	3-0	-	1-0	2-1
Harris,Lamar	5-1	6	1-0	1-1	-	1-0	2-0
Favors, Rashod	4-2	6	3-1	0-1	-	-	1-0
Anderson, M.	5-0	5	-	3-0	DNP	1-0	1-0
Walker,Casey	2-3	5	DNP	DNP	0-2	1-0	1-1
Millard, Trey	2-2	4	1-1	1-1	-	-	-
Phillips, J.	3-0	3	-	3-0	-	-	-
Ibiloye, Joseph	0-2	2	0-1	-	-	0-1	-
Stills,Kenny	2-0	2	-	1-0	1-0	-	-
Onuoha, Mike	1-1	2	DNP	0-1	DNP	-	1-0
Hunnicutt,Mike	2-0	2	1-0	-	-	-	1-0
Lindley, P.L.	2-0	2	DNP	-	DNP	2-0	-
Simon, Gary	2-0	2	DNP	1-0	DNP	1-0	-
Way, Tress	1-0	1	1-0	-	-	-	-
O'Hara, Patrick	0-1	1	-	-	0-1	-	DNP
Everett, Kass	1-0	1	1-0	-	DNP	-	-
Finch,Roy	1-0	1	-	-	-	1-0	-
Bester, L.	1-0	1	-	-	-	-	1-0

2012 Oklahoma Football Oklahoma Sacks Game-by-Game (as of Oct 14, 2012) All games

SACKS	UA-A	Total	UTEP	FAMU	KSU	TTU	UT
King,David	2-0	2.0	1.0-0	-	-	-	1.0-5
McFarland, Jama	2-0	2.0	-	2.0-9	-	-	-
Ndulue,Chuka	1-1	1.5	0.5-0	1.0-1	-	-	-
Shannon, Frank	1-0	1.0	-	-	DNP	1.0-10	-
Anderson, M.	1-0	1.0	-	1.0-4	DNP	-	-
Franklin, Aaron	1-0	1.0	-	1.0-8	-	-	-
Favors, Rashod	1-0	1.0	1.0-5	-	-	-	-
Nelson,Corey	1-0	1.0	-	-	-	1.0-8	-

2012 Oklahoma Football Oklahoma Tackle For Loss Game-by-Game (as of Oct 14, 2012) All games

Nelson,Corey 3-1 3.5 - - 0.5-1 1.0-8 McFarland,Jama 3-0 3.0 - 2.0-9 1.0-1 -	2.0-4
McFarland, Jama 3-0 3.0 - 2.0-9 1.0-1 -	- - 1 F 0
	- 1 F D
Lynn,Gabe 2-0 2.0 2.0-3	1 5 2
Jefferson, Tony 1-2 2.0 0.5-0 -	1.5-3
Ndulue, Chuka 2-0 2.0 - 1.0-1 - 1.0-1	-
Anderson, M. 2-0 2.0 - 1.0-4 DNP -	1.0-1
Washington, R.J. 1-1 1.5 - 0.5-0 - 1.0-6	-
Wort,Tom 1-1 1.5 1.0-5 0.5-1	-
Franklin, Aaron 1-0 1.0 - 1.0-8	-
King,David 1-0 1.0	1.0-5
Shannon, Frank 1-0 1.0 DNP 1.0-10	-
Wilson, Julian 1-0 1.0 1.0-2	-
Harris, Javon 1-0 1.0 1.0-4	-
Favors,Rashod 1-0 1.0 1.0-5	-
Walker, Casey 1-0 1.0 DNP DNP	1.0-4
Bird, Jaydan 0-1 0.5	0.5-1

2012 Oklahoma Football Oklahoma Return Stats Game-by-Game (as of Oct 14, 2012) All games

PUNT RETURNS	No-Yds	UTEP	FAMU	KSU	TTU	UT
Brown, Justin	12-196	3-30	3-102	-	13	5-67
KICK RETURNS	No-Yds	UTEP	FAMU	KSU	TTU	UT
Clay,Brennan	6-178	-	-	2-69	1-13	3-96
Finch,Roy	4-102	-	3-87	-	1-15	-
Millard, Trey	1-13	-	-	1-13	-	-
INT. RETURNS	No-Yds	UTEP	FAMU	KSU	TTU	UT
Colvin, Aaron	2-6	-	-	-	1-6	1-0
Harris, Javon	2-47	-	1-1	-	1-46	-
Jefferson, Tony	1-14	-	-	-	-	1-14
McFarland, Jama	1-13	-	-	-	1-13	-
FUMBLE RETURNS	No-Yds	UTEP	FAMU	KSU	TTU	UT

##	PLAYER	GP-GS	UTEP	FAMU	KSU	TTU	UT
15	Allen,Drew	1/-		XXX			
77	Anderson, M.	4/-	XXX	XXX		XXX	XXX
10	Bell,Blake	5/-	XXX	XXX	XXX	XXX	XXX
1B	Bester, L.	5/-	XXX	XXX	XXX	XXX	XXX
44	Bird, Jaydan	5/-	XXX	XXX	XXX	XXX	XXX
87	Bradley, Derric	1/-		XXX			
19	Brown, Justin	5/5	START	START	START	START	START
2E	Carter, Seth	1/-		XXX			
8D	Caudill, Don	1/-		XXX			
24	Clay,Brennan	5/-	XXX	XXX	XXX	XXX	XXX
14	Colvin, Aaron	5/5	START	START	START	START	START
56	Darlington, Ty	3/-		XXX		XXX	XXX
23	Everett, Kass	4/-	XXX	XXX		XXX	XXX
72	Farniok, Derek	3/-		XXX		XXX	XXX
1F	Favors, Rashod	5/-	XXX	XXX	XXX	XXX	XXX
22	Finch, Roy	5/-	XXX	XXX	XXX	XXX	XXX
25	Franklin, Aaron	5/-	XXX	XXX	XXX	XXX	XXX
31	Franklin,Dan	5/-	XXX	XXX	XXX	XXX	XXX
45	Gastelum, Caleb	2/-	XXX	XXX			
82	Green, Brannon	5/-	XXX	XXX	XXX	XXX	XXX
85	Grissom, Geneo	4/-		XXX	XXX	XXX	XXX
30	Harris, Javon	5/5	START	START	START	START	START
1H	Harris, Lamar	5/-	XXX	XXX	XXX	XXX	XXX
52	Hughes, JP	2/-		XXX			XXX
59	Hughes, Nathan	2/-		XXX			XXX
18	Hunnicutt,Mike	5/-	XXX	XXX	XXX	XXX	XXX
6	Hurst, Demontre	5/5	START	START	START	START	START
5	Ibiloye, Joseph	5/1	START	XXX	XXX	XXX	XXX
64	Ikard,Gabe	5/5	START	START	START	START	START
68	Irwin,Bronson	5/5	START	START	START	START	START
1	Jefferson, Tony	5/5	START	START	START	START	START
69	Johnson,Lane	5/5	START	START	START	START	START
12	Jones,Landry	5/5	START	START	START	START	START
54	Kasitati, Nila	4/-	XXX	XXX	XXX	XXX	
90	King, David	5/5	START	START	START	START	START
40	Lindley, P.L.	3/-		XXX		XXX	XXX
9	Lynn,Gabe	5/4	XXX	START	START	START	START
97	McFarland, Jama	5/5	START	START	START	START	START
88	McNamara, T.	2/1	XXX	START			
17	Metoyer, Trey	5/4	START	START	START	START	XXX
33	Millard, Trey	5/3	START	XXX	XXX	START	START
32	Musil,Marshall	2/-	XXX	XXX			
98	Ndulue,Chuka	5/5	START	START	START	START	START
13	Neal, Durron	4/-	XXX	XXX		XXX	XXX
7	Nelson,Corey	5/4	START	START	START	XXX	START
43	O'Hara,Patrick	4/-	XXX	XXX	XXX	XXX	
43 84	Onuoha, Mike	3/-		XXX		XXX	XXX
04		51-					

##	PLAYER	GP-GS	UTEP	FAMU	KSU	TTU	UT
42	Paulsen, Jesse	5/-	XXX	XXX	XXX	XXX	XXX
80	Phillips, J.	5/-	XXX	XXX	XXX	XXX	XXX
48	Ripkowski, A.	5/1	XXX	XXX	XXX	XXX	START
1A	Saunders, Jalen	1/-					XXX
20	Shannon, Frank	4/-	XXX	XXX		XXX	XXX
74	Shead,Adam	5/5	START	START	START	START	START
3	Shepard, S.	5/1	XXX	XXX	START	XXX	XXX
27	Simon, Gary	3/-		XXX		XXX	XXX
4	Stills,Kenny	5/5	START	START	START	START	START
41	Striker, Eric	5/-	XXX	XXX	XXX	XXX	XXX
91	Tapper, Charles	4/-	XXX	XXX		XXX	XXX
71	Thompson, Tyrus	5/-	XXX	XXX	XXX	XXX	XXX
53	Walker,Casey	3/2			START	XXX	START
11	Washington, R.J.	5/3	START	START	XXX	START	XXX
36	Way, Tress	5/-	XXX	XXX	XXX	XXX	XXX
8	Whaley,Dom	5/3	START	START	START	XXX	XXX
2W	Williams, Damie	5/2	XXX	XXX	XXX	START	START
79	Williams,Daryl	5/5	START	START	START	START	START
2	Wilson, Julian	5/1	XXX	XXX	XXX	START	XXX
50	Woods,Austin	5/-	XXX	XXX	XXX	XXX	XXX
21	Wort,Tom	5/5	START	START	START	START	START

2012 Oklahoma Football Oklahoma By-Quarter Statistics (as of Oct 14, 2012) All games

3rd-Down Conversions

Date	Opponent		Score	Over	all	1st C	Ωtr	2nd C	Ωtr	3rd C	2tr	4th C	Ωtr	Overtir	ne
Sept 1, 2012	at UTEP	W	24-7	5-16	31.2	1-4	25.0	1-4	25.0	0-4	0.0	3-4	75.0		
Sep 08, 2012	FLORIDA A&M	W	69-13	7-10	70.0	0-2	0.0	4-5	80.0	1-1	100.0	2-2	100.0		
Sep 22, 2012	KANSAS STATE	L	19-24	4-10	40.0	1-3	33.3	1-3	33.3	0-1	0.0	2-3	66.7		
Oct 06, 2012	at Texas Tech	W	41-20	8-14	57.1	3-4	75.0	2-3	66.7	2-3	66.7	1-4	25.0		
Oct 13, 2012	vs Texas	W	63-21	11-18	61.1	2-4	50.0	5-6	83.3	2-5	40.0	2-3	66.7		
	Oklahoma			35-68	51.5	7-17	41.2	13-21	61.9	5-14	35.7	10-16	62.5	0-0	0.0
	Opponents			26-74	35.1	6-19	31.6	7-19	36.8	3-16	18.8	10-20	50.0	0-0	0.0
					4th-I	Down Co	onversio	ns							
Date	Opponent		Score	Over	all	1st C	2tr	2nd C	Dtr	3rd C	2tr	4th C	Ωtr	Overtir	ne
Sept 1, 2012	at UTEP	W	24-7	1-1	100.0	0-0	0.0	0-0	0.0	1-1	100.0	0-0	0.0		
Sep 08, 2012	FLORIDA A&M	W	69-13	0-0	0.0	0-0	0.0	0-0	0.0	0-0	0.0	0-0	0.0		
Sep 22, 2012	KANSAS STATE	L	19-24	0-0	0.0	0-0	0.0	0-0	0.0	0-0	0.0	0-0	0.0		
Oct 06, 2012	at Texas Tech	W	41-20	0-0	0.0	0-0	0.0	0-0	0.0	0-0	0.0	0-0	0.0		
Oct 13, 2012	vs Texas	W	63-21	1-1	100.0	1-1	100.0	0-0	0.0	0-0	0.0	0-0	0.0		
	Oklahoma			2-2	100.0	1-1	100.0	0-0	0.0	1-1	100.0	0-0	0.0	0-0	0.0
	Opponents			1-5	20.0	0-0	0.0	0-1	0.0	1-2	50.0	0-2	0.0	0-0	0.0
					Tin	ne of Po	ssessio	n							
Date	Opponent		Score		Overall		1st Qtr	:	2nd Qtr		3rd Qtr		4th Qtr	Ov	ertime
Sept 1, 2012	at UTEP	W	24-7		31:37		6:36		6:56		8:49		9:16		
Sep 08, 2012	FLORIDA A&M	W	69-13		28:37		4:46		7:42		7:46		8:23		
Sep 22, 2012	KANSAS STATE	L	19-24		25:13		7:32		5:44		7:22		4:35		
Oct 06, 2012	at Texas Tech	W	41-20		29:38		5:07		7:52		9:07		7:32		
Oct 13, 2012	vs Texas	W	63-21		37:02		10:22		10:44		9:28		6:28		
	Oklahoma		Total		152:07		34:23		38:58		42:32		36:14		0:00
			Avg.		30:25		6:52		7:47		8:30		7:14		0:00
	Opponents		Total		147:53		40:37		36:02		32:28		38:46		0:00
			Avg.		29:34		8:07		7:12		6:29		7:45		0:00

2012 Oklahoma Football Oklahoma Red-Zone Results (as of Oct 14, 2012) All games

Oklahoma Inside Opponent Red-Zone

				Times	Times	Total		Rush	Pass	FGs		Failed	to sco	re inside	RZ	
Date	Opponent		Score	In RZ	Scored	Pts	TDs	TDs	TDs	Made	FGA	Down	Int	Fumb	Half	Game
Sept 1, 2012	at UTEP	W	24-7	1	1	7	1	0	1	0	0	0	0	0	0	0
Sep 08, 2012	FLORIDA A&M	W	69-13	9	9	62	9	7	2	0	0	0	0	0	0	0
Sep 22, 2012	KANSAS STATE	L	19-24	5	4	19	2	1	1	2	0	0	0	1	0	0
Oct 06, 2012	at Texas Tech	W	41-20	6	6	34	4	2	2	2	0	0	0	0	0	0
Oct 13, 2012	vs Texas	W	63-21	8	8	47	6	5	1	2	0	0	0	0	0	0
	Totals			29	28	169	22	15	7	6	0	0	0	1	0	0

28 of 29 (96.6%)

Opponents Inside Oklahoma Red-Zone

				Times	Times	Total		Rush	Pass	FGs	Failed to score inside RZ					
Date	Opponent		Score	In RZ	Scored	Pts	TDs	TDs	TDs	Made	FGA	Down	Int	Fumb	Half	Game
Sept 1, 2012	at UTEP	W	24-7	1	0	0	0	0	0	0	1	0	0	0	0	0
Sep 08, 2012	FLORIDA A&M	W	69-13	0	0	0	0	0	0	0	0	0	0	0	0	0
Sep 22, 2012	KANSAS STATE	L	19-24	3	3	17	2	2	0	1	0	0	0	0	0	0
Oct 06, 2012	at Texas Tech	W	41-20	3	3	17	2	2	0	1	0	0	0	0	0	0
Oct 13, 2012	vs Texas	W	63-21	1	1	6	1	0	1	0	0	0	0	0	0	0
	Totals			8	7	40	5	4	1	2	1	0	0	0	0	0
	7 of 0 (07 C0/)															

7 of 8 (87.5%)

Oklahoma (4 - 1 - 0)

Thru: 10/13/2012 - Week 7

2012 SCHEDULE AND RESULTS 4-1 W-2

TEAM RANKINGS 120 teams ranked in Football Bowl Subdivision 10 teams ranked in the Big 12 Conference nal Actual National Actual Conf

	• =	• • •		Long Schinde
Catego		2-1	Big 12 Conference Record	
Rushing O	W	24 - 7	@ UTEP *	Sat 09/01/2012
Passing Of				
Total Off	W	69 - 13	FLORIDA A&M	Sat 09/08/2012
Scoring Of	L	19 - 24	KANSAS ST.	Sat 09/22/2012
Rushing De	W	41 - 20	@ Texas Tech	Sat 10/06/2012
Pass Efficiency	W	63 - 21	TEXAS ^	Sat 10/13/2012
Total Def			KANSAS	Sat 10/20/2012
Scoring De			NOTRE DAME	Sat 10/27/2012
Net Punt			@ Iowa St.	Sat 11/03/2012
Punt Ret				
Kickoff Re			BAYLOR	Sat 11/10/2012
Turnover M			@ West Virginia	Sat 11/17/2012
Pass Defe			OKLAHOMA ST.	Sat 11/24/2012
Passing Effi			@ TCU	Sat 12/01/2012
Sacks	eutral Site	e ^ Ne	CAPS * Night Gam	HOME GAME IN
Tackles For			OT Overtime Game	

Category	National Rank	Actual	National Leader	Actual	Conf Rank	Big 12 Conference Leader	Actual
Rushing Offense	21	221.00	Army	385.17	3	Oklahoma St.	263.20
Passing Offense	32	285.40	Baylor	398.40	5	Baylor	398.40
Total Offense	15	506.40	Oklahoma St.	601.40	5	Oklahoma St.	601.40
Scoring Offense	9	43.20	Louisiana Tech	53.83	4	Oklahoma St.	48.60
Rushing Defense	40	128.80	Alabama	55.33	5	TCU	95.50
Pass Efficiency Defense	9	98.58	Alabama	80.99	2	Texas Tech	96.58
Total Defense	14	300.20	Alabama	181.17	2	Texas Tech	243.00
Scoring Defense	20	17.00	Alabama	7.50	4	TCU	14.50
Net Punting	67	36.57	Texas A&M	44.71	7	Oklahoma St.	43.23
Punt Returns	10	16.33	Boston College	31.33	3	Kansas St.	29.67
Kickoff Returns	13	26.64	Rutgers	38.00	2	TCU	27.14
Turnover Margin	60	.00	Rutgers	2.17	6	Kansas St.	1.67
Pass Defense	11	171.40	Alabama	125.83	2	Texas Tech	143.67
Passing Efficiency	53	137.47	Baylor	177.58	8	Baylor	177.58
Sacks	76	1.80	Tulsa	4.71	7	TCU	2.67
Tackles For Loss	T-90	5.00	Tulsa	9.86	8	Texas	8.17
Sacks Allowed	62	1.80	Air Force	.00	8	Oklahoma St.	.40

PLAYER RANKINGS Player must have played in 75% of team's games Summary of the top 100 national leaders and top 25 conference leaders 15 categories ranked

Category	Player	National Rank	Actual	National Leader	Actual	Conf Rank	Big 12 Conference Leader	Actual
Rushing	Damien Williams	30	101.60	Jefferson (Nevada)	162.86	2	Randle (Oklahoma St.)	122.80
	Dominique Whaley		48.20			14		
	Brennan Clay		32.80	(R)		24		
Passing Efficiency (Min. 15 Att./Game)	Landry Jones	53	136.60	Smith (West Virginia)	180.80	9	Smith (West Virginia)	180.80
Total Offense	Landry Jones	42	258.60	Florence (Baylor)	404.40	5	Florence (Baylor)	404.40
	Damien Williams		101.60			13		
	Dominique Whaley		48.20			25		
Receptions Per Game	Kenny Stills	35	6.40	Austin (West Virginia)	11.17	4	Austin (West Virginia)	11.17
	Justin Brown	i	4.00			T-14		
	Sterling Shepard	i	3.20			19	Conference Leader Randle (Oklahoma St.) Smith (West Virginia) Florence (Baylor)	
Receiving Yards Per Game	Kenny Stills	48	76.20	Williams (Baylor)	166.00	5	Williams (Baylor)	166.00
	Justin Brown		45.40			20	Randle (Oklahoma St.) I I I Smith (West Virginia) Florence (Baylor) Florence (Baylor) I Austin (West Virginia) I Austin (West Virginia) I Villiams (Baylor) I Verrett (TCU) I Perry (TCU) I Brown (Oklahoma St.) Bailey (West Virginia) I Austin (West Virginia) I Austin (West Virginia) I I I I I I I <td></td>	
	Sterling Shepard		41.20			23		
Interceptions	Aaron Colvin	T-36	.40	Poyer (Oregon St.)	1.00	T-5	Verrett (TCU)	.67
	Javon Harris	T-36	.40			T-5	Conference Leader Randle (Oklahoma St.) Randle (Oklahoma St.) Smith (West Virginia) Florence (Baylor) Florence (Baylor) Mustin (West Virginia) Williams (Baylor) Verrett (TCU) Perry (TCU) Brown (Oklahoma) Austin (West Virginia) Sharp (Oklahoma St.) Bailey (West Virginia) Austin (West Virginia) Fields (TCU) Fields (TCU) Hager (Baylor)	
12	Tony Jefferson	i	.20			T-21		
10	Jamarkus McFarland		.20			T-21		
Punting (Min. 3.6 Punts/Game)	Tress Way	T-36	42.50	Sellwood (Utah)	48.40	3	Perry (TCU)	47.33
Punt Returns (Min. 1.2 Ret./Game)	Justin Brown	10	16.33	Jarrett (Virginia Tech)	20.22	1	Brown (Oklahoma)	16.33
Kickoff Returns (Min. 1.2 Ret./Game)	Brennan Clay	10	29.67	Archer (Kent St.)	47.73	3	Austin (West Virginia)	32.56
Field Goals	Mike Hunnicutt	29	1.40	Baer (LaLafayette)	2.40	2	Sharp (Oklahoma St.)	1.80
Scoring	Mike Hunnicutt	28	9.20	Bailey (West Virginia)	14.00	5	Bailey (West Virginia)	14.00
	Blake Bell	T-51	8.40			T-10		
	Damien Williams	T-92	7.20			T-16		
All-Purpose Runners	Damien Williams	T-53	124.00	Archer (Kent St.)	229.17	6	Austin (West Virginia)	197.83
	Justin Brown		84.60			15		
	Kenny Stills		80.60			17		
	Brennan Clay		75.40			20		
Sacks	Jamarkus McFarland		.40	Crichton (Oregon St.)	1.60	T-11	Fields (TCU)	1.08
	Frank Shannon		.25			T-25		
	Marquis Anderson	i Ti	.25			T-25		
Tackles	Tony Jefferson	i	7.40	Hitchens (Iowa)	13.00	12	Hager (Baylor)	12.20
	Javon Harris		6.00			T-21		
Tackles For Loss	Corey Nelson		.70	Mack (Buffalo)	2.50	T-18	Fields (TCU)	1.92

T=tied at this ranking