7 NATIONAL CHAMPIONSHIPS | 27 BOWL CHAMPIONSHIPS | 43 CONFERENCE CHAMPIONSHIPS | 7 BIG 12 CHAMPIONSHIPS | 33 10-WIN SEASONS

OKLAHOMA

Oklahoma Football Media Contacts

Pete Moris, Assistant Athletics Director - Communications 0: (405) 325-0096 | E: pmoris@ou.edu Karl Anderson, Assistant Director 0: (405) 325-8571 | E: karl.anderson@ou.edu Jordan Christiansen, Graduate Assistant 0: (405) 325-8413 | E: jordanc@ou.edu

153 FIRST-TEAM ALL-AMERICANS | 454 FIRST-TEAM ALL-CONFERENCE SELECTIONS | 5 HEISMAN WINNERS | 64 NATIONAL AWARD RECIPIENTS

2012 Oklahoma Schedule

| Date | Opponent | Tim | e/Result | TV |
|----------|----------------------|-----|----------|-----|
| 9/1/12 | at UTEP | W | 24-7 | FSN |
| 9/8/12 | FLORIDA A&M | W | 69-13 | PPV |
| 9/22/12 | #15 KANSAS ST. | L | 24-19 | FOX |
| 10/6/12 | at Texas Tech | W | 41-20 | ABC |
| 10/13/12 | vs. Texas* | W | 63-21 | ABC |
| 10/20/12 | KANSAS | W | 52-7 | FSN |
| 10/27/12 | #5 NOTRE DAME | L | 30-13 | ABC |
| 11/3/12 | at Iowa State | | 11 a.m. | ABC |
| 11/10/12 | BAYLOR | | TBA | TBA |
| 11/17/12 | at West Virginia | | TBA | TBA |
| 11/24/12 | OKLAHOMA ST. | | TBA | TBA |
| 12/1/12 | at TCU | | TBA | TBA |
| | | | | |

* - Cotton Bowl (Dallas, Texas)

All times Central, home games in all caps

FOLLOW THE GAME

Television (ABC)

| Mike Patrick | play-by-play |
|------------------|--------------|
| Ed Cunningham | analyst |
| Jeannine Edwards | sideline |

Sooner Sports TV - Saturdays Sooner Sports Gameday 10 a.m.

Official pregame show on FS Oklahoma Sooner Sports Overtime After game

Official postgame show on FS Oklahoma

Radio (Sooner Network)

Flagship: KOKC AM-1520 Sirius/XM - 117/202 (ISU broadcast) Internet: SoonerSports.com (subscription) Toby Rowland.....play-by-play Merv Johnson....analyst Chris Planksideline Dusty Dvoracek/Teddy Lehmansideline analysts pre/postgame hosts

Twitter

@SoonerSportscom
@SoonerSportsTV

@OU_Football @OUontheAir


STAT OF THE WEEK



Oklahoma has won 20 consecutive trips to Ames, dating to a 41-0 victory at lowa State (11/10/62).




Support provided to OU Athletics Communications by STATS, LLC.



The Game At A Glance

| Date:Saturday, Nov. 3, 2012 |
|-----------------------------|
| Time: |
| Location: Ames, Iowa |
| Venue:Jack Trice Stadium |
| Surface:Grass |
| Capacity: 55,000 |
| Series: OU leads, 69-5-2 |
| |



The Oklahoma-Iowa State Match-Up

- Oklahoma is coming off a 30-13 loss vs. Notre Dame (10/27), while ISU registered a 35-21 win vs. Baylor (10/27).
- Head coach Bob Stoops owns 144 career victories and can tie Bud Wilkinson (145) for second on the all-time Oklahoma
 victory list behind Barry Switzer (157) with a win vs. Iowa State.
- OU's two losses have come against No. 3 Kansas State (8-0) and No. 4 Notre Dame (8-0), a pair of top-three teams in the BCS Standings that are a combined 16-0. ISU's three losses have come against foes that are a combined 19-4.
- The Sooners are currently No. 14 in the AP Poll and No. 12 in both the USA Today Coaches' Poll and BCS standings.
 Dating back to 2004, the Sooners are 19-0 in games immediately following a regular season loss.
- The Sooners have won 13 straight contests vs. ISU, including a 7-0 mark under Stoops. OU posted a 26-6 home win last year (11/26/11). Iowa State's last victory over OU was a 33-31 decision in Norman (10/20/90).
- WR Jalen Saunders tied Ryan Broyles for the single-game OU receptions record with a 15-catch, 181-yard performance vs. Notre Dame (10/27). Broyles originally set the mark with a 15 catches in a 51-0 win vs. ISU (10/16/10).

Sooners Seek to Extend Big 12 Winning Streak

- The Sooners have won three straight Big 12 games, while lowa State is looking to post consecutive conference wins.
- OU has outscored its last three conference opponents by a 156-48 margin (52.0-16.0 ppg).
- Oklahoma has outgained its last three Big 12 foes in total yardage (1,454-958), rushing (557-348) and passing (897-610), while posting a +6 (9 takes/3 gives) turnover differential. OU forced three takeaways in each of those games.
- The Sooners have outscored their opponents by a 98-15 margin in the first half of their last three Big 12 games.
- The Sooners are averaging 484.7 ypg of total offense over their last three Big 12 outings.
- QB Landry Jones is 65-105 for 871 yards with seven TDs and one INT (151.7 rating) in Big 12 play this season.

More Key Stats on Oklahoma-Iowa State Contest

- Oklahoma is the only FBS team to rank in the top five in both KO return avg (3rd 29.1) and punt ret. avg. (5th 17.9). ISU ranks 119th in KO return avg. (15.2) and is 94th in opp. KO return avg. (23.63). The Cyclones are ninth in punt return avg. (16.1) and are 41st in opp. punt ret. avg. (6.0).
- The Sooners are tied for third in the NCAA in Red Zone scoring efficiency at 94.6% (35 of 37) and are seventh in scoring offense (40.1 ppg). The Cyclones are 26th in the nation in scoring defense (19.8 ppg).
- OU's defense is tied for ninth in the NCAA in first downs allowed per game (16.0).
- QB Landry Jones owns a 34-10 (.773) record as a starter, the most victories of any QB in OU history.
- Jones is 52-77 for 590 yards, three TDs and two INTs in two career wins vs. ISU. He completed 30 of 34 passes for 334 yards with three TDs and no INTs (199.9 rating) in a 52-0 victory vs. ISU (10/16/10).
- Oklahoma is 40-10 in the month of November under Stoops.

OU Dominance vs. Iowa State During the Stoops Era

- The Sooners are 57-1 under Stoops when allowing 10 points or less, including a 7-0 mark vs. lowa State. Dating back to a 31-10 OU win vs. ISU (11/13/99) Stoops' first vs. ISU the Cyclones are 2-33 overall when held to 10 points or less.
 In those seven games under Stoops, OU has outscored ISU 262-42 (37.4 6.0 ppg). OU has outgained ISU in total yards
 - (476.9 210.4 avg.), passing yards (249.0 135.4 avg.) and rushing yards (227.9 75.0 avg).
- ISU has been held under 100 team rushing yards and under 150 team pass yards in six of its past seven games vs. OU.
 Oklahoma has completed 153-243 passes (63.0%) for 1,743 yards with 13 TDs and five INTs (136.8 rating) in the last
- Oklanoma has completed 153-243 passes (63.0%) for 1,743 yards with 13 IDs and five INIs (136.8 rating) in the last seven OU-ISU meetings, while ISU has completed 90-196 passes for 948 yards with three TDs and 11 INTs (80.4 rating).



Oklahoma vs. lowa State (11/3/12)

QUICK FACTS

| | 00 | lowa State |
|---------------------|----------------|----------------|
| Location | Norman, OK | Ames, Iowa |
| Founded | 1890 | 1858 |
| Enrollment | 30,754 | 31,040 |
| Nickname | Sooners | Cyclones |
| Colors | Crimson, Cream | Cardinal, Gold |
| Conference | Big 12 | Big 12 |
| Stadium Capacity | 82,112 | 55,000 |
| All-time Record | 826-308-53 | 503-599-46 |
| Bowls (Record) | 45 (27-17-1) | 11 (3-8) |
| Lettermen Ret/Lost | 46/19 | 44/22 |
| 2011 Record | 10-3 | 6-7 |
| 2011 Conf. Record | 6-3 | 3-6 |
| 2011 Conf. Finish | 4th | 8th |
| 2011 Final AP Ranki | ng 16th | N/A |

TEAM COMPARISON (GAMES THROUGH 10/27)

| | OU | ISU |
|-----------------------------|----------|----------|
| Scoring Offense Per Game | 40.1 | 25.0 |
| Scoring Defense Per Game | 17.4 | 19.8 |
| First Downs Per Game | 24.0 | 20.0 |
| Rushing Yards Per Game | 173.3 | 141.9 |
| Rushing Defense Per Game | 149.1 | 135.1 |
| Passing Yards Per Game | 300.6 | 227.5 |
| Passing Defense Per Game | 167.0 | 267.4 |
| Total Offense Per Game | 473.9 | 369.4 |
| Total Defense Per Game | 316.1 | 402.5 |
| Int. thrown/Opp Int. Thrown | 4/8 | 12/10 |
| Sacks by/Allowed | 14/12 | 14/9 |
| Third Down Off./Def. | 48%/40% | 40%/38% |
| Red Zone Off./Def. | 95%/73% | 73%/77% |
| Kickoff Return Avg. | 29.1 | 15.2 |
| Punt Return Avg. | 17.9 | 16.1 |
| Fum. Lost/Gained | 5/2 | 6/9 |
| Penalties/Yds per game | 5.7/45.1 | 6.5/40.6 |
| Field Goals | 10-11 | 5-8 |

NCAA RANKING COMPARISON

(GAMES THROUGH 10/27)

| | 00 | ISU |
|---------------------|--------|--------|
| Scoring Offense | 7th | 83rd |
| Scoring Defense | 16th | 26th |
| First Downs | T-25th | T-76th |
| First Downs Defense | T-9th | T-55th |
| Rushing Yards | 50th | 81st |
| Rushing Defense | 53rd | 37th |
| Passing Yards | 20th | 68th |
| Passing Defense | 11th | 101st |
| Total Offense | 20th | 87th |
| Total Defense | 17th | 65th |
| Sacks | T-66th | T-70th |
| Sacks Allowed | T-55th | 23rd |
| Turnover Margin | T-53rd | T-56th |
| Third Down Offense | 20th | T-64th |
| Third Down Defense | 65th | T-50th |
| Red Zone Offense | T-3rd | T-98th |
| Red Zone Defense | T-21st | T-38th |
| Kickoff Return Avg. | 3rd | 119th |
| Punt Return Avg. | 5th | 9th |



Offense

Defense

Special Teams

Sooners

5-2 on the season. The Sooners remain 3-1 in the Big 12.

A balanced offensive attack has been the name of the game for

the Sooners in 2012 as they rank seventh nationally in scoring,

20th in passing yards and 50th in rushing yards. Junior running

back Damien Williams leads the team and ranks third in the

Big 12 with 83.0 rushing yards per game. Senior guarterback

Landry Jones has completed 64 percent of his passes with 12

touchdowns and four interceptions. Junior wide receiver Kenny

Stills has been his top target, recording 45 catches for 557 yards

Oklahoma boasts the No. 17 defense in the nation through

addition, the 17.4 points per game allowed is 16th in the

country. OU's passing defense ranks 11th in the country,

yielding just 167.0 yards per game. OU has forced nine

turnovers in the past four games, with seven coming off

Sophomore Michael Hunnicutt has made 10-11 field goals in

2012, while senior punter Tress Way is averaging 42.7 yards per

kick. Justin Brown is second in the nation averaging 19.0 yards

per punt return, while Roy Finch's 35.7 average on kick returns

would rank third if he had enough returns to qualify.

seven games, giving up 316.1 yards of offense per contest. In

and four touchdowns through seven games.

interceptions and two via fumble recoveries.

Oklahoma had its three-game win streak

snapped with a 30-13 loss to No. 5 Notre

THE TEAMS AT A GLANCE



Iowa State Cyclones

Iowa State halted a two-game losing streak with a 35-21 victory over Baylor (10/27). The win moved the

Cyclones to 5-3 on the season and 2-3 within the Big 12.

Offense

lowa State holds the 68th-best passing offense and 81st-best rushing offense in the nation. Combined, they make up the No. 87 total offense, averaging 369.4 yards per game. Quarterback Steele Jantz is completing 67 percent of his passes with 12 touchdowns and eight interceptions. Wide receiver Aaron Horne leads the team with 34 catches for 316 yards, while Josh Lenz and Ernst Brun each have four receiving touchdowns. Shontrelle Johnson and James White have each rushed for over 300 yards.

Defense

The Cyclones have been strong against the run in 2012, yielding just 135.1 yards per game to rank 37th in the country. However, the passing defense ranks 101st as ISU gives up 267.4 yards per contest. Linebacker Jake Knott leads the team and is second in the conference with 9.9 tackles per game. He is also tied for the team lead with 6.0 TFLs on the year. Defensive back Jacques Washington has a team-high three interceptions.

Special Teams

Category

Rush Yards

Receptions

Rec. Yards

Interceptions

Punting Avg.

Punt Ret. Avg.

KO Ret. Avg.

Tackles

Touchdowns

Pass Eff. Rating

Kirby Van Der Kamp is averaging 42.9 yards per punt, while kicker Edwin Arceo has made 5-8 field goals and 23-26 extra points. Aaron Horne averages 17.7 yards per punt return, which would rank fifth in the nation if he had enough returns to qualify. The Cyclones rank 119th of 120 FBS teams with an average of 15.2 yards per kick return.

IOWA STATE LEADERS

Total

4

343

34

316

79

3

42.9

17.7

19.0

133.5

Plaver

Brun/Lenz

Johnson

Jantz

Horne

Horne

Knott

Horne

West

Washington

Van Der Kamp

| OKLAHOMA LEADERS | |
|-------------------------|--|
|-------------------------|--|

| Category | Player | Total |
|------------------|----------------|-------|
| Touchdowns | Bell | 9 |
| Rush Yards | Dami. Williams | 581 |
| Pass Eff. Rating | Jones | 139.9 |
| Receptions | Stills | 45 |
| Rec. Yards | Stills | 557 |
| Tackles | Jefferson | 59 |
| Interceptions | J. Harris | 4 |
| Punting Avg. | Way | 42.7 |
| Punt Ret. Avg. | J. Brown | 19.0 |
| KO Ret. Avg. | Finch | 35.7 |

PLAYERS TO WATCH



WR Jalen Saunders The junior transfer from Fresno State had a breakout game against Notre Dame (10/27), tying the school record for receptions with 15 and setting a school record with 8 receptions in one quarter.



LB Jake Knott Linebacker Jake Knott has a Big 12-best 79 tackles on the season. He has posted at least 11 stops in each of the last four games, including a season-high 13 against TCU (10/6).

OU-ISU SERIES (69-5-2) (STOOPS ERA AT OU, 7-0)

| Date | Result | Of Note |
|----------|----------|---|
| 11/13/99 | W, 31-10 | Griffin, Skinner each rush for 100+ yards |
| 10/16/02 | W, 49-3 | Griffin, Jones each run for two TDs |
| 10/04/03 | W, 53-7 | White throws for 384 yards, 5 TDs |
| 10/14/06 | W, 34-3 | Peterson tallies 183 yards, 2 TDs |
| 10/20/07 | W, 17-7 | Brown runs for two TDs |
| 10/16/10 | W, 52-0 | Murray sets OU record for career TDs |
| 11/26/11 | W, 26-6 | Bell with 2 Rush TDs, ISU held to 245 total yards |
| | | |



FANTASTIC FOUR

Oklahoma is the only program in history to have four coaches with 100 or more wins. Head coach Bob Stoops has joined the Oklahoma coaching legends and is looking now to move up the ranks. Stoops is two wins away from passing Bud Wilkinson, one of two College Football Hall of Famers in front on the list.

| 157 | . Barry Switzer | |
|-----|-----------------|------------|
| 145 | . Bud Wilkinson | 1947-63 |
| 144 | BOB STOOPS | 1999-pres. |
| 122 | . Bennie Owen | 1905-26 |

ACTIVE WIN LIST

Head coach Bob Stoops is one of the winningest active head coaches in college football with at least 10 years experience (games at FBS schools only).

By Percentage

| 331 (113-23) | . Urban Meyer | Ohio State |
|--------------|------------------|------------|
| 800 (144-36) | .BOB STOOPS | OKLAHOMA |
| 776 (114-33) | . Gary Patterson | TCU |
| 743 (113-39) | . Mark Richt | Georgia |
| 733 (110-40) | . Les Miles | LSU |

By Total Wins

| 227 | . Mack Brown | Texas |
|-----|------------------|----------------|
| 213 | . Frank Beamer | Virginia Tech |
| 204 | . Steve Spurrier | South Carolina |
| 167 | . Bill Snyder | Kansas State |
| 162 | . Gary Pinkel | Missouri |
| 149 | . Nick Saban | Alabama |
| 144 | .BOB STOOPS | .OKLAHOMA |

By Wins Per Year

| 10.7 | BOB STOOPS | OKLAHOMA |
|------|----------------|------------|
| 10.4 | Urban Meyer | Ohio State |
| 9.9 | Gary Patterson | TCU |
| 9.6 | Mark Richt | Georgia |
| 9.4 | Les Miles | LSU |
| | | |

PILING UP WINS FAST

Taking the head coaching reins for the first time when joining the Sooners in 1999, Bob Stoops won more games through his first 10 seasons than any other coach in the modern era:

| George Woodruff, Penn | 124 | 1892-01 |
|-------------------------|-----|---------|
| BOB STOOPS, OKLAHOMA | 109 | 1999-08 |
| Urban Meyer, multiple | 104 | 2001-10 |
| Paul Johnson, multiple | 99 | 1997-06 |
| Barry Switzer, Oklahoma | 98 | 1973-82 |

COACHING LONGEVITY

Only three active FBS coaches have been at their schools for more consecutive seasons than Bob Stoops at OU.

| Frank Beamer | Virginia Tech | 1987 |
|----------------|---------------|------|
| Larry Blakeney | Troy | 1991 |
| Mack Brown | Texas | 1998 |
| BOB STOOPS | OKLAHOMA | 1999 |
| Kirk Ferentz | Iowa | 1999 |



THE HEAD COACHES

Bob Stoops Oklahoma

Last season, Oklahoma registered its 10th 10-win season under Stoops. In 2010 Oklahoma won its seventh Big 12 title, all of which have come under the current head coach. Stoops didn't arrive

at OU until the Big 12 was three years old, but already he has coached the program to more than twice as many championships as any other school in the league.

Stoops won a national crown in 2000, just his second season in Norman, and has led the Sooners to a school-record 13 consecutive bowl games, including eight of the BCS variety.

Along the way, he has picked up 17 coach of the year citations, including eight on the national level (only five coaches nationally have won more conference coach of the year awards), and watched five assistant coaches move into Football Bowl Subdivision head coaching positions.

Stoops can claim 144 victories (he reached 100 victories faster than any coach in college football history) and has a 45-20 mark against opponents ranked among the Associated Press top 25.

Two Heisman winners and five Heisman finalists have been characteristic of the talent Stoops and his staff have attracted. The offenses have been among the best in college football history (the 2008 team was the first to score 60 or more points in five straight games en route to scoring an NCAA record 716 points).

The defense has been stingy and is the only program to produce two players who won the Thorpe and Nagurski Awards in the same season.

Stoops has been characterized as a grounded family man, big-game coach, relentless recruiter, strong leader and a person with uncommon perspective.

The son of a coach, Stoops was a four-year starter at lowa. He began his coaching career in 1983 as a volunteer in the Hawkeye program under Hayden Fry, working through the ranks until he became co-defensive coordinator at Kansas State (1991-95). There he played a key role in one of the most impressive turnarounds in college football history while serving on Bill Snyder's staff.

Eventually, he left for Florida and a three-year stint as Steve Spurrier's defensive coordinator. It was with the Gators, and a national championship team in 1996, that the spotlight found Stoops and made him one of the hottest names in the profession.

STOOPS SUMMARY

| OU Head Coach 14th S | eason, 144-36 (.800) |
|------------------------------|----------------------|
| Big 12 Record | |
| Bowl Game Record | |
| Home Record | |
| Away Record | 40-18 (.690) |
| Neutral Record | 25-13 (.658) |
| vs. Ranked Opponents | 45-21 (.682) |
| vs. Non-Conference Opponents | 51-13 (.797) |
| vs. Iowa State | |
| Alma Mater | lowa (1983) |
| | |



Paul Rhoads Iowa State

Paul Rhoads is in his fourth season as a head coach (23-23), all of which have come at lowa State.

The historical significance of Rhoads' success in his first lowa State season was underscored by his place as the first Cyclone football coach to win seven games (7-6) in his initial campaign since 1907. He was the first coach in lowa State's history to post a winning record in his initial Cyclone season since 1931.

The 2010 season started just as the 2009 campaign had, with lowa State picked for the cellar of the Big 12 North Division. The Cyclones, however, were a 2010 overtime loss against No. 9 Nebraska away from a second-straight bowl season despite playing the nation's toughest schedule. Iowa State finished tied for third in the Big 12 North.

The 2011 season was highlighted by an upset of undefeated, No. 2 Oklahoma State. Coming into the game lowa State had an all-time 0-56-2 record against teams ranked among the top six spots on the AP poll. For the first time in school history, more than 50,000 fans flocked to Jack Trice Stadium for every home game in 2011. The final home average attendance figure of 53,647 was an all-time record.

Rhoads coordinated the Pitt defense for eight seasons (2000-07) before moving to Auburn in the same role in 2008.

His resume includes a 2004 Big East Conference championship with the Panthers. Five of the defenses he coordinated ranked in the nation's Top 30 for scoring and three in the NCAA's Top 12 for fewest yards allowed. His aggressive philosophy allowed Pitt to score 10 defensive touchdowns from 2004-06.

Rhoads' last two defenses (Auburn in 2008 and Pitt in 2007) before coming to Ames ranked 15th nationally in scoring defense and fifth in total defense, respectively. The Sporting News named him the best defensive coordinator in the Big East Conference.

Rhoads earned a bachelor's degree in economics in 1989 at Missouri Western and was the recipient of the Chris Faros Scholarship, which honors the football team's top senior student-athlete. Rhoads added a master's degree from Utah State in 1991.

RHOADS SUMMARY

| Iowa State Head Coach | 4th Season, 23-23 (.500) |
|-----------------------|--------------------------|
| Overall Head Coach | 4th Season, 23-23 (.500) |
| Big 12 Record | 11-19 (.367) |
| Bowl Game Record | 1-1 (.500) |
| vs. OU | 0-2 (.000) |
| Alma Mater | Missouri Western (1989) |



THE LAST TIME VS. IOWA STATE

| 11.26.11 • Gayl | ord Fam | nily - | Okla | homa N | Aemorial S | tadium (84,3 | 26) • Norn | nan, Okla. |
|---|--|------------------|-----------------|---|-------------------------------|---|--|----------------|
| ANT | 32 | 0 | Wā | a Sta | te | | | 6 |
| Grift C | | #1 | 2 | <u>Okla</u> | homa | | | 26 |
| NORMAN, Okla Landry Jones threw for 256 yards, Blake Bell punched in two short touchdown runs and the Sooners limited Iowa State to a season-low 245 yards in a 26-6 victory. | | | | | | | | |
| | Rebounding after allowing a school-record 616 yards allowed in a 45-38 loss at Baylor, Oklahoma only let the Cyclones score after James Winchester's snap sailed over the head of punter Tress Way in the first quarter. | | | | | | | |
| Trey Franks finished Michael Hunnicutt n | | | | | | | | |
| Each team turned it than 40 mph. The g California. | | | | | | | | |
| The Cyclones didn't 10-yard touchdown | sustain a pass to A | drive Ibert G | of lo Gary o | nger than one play a | 1 35 yards an fter Oklahom | d got their only a's botched pun | points on Ja t. | red Barnett's |
| The Sooners were al Oklahoma settled fo | | | | | | | d run and a | 1-yarder, and |
| | 12 | 3 | 4 | Score | | | | |
| lowa State | 6 0 3 20 | 0 0 | | - 6 - 26 | | (6-5, 3-5) (9-2, 6-2) | | |
| 1st 11:15 0U - Hui 05:48 ISU - Gai 2nd 08:12 0U - Bel 03:22 0U - Bel 00:25 0U - Hui 00:00 0U - Hui | Scoring Summary ISU 0 - Nunnicutt, Mike 20 yd field goal, 8-18 3:14 ISU 0 - 0U 3 1st 11:15 0U - Hunnicutt, Mike 20 yd field goal, 8-18 3:14 ISU 0 - 0U 3 05:48 ISU - Gary, Albert 10 yd pass from Barnett, Jared (Guyer, Zach kick failed), 1-10 0:05 ISU 6 - 0U 3 08:12 0U - Bell, Blake 3 yd run (Hunnicutt, Mike kick), 10-79 4:53 ISU 6 - 0U 10 03:22 0U - Bell, Blake 1 yd run (Hunnicutt, Mike kick), 6-68 2:12 ISU 6 - 0U 17 00:25 0U - Hunnicutt, Mike 28 yd field goal, 9-33 1:44 ISU 6 - 0U 20 00:00 0U - Hunnicutt, Mike 37 yd field goal, 5-22 0:23 ISU 6 - 0U 23 4th 06:48 0U - Hunnicutt, Mike 21 yd field goal, 6-53 2:28 ISU 6 - 0U 23 | | | | | | ISU 6 - OU 3 ISU 6 - OU 10 ISU 6 - OU 17 ISU 6 - OU 20 ISU 6 - OU 23 | |
| FIRST DOWNS RUSHES-YARDS (NET) PASSING YDS (NET) Passes Comp-Att-Int TOTAL OFFENSE PLA ^A Fumble Returns-Yards Kickoff Returns-Yards Interception Returns Punts: Number-Avg Fumbles-Lost Penalties-Yards Possession Time Third-Down Convers Fourth-Down Convers Red-Zone Scores-Ch Sacks By: Number-Ya | t-TD YS-YARDS ds-TD TD Is-TD s-Yards-TI sions irsions iances | | | ISU 13 36-120 125 13-28- 64-245 1-2-0 0-0-0 6-118-1 3-26-0 7-36.1 3-3 7-34 26:12 5 of 14 0 of 2 1-2 0-0 | 1-1 0 | OU 25 45-253 256 22-45-3-0 90-509 0-0-0 1-5-0 2-40-0 1-22-0 3-48.0 2-1 4-35 33:48 5 of 18 2 of 4 6-7 1-2 | | |
| RUSHING: ISU - Wor 15-83; Williams 11-8 | | | | | | | 1). OU - Frar | ık 2-88; Finch |
| PASSING: ISU - Barn | | | | | | | | |
| RECEIVING: ISU - Ga Stills 5-70; Hanna 3- | | | | | | | Hollis 1-1. OU | - Miller 7-86; |
| INTERCEPTIONS: IS | | | | | | | | |
| FUMBLES: ISU - Whi | | | , | | 00 - Finch 1-' | 1. | | |
| TACKLES (UA-A): IS Reeves, 4-1; McDone Woods 1-0; Scott 0-1 4-1; Hurst 3-0; Proc | SACKS (YDS): ISU - None. OU - Jefferson 1-0. TACKLES (UA-A): ISU - Klein 7-5, Benton 11-0; Knott 7-4; Johnson 7-2; Washington 6-2; Tau'fo'ou 3-4; Reeves, 4-1; McDonough 2-2; Ruempolhamer 3-0; Neal 0-2; Lattimer 0-2; Broomfield 1-0; Mahoney 1-0; Woods 1-0; Scott 0-1; Laing 0-1. OU - Wort 5-6; Colvin 6-2; Nelson 3-5; JEfferson 7-0; Alexander 5-1; Fleming 4-1; Hurst 3-0; Proctor 3-0; Lewis 2-1; Franklin 1-1; Jones 0-2; McFarland 0-2; Hunnicutt 1-0; Ikard 1-0; Walker 1-0; Hanna 1-0; Musil 0-1. | | | | | | | |

OKLAHOMA FBS RANKINGS DURING THE STOOPS ERA (among teams in FBS since 1999; through games as of 10/27/12)

| Rank | Category | Total | |
|-------|----------------------------------|-------|--|
| No. 1 | 3rd-Down Defense | 31.0% | |
| No. 2 | Turnovers Forced | 404 | |
| No. 2 | Wins | 144 | |
| No. 2 | Fewest Losses | 36 | |
| No. 2 | Winning Percentage | .800 | |
| No. 2 | 3rd-Down Conversions | 1,163 | |
| No. 2 | Touchdowns Scored | 859 | |
| No. 2 | Total Points Scored | 6,677 | |
| No. 2 | Points Per Game | 37.1 | |
| No. 2 | Interceptions | 246 | |
| No. 2 | Safeties Recorded | 17 | |
| No. 2 | Punt Returns | 564 | |
| No. 2 | Opponent Pass Rating | 105.7 | |
| No. 3 | Interception Yards | 3,570 | |
| No. 3 | Opponent Pass Yards Per Attempt | 6.00 | |
| No. 3 | Opponent Interception Percentage | 4.1 | |

| Career Games/S | itarts | Players | GP/GS |
|-----------------------|--------|-----------------------|-------|
| Players | GP/GS | OL Daryl Williams | 16/8 |
| QB Landry Jones | 47/44 | LB Caleb Gastelum | 16/0 |
| DB Demontre Hurst | 47/34 | FB Aaron Ripkowski | 15/1 |
| P Tress Way | 47/0 | DE Chuka Ndulue | 14/5 |
| LB Joseph Ibiloye | 46/7 | QB Blake Bell | 14/0 |
| LB Jaydan Bird | 46/0 | RB Dominique Whaley | 12/7 |
| WR Justin Brown | 44/37 | QB Drew Allen | 12/0 |
| DT Jamarkus McFarland | 41/17 | OL Tyrus Thompson | 12/0 |
| OL Tyler Evans | 39/28 | TE Geneo Grissom | 11/0 |
| DB Javon Harris | 38/15 | DB Joe Powell | 9/0 |
| DE David King | 37/15 | DB Quentin Hayes | 8/0 |
| LB Daniel Franklin | 36/0 | RB Damien Williams | 7/4 |
| OL Gabe Ikard | 34/32 | WR Sterling Shepard | 7/3 |
| DB Tony Jefferson | 34/28 | DE Rashod Favors | 7/0 |
| LB Corey Nelson | 34/17 | TE Brannon Green | 7/0 |
| FB Trey Millard | 34/8 | LB Eric Striker | 7/0 |
| DE R.J. Washington | 34/5 | WR Trey Metoyer | 6/4 |
| DB Aaron Colvin | 33/20 | DT Torrea Peterson | 6/0 |
| WR Kenny Stills | 32/32 | DT Jordan Phillips | 6/0 |
| OL Austin Woods | 32/0 | WR LaColtan Bester | 6/0 |
| LB Tom Wort | 31/28 | LB Frank Shannon | 6/0 |
| K Patrick O'Hara | 31/0 | DB Kass Everett | 5/0 |
| DT Stacy McGee | 29/15 | OL Derek Farniok | 5/0 |
| WR Jalen Saunders | 29/15 | OL Nila Kasitati | 5/0 |
| RB Roy Finch | 28/8 | LB P.L. Lindley | 5/0 |
| OL Bronson Irwin | 28/7 | WR Durron Neal | 5/0 |
| OL Lane Johnson | 27/19 | DT Marquis Anderson | 4/0 |
| DT Casey Walker | 27/16 | OL Ty Darlington | 4/0 |
| RB Brennan Clay | 27/4 | DE Mike Onuoha | 4/0 |
| DB Gabe Lynn | 25/8 | DE Charles Tapper | 4/0 |
| DB Trey Franks | 25/6 | WR Derrick Bradley | 3/0 |
| DB Lamar Harris | 20/0 | DE Nathan Hughes | 3/0 |
| FB Marshall Musil | 20/0 | DB Gary Simon | 3/0 |
| DB Jesse Paulsen | 20/0 | TE Taylor McNamara | 2/1 |
| WR Jaz Reynolds | 19/6 | TE John-Philip Hughes | 2/0 |
| K Mike Hunnicutt | 19/0 | WR Seth Carter | 1/0 |
| DB Julian Wilson | 18/1 | WR Don Caudhill | 1/0 |
| LB Aaron Franklin | 17/0 | K Nick Hodgson | 1/0 |
| OL Adam Shead | 16/12 | OL Jake Reed | 1/0 |
| | | DL Damon Wiliams | 1/0 |

ACTIVE SOONER STREAKS

| 182 - Games in which OU has scored |
|---|
| 132 - Televised games |
| 84 - Home sellouts |
| 13 - Seasons in a bowl game |
| 13 - Seasons OU won at least five Big 12 games |
| 10 - Seasons in which at least three OU players drafted |
| 6 - Seasons with OU player first team All-American |

ALL-TIME WINS

| | TEAM | RECORD | GAMES |
|-----|------------|------------|-------|
| 1. | Michigan | 900-313-36 | 1,249 |
| 2. | Texas | 864-332-33 | 1,229 |
| 3. | Notre Dame | 861-300-42 | 1,203 |
| 4. | Nebraska | 852-351-40 | 1,243 |
| 5. | Ohio State | 834-316-53 | 1,203 |
| 6. | OKLAHOMA | 826-309-53 | 1,188 |
| 7. | Alabama | 822-320-43 | 1,185 |
| 8. | Tennessee | 797-351-53 | 1,202 |
| 9. | USC | 784-314-54 | 1,153 |
| 10. | Georgia | 754-401-54 | 1,209 |
| | | | |

ALL-TIME AP POLL LEADERS

| TEAM | TOTAL WEEKS | AVG. RANK |
|------------|--|--|
| Ohio State | 796 | 8.55 |
| Michigan | 780 | 9.00 |
| OKLAHOMA | 728 | 7.26 |
| Notre Dame | 723 | 8.16 |
| USC | 714 | 8.82 |
| | Ohio State Michigan OKLAHOMA Notre Dame | Ohio State796Michigan780OKLAHOMA728Notre Dame723 |

POLL POSITION

In the 216 AP poll weeks since Bob Stoops became head coach ...

| Weeks at No. 1 | 30 |
|--|-----|
| Weeks in the top 5 | 132 |
| Weeks in the top 10 | 144 |
| Total weeks | 189 |
| Longest streak | 97 |
| Weeks OU was unranked | 28 |
| Weeks OU was unranked in his first season (1999) | 15 |
| Weeks unranked in nine seasons prior to Stoops | 79 |

OU BY THE NUMBERS

| 9,347 - Seats added to stadium in Stoops era |
|--|
| 321 - TV games that showed OU |
| 134 - Games held double-digit lead in Stoops era |
| 137 - Wins since 2000 |
| 101 - Weeks ranked No. 1 by AP (leads nation) |
| 90 - Years played in its current stadium, including 2012 |
| 64 - National award winners produced by OU |
| 59 - NFL draft picks under Stoops |
| 36 - Undefeated home seasons |
| 37 - Scoring average under Stoops |
| 33 - All-Americans under Stoops (2.5/year) |
| 15 - States represented on Oklahoma roster |
| 5 - OU has played in all five BCS games |
| |
| |

Sooner Bests vs. Iowa State Individual

| Individual |
|---|
| Rushing yards248, Steve Owens, 1969 |
| Touchdown Rushes4, 3x, MR: Billy Sims, 1979 |
| Longest Rush |
| Passing Yards |
| Touchdown Passes 5, Jason White, 2003 |
| Longest Comp |
| Receptions15, Ryan Broyles, 2010 |
| Receiving Yards182, Ryan Broyles, 2010 |
| Touchdown Receptions2, 3x, MR: M. Kelly, 2006 |
| All-Purpose Yards254, Steve Owens, 1969 |
| Tackles20, Daryl Hunt, 1976 |
| Interceptions |
| Sacks3, 3x, MR: Casillas/Bosworth, 1984 |
| Team |
| Most Points Scored63, 1946 |
| Rushing Yards 542, 1985 |
| Passing Yards |
| Total Yards |
| Rushing Defense 17, 2002 |
| Passing Defense 6, 1963 |
| Total Defense 60, 2002 |
| Fewest Points Allowed0, 13x, MR: 2010 |

Ties to the Teams

Sooners from lowa: There are no players from lowa on the OU roster.

Cyclones from Oklahoma: OL Daniel Burton (Oklahoma City, Putnam City North HS); OL Bob Graham (Jenks, Jenks HS); DB Jacques Washington (Owasso, Owasso HS)

10-Win Seasons

OU leads the nation with 33 seasons in which the program has won 10 or more games.

| Team | | | 10-Win Season | | |
|------|----|-------------------|---------------|--|--|
| | 1. | OKLAHOMA | 33 | | |
| | 2. | Alabama | 31 | | |
| | 3. | Michigan/Nebraska | 26 | | |
| | 5. | Southern Cal | 24 | | |

- Stoops' 10 double-digit win seasons in his first 13 as a head coach are unmatched among active FBS coaches.
- Since Stoops' first season in 1999, only Boise State and Virginia Tech (11) have more 10-win seasons than the Sooners (10).

| | Team | 10-Win Seasons |
|----|---------------------------|-----------------------|
| 1. | Boise State/Virginia Tech | 11 |
| 3. | OKLAHOMA | 10 |

In the 13 seasons prior to Stoops' arrival, the Sooners registered just two 10-win seasons, doing it in 1986 & 1987 under Barry Switzer.

Red Zone Production

Oklahoma is fourth in the nation with a Red Zone scoring percentage of 94.6 percent. The Sooners have scored on 35 of 37 trips inside the Red Zone.

| | Team | Drives | Scores | TD | FG | PCT. |
|----|------------|--------|--------|----|----|------|
| 1. | Alabama | 35 | 34 | 26 | 8 | 97.1 |
| 2. | Louisville | 34 | 33 | 26 | 7 | 97.1 |
| 3. | Clemson | 39 | 37 | 28 | 9 | 94.9 |
| 4. | OKLAHOMA | 37 | 35 | 26 | 9 | 94.6 |

On defense, Oklahoma has allowed teams to score on 11 of 15 trips inside the Red Zone (73.3 percent), tying for 21st in the nation. In addition, those 15 trips are tied for the fewest allowed in the nation with Alabama.

Bouncing Back

- Dating to 2004, the Sooners are 19-0 in games immediately following a regular season loss.
 OU hasn't lost consecutive games in the same season since the final two contests of 2003.
- The Sooners have never suffered back-to-back Big 12 conference losses under Stoops.

Half and Half

- OU is yielding just 7.4 points in the first half and 10.0 points in the second half of games in 2012.
- Teams have scored a total of 9 points against the Sooners in the 3rd quarter this season.
- Oklahoma has outscored its last four opponents, 104-25, in first halves and 152-52 overall this season in the first two quarters. The OU defense has allowed just three touchdowns this season in the first half.
- Oklahoma's 38-point halftime lead (38-0) against Kansas (10/20) was its largest since leading by 41 vs. Idaho State (41-0 on 9/12/09).

Red River Rout

- Oklahoma beat Texas for the third year in a row and the ninth time in the last 13 years with a 63-21 win (10/13). In their last three wins, the Sooners have outscored the Longhorns, 146-58.
- Oklahoma's 36 first-half points were the most against Texas since 2003 while the 34-point halftime lead was the largest since leading 42-7 at halftime of the 2000 contest.
- The Sooners had four players with 100 or more all-purpose yards, including Damien Williams (177), Trey Millard (164), Brennan Clay (155) and Justin Brown (140).
- Jaydan Bird's safety was the first caused by Oklahoma since a forced fumble exited the back of Baylor's end zone (11/20/10). It was the first defensive safety since Ronnell Lewis sacked the Idaho State QB for two points (9/12/09).

SOONERS IN THE RANKINGS

| | ••••• | | | | |
|----------|--------|----|---------|-----|--------|
| Date | Record | AP | Coaches | BCS | Harris |
| Pre. | 0-0 | 4 | 4 | N/A | N/A |
| Sept. 3 | 1-0 | 5 | 5 | N/A | N/A |
| Sept. 9 | 2-0 | 5 | 5 | N/A | N/A |
| Sept. 16 | 2-0 | 6 | 5 | N/A | N/A |
| Sept. 23 | 2-1 | 16 | 15 | N/A | N/A |
| Sept. 30 | 2-1 | 17 | 14 | N/A | N/A |
| 0ct. 7 | 3-1 | 13 | 10 | N/A | 13 |
| 0ct. 14 | 4-1 | 10 | 7 | 9 | 9 |
| 0ct. 21 | 5-1 | 8 | 7 | 8 | 7 |
| Oct. 28 | 5-2 | 14 | 12 | 12 | 12 |
| Nov. 4 | | | | | |
| Nov. 11 | | | | | |
| Nov. 18 | | | | | |
| Nov. 25 | | | | | |
| Dec. 2 | | | | | |
| Final | | | | | |

OKLAHOMA COACHING STAFF

- During Bob Stoops' tenure at OU, six of his assistant coaches have gone on to become head coaches at other FBS programs.
- Four former Stoops' assistants are now head coaches: Mike Leach (Washington State), Bo Pelini (Nebraska), Kevin Sumlin (Texas A&M) and Kevin Wilson (Indiana).
- This season, Mike Stoops returns to
 Oklahoma as the defensive coordinator,
 while Tim Kish joins the program as
 assistant defensive coordinator.
- Three current assistants played for Oklahoma, including Jackie Shipp (1980-83), Cale Gundy (1990-93) and Josh Heupel (1999-00).
- OU's coaches have a cumulative 63 years on the sidelines in Norman and 192 years experience total.

| Bob Stoops (f) Head Coach |
|---|
| Mike Stoops (f)Assoc. HC/Def. Coord./DB |
| Bobby Jack Wright (f) Asst. HC/ST Coord./DE |
| Jay Norvell (pb) Co-Off. Coord./WR |
| Josh Heupel (pb) Co-Off. Coord./QB |
| Cale Gundy (f) Recruit. Coord./RB |
| Tim Kish (f) Asst. Def. Coord./LB |
| Jackie Shipp (f)Defensive Line |
| James Patton (f) Centers/Offensive Guards |
| Bruce Kittle (f) Tackles/Tight Ends |
| (f) - on field, (pb) - in pressbox |

Topping Texas Tech

- Oklahoma snapped a three-game losing streak in Lubbock with its 41-20 win over Texas Tech (10/6). It's the team's first win on the road vs. Texas Tech since a 56-25 victory (11/22/03).
- Oklahoma's touchdown on its opening drive was the first offensive touchdown allowed by Texas Tech in the first quarter this season. Previously, the earliest a TTU opponent scored an offensive TD was 14:48 of the 2nd quarter against Northwestern State (9/1).
- Entering the game, Texas Tech had not allowed more than 14 points in a single contest (49-14 vs. New Mexico, 9/15/12). Oklahoma reached 14 points with 11:08 to go in the second quarter.

Taking on the Top-Ranked Defense

Texas Tech entered the contest against OU (10/6) with the nation's top-ranked defense, but consider this from OU's 41-20 victory:

- TTU allowed just 43 points in its first four games total and no more than 14 in any contest. OU had 14 points by 11:08 of the 2nd quarter.
- Oklahoma's touchdown on its opening drive was the first offensive touchdown allowed by Texas Tech in the first quarter this season. The earliest a TTU foe had scored an offensive TD was 14:48 of the 2nd quarter against Northwestern State (9/1).
- The Red Raiders had given up 9 second-half points. OU scored 17 in the 3rd quarter alone.
- Tech had allowed just one rushing touchdown entering the game. Blake Bell scored two for OU.
- Oklahoma went well beyond Texas Tech's season averages entering the game:

| Stat (NCAA Rank) | First Four Games | 00 | |
|-----------------------|------------------|-------|--|
| Total Defense (1) | 167.5 | 380 | |
| Pass Defense (1) | 82.0 | 259 | |
| Pass Eff. Defense (1) | 76.4 | 133.4 | |
| Scoring Defense (5) | 10.8 | 41 | |
| Rush Defense (12) | 85.5 | 121 | |

Conference Domination

- The Sooners were picked to finish first in the Big 12 preseason media poll.
- Oklahoma has won seven Big 12 Conference titles (2000, 02, 04, 06, 07, 08, 10), twice as many as the next closest program in the league (Texas).
- Since 2000, Oklahoma is 79-18 (.814) in Big 12 play, the best mark in the conference. Texas is next with a 74-23 (.763) record.
- Among BCS-automatic qualifier conference teams, Oklahoma has the best conference winning percentage, with the next-best records at USC of the Pac-12, which has a 65-20 (.765) conference record since 2000 and Virginia Tech of the ACC (70-22, .761).

2012 Team Captains

This season's team captains are OL Gabe Ikard (Jr.), QB Landry Jones (Sr.), DE David King (Sr.), FB Trey Millard (Jr.) and P Tress Way (Sr.).

Preseason Rankings

- Oklahoma entered the first week of the season ranked No. 4 (*USA Today* and AP).
- Since 2000, OU has been ranked in the preseason polls all 13 seasons.
- The following is where OU has been ranked in the preseason and how the team finished in each of the past five seasons:

| Year | Start | Finish |
|------|-------|--------|
| 2011 | | 16 |
| 2010 | 7 | 6 |
| 2009 | | 26 |
| 2008 | | 5 |
| 2007 | 8 | 8 |

About the Offense

- Under Bob Stoops, OU has produced career leaders in passing, receiving, total offense and all-purpose yards, four top-10 career rushers and season record holders in rushing, passing, total offense and receiving yards.
- Stoops' teams have set 66 offensive school records.
- OU has scored in 182 straight games since 11/7/98.
 Since Stoops' arrival OII has scored 6 577 points -
- Since Stoops' arrival, OU has scored 6,577 points an average of 36.5 per game.
 Oklahoma is the highest-scoring college program
 - Oklahoma is the highest-scoring college program in history. In 1,188 games, the Sooners have scored 32,213 points. Michigan is next at 30,952 points in 1,259 games.

Lighting Up the Scoreboard

- When the Sooners beat Kansas, 52-7 (10/20), OU improved to 74-1 under Stoops when scoring 40+ points and 40-0 when scoring 50+ points.
 - Prior to its win over Kansas, OU defeated Texas, 63-21 (10/13). OU has now scored more than 50 points in back-to-back Big 12 games for the first time since scoring 50-plus in six straight games from Oct. 25, 2008 to Dec. 6, 2008.
 - With wins of 69-13 over Florida A&M (9/8) and 63-21 defeat of Texas (10/13), it marks the first time since the 2009 season that OU has scored 60+ points twice in the same season. In 2009, OU beat Idaho State 64-0 (9/12/09) and Texas A&M 65-10 (11/14/09).
- OU is 1 of 6 schools to score 60+ points twice this season, joining North Carolina, Oklahoma State West Virginia, Oregon and Texas A&M.

.

OKLAHOMA'S RECORD...

| OKLAHOMA'S RECORD | | - |
|---|------------|---------------|
| | 2012 | Stoops |
| August | 0-0 | 4-0 |
| September | 2-1 | 40-6 |
| October | 3-1 | 46-12 |
| November | 0-0 | 40-10 |
| December | 0-0 | 10-3 |
| January | 0-0 | 4-5 |
| Total | 5-2 | 144-36 |
| In Conference | | 45.2 |
| at home | 1-1 | 45-3 |
| on the road | 1-0 | 32-14 |
| neutral (includes Big 12 Champ.) Total | 1-0 3-1 | 17-6 94-23 |
| In Non-Conference | 2-1 | 94-25 |
| at home | 1-1 | 34-2 |
| on the road | 1-0 | 9-4 |
| neutral (includes bowls) | 0-0 | 7-7 |
| Total | 2-1 | 50-13 |
| Versus Ranked Opponents | 2 . | 50 15 |
| at home | 0-2 | 14-2 |
| on the road | 0-0 | 11-7 |
| neutral (includes postseason) | 1-0 | 20-12 |
| Total | 1-2 | 45-21 |
| In Games | | |
| decided by 7 pts or less | 0-1 | 22-18 |
| decided by 3 pts or less | 0-0 | 9-10 |
| decided by 14 points or more | 2-1 | 104-11 |
| decided by 28 points or more | 3-0 | 66-3 |
| Leading at halftime | 4-0 | 128-9 |
| When Scoring | | |
| less than 20 points | 0-2 | 9-17 |
| 20+ points | 5-0 | 135-19 |
| 30+ points | 4-0 | 116-6 |
| 40+ points | 4-0 | 74-1 |
| 50+ points | 3-0 | 40-0 |
| 60+ points | 2-0 | 18-0 |
| When Allowing | | |
| 10 or fewer points | 2-0 | 57-1 |
| 20 or fewer points | 4-0 | 100-6 |
| 25+ points | 0-1 | 23-24 |
| With | | |
| 400+ yards total offense | 4-0 | 97-10 |
| 500+ yards total offense | 2-0 | 53-2 |
| 600+ yards total offense | 2-0 | 17-1 |
| less than 100 yards rush | 1-2 | 26-18 |
| 100+ yards rushing | 4-0 3-0 | 118-18 |
| 150+ yards rushing | | 83-8 |
| 200+ yards rushing 250+ yards rushing | 3-0 2-0 | 54-1 |
| 300+ yards rushing | 2-0 | 25-0 13-0 |
| 100-yard rusher | 3-0 | 69-6 |
| 100-yard rusher/receiver | 3-0 3-0 | 29-0 |
| less than 200 yards pass | 0-0 | 32-9 |
| 300+ yards passing | 3-1 | 62-12 |
| 350+ yards passing | 0-1 | 35-6 |
| 400+ yards passing | 0-0 | 15-2 |
| 450+ yards passing | 0-0 | 4-0 |
| 300-yard passer | 2-1 | 54-9 |
| 400-yard passer | 0-0 | 11-2 |
| no turnovers | 1-0 | 33-2 |
| When Allowing | | |
| less than 200 total yards | 0-0 | 25-1 |
| less than 300 total yards | 3-0 | 86-4 |
| less than 400 total yards | 5-1 | 126-17 |
| 400+ yards total offense | 0-1 | 18-19 |
| less than 100 yards rush | 3-0 | 82-5 |
| 100+ yards rush | 2-2 | 62-31 |
| less than 100 yards pass | 1-0 | 26-1 |
| less than 200 yards pass | 3-2 | 81-8 |
| less than 300 yards pass | 4-2 | 131-24 |
| 300+ yards pass | 0-0 | 12-12 |
| | | |

Prolific Passer

One doesn't need to look far to see where Landry Jones ranks in NCAA and Big 12 annals (pages 12-13), but there are other notes to know about OU's QB:

- With the victory over Texas (10/13), Landry Jones surpassed QB Steve Davis (32 wins, 1973-75) for the most wins in school history. Jones is now 34-10 (.773) as a starter at OU.
- Jones is one of two players in Big 12 history and one of seven in NCAA history with over 100 TDs (105) and over 14,000 passing yards (14,387) in his career.
- Jones is the third QB in Sooner history to start and play the majority of the game in three wins over Texas, joining Jimmy Harris (1954-56) and Davis.
- Jones threw for with 356 yards on 35-51 passing against Notre Dame (10/27), his third 300-yard passing game of the season and 24th of his career, adding to his OU record.
- OU is 27-2 (.931) when Jones throws two or more touchdowns in a game.
 - Jones is among 16 semifinalists for the Davey O'Brien Award, given to the nation's top quarterback. He joins Matt Barkley (USC), Tajh Boyd (Clemson), Teddy Bridgewater (Louisville), Colby Cameron (Louisiana Tech), Seth Doege (Texas Tech), Nick Florence (Baylor), Collin Klein (Kansas State), EJ Manuel (Florida State), Johnny Manziel (Texas A&M), Marcus Mariota (Oregon), AJ McCarron (Alabama), Braxton Miller (Ohio State), Aaron Murray (Georgia), Denard Robinson (Michigan) and Geno Smith (West Virginia).
- Along with Barkley, Boyd, Doege and Robinson, Jones was also a semifinalist for the award last season.
- Jones currently ranks fourth in the Big 12 and 15th in the country with 287.0 passing yards per game. He is also sixth in the conference and 36th in the NCAA with 272.6 yards of total offense per game.

Stills Has Been Sensational

•

- Junior WR Kenny Stills has had an impressive 2012 campaign, leading the team with 557 receiving yards and four touchdowns on 45 catches.
- His 79.6 receiving yards per game rank sixth in the Big 12 and 43rd in the NCAA, while his 6.3 receptions per game is 29th in the country and fifth in the conference.
- Going over the 100-yard mark in his first two games of the year, Stills now has five career 100yard receiving games, moving Stills ahead of Eddie Hinton for fifth all-time at OU.
- Stills' 68-yard touchdown reception in the first quarter against UTEP (9/1) was the longest of his career, surpassing the 58-yarder he had vs. Texas Tech (11/13/2010), and the longest pass play for OU since since Jones hit Cameron Kenney for an 86-yard touchdown at Oklahoma State (11/27/10).

Among active players in the NCAA, Stills ranks No. 10 in receiving yards per game (68.5), No. 15 in receptions (167), No. 18 in receiving yards (2,192). and tied for No. 19 in TD receptions (17).

Saunders Making Quick Impact

- Playing in just three games so far this season after transferring from Fresno State, junior wide receiver Jalen Saunders already ranks third on the team in receptions (20) and receiving yards (269).
- Against Notre Dame, Saunders tied a school record with 15 receptions and tallied 181 receiving yards.
 15-Reception Games in OU History

| Date | Player | Opp. | , Rec./Yds./TD |
|----------|-----------------------|------------|-------------------|
| 10/16/10 | Ryan Broyles | lowa State | 15/182/1 |
| 10/27/12 | Jalen Saunders | Notre Dame | e 15/181/0 |

- He also broke the OU record for most receptions in a quarter with eight in the first quarter. The previous record was seven shared by Eddie Hinton (once) and Ryan Broyles (three times).
- Saunders 181 yards is the eighth-highest total by an OU player in school history and the most since Ryan Broyles' school record of 217 yards against Kansas in 2011.
- Saunders transferred to Oklahoma after two seasons at Fresno State where he was a first-team All-WAC selection in 2011 after finishing with 1,065 yards and a conference-best 12 TD receptions on 50 catches. His 21.4 yards per catch was second nationally as he caught 10 passes that were 44 yards or longer and recorded 6 TDs of 50 yards or longer.

Belldozer Returns

- After 13 rushing touchdowns last year, sophomore quarterback Blake Bell and the Belldozer package has returned in 2012 with nine rushing scores.
- Bell scored four rushing touchdowns against Texas (10/13) and now has six multi-rushing touchdown games in his career.
- Bell is the third player in OU history to score four touchdowns or more in a game twice in his career, joining Steve Owens (5) and Billy Sims (4). Bell also accomplished the feat at Baylor (11/19/11).

Williams Continues to Wow

- A transfer from Arizona Western, junior running back Damien Williams has made his presence felt in his brief time at Oklahoma.
- Averaging 83.0 rushing yards per game, Williams is third in the Big 12 and 54th in the nation.
- Williams rushed for 167 yards on 22 carries against Texas (10/13), his third 100-yard game of the year.
- The 167 rushing yards were the most by an OU player since Demarco Murray ran for 208 yards against Utah State (9/4/10).

Defensive/Special Teams Notes

STOOPS' ERA DEFENSIVE TDs

2012

| 2011 | |
|----------------|--------------------------------|
| Jamell Fleming | 56-yd FR vs. Texas (10/8) |
| David King | 19-yd FR vs. Texas (10/8) |
| Demontre Hurst | 55-yd INT vs. Texas (10/8) |
| Tom Wort | 22-yd FR vs. Ball State (10/1) |
| | |

2010

2009

 Brian Jackson
 52-yard FR vs. Texas A&M (11/14)

 Dominique Franks
 85-yard INT at Kansas (10/24)

 Frank Alexander
 FR in end zone vs. Idaho State (9/12)

2008

Dominque Franks.... 39-yard FR at Texas A&M (11/8) Dominque Franks.... 18-yard INT vs. Nebraska (11/1)

2007

| 2007 | |
|---------------|-------------------------------------|
| Lendy Holmes | 63-yard INT vs. Texas Tech (11/17) |
| Curtis Lofton | 12-yard FR vs. Missouri (10/13) |
| Curtis Lofton | . 45-yard INT vs. Utah State (9/15) |
| Reggie Smith | |
| Nic Harris | . 24-yard INT vs. North Texas (9/1) |
| | |
| | |

2006

Marcus Walker 33-yd. INT vs. Boise State (1/1/07) Reggie Smith 42-yd. INT vs. Baylor (11/18) Zach Latimer.... 22-yd. INT vs. Middle Tenn. St. (9/23)

2005

| Chijioke Onyenegech | a63-yd. INT vs. Neb. (10/29) |
|---------------------|-------------------------------|
| D.J. Wolfe | 65-yd. INT vs. Kansas (10/15) |
| Clint Ingram | 48-yd. INT vs. Tulsa (9/10) |

2004

2003

2002

| Derrick Strait | 75-yd. INT vs. Baylor (11/16) |
|-----------------|-------------------------------|
| Antonio Perkins | 50-yd. INT vs. UTEP (9/14) |
| Michael Hawkins | 45-yd. INT vs. UTEP (9/14) |
| Eric Bassey | .45-yd. FR vs. Alabama (9/7) |

2001

| Teddy Lehman | |
|----------------|-------------------------------------|
| Roy Williams | 18-yd. FR vs. Kansas State (9/29) |
| Cory Heinecke | |
| Rocky Calmus | 14-yd. FR vs. North Carolina (8/25) |
| Derrick Strait | 47-vd INT vs North Carolina (8/25) |

2000

| J.T. Thatcher | 85-yd. INT vs. Texas Tech (11/18) |
|--------------------|------------------------------------|
| Torrance Marshall. | 41-yd. INT vs. Texas A&M (11/11) |
| Derrick Strait | 32-yd. INT vs. Nebraska (10/28) |
| Rocky Calmus | |
| Roy Williams | 35-yd. INT vs. UTEP (9/2) |
| | |
| 1999 | |
| Mike Woods43- | yd. INT vs. Oklahoma State (11/27) |
| | |

Williams' 95-yard touchdown rush against UT was the third longest run in school history, trailing only Jeff Frazier (North Texas, 11/23/95) and Buck McPhail (Kansas State, 11/3/51) who each recorded 96-yard rushes. It was also the longest rush in Red River Rivalry history, the secondlongest in the FBS this season and the fourthlongest offensive play in OU history.

Longest Runs in OU History

•

| Yds. | Player | Opponent |
|------|-----------------|--------------------|
| 96 | Buck McPhail | Kansas State, 1951 |
| | Jeff Frazier | North Texas, 1995 |
| 95 | Damien Williams | Texas, 2012 |

- Williams has scored on runs of 65, 89 and 95-yards this year. The only other FBS player with 3 or more rushing TDs of 65+ yards is Northern Illinois' Jordan Lynch, also with three. Williams showed an added element to his game against Texas Tech (10/6), catching a career-high 6 passes for 82 yards, including a 38-yard reception, in his first career start.
- After finishing with 10 carries for 103 yards and a touchdown at UTEP (9/1) in his OU debut, Williams gained 156 rushing yards and four touchdowns against Florida A&M (9/8).
- Williams' 156 yards rushing were the most in a home debut in OU history, passing Dominique Whaley's 131 yards vs. Tulsa (9/3/11).
- Williams is the first Sooner to score at least one touchdown in each of the first two games of his career since Ryan Broyles did so against Chattanooga (9/6/08) and Cincinnati (9/13/08).
- Williams is the first Sooner to register 100-yard rushing games in each of the first two games of his OU career since Adrian Peterson rushed for 100 yards against Bowling Green (9/4/04) and 117 against Houston (9/11/04).
- Williams had the first back-to-back 100-yard rushing games for OU since DeMarco Murray did so against Texas (115 yards, 10/2/10) and Iowa State (112 yards, 10/16/10).

Millard is the Man

.

- Against Texas (10/13), junior fullback Trey Millard had five receptions for 119 yards and a touchdown, easily surpassing his previous career highs of three receptions and 39 receiving yards.
- Millard had a 73-yard reception, the longest pass play by an OU player in Red River Rivalry history, surpassing Buddy Leake's 65-yarder in 1953. It was also the seventh-longest pass play by a Sooner running back in OU history.

Shepard Shines in First Start

- Sterling Shepard started for the first time in his Sooner career against Kansas State (9/22) and set career highs with seven receptions for 108 yards, leading all receivers.
- Shepard became the seventh freshman in OU history to go over 100 yards receiving. OU freshmen have accomplished the feat eight times overall. Ryan Broyles was the previous freshman to do so, gaining 141 yards at Cincinnati (9/6/08).
- Shepard's 108 receiving yards ties him with Mark Clayton (vs. Baylor, 10/20/01) and Tinker Owens (vs. Nebraska, 11/23/72) for fourth-most receiving yards by a freshman.
- Shepard is tied for third on the team with 20 catches and is fourth with 267 receiving yards.

About the Defense

- Oklahoma has ranked in the top 16 in the nation in total defense eight of the last 11 years.
- OU has forced at least one turnover in 155 of 180 games over the last 14 seasons - 86% of games played in that span.
- The Sooner defense has at least one interception in 73% of its games (132 of 180) under Stoops.
- Oklahoma has 13 shutouts under Bob Stoops.
- Under Stoops, the OU defense has given up an average of just 18.3 points per game.
- The defense has allowed less than 100 rushing yards per game in five of the last 11 seasons.

Back to the Future

- OU associate head coach and defensive coordinator Mike Stoops is back on the coaching staff after guiding the OU'D' from 1999-03.
- In his first stint at OU, four of Stoops' five defenses finished No. 7 or better nationally in scoring defense and top 10 for total defense.
- From 2000-03, Stoops' defenses also finished in the top 25 in pass defense and rush defense every season and in pass efficiency defense and turnovers forced twice.
- In addition, Stoops is the only coach to have an athlete win both the Nagurski and Thorpe awards in the same season, doing so twice with Roy Williams in 2001 and Derrick Strait in 2003.

No Fly Zone

- Oklahoma leads the Big 12 and ranks 11th in the nation in passing defense, yielding just 167.0 yards per game.
- Only two of OU's seven opponents have passed for 200+ yards this season. The other four have each thrown for 188 yards or less.

SPECIAL TEAMS SCORING PLAYS

During the Stoops era ...

| 2 | 01 | 2 | |
|---|----|---|--|
| | | | |

• Justin Brown 90-yard PR vs. Kansas (10/20) (TD) • Roy Finsh 100-yard KOR vs. Kansas (10/20) (TD)

2010

Fumble on KOR out of end zone at Baylor (11/20) (safety)
 Corey Nelson blocked punt at Texas A&M (11/6) (safety)
 Javon Harris blocked punt vs. Colorado (10/30) (safety)

2009

• R. Broyles 87-yd. PR vs. Oklahoma State (11/28) (TD)

2008

Ryan Broyles 68-yard PR vs. Kansas State (10/25) (TD)

2007

DeMarco Murray 91-yard KOR vs. Baylor (11/10) (TD)
 DeMarco Murray 81-yard KOR vs. Tulsa (9/20) (TD)

2006

Juaquin Iglesias 88-yard KOR vs. Baylor (11/18) (TD)
 Jason Carter blocked punt vs. Missouri (10/28) (safety)
 Reggie Smith 61-yard PR vs. Middle Tenn. (9/23) (TD)

2004

Mark Clayton 50-yard PR vs. Oklahoma State (10/30) (TD)
 Antonio Perkins 51-yard PR vs. Houston (9/11) (TD)

2003

Antonio Perkins 69-yard PR vs. Missouri (10/18) (TD)
 Mark Bradley 100-yard KOR vs. Iowa State (10/4) (TD)
 Antonio Perkins three PR for TD (74, 84, 65) vs. UCLA (9/20)
 Faked PAT, Matt McCoy rush vs. Fresno State (9/13) (2 pt.)

2002

Antonio Perkins 51-yard PR vs. Wash. St. (1/1/03) (TD)
 Will Peoples recovered BP vs. Texas Tech (11/23) (TD)
 Terrance Simms recovered BP vs. Iowa State (10/19) (TD)
 Fake FG, C. Chester 14-pass fr. H M. McCoy vs. MU (10/5) (TD)
 Antonio Perkins 82-yard PR vs. UTEP (9/14) (TD)
 Antonio Perkins 91-yard PR vs. Tulsa (8/30) (TD)

2001

Fake FG, K Tim Duncan 10-run vs. Texas A&M (11/10) (TD)
 Fake P, H. Wall 33-pass fr. A. Savage vs. KSU (9/29) (TD)
 Antwone Savage 88-yard KOR vs. N. Carolina (8/25) (TD)

2000

• J.T. Thatcher 60-yard PR vs. Baylor (11/4) (TD)

• J.T. Thatcher 66-yard PR vs. Arkansas State (9/9) (TD)

1999

Brandon Daniels 89-yd. KOR at Notre Dame (10/2) (TD)
 Fake FG, K T. Duncan 4-pass fr. P. Fletcher vs. Texas (10/9) (TD)
 Jarrail Jackson 70-yard PR vs. Missouri (11/6) (TD)
 J.T. Thatcher 81-yard PR vs. Oklahoma State (11/27) (TD)

The OU defense held UTEP to just 48 yards passing in the season opener (9/1), the fewest passing yards allowed by the Sooners since Oklahoma State had 47 (11/28/2009).

- Under Bob Stoops, the Sooners are 26-1 when limiting teams to 100 yards passing or less and 10-1 when teams pass for 50 yards or less.
- OU is the only Big 12 school to not allow an opponent to throw for over 300 yards in a game this year. In fact, the other nine schools have combined to allow 25 such games.

Interceptions in Bunches

•

- OU went into the Texas Tech game (10/6) with 1 interception this year, but has picked off seven passes in the last four games: 3 vs. Texas Tech, 2 vs. Texas (10/13) and 2 vs. Kansas (10/20).
- The 3 picks against TTU were the most by OU since it had 3 vs. Texas A&M (11/5/2011).
- Defensive tackle Jamarkus McFarland got the hot-streak started by intercepting the first pass of his career in the first quarter against TTU.
- Aaron Colvin intercepted the first pass of his career in the second quarter against the Red Raiders and picked off another pass against UT.
- Tony Jefferson added his first interception of the season against the Longhorns at the end of the first half. He now has seven for his career.

Harris the Ball-Hawk

- Javon Harris has three of the seven Oklahoma interceptions over the last three games.
- After returning a pick 46 yards for his first defensive touchdown against Texas Tech (10/6), Harris matched a career high with two interceptions against Kansas (10/20). Harris also had two INTs against Florida State (9/17/11).
- Harris is tied for fourth in the NCAA with four interceptions on the season and
- He has seven career interceptions.

Support in the Secondary

- Tony Jefferson totaled 14 tackles against Kansas State (9/22), the most tackles by a Sooner since defensive back Quinton Carter had 17 tackles vs. Texas Tech (11/13/10).
- Jefferson (14) and Javon Harris (career-high 12) became the first OU DBs to both have doubledigit tackle totals in the same game since Jemell Fleming and Jonathan Nelson accomplished the feat against Texas A&M (11/6/10).
- Jefferson is sixth in the Big 12 with 8.4 tackles per game, while Harris is in 33rd place with 5.1 stops per game.
- Aaron Colvin is 39th in the nation with 1.14 passes defended per game.

Defensive TDs at 43 in Stoops Era

- With a defensive touchdown at Texas Tech (10/6/12), Oklahoma now has 43 in Bob Stoops' 13+ seasons.
- Thirteen of those TDs came via a fumble return.
- The defense has scored at least one touchdown in all of Stoops' 14 seasons.

About the Special Teams

Oklahoma's special teams under Bob Stoops ...

- There have been 30 special teams touchdowns.
- Those 29 have come via five different kinds of plays -- punt returns, fake field goals, blocked punts, kickoff returns and a fake punt. Special teams also owns four safeties in that span.
- Oklahoma has returned seven kickoffs and 17 punts for touchdowns.
- Oklahoma has blocked 28 kicks.

Many Happy Returns

Information on returns during the Stoops era ...

- Kickoff Returns --113 returns of 25 yards or more with eight touchdowns.
- Punt Returns -- 73 returns of 15 or more yards with 17 touchdowns.
- Interception Returns -- 94 returns of 10 or more yards with 25 touchdowns.
- Fumble Returns -- 9 returns of 15 or more yards with 12 touchdowns.


Very Special Teams

- Oklahoma currently ranks third in the nation in kickoff return average (29.1) and fifth in punt return average (17.9).
- No other school is in the top five of both categories.

| cutegone | | |
|-------------------|--|-------------------------|
| Rank | Team | KR Avg. |
| 1. | Utah | 30.71 |
| 2. | Rutgers | 30.56 |
| 3. | Oklahoma | 29.06 |
| 4. | Florida State | 28.80 |
| 5. | Tulsa | 28.76 |
| | | |
| | | |
| Rank | Team | PR Avg. |
| Rank 1. | Team Boston College | PR Avg. 29.43 |
| | | 2 |
| 1. | Boston College | 29.43 |
| 1. 2. | Boston College Kansas State | 29.43 26.25 |
| 1. 2. 3. | Boston College Kansas State Northwestern | 29.43 26.25 21.00 |

- The 29.1 average on kick returns would sit second all-time at OU, just behind the singleseason record of 31.6 average set in 1980.
- The 17.9 average on punt returns is currently third-best in school history behind the 20.6 average in 1948 and 19.2 average in 1966.

College Gameday/Special Teams Notes



COLLEGE GAMEDAY RETURNS TO OU Saturday's appearance from ESPN's *College GameDay* marked the 28th time the show has been on site for Oklahoma games since 1995. Only Florida (34) and Ohio State (30) have been featured more times nationally than OU. The Sooners have posted a 19-9 record in those games which traditionally involve matchups between highly-ranked teams.

•

•

TOTAL GAMEDAY APPEARANCES

| | TEAM | APPEARANCES |
|----|---------------|-------------|
| 1. | Florida | 34 |
| 2. | Ohio State | 30 |
| 3. | OKLAHOMA | 28 |
| 4. | Florida State | 24 |
| 5. | Alabama | 23 |
| | Michigan | 23 |

GAMEDAY WINNING PERCENTAGE

| TEAM | RECORD | WIN PCT. |
|------------|--------------------------------------|--|
| USC | 15-5 | .750 |
| LSU | 14-5 | .737 |
| Miami (FL) | 12-5 | .705 |
| OKLAHOMA | 19-9 | .679 |
| Florida | 23-11 | .676 |
| | USC LSU Miami (FL) OKLAHOMA | USC 15-5 LSU 14-5 Miami (FL) 12-5 OKLAHOMA 19-9 |

GAMEDAY IN NORMAN UNDER STOOPS

| DATE | OPPONENT | OUTCOME | SCORE |
|----------|------------------|---------|-------|
| 10/27/12 | #5 Notre Dame | L | 13-30 |
| 11/22/08 | #2 Texas Tech | W | 65-21 |
| 10/13/07 | #11 Missouri | W | 41-31 |
| 11/01/03 | #14 Oklahoma St. | W | 52-9 |
| 09/29/01 | Kansas State | W | 38-37 |
| 10/28/00 | #1 Nebraska | W | 31-14 |



Historic Night for Special Teams

- Against Kansas (10/20), OU recorded a punt return touchdown and a kickoff return touchdown in the same game for the first time in school history.
- Justin Brown returned a punt 90 yards for a score in the second quarter, while Roy Finch opened the second half with a 100-yard kickoff return for a touchdown.
- Brown's 90-yard punt return was the fifthlongest in OU history and the longest since Antonio Perkins' 91-yard return vs. Tulsa (8/30/02). It also marks the third-longest in the FBS this year.

The last Sooner to return a punt for a touchdown was Ryan Broyles vs. Oklahoma State (11/28/09), who went 87 yards.

Finch's kickoff return touchdown was the 15th in school history and tied for the longest in OU history with Buster Rhymes (vs. Kansas State, 1980) and (Mark Bradley vs. Iowa State, 2003).

- The last kickoff return for a touchdown before Finch's was DeMarco Murray, who had a 91-yarder against Baylor (11/10/07).
- Finch's return was the fourth 100-yard play in school history (three kickoff returns, one interception return).
- The returns mark the first time the Sooners registered two plays of 90+ yards in the same game in team history.
- With 108 kickoff return yards and 112 punt return yards, OU recorded 100 or more yards in both return categories for the second time in school history. The only other time was vs. Pittsburgh (10/4/52) when the Sooners had 115 punt return yards and 102 kickoff return yards.

Way Good at Punter

- Tress Way is third among active punters in the FBS with 221 career punts and 9,685 yards.
- Way also ranks No. 8 among active punters in the NCAA with a 43.8 yards per punt average.
- His career average currently ranks No. 1 in OU history with a season left to play, just ahead of Jeff Ferguson (1998-01) at 42.5 ypp.
- This season, Way ranks 20th in the NCAA with an average of 43.2 yards per punt.
- Tress Way kicked a 71-yard punt in the first quarter at Texas Tech (10/6). It was a season long and ties as the third-longest of his career. Way now has four career punts of 70+ yards.

Hunnicutt Through the Uprights

Returning kicker Michael Hunnicutt is in his second season as the Sooners' field goal kicker.

- This season he has made 8-of-9 field goal tries with a long of 42 against Texas Tech (10/6). His conversion rate of 88.9 percent is third in the Big 12.
- After missing a 44-yarder to start the year, he has made his last seven successfully.
- Hunnicutt has made two field goals in three of his last four games, giving him seven multi-field goal games in his career. He is now 29-of-33 in his career.
- With 9.33 points per game this year, Hunnicutt ranks 29th overall and 13th among kickers in the NCAA in scoring.

What Can Brown Do For You?

•

•

- Senior wide receiver Justin Brown ranks second in the NCAA, averaging 19.0 yards per punt return.
- Brown set a career-high with 108 punt return yards against Kansas (10/20), including the first punt return for a touchdown in his career. It's the seventh-highest total in the FBS this season, but the second-highest against a BCS team.
- It's the second time Brown eclipsed the 100-yard mark this year. He also returned three punts for a 102 yards against Florida A&M (9/8), which made him the first player since Ryan Broyles had 209 yards vs. Oklahoma State (11/28/09) to go over the 100-yard mark.
- Brown became the 11th player in OU history to have three separate plays of 40 yards or more (46-yard reception, 43-yard punt return, 62-yard punt return) and the first since Ryan Broyles had two punt returns and a reception of over 40 yards against Oklahoma State (11/28/09).

Best Program of the BCS Era

The Sept. 17, 2012, "Franchise Issue" of *ESPN The Magazine* sought to find the best program in the BCS era. Sooners fans will be pleased with the results as Oklahoma was chosen as the No. 1 team.



Top 5 Progams of the BCS Era

- 1. OKLAHOMA
- 2. Ohio State
- 3. Alabama
- 4. LSU
- 5. Texas

ESPN the Magazine created three major categories of FBS success (on-field success, off-field success, traditions of success), then split them into nine factors (see below). Oklahoma ranked near the top in almost every category:

- Strength of Schedule (No. 1) Average strength of schedule since 2003.
- Stadium Edge (No. 2) SportsNation poll results for game-day experience; home win percentage; differential between home and road win percentages.
- Title Track (No. 2) National titles [since 1936, emphasizing BCS era]; BCS bowl bids and wins; league titles; years in final AP Top 25 poll and AP top 10.
- Head Coach (No. 3) Tenure [CFB and NFL]; winning percentage; average turnover margin and average penalties per game [all since 2001].
- Player Success (No. 7) NFL draft picks [weighted by round]; Heisman winners [all].
- Recruiting (No. 10) Total ESPN 150 signees [since 2007].
- Football Revenue (No. 12) 2010 figures, per U.S. Department of Education.
- Academics (No. 33) US News and World Report ranking in 2012; Academic Progress Rate in 2010-11.
- NCAA Violations (Grade: B) Grade based on severity of sanctions since 1998.



- cord stands at 826-309-
- Oklahoma's all-time record stands at 826-309-53 (.718) in 117 seasons.
- Since WWII, OU leads the nation with 582 victories.
- The Sooners have captured seven national championships (1950, 1955, 1956, 1974, 1975, 1985, 2000).
- OU has 45 bowl appearances (No. 7 nationally) with 27 bowl victories (No. 4 nationally) and an all-time record of 27-17-1 (.611).
- OU has 43 conference championships, including seven Big 12 titles overall (no other school has more than three).
- Oklahoma is the only program in FBS history to have four coaches with 100 or more wins.
- With a 69-13 win over Florida A&M (9/8/12), Oklahoma became the first program in college football history to break the 32,000-mark in all-time points scored. No program has scored more points than OU.
- OU has 153 All-Americans and 73 consensus All-Americans, including NCAA career receptions leader Ryan Broyles in 2011.
- Under Stoops, OU has had 33 All-Americans, including 23 consensus. Of the 33 players, 15 were on offense, 16 on defense and two on special teams spanning 14 different positions.
- Oklahoma boasts five Heisman winners.
 Sooners have also won the Bednarik (1), Butkus (4), Camp (4), Lombardi (3), Maxwell (2), Nagurski (2), O'Brien (3), Outland (5), Tatupu (1), Thorpe (3) and Unitas (1).

THE PROGRAM

• Sooner teams have gone undefeated 14 times in program history, the latest being in 2000.

- Oklahoma's 47-game win streak from 1953-57
 is still the NCAA D-I record.
- Oklahoma has had 102 Academic All-Big 12 honorees under Stoops.
- The Sooners have gone 79-4 at home in Stoops' 14 seasons. In all, Oklahoma has won 81 percent of its home games since Gaylord Family – Oklahoma Memorial opened in 1923.
- Oklahoma has played in front of 83 consecutive home sellouts every game of Stoops' tenure.
- Including the seven Sooners picked in the 2012 NFL Draft, OU has had 357 players picked alltime in the draft.
- Oklahoma has 42 first-round picks, including three No. 1 overall selections.
- In 2010, Sooners were chosen with three of the first four picks in the draft, with QB Sam Bradford at No. 1, DT Gerald McCoy at No. 3 and OT Trent Williams at No. 4.
- Bob Stoops' career average of 10.7 wins per year is tops among active FBS head coaches with at least 10 years of experience.
- Stoops is the only active head coach on the FBS level to have reached a bowl game in each of his first 13 seasons. Georgia's Mark Richt (11) comes in second.
- Of the 13 bowls, eight have been BCS bowl games and four have been for the BCS title.

GAYLORD FAMILY -**OKLAHOMA MEMORIAL STADIUM**

| Field Name | Owen Field |
|------------------------|------------------|
| Field | Natural Grass |
| Official Capacity | 82,112 |
| Capacity Rank (nation) | 15th |
| Capacity Rank (Big 12) | 2nd |
| First Year | 1923 |
| OU's Record at Stadium | 362-81-15 (.807) |
| Record Under Stoops | |
| Most Consecutive Wins | |
| Sellout Streak | |
| | |

SCORING MARGIN AT HOME

| Year | OU | Opp. | Margin |
|------|--------|------|----------------|
| 2012 | . 38.2 | 18.5 | +19.7 |
| 2011 | . 42.0 | 20.0 | +22.0 |
| 2010 | . 40.8 | 13.7 | .+27.1 |
| 2009 | . 46.0 | 7.8 | .+38.2 |
| 2008 | . 52.7 | 19.7 | .+33.0 |
| 2007 | . 52.9 | 13.0 | .+ 39.9 |
| 2006 | . 35.3 | 12.2 | .+23.1 |
| 2005 | . 33.2 | 21.2 | +12.0 |
| 2004 | . 38.8 | 11.7 | .+27.1 |
| 2003 | . 50.3 | 11.4 | +38.9 |
| 2002 | . 45.3 | 11.7 | +33.6 |
| 2001 | . 35.9 | 16.7 | .+19.2 |
| 2000 | . 39.0 | 13.0 | +26.0 |
| 1999 | . 44.4 | 4.6 | +39.8 |

14-2 AT HOME AGAINST RANKED FOES UNDER STOOPS

Prior to a 24-19 loss to No. 15 Kansas State (9/22), Oklahoma had won 14 straight games against ranked teams at home, a streak that began in head coach Bob Stoops' first season. OU had outscored its opponents by an average score of 43-16 entering the matchup against the Wildcats.

| 10/27/12#5 Notre Dame 9/22/12#15 Kansas State | | |
|--|---|-------|
| 9/11/10#17 Florida State | W | 47-17 |
| 11/28/09#11 Oklahoma State | W | 27-0 |
| 11/22/08#2 Texas Tech | W | 65-21 |
| 10/18/08#16 Kansas | W | 45-31 |
| 9/27/08#24 TCU | W | 35-10 |
| 10/13/07#11 Missouri | W | 41-31 |
| 11/1/03#14 Oklahoma State | W | 52-9 |
| 10/18/03#24 Missouri | W | 34-13 |
| 11/23/02#24 Texas Tech | W | 60-15 |
| 11/2/02#13 Colorado | W | 27-11 |
| 10/19/02#9 lowa State | W | 49-3 |
| 9/29/01#11 Kansas State | W | 38-37 |
| 10/28/00#1 Nebraska | W | 31-14 |
| 10/23/99#13 Texas A&M | W | 51-6 |

TOP TEN CROWDS

| Attn. | Opponent (Result) | Date |
|--------|------------------------------|----------|
| 86,031 | .Notre Dame (L, 30-13) | 10/27/12 |
| 85,709 | . Texas A&M (W, 41-25) | 11/5/11 |
| 85,646 | . Texas Tech (W, 65-21) | 11/24/08 |
| 85,630 | . Florida State (W, 47-17) | 9/11/10 |
| 85,606 | . Oklahoma State (W, 27-0) . | 11/28/09 |
| 85,547 | . Missouri (W, 38-28) | 9/24/11 |
| 85,357 | . Miami (W, 51-13) | 9/8/07 |
| 85,313 | . Texas Tech (W, 34-24) | |
| 85,276 | . Kansas State (L, 24-19) | 9/22/12 |
| 85,241 | . Kansas (W, 45-31) | 10/18/08 |

GAYLORD FAMILY – OKLAHOMA MEMORIAL STADIUM

Home Dominance Under Stoops Records

- The Sooners are 79-5 on Owen Field under Stoops.
- OU is 68-5 when ranked and 11-0 when unranked at home.
- Oklahoma is 34-2 in non-conference games at home under Stoops and 45-3 in Big 12 games.
- OU is 48-0 under Stoops when scoring 40 points or more at home and 36-0 at home when allowing 10 points or fewer.

Streaks

- Oklahoma has wins over top 10 teams including No. 1 Nebraska (2000), No. 2 Texas Tech (2008) and No. 9 Iowa State (2002) during that time.
- From 2005-11, Oklahoma won 39 straight home • games, a stadium record.
- The streak was the fifth-longest home win streak in the modern football era. OU has been sold out at home for every game of the Stooops era, a school-record of 84 consecutive games.
- Under Stoops, OU won its first 17 home games stretching almost over his first three seasons from 1999-01.
- The Sooners also had a 19-game streak under Stoops from 2002-04.

Margin of Victory

- The Sooners have posted 10 shutouts against incoming opponents, including three against Big 12 foes.
- Oklahoma's biggest wins are a 77-0 defeat of Texas A&M (11/8/03) and a 68-0 win over UTEP (9/14/02).
- OU's average margin of victory at home has been 22 points or higher each of the past six seasons and 11 of 13 seasons under Stoops.
- OU's five losses at home in the last 14 seasons have come by a combined 35 points, an average of 7.0 points per game.
- Only one game has gone into overtime, a 37-30 OU win vs. Baylor (10/22/05).

Attendance Lately

- In 2011, Oklahoma ranked No. 13 nationally in average attendance at 85,161.
- OU's average attendance last season was 103.7% of Memorial Stadium's official capacity.
- Only Oregon, TCU, Nebraska and Texas A&M had higher percentages over capacity.
- In 2011, OU's win over Texas A&M drew the highest attendance in stadium history at 85,709.

Record-Setting Attendance

- Oklahoma has drawn 6,368,331 fans for Bob Stoops' 84 home games (started in 1999) and all have been sold out.
- The current string of sellouts is the longest in school history, eclipsing a mark of 69 from 1971-84.
- A school-record 86,031 fans witnessed Oklahoma's home game against Notre Dame (10/27), the largest crowd ever to witness a sporting event in the state of Oklahoma.
- In 2011, Oklahoma fans set a record for average . season attendance at 85,161.
- OU has exceeded the seating capacity of 82,112 at Gaylord Family - Oklahoma Memorial Stadium in 51 straight games.
- The top nine seasons for home attendance at Oklahoma have been during Stoops' tenure as head coach.
- Of the top 10 crowds at Gaylord Family Oklahoma Memorial Stadium, all have come in the past six years.

Home Winning Percentage

Since the start of the 1999 season, Bob Stoops' first sesaon at OU, Oklahoma is second nationally in home winning percentage at .940, holding a record of 79-5 over that span.

| | Team | Record | Win % |
|----|---------------|--------|-------|
| 1. | Boise State | 83-2 | .976 |
| 2. | OKLAHOMA | 79-5 | .940 |
| 3. | TCU | 69-10 | .873 |
| 4. | Virginia Tech | 78-12 | .867 |
| 5. | Ohio State | 84-13 | .866 |



Record Watch

CAREER RECORD WATCH

| | CANLEN NE | | |
|-----|-------------------------|--------------|-------|
| Ree | ceptions | | |
| 1. | Ryan Broyles | 2008-11 | 349 |
| 2. | Mark Clayton | 2001-04 | 221 |
| 3. | Juaquin Iglesias | 2005-08 | 202 |
| 4. | Quentin Griffin | 1999-02 | 169 |
| 5. | DeMarco Murray | 2007-10 | 167 |
| | KENNY STILLS | 2010-pres. | 167 |
| Ree | ceiving Yards | | |
| 1. | Ryan Broyles | 2008-11 | 4,586 |
| 2. | Mark Clayton | 2001-04 | 3,241 |
| 3. | Juaquin Íglesias | 2005-08 | 2,861 |
| 4. | Malcolm Kelly | 2005-07 | 2,285 |
| 5. | KENNY STILLS | 2010-pres. | 2,192 |
| Τοι | ıchdown Receptio | ns | |
| 1. | Ryan Broyles | 2008-11 | 45 |
| 4. | Malcolm Kelly | 2005-07 | 21 |
| 5. | Juaquin Iglesias | 2005-08 | 19 |
| 6. | Manuel Johnson | 2005-08 | 17 |
| | Travis Wilson | 2002-05 | 17 |
| | KENNY STILLS | 2010-pres. | 17 |
| Net | t Punting Average | | |
| 1. | TRESS WAY | 2009-pres. | 43.8 |
| 2. | Jeff Ferguson | 1998-01 | 42.5 |
| | · · · · · · · · · · · · | | |
| | ks by a Linebacke: | r | |
| 1. | Rocky Calmus | 1998-01 | 14.0 |
| 5. | Rufus Alexander | 2002-06 | 10.5 |
| б. | 5 players | multiple | 7.0 |
| | TOM WORT | 2010-pres. | 7.0 |
| 12. | COREY NELSON | 2010-pres. | 6.5 |
| Pas | s Deflections | | |
| 1. | Derrick Strait | 2000-03 | 55 |
| 2. | Roy Williams | 1999-01 | 44 |
| 3. | Mike Woods | 1996-99 | 37 |
| 4. | Darrius Johnson | 1992-95 | 30 |
| 5. | DEMONTRE HURS | T 2010-pres. | 29 |
| | | | |



Climbing the NCAA Career Records



I SOONERSPORTS.COM

This Record's Already Taken

After three years, Jones holds multiple OU records and will look to add to his total this year.

Career

Passing Yards, Passing Attempts, Passing Completions, 300-Yard Games, 400-Yard Games, Touchdown Passes, Total Offense, Starts

Season

Passing Attempts, Pass Completions, 400-Yard Games



OKLAHOMA CAREER RECORDS

| Wins by a Quarterback | | | | | | | | | | |
|-----------------------|---------------------|------------|--------|--|--|--|--|--|--|--|
| 1. | LANDRY JONES | 2009-pres. | 34 | | | | | | | |
| 2. | Steve Davis | 1973-75 | 32 | | | | | | | |
| | | | | | | | | | | |
| Passing Yards | | | | | | | | | | |
| 1. | LANDRY JONES | 2009-pres. | 14,387 | | | | | | | |
| 2. | Sam Bradford | 2007-09 | 8,403 | | | | | | | |
| _ | | | | | | | | | | |
| | uchdown Passes | | | | | | | | | |
| 1. | LANDRY JONES | 2009-pres. | 105 | | | | | | | |
| 2. | Sam Bradford | 2007-09 | 88 | | | | | | | |
| Da | ss Completions | | | | | | | | | |
| 1. | • | 2000 mros | 1 100 | | | | | | | |
| ••• | | 2009-pres. | 1,190 | | | | | | | |
| 2. | Josh Heupel | 1999-00 | 654 | | | | | | | |
| Pas | ss Attempts | | | | | | | | | |
| 1. | LANDRY JONES | 2009-pres. | 1,893 | | | | | | | |
| 2. | Josh Heupel | 1999-00 | 1,025 | | | | | | | |
| | | | | | | | | | | |
| Pas | ss Completion Perce | entage | | | | | | | | |
| 1. | Sam Bradford | 2007-09 | .676 | | | | | | | |
| 2. | Josh Heupel | 1999-00 | .638 | | | | | | | |
| 3. | Jason White | 1999-04 | .633 | | | | | | | |
| 4. | LANDRY JONES | 2009-pres. | .629 | | | | | | | |

Landry Jones is among 30 NCAA FBS studentathletes who were selected as candidates for the 2012 Senior CLASS Award® in collegiate football. To be eligible, a student-athlete must be an NCAA Division I FBS senior and have notable achievements in four areas of excellence - community, classroom, character and competition.

Ten names will be placed on the official ballot. Ballots will be distributed through a nationwide voting system to media, coaches and fans.





Team Notes



SOONERS IN SI

For the 32nd time, *Sports Illustrated* featured the Sooners by putting senior QB Landry Jones on one of five regional covers for its college football preview issue. The magazine tabbed Jones as one of its Heisman hopefuls in the issue.

SI also named junior offensive lineman Gabe Ikard and junior defensive back Tony Jefferson to its preseason second-team All-America squad.

Ikard was named to the Outland Trophy watch list earlier this year. Playing at left guard and center, Ikard earned third team All-America accolades from the Associated Press and Yahoo! in addition to receiving first-team All-Big 12 honors and second-team Academic All-America recognition.

Jefferson, who has also been named to the Bednarik, Camp, Nagurski and Thorpe watch lists, led the Sooners with four interceptions and was third on the squad with 74 tackles in 2011 to earn honorable mention All-Big 12.

WATCH THESE GUYS

Sooners on preseason award watch lists ...

| AFCA Good Works | Jones |
|-------------------|--------------------------|
| Bednarik Award | Hurst, Jefferson |
| Biletnikoff Award | Stills |
| Butkus Award | Wort |
| Camp Award | Jefferson, Jones, Stills |
| Groza Award | Hunnicutt |
| Hendricks Award | Washington |
| Lombardi Award | Habern, Ikard, Nelson |
| Manning Award | Jones |
| Maxwell Award | Jones, Stills, Whaley |
| Nagurski Award | Hurst, Jefferson, Wort |
| O'Brien Award | Jones |
| Outland Trophy | Habern, Ikard |
| Rimington Trophy | Habern |
| Thorpe Award | Jefferson |

Climbing the Big 12 Career Records

In addition to the NCAA records (page 12), Landry Jones is also climbing his way up the Big 12 record book and ranks in the top three in several categories:

Plays

| Pla | ys | | |
|-----|----------------------------|------------|--------|
| 1. | Brad Smith, Missouri | 2002-05 | 2,283 |
| 4. | Colt McCoy | 2006-09 | 2,092 |
| 5. | Chase Daniel, Missouri | 2005-08 | 1,972 |
| 6. | LANDRY JONES, OKLAHOMA | 2009-pres. | 1,963 |
| Tot | al Offense | | |
| 1. | Graham Harrell, Texas Tech | 2005-08 | 15,611 |
| 2. | Colt McCoy, Texas | 2006-09 | 14,824 |
| 3. | LANDRY JONES, OKLAHOMA | 2009-pres. | 14,031 |
| Pas | ssing Yards | | |
| 1. | - | 2005-08 | 15,793 |
| 2. | LANDRY JONES, OKLAHOMA | 2009-pres. | 14,387 |
| Pas | ssing Attempts | | |
| 1. | 5 1 | 2005-08 | 2,011 |
| 2. | LANDRY JONES, OKLAHOMA | | |
| Pas | ssing Completions | | |
| 1. | • • | 2005-08 | 1,403 |
| 2. | , | | 1,231 |
| 3. | LANDRY JONES, OKLAHOMA | 2009-pres. | 1,190 |
| Pas | sing Touchdowns | | |
| 1. | Graham Harrell, Texas Tech | 2005-08 | 134 |
| 2. | Colt McCoy, Texas | 2006-09 | 112 |
| 3. | LANDRY JONES, OKLAHOMA | 2009-pres. | 105 |
| | | | |
| | | | |

SOONERS IN THE NFL

The 2012 NFL season opened with 24 former Sooners on active rosters, injured reserve (IR), practice squad (PS) and the Physically Unable to Perform List (PUP).

| DE | Frank Alexander | - | Carolina |
|----|-------------------|---|-------------------|
| DE | Jeremy Beal | - | Denver (IR) |
| QB | Sam Bradford | - | St. Louis |
| 0T | Cory Brandon | - | Chicago (PS) |
| 0T | Jammal Brown | - | Washington (PUP) |
| WR | Ryan Broyles | - | Detroit |
| FS | Quinton Carter | - | Denver |
| 0G | Chris Chester | - | Washington |
| LB | Keenan Clayton | - | Oakland |
| DE | Auston English | - | Cleveland (IR) |
| СВ | Jamell Fleming | - | Arizona |
| TE | Jermaine Gresham | - | Cincinnati |
| TE | James Hanna | - | Dallas |
| РК | Garrett Hartley | - | New Orleans |
| 0G | Davin Joseph | - | Tampa Bay (IR) |
| DE | Ronnell Lewis | - | Detroit |
| LB | Travis Lewis | - | Detroit |
| 0T | Phil Loadholt | - | Minnesota |
| LB | Curtis Lofton | - | New Orleans |
| DT | Gerald McCoy | - | Tampa Bay |
| RB | DeMarco Murray | - | Dallas (pictured) |
| RB | Adrian Peterson | - | Minnesota |
| 0T | Donald Stephenson | - | Kansas City |
| 0T | Trent Williams | - | Washington |
| | | | |

Sooner Sports TV

•

•

•

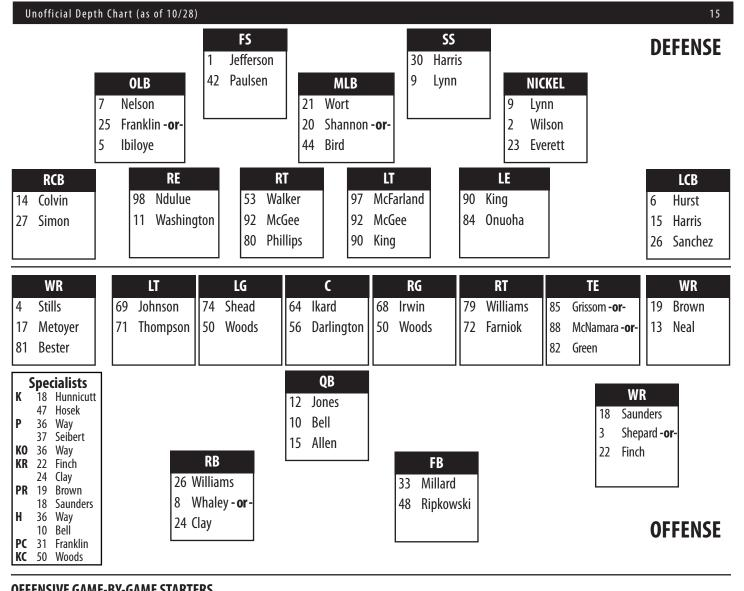
- Oklahoma and FOX Sports have agreed to a 10-year multimedia programming partnership featuring "Sooner Sports TV powered by FOX Sports."
- This multi-platform network that provides for immediate and wide distribution of at least 1,000 hours of Sooner sports programming annually on a variety of FOX Sports outlets
- "Sooner Sports TV powered by FOX Sports" has an immediate distribution reach of approximately 9 million TV homes in Oklahoma, Texas, Arkansas and Louisiana with potential for future growth."
- OU Director of Athletics Joe Castiglione: "This really gives us the best of all possible worlds. We'll have substantial OU branding and programming along with immediate and full distribution for fans throughout Oklahoma, Texas, our region through a variety of FOX platforms. The exciting part is it also gives us a chance to grow along with our media partner. We really thought this approach would serve our fans the best way possible."



OU Football on Sooner Sports TV

| Date | Time | - Program | Channel |
|-------|------------|------------------------------|----------|
| 10/29 | Noon | FB Press Conference | FS Okla. |
| | 3 p.m. | OU Review: FB vs. Notre Dame | FS Okla. |
| 10/30 | 7 p.m. | Sooner Sports Talk | FS Okla. |
| | 10:30 p.m. | Sooner Sports Pad | FS Okla. |
| 11/1 | 9 p.m. | Coach's Corner (delay) | FS Okla. |
| 11/3 | 10 a.m. | Sooner Sports Game Day | FS Okla. |
| 11/4 | 8 p.m. | Sooner FB w/ Bob Stoops | FS SW |





| OFFEN | UFFENSIVE GAME-BY-GAME STARTERS | | | | | | | | | | | |
|--------------|---------------------------------|-------|----------------|---------------|----------------|----------|--------|------------|-------|-------|-------|---------------|
| Date | Game | QB | RB | FB/TE/WR | WR/FB | WR | WR | LT | LG | C | RG | RT |
| 9/1 | at UTEP | Jones | Whaley | Millard (FB) | Metoyer (WR) | J. Brown | Stills | L. Johnson | Shead | Ikard | Irwin | Dar. Williams |
| 9/8 | Florida A&M | Jones | Whaley | McNamara (TE) | Metoyer (WR) | J. Brown | Stills | L. Johnson | Shead | Ikard | Irwin | Dar. Williams |
| 9/22 | Kansas State | Jones | Whaley | Shepard (WR) | Metoyer (WR) | J. Brown | Stills | L. Johnson | Shead | Ikard | Irwin | Dar. Williams |
| 10/6 | at Texas Tech | Jones | Dami. Williams | Millard (FB) | Metoyer (WR) | J. Brown | Stills | L. Johnson | Shead | Ikard | Irwin | Dar. Williams |
| 10/13 | vs. Texas | Jones | Dami. Williams | Millard (FB) | Ripkowski (FB) | J. Brown | Stills | L. Johnson | Shead | Ikard | Irwin | Dar. Williams |
| 10/20 | Kansas | Jones | Dami. Williams | Shepard (WR) | Saunders (WR) | J. Brown | Stills | L. Johnson | Shead | Ikard | Irwin | Dar. Williams |
| <u>10/27</u> | Notre Dame | Jones | Dami. Williams | Shepard (WR) | Saunders (WR) | J. Brown | Stills | L. Johnson | Shead | Ikard | Irwin | Dar. Williams |
| <u>11/3</u> | at Iowa State | | | - | | | | | | | | |
| <u>11/10</u> | Baylor | | | | | | | | | | | |
| <u>11/17</u> | at West Virginia | | | | | | | | | | | |
| <u>11/24</u> | Oklahoma St. | | | | | | | | | | | |
| <u>12/1</u> | at TCU | | | | | | | | | | | |

DEFENSIVE GAME-BY-GAME STARTERS

| Date | Game | DE | DT | DT | DE | OLB/DB | MLB | OLB/NICKEL | CB | SS | FS | CB |
|--------------|------------------|--------|-----------|------------|------------|------------------|------|-------------------|-------|-----------|-----------|--------|
| 9/1 | at UTEP | Ndulue | McFarland | King | Washington | Co. Nelson (OLB) | Wort | Ibiloye (OLB) | Hurst | J. Harris | Jefferson | Colvin |
| 9/8 | Florida A&M | Ndulue | McFarland | King | Washington | Co. Nelson (OLB) | Wort | Lynn (N) | Hurst | J. Harris | Jefferson | Colvin |
| 9/22 | Kansas State | King | McFarland | Walker | Ndulue | Co. Nelson (OLB) | Wort | Lynn (N) | Hurst | J. Harris | Jefferson | Colvin |
| 10/6 | at Texas Tech | King | McFarland | Washington | Ndulue | Wilson (DB) | Wort | Lynn (N) | Hurst | J. Harris | Jefferson | Colvin |
| 10/13 | vs. Texas | King | McFarland | Walker | Ndulue | Co. Nelson (OLB) | Wort | Lynn (N) | Hurst | J. Harris | Jefferson | Colvin |
| 10/20 | Kansas | King | McFarland | Walker | Washington | Co. Nelson (OLB) | Wort | Lynn (N) | Hurst | J. Harris | Jefferson | Colvin |
| 10/27 | Notre Dame | King | McFarland | Walker | Washington | Co. Nelson (OLB) | Wort | Lynn (N) | Hurst | J. Harris | Jefferson | Colvin |
| 11/3 | at lowa State | - | | | | | | | | | | |
| <u>11/10</u> | Baylor | | | | | | | | | | | |
| <u>11/17</u> | at West Virginia | | | | | | | | | | | |
| <u>11/24</u> | Oklahoma St. | | | | | | | | | | | |
| 12/1 | at TCU | | | | | | | | | | | |

QUARTERBACKS

#12 LANDRY JONES

- Named to Walter Camp, Manning and Maxwell Award watch lists, is a finalist for the Senior CLASS Award and is a semi-finalist for the Davey O'Brien Award.
- Owns a 34-10 (.773) record as a starter, becoming the winningest QB in OU history vs. Texas (10/13).
- OU is 27-2 (.931) when he throws two or more TDs.
- All-time career leader at OU in pass yards (14,388), pass yards per game (327.0), pass attempts (1,892), pass completions (1,190), 300-yard games (24), 400yard games (9), TD passes (105), total offense (14,031) and total offense per game (318.9).
- One of two players in Big 12 history and one of seven in NCAA history to have 100 TD passes and 14,000 passing yards in his career.
- Second in Big 12 history in career passing yards behind Texas Tech's Graham Harrell (15,793).
- Top 25 in NCAA history in career pass yards, pass yards per game, TD passes, total offense, total offense per game.

#10 BLAKE BELL

- Scored four rushing TDs vs. Texas (10/13), becoming the third player in OU history to have two or more games with four or more rushing TDs.
- Scored two rushing TDs at Texas Tech (10/6).
- Had one rushing TD vs. KSU (9/22) and Notre Dame (10/27).
- Set career passing highs vs. Florida A&M (9/8), going 4 for 5 for 61 yards, including a 28-yard long.
- Set OU record last year for most rushing TDs by a freshman quarterback with 13.

#15 DREW ALLEN

- Played against Florida A&M (9/8).
- Against Tulsa (9/3/11) had four completions for 24 yards.
- Has played in 11 career games, totaling 160 yards on 18 for 30 passing.

RUNNING BACKS

#12 DOMINIQUE WHALEY

- Named to Maxwell Award watch list.
- Former walk-on earned a scholarship in 2012 after being a Burlsworth Trophy finalist in 2011.
- Registered a season-high 63 yards on 10 carries and a TD vs. Florida A&M (9/8).
- Played in six games in 2011 before suffering a broken left ankle on the first play at Kansas State (10/29/11).
- 2011 All Big-12 honorable mention, rushing for team-. high 627 yards on 113 carries, 9 TDs.

#26 DAMIEN WILLIAMS

- JR Ranks No. 3 in the Big 12 averaging 83.0 rushing ypg.
- Rushed for a career-high 167 yards vs. Texas (10/13), including a 95-yard TD, the third-longest in OU history.
- Recorded a career-high 82 rec. yards on six catches, adding 48 vards on 14 carries at Texas Tech (10/6).
- Rushed for a team-high 156 yards on 10 carries (15.6 avg) with four TDs vs. Florida A&M (9/8).
- His 156 rushing yards were the most by a Sooner in his . home debut in program history and his back-to-back 100-yard rushing games were the first by a Sooner to start his career since Adrian Peterson in 2004.
- Rushed for a team-high 103 yards on 10 carries in his OU debut, including a 65-yard run for a TD at UTEP (9/1).

#24 BRENNAN CLAY

- Had a career-long 41-yard rush vs. Kansas (10/20).
- Rushed for 59 yards and a TD vs. Texas (10/13).
- Scored two TDs and had 62 yards vs. Florida A&M (9/8).
- Had 89 yards on four kickoff returns, including a careerlong 44-yard return vs. Notre Dame (10/27)

FULLBACKS

#33 TREY MILLARD

SR

SO

JR

SR

JR

- 2011 All-Big 12 First Team, Academic All-District.
- Had a career-high 119 receiving yards, including a 73-yard reception and a 24-yard TD, adding 45 rush yards vs. Texas (10/13).
- Had two catches for 36 yards and a TD vs. Kansas (10/20).

#48 AARON RIPKOWSKI

Has played in 13 games in his career.

WIDE RECEIVERS

#4 KENNY STILLS

- Ranks fifth in the Big 12 with 6.4 receptions per game and sixth with 79.6 receiving ypg.
- Had seven catches for 43 vards and a TD along with a 13-yard rush at Texas Tech (10/6).
- . Posted a career-high 10 receptions for 120 yards and a TD vs. Florida A&M (9/8).
- Had a team-high 121 receiving yards (104 in the first half) on six receptions, including a career-high 68-yard TD catch at UTEP (9/1).
- Named to Walter Camp, Maxwell, Biletnikoff Award watch lists.
- Ranks No. 5 in the OU career record books in receiving yards (3,092) and 100-yard receiving games (5) and No. 6 in receiving TDs (17) and receptions (167).
- Registered a career-high 135 receiving yards and tied a career high with two TDs vs. Texas Tech (10/22/11).

#19 JUSTIN BROWN

- Ranks first in the Big 12 and second in the country averaging 19.0 yards per punt return.
- Had a 90-yard punt return for a TD vs. Kansas (10/20), the fifth-longest PR in OU history and the longest by a Sooner since Antonio Perkins' 91-yard return (8/30/02), finishing with four returns for 108 yards.
- Had five catches for 73 yards and a TD vs. Texas (10/13), adding a 44-yard punt return.
- Scored his first TD as a Sooner and fourth career TD on a 13-yard catch at Texas Tech (10/6).
- . Had a season-high six recs. for 48 yards vs. Kansas State (9/22).
- Had 55 yards on two catches and 102 yards on three punt returns vs. Florida A&M (9/8).
- Became the 11th player in program history to record three plays of 40 yards or more in a single game (46-yard reception, 43-yard punt return, a career-long 62-yard punt return) vs. Florida A&M (9/8).

#18 JALEN SAUNDERS

- Fresno State transfer set career highs of 15 receptions for 181 yards vs. Notre Dame (10/27), surpassing his previous highs of eight receptions and 174 yards.
- His 15 receptions tied an OU record first set by WR Ryan Broyles against Iowa State (10/16/10).
- Also tied an OU record for receptions in a quarter with eight in the first quarter.
- Caught two passes for 54 yards, including a 32-yard long, vs. Texas (10/13) in his Sooner debut.
- Had three catches for 38 yards vs. Kansas (10/20).

#17 TREY METOYER

- Set a career best with 39 yards on three catches vs. Kansas State (9/22).
- Caught his first career TD on an 18-yard pass vs. Florida A&M (9/8), finishing with three catches for 30 yards.

#3 STERLING SHEPARD

Set career highs in his first career start vs. Kansas State (9/22) with 108 yards on seven receptions along with his first career TD.

Became the seventh freshman in OU history to go over 100 yards receiving and the first since Ryan Broyles gained 141 yards at Cincinnati (9/6/08).

15

JR

FR

JR

SO

FR

JR

JR

SR

SO

SO

SO

JR

- Caught a 9-yard TD vs. Kansas (10/20), finishing with three catches for 46 yards.
- Wears the same iersev number (#3) as his late father. Derrick, who lettered at WR for OU from 1983-86.

#81 LACOLTAN BESTER

Caught a six-yard pass vs. Florida A&M (9/8).

#13 DURRON NEAL

JR

SO

JR

SR

JR

FR

FR

First catch of his career was a 13-yard reception at Texas Tech (10/6), finishing with 2 receptions for 38 yards.

TIGHT ENDS

#82 BRANNON GREEN

- Caught an 18-yard TD pass at UTEP (9/1) for the first reception of his OU career.
- Attended Fort Scott CC the last two years.

#85 GENEO GRISSOM

- Switched to tight end in the spring after playing defensive end last season.
- Played in six games in 2011, totaling five tackles, 1 TFL.

#88 TAYLOR MCNAMARA

Started in his first career game vs. Florida A&M (9/8).

OFFENSIVE LINE

#64 GABE IKARD

- Has started at center in every game in 2012.
- 2012 Sports Illustrated Preseason All-American in addition to being named to Outland Trophy, Lombardi Award watch lists.
- 2011 All-Big 12 First Team, Academic All-America Second Team. .
 - Has started 14 games at center (7 in 2011, 7 in 2012) and 15 games at left guard in his career (12 in 2010, 6 in 2011).

#68 BRONSON IRWIN

- Made his first start at right guard at UTEP (9/1) and has started at that position every game this season.
- Has seen action in 29 career games, including all 13 in 2011 and every game in 2012.

Played in 19 career games over the past two seasons.

Has started at left guard in every game this season and

Has started at right tackle in every game this season in

Played in nine games at right tackle as a redshirt in 2011.

Has played in every game this season at left tackle.

Played in five games as a redshirt freshman in 2011.

Finished chemotheraphy on Oct. 1 after being treated

throughout the summer and fall after being diagnosed

Backup left guard and starting deep snapper.

with Hodgkin's lymphoma this past spring.

has 17 games played (12 starts) in his career.

addition to seeing time at right tackle.

addition to seeing time at right guard.

#69 LANE JOHNSON Has started in every game this season at left tackle in

#74 ADAM SHEAD

#79 DARYL WILLIAMS

#71 TYRUS THOMPSON

#50 AUSTIN WOODS

DEFENSIVE ENDS

#90 DAVID KING

- Versatile lineman started at right DT in first two games. Started at left DE in last four games.
- Can play any spot on the defensive front if called upon. Played in 13 games (five starts) in 2011 with 31
- tackles, four TFLs, 2.0 sacks. Has played in 48 career games with 15 starts and 59
- total tackles.

#98 CHUKA NDULUE

- Had six tackles and 1.0 sack vs. Kansas (10/20). Had a career-high 1.0 sack and added two tackles vs.
- Florida A&M (9/8). Made his first career start at UTEP (9/1) at left DE, totaling a career-best seven tackles and 0.5 sacks.

#11 R.J. WASHINGTON

- Named to Hendricks Award watch list.
- Started at right DT, posting five tackles and a TFL at Texas Tech (10/6).
- Made his first career start at right DE at UTEP (9/1), producing a career-high six tackles.
- Played in 32 career games, including all 13 in 2011.

#84 MIKE ONUOHA

- Backup at left DE played in first career game vs. Florida A&M (9/8), totaling one tackle.
- Three-star recruit out of Sante Fe HS in Edmond, Okla.

DEFENSIVE TACKLES

#53 CASEY WALKER

- Returned a fumble 45 yards vs. Kansas (10/20), the fourth-longest fumble return by an OU DL.
- Started at right DT vs. Texas (10/13) with two tackles and 1.0 TFL.
- Has 37 tackles, 4.0 TFL, 1.0 sack and two FF in 26 career games with 15 starts.

#97 JAMARKUS MCFARLAND

- Had first INT of his career in a start at Texas Tech (10/6).
- Left DT registered first 2.0 career sacks and three total
- tackles vs. Florida A&M (9/8). Started at left DT at UTEP (9/1) and vs. Kansas State (9/22), recording five tackles in each game.
- Has played in 43 games with 17 starts in his career.

#92 STACY MCGEE

Saw first duty vs. Notre Dame (10/27), totaling one tackle. Has played in 29 career games with 14 starts.

#80 JORDAN PHILLIPS

Had a career-high four tackles vs. Kansas (10/20).

LINEBACKERS

#7 COREY NELSON

- Named to Lombardi Award watch list.
- Had 2.0 TFL, one PBU and a QBH vs. Texas (10/13).
- Had six tackles and a sack at Texas Tech (10/6).
- 2011 All-Big 12 honorable mention and Academic All-Big 12 has 103 tackles, 14.5 TFL, 7.0 sacks, and six PBU in his career.

#21 TOM WORT

- Nagurski Trophy and Butkus Award watch list honoree.
- Has started every game in 2012 at MLB, posting a season-high seven tackles at UTEP (9/1).
- Had seven tackles, 2.0 TFL, 1.0 sack and a FF vs. Kansas (10/20).
- Forced a fumble vs. Texas (10/13).
- 2011 All-Big 12 honorable mention has 169 tackles, 15.5 TFL, 10.0 sacks and two INTs in his career.

#44 JAYDAN BIRD

SR

SO

SR

FR

SR

SR

SR

FR

JR

JR

Had five tackles vs. Kansas (10/20).

#25 AARON FRANKLIN

- Led team with career-high six tackles vs. Florida A&M • (9/8), adding 1.0 TFL.
- Had five tackles vs. Kansas (10/20).

#5 JOSEPH IBILOYE

- Started at OLB at UTEP (9/1) when the team opened in a three-LB set, totaling one tackle.
- Backup at middle linebacker after redshirting in 2011.

#20 FRANK SHANNON

- Had a career-high six tackles and 1.0 sack at Texas Tech • (10/6).
- Backup at middle linebacker played in his first career game vs. Florida A&M (9/8), racking up three tackles.

CORNERBACKS

#14 AARON COLVIN

- Has started all seven games at right CB.
- Had 10 tackles vs. Notre Dame (10/27).
- Had an INT vs. Texas (10/13), his second in as many games.
- Ranks fifth in the Big 12 with 1.14 passes defended per game.
- Notched six tackles and an INT at Texas Tech (10/6) and had a PBU that led to a 46-yard INT return by S Javon Harris.

#6 DEMONTRE HURST

- Named to Bednarik Award, Nagurski Trophy watch lists. Had seven tackles, 1.0 sack and two PBU vs. Notre Dame (10/27).
- Had four tackles and a fumble recovery vs. Texas (10/13). . Recorded a season-high five tackles vs. Kansas State
- (9/22), including two on special teams coverage.
- Had three tackles and two PBUs at UTEP (9/1) and three tackles vs. Florida A&M (9/8).
- Has 144 tackles, 10.0 TFL, 28 PBUs and two INTs in his . career.

#15 LAMAR HARRIS

SR Has 11 tackles in 2012, including four vs. Kansas (10/20). Has played in 20 career games. .

#27 GARY SIMON

Backup at right corner recorded his first career tackle at • Texas Tech (10/6).

SAFETIES

#30 JAVON HARRIS

- Second on the team with 36 tackles with 21 solo tackles.
- Has started all seven games at SS. . Tied a career high with two INTs vs. Kansas (10/20), adding four tackles.
- Returned an INT for a 46-yard TD at Texas Tech (10/6).
- Had a career-high 12 tackles vs. Kansas State (9/22).
- Started at strong safety vs. Florida A&M (9/8), .
- intercepting his first pass of the season. .
- At UTEP (9/1), had eight tackles and 1 TFL.

#1 TONY JEFFERSON

- 2012 Sports Illustrated Preseason All-American along with being named to the Bednarik, Nagurski, Thorpe and Walter Camp Award watch lists.
- Has started all seven games at FS.
- Leads the team with 59 total tackles (36 solo), including four games with double-digit tackles.
- . Had a team-high 11 tackles vs. Kansas (10/20) and vs. Notre Dame (10/27).
- Had a team-high seven tackles with 2.0 TFL and an INT vs. Texas (10/13).

SOONERSPORTS.COM

Had a career-high 14 tackles vs. Kansas State (9/22). Totaled a team-high 10 tackles and a PBU at UTEP (9/6).

16

JR

SO

JR

SR

50

SR

SR

JR

JR

SR

JR

#9 GABE LYNN

SR

SO

SR

FR

JR

SR

FR

SR

JR

- Had 1.5 TFL at UTEP (9/1).
- Played in 10 games with two starts in 2011, totaling 22 tackles, two TFLs and two PBUs.

#2 JULIAN WILSON

- Started at Texas Tech (10/6), totaling six tackles and 1 TFL.
- Had three tackles vs. Kansas (10/20).
- Backup at nickelback had two tackles vs. Kansas State (9/22).

#23 KASS EVERETT

Had 1.0 TFL vs. Kansas (10/20). First-year transfer out of Pierce College (Calif.) played in first career game vs. Florida A&M (9/8).

#42 JESSE PAULSEN

#18 MICHAEL HUNNICUTT

(118) last year.

#43 PATRICK O'HARA

#22 ROY FINCH

#24 BRENNAN CLAY

#19 JUSTIN BROWN

43-yard effort.

#18 JALEN SAUNDERS

#36 TRESS WAY

Backup at FS had three tackles vs. Texas (10/13) and vs. Florida A&M (9/8).

SPECIALISTS

Second in the Big 12 with a 90.9 (9/10) FG percentage

this season and is fourth among kickers averaging 9.0 ppg.

Scored 13 points on two FGs and seven PATs vs. Texas (10/13).

Kicked a career-high nine PATs vs. Florida A&M (9/8).

Tied the OU record for field goals in a season with 21

and tied the school record for points by a freshman

Kicked a season-long 71-yard punt at Texas Tech (10/6),

Had punts of 54, 52 and 50 yards at UTEP (9/1).

ahead of Jeff Ferguson (1998-01) at 42.5 ypp.

Kickoff specialist has 10 touchbacks in four games.

RETURN MEN

100-yard return tied for the longest in school history

Had three kickoff returns for 87 yards, including a 39-

Had two kickoff returns for 69 yards vs. Kansas State

Ranks first in the Big 12 and second in the country

Had 102 total punt return yards vs. Florida A&M

Had a 44-yard punt return vs. Texas (10/12).

and 32 kick returns for 743 yards in his career.

(9/8), including a career-long 62-yard return and a

Had an 8.1-yard avg. in three seasons returning at Penn St.

Fresno State transfer has six punt returns for 69 yards

Had a 90-yard punt return for a TD vs. Kansas (10/20),

96 yards on three returns vs. Texas (10/13).

averaging 19.0 yards per punt return.

the fifth-longest PR in OU history.

Had a career-long 42-yard kickoff return, finishing with

Had a 100-yard kickoff return for a TD vs. Kansas

and was the fourth 100-yard play in OU history.

(10/20), the first kick return TD of his career.

yard long vs. Florida A&M (9/8).

(9/22), including a 36-yard long.

Ranks No. 3 among active punters in the NCAA with

9,928 total punt yards and No. 11 with a 43.7 average.

Career average currently ranks No. 1 in OU history just

the fourth 70-yard punt of his career.

Had two tackles in three games in 2011.

| | | | | | | | | | | | | | 0.0 50 | |
|----|-------------------------------------|------------|------------|----------|----------|--|--|----------|--------------------------------------|------------|------------|------------------------------------|-------------|---|
| 1 | Jefferson, Tony | 5-11 | 212 | DB | JR | Chula Vista, Calif. (Eastlake HS) | | 47 | Hosek, Eric | 5-10 | 150 | K | RS FR | Sherman, Texas (Sherman HS) |
| 2 | Wilson, Julian | 6-2 | 191 | DB | S0 | Moore, Okla. (Southmoore HS) | | 48 40 | Ripkowski, Aaron | 6-1 | 260 | FB | SO SO | Dayton, Texas (Dayton HS) |
| 3 | Shepard, Sterling | 5-10 | 188 | WR | FR | Oklahoma City, Okla. (Heritage Hall HS) | | 49 50 | Driskill, David | 6-1 | 239 | DE | S0 | Oklahoma City, Okla. (Casady HS) |
| 4 | Stills, Kenny | 6-1 | 190 | WR | JR | Encinitas, Calif. (La Costa Canyon HS) | | 50 | Woods, Austin | 6-4 | 293 | 0L | JR | Rockwall, Texas (Rockwall-Heath HS) |
| 5 | Ibiloye, Joseph | 6-3 | 218 | LB | SR | Garland, Texas (South Garland HS) | | 51 | Thompson, Kaleb | 5-11 | 200 | LB | FR | Moore, Okla. (Southmoore HS) |
| 6 | Hurst, Demontre | 5-10 | 183 | DB | SR | ncaster, Texas (Lancaster HS) | | 52 | Hughes, John-Philip | 6-4 | 250 | 0L DT | RS FR | Tulsa, Okla. (Edison HS) |
| 7 | Nelson, Corey | 6-1 | 219 | LB | JR | Dallas, Texas (Skyline HS) | | 53 | Walker, Casey Kasitati Nila | 6-2 | 309 | DT | SR DC ED | Garland, Texas (Garland HS) |
| 8 | Powell, Joe | 6-0 | 173 | DB | JR | Dallas, Texas (Skyline HS) | | 54 56 | Kasitati, Nila Darlington Tu | 6-4 6-3 | 309 | OL OL | RS FR FR | Euless, Texas (Trinity HS) |
| 8 | Whaley, Dominique | 5-11 | 204 | RB | SR | Lawton, Okla. (Langston) | | 50 58 | Darlington, Ty Pounds, Paul | 6-2 | 266 220 | DE | FR | Apopka, Fla. (Apopka HS) |
| 9 | Knight, Trevor | 6-1 | 197 199 | QB DB | FR | San Antonio, Texas (Reagan HS) | | 50 59 | Hughes, Nathan | | 220 | 0L | RS FR | El Paso, Texas (Coronado HS) Spring, Texas (Klein Oak HS) |
| 9 | Lynn, Gabe Bell, Blake | 6-0 6-6 | 254 | QB | JR SO | Tulsa, Okla. (Jenks HS) Wichita, Kan. (Bishop Carroll HS) | | 59 62 | Colling, Kyle | 6-6 6-5 | 240 | 0L 0L | SO | Arcade, N.Y. (Pioneer HS) |
| 10 | Favors, Rashod | 0-0 6-1 | 254 | DE | 50 S0 | Fort Worth, Texas (Dunbar HS) | | 62 64 | lkard, Gabe | 6-3 | 275 | 0L | JR | Oklahoma City, Okla. (Bishop McGuinness HS) |
| 11 | Thompson, Kendal | 6-1 | 184 | QB | RS FR | Oklahoma City, Okla. (Southmoore HS) | | 67 | Hollis, Robert | 6-4 | 333 | 0L | RS FR | Tulsa, Okla. (Edison HS) |
| 11 | Washington, R.J. | 6-3 | 256 | DE | SR | Fort Worth, Texas (Keller Fossil Ridge HS) | | 68 | Irwin, Bronson | 6-5 | 307 | 0L | JR | Mustang, Okla. (Mustang HS) |
| 12 | Jones, Landry | 6-4 | 218 | QB | SR | Artesia, N.M. (Artesia HS) | | 69 | Johnson, Lane | 6-7 | 303 | 0L | SR | Groveton, Texas (Kilgore College) |
| 13 | Anderson, Tyler | 6-2 | 210 | LB | FR | Magnolia, Texas (Magnolia West HS) | | 71 | Thompson, Tyrus | 6-5 | 303 | 0L | SO | Pflugerville, Texas (Pflugerville HS) |
| 13 | Neal, Durron | 5-11 | 201 | WR | FR | St. Louis, Mo. (De Smet Jesuit HS) | | 72 | Farniok, Derek | 6-9 | 319 | 0L | RS FR | Sioux Falls, S.D. (Washington HS) |
| 14 | Colvin, Aaron | 6-0 | 181 | DB | JR | Owasso, Okla. (Owasso HS) | | 73 | Hartsook, Dylan | 6-4 | 275 | 0L | FR | Midwest City, Okla. (Choctaw HS) |
| 15 | Allen, Drew | 6-5 | 226 | QB | JR | San Antonio, Texas (Alamo Heights HS) | | 74 | Shead, Adam | 6-4 | 307 | 0L | SO | Cedar Hill, Texas (Cedar Hill HS) |
| 15 | Harris, Lamar | 6-1 | 186 | DB | SR | Gilmer, Texas (Gilmer HS) | | 75 | Evans, Tyler | 6-5 | 315 | 0L | SR | Strafford, Mo. (Strafford HS) |
| 16 | Reynolds, Jaz | 6-2 | 198 | WR | JR | Houston, Texas (Eisenhower HS) | | 76 | Reed, Jake | 6-4 | 300 | 0L | JR | Ardmore, Okla. (Ardmore HS) |
| 17 | Metoyer, Trey | 6-1 | 190 | WR | FR | Whitehouse, Texas (Hargrave Academy) | 7 | 77 | Anderson, Marquis | 6-3 | 265 | DT | RS FR | Cibolo, Texas (Byron M. Steele HS) |
| 18 | Hunnicutt, Michael | 6-0 | 173 | K | SO | Richardson, Texas (Pearce HS) | | 78 | Marrs, Kyle | 6-5 | 320 | 0L | FR | San Antonio, Texas (Brandeis HS) |
| 18 | Saunders, Jalen | 5-9 | 160 | WR | JR | Elk Grove, Calif. (Fresno State) | | 79 | Williams, Daryl | 6-6 | 299 | 0L | SO | Lake Dallas, Texas (Lake Dallas HS) |
| 19 | Brown, Justin | 6-3 | 209 | WR | SR | Wilmington, Del. (Penn State) | | 80 | Phillips, Jordan | 6-6 | 318 | DT | RS FR | Towanda, Kan. (Circle HS) |
| 20 | Shannon, Frank | 6-1 | 230 | LB | RS FR | Dallas, Texas (Skyline HS) | 8 | 80 | Woods, Derrick | 6-1 | 185 | WR | FR | Inglewood, Calif. (Inglewood HS) |
| 21 | Brown, Austin | 6-5 | 204 | WR | RS FR | Buffalo, S.D. (Sioux Falls) | | 81 | Bester, Lacoltan | 6-3 | 205 | WR | JR | Scooba, Miss. (East Mississippi CC) |
| 21 | Wort, Tom | 6-0 | 237 | LB | JR | New Braunfels, Texas (New Braunfels HS) | | 81 | Grant, Sam | 6-7 | 234 | TE | FR | North Royalton, Ohio (St. Edward HS) |
| 22 | Finch, Roy | 5-7 | 175 | RB | JR | Niceville, Fla. (Niceville HS) | 8 | 82 | Green, Brannon | 6-2 | 250 | TE | JR | Altamont, Kan. (Fort Scott CC) |
| 22 | Johnson, Cortez | 6-2 | 191 | DB | SO | New Orleans, La. (Arizona) | 8 | 84 | Caudill, Don | 6-1 | 194 | WR | JR | Muldrow, Okla. (Muldrow HS) |
| 23 | Everett, Kass | 5-10 | 180 | DB | JR | Philadelphia, Pa. (Pierce College) | 8 | 84 | Onuoha, Mike | 6-5 | 235 | DE | FR | Edmond, Okla. (Santa Fe HS) |
| 23 | Williams, Danzel | 5-8 | 189 | RB | RS FR | Arlington, Texas (James Martin HS) | 8 | 85 | Grissom, Geneo | 6-4 | 247 | TE | SO | Hutchinson, Kan. (Hutchinson HS) |
| 24 | Clay, Brennan | 5-11 | 201 | RB | JR | San Diego, Calif. (Scripps Ranch HS) | 8 | 86 | Kitchens, Brandon | 5-11 | 161 | WR | FR | Jenks, Okla. (Jenks HS) |
| 24 | Franks, Trey | 5-10 | 184 | DB | JR | Orange, Texas (West Organe-Stark HS) | 8 | 87 | Bradley, Derrick | 5-8 | 173 | WR | SR | Houston, Texas (Alief Elsik HS) |
| 25 | Franklin, Aaron | 6-1 | 212 | LB | SO | Marshall, Texas (Marshall HS) | 8 | 88 | McNamara, Taylor | 6-5 | 238 | TE | FR | San Diego, Calif. (Westview HS) |
| 25 | Smith, David | 5-10 | 193 | RB | FR | Midlothian, III. (Bremen HS) | 8 | 89 | Buck, Chase | 6-3 | 231 | TE | JR | Edmond, Okla. (Derr Creek HS) |
| 26 | Sanchez, Zack | 5-11 | 170 | DB | FR | Keller, Texas (Central HS) | | 89 | Knight, Connor | 6-4 | 212 | TE | FR | San Antonio, Texas (Reagan HS) |
| 26 | Williams, Damien | 6-0 | 208 | RB | JR | San Diego, Calif. (Arizona Western) | | 90 | King, David | 6-5 | 286 | DE | SR | Houston, Texas (Strake Jesuit Prep) |
| 27 | Carter, Seth | 5-9 | 177 | WR | SO | Wichita Falls, Texas (Rider HS) | | 91 | Tapper, Charles | 6-4 | 265 | DE | FR | Baltimore, Md. (City College HS) |
| 27 | Simon, Gary | 6-1 | 180 | DB | FR | St. Petersburg, Fla. (Gibbs HS) | | 92 | McGee, Stacy | 6-4 | 299 | DT | SR | Muskogee, Okla. (Muskogee HS) |
| 28 | Ross, Alex | 6-1 | 204 | RB | FR | Jenks, Okla. (Jenks HS) | | 93 | Wade, Jordan | 6-4 | 290 | DT | FR | Round Rock, Texas (Stony Point HS) |
| 29 | Bothun, Grant | 5-11 | 183 | WR | FR | Rowlett, Texas (Rowlett HS) | | 94 95 | Peterson, Torrea | 6-3 | 277 | DT | S0 | San Antonio, Texas (East Central HS) |
| 29 | Hayes, Quentin | 6-0 | 181 | DB | S0 | Lancaster, Texas (Lancaster HS) | | 95 | Williams, Damon | 6-3 | 305 | DT | SO DC ED | Irving, Texas (Nimitz HS) |
| 30 | Harris, Javon | 5-11 | 206 | DB | SR | Lawton, Okla. (MacArthur HS) | | 96 07 | Tate, Mitch | 6-4 | 238 | DE | RS FR | Bartlesville, Okla. (Bartlesville HS) |
| 31 | Franklin, Daniel Musil, Marshall | 6-2 | 224 | LB FB | SR | Mount Airy, Ga. (Habersham Central HS) La Crosse, Kan. (La Crosse HS) | | 97 98 | McFarland, Jamarkus Ndulue, Chuka | 6-2 6-3 | 288 256 | DT DE | SR SO | Lufkin, Texas (Lufkin HS) Dallas, Texas (Dallas Jesuit Prep) |
| 32 | Musil, Marshall Millard, Trey | 6-2 6-2 | 241 256 | FB FB | JR JR | La Crosse, Kan. (La Crosse HS) Columbia, Mo. (Rock Bridge HS) | | 98 99 | Ndulue, Chuka Nelson, Chaz | 6-3 6-2 | 230 239 | DE DE | JR | Columbus, Ohio (Garden City CC) |
| 34 | Brooks, Daniel | 0-2 5-8 | 163 | RB | FR | Port Lavaca, Texas (Calhoun HS) | | " | Nelson, chaz | 0-2 | 239 | DL | אנ | columbus, onlo (darden city cc) |
| 36 | Ossom, Joel | 5-9 | 235 | FB | SR | Denton, Texas (Ryan HS) | | | | | | | | |
| 36 | Way, Tress | 6-1 | 215 | P | SR | Tulsa, Okla. (Union HS) | | 0 | | сцім | C CT | ACC | | |
| 37 | Booker, Chris | 5-7 | 165 | WR | RS-FR | Hempstead, Texas (Waller HS) | | U | KLAHOMA COA | СПІМ | וכט | АГГ | | |
| 37 | Seibert, Dylan | 6-3 | 215 | Р | RS FR | Tulsa, Okla. (Booker T. Washington HS) | | | | | | | | Head Coach |
| 38 | Steed, Jack | 6-5 | 215 | K | FR | Katy, Texas (Cinco Ranch HS) | Mike Stoops Associate Head Coach/Defensive Coord./DB | | | | | | | |
| 38 | Young, Brandon | 5-10 | 173 | DB | SO | Frisco, Texas (Frisco HS) | Bobby Jack Wright Assistant Head Coach/Special Teams Coord./DE | | | | | | | |
| 39 | Hodgson, Nick | 6-2 | 189 | K | SO | N. Richland Hills, Texas (N. Richland Hills HS) | Jay NorvellCo-Offensive Coordinator/WR | | | | | | | |
| 40 | Lindley, P.L. | 6-2 | 240 | LB | RS FR | Round Rock, Texas (Stony Point HS) | Josh Heupel | | | | | | | |
| 41 | Striker, Eric | 6-0 | 198 | LB | FR | Seffner, Fla. (Armwood HS) | Cale Gundy Recruiting Coordinator/RB | | | | | Recruiting Coordinator/RB | | |
| 42 | Paulsen, Jesse | 6-0 | 193 | DB | SR | Albuquerque, N.M. (New Mexico) | Tim KishAssistant Defensive Coordinator/LB | | | | | Assistant Defensive Coordinator/LB | | |
| 43 | O'Hara, Patrick | 6-0 | 192 | K | SR | Topeka, Kan. (Washburn) | | Jac | ckie Shipp | | | | | Defensive Line |
| 44 | Bird, Jaydan | 6-2 | 236 | LB | SR | Wichita, Kan. (Conway Springs HS) | | Jai | mes Patton | | | | | Centers/Offensive Guards |
| 45 | Gastelum, Caleb | 6-1 | 196 | LB | SO | Claremore, Okla. (Home School) | | Br | uce Kittle | | | | | Tackles/Tight Ends |
| 1 | Doughtio Eric | 6.0 | | DP | ED | Sugarland Toxas (Et Rond Christian Acad.) | | | | | | | | |

Numerical Roster

6-0 197 DB FR Sugarland, Texas (Ft. Bend Christian Acad.)

46 Doughtie, Eric

| | | | | | | | Г | | | | | | | | |
|----------|---------------------------------|-------------|------------|----------|----------|--|--|---|---------------------------------------|-------------------|--------------------|----------------|---|------------------------------|-----------------------------|
| 15 | Allen, Drew | 6-5 | 226 | QB | JR | San Antonio, Texas (Alamo Heights HS) | | 33 | Millard, Trey | 6-2 | 256 | FB | JR | Columbia, Mo. (| Rock Bridge HS) |
| 77 | Anderson, Marquis | 6-3 | 265 | DT | RS FR | Cibolo, Texas (Byron M. Steele HS) | o, Texas (Byron M. Steele HS) 32 Musil, Marshall 6-2 241 FB JR La C | | | | La Crosse, Kan. | (La Crosse HS) | | | |
| 13 | Anderson, Tyler | 6-2 | 210 | LB | FR | Magnolia, Texas (Magnolia West HS) | olia, Texas (Magnolia West HS) 98 Ndulue, Chuka 6-3 256 DE SO Dallas, Texas (Dallas Jesu | | | | allas Jesuit Prep) | | | | |
| 10 | Bell, Blake | 6-6 | 254 | QB | SO | Wichita, Kan. (Bishop Carroll HS) | | 13 | Neal, Durron | 5-11 | 201 | WR | FR | St. Louis, Mo. (D | e Smet Jesuit HS) |
| 81 | Bester, Lacoltan | 6-3 | 205 | WR | JR | Scooba, Miss. (East Mississippi CC) | | | | | (Garden City CC) | | | | |
| 44 | Bird, Jaydan | 6-2 | 236 | LB | SR | Wichita, Kan. (Conway Springs HS) | | | | Dallas, Texas (Sl | xyline HS) | | | | |
| 37 | Booker, Chris | 5-7 | 165 | WR | FR | Hempstead, Texas (Waller HS) | pstead, Texas (Waller HS) 43 O'Hara, Patrick 6-0 192 K SR To | | | Topeka, Kan. (W | /ashburn) | | | | |
| 29 | Bothun, Grant | 5-11 | 183 | WR | FR | Rowlett, Texas (Rowlett HS) | tt, Texas (Rowlett HS) 84 Onuoha, Mike 6-5 235 DE FR Edmo | | Edmond, Okla. | | | | | | |
| 87 | Bradley, Derrick | 5-8 | 173 | WR | SR | Houston, Texas (Alief Elsik HS) | | 36 | Ossom, Joel | 5-9 | 235 | FB | SR | Denton, Texas (I | • |
| 34 | Brooks, Daniel | 5-8 | 163 | RB | FR | Port Lavaca, Texas (Calhoun HS) | | 42 | Paulsen, Jesse | 6-0 | 193 | DB | SR | | .M. (New Mexico) |
| 21 | Brown, Austin | 6-5 | 204 | WR | RS FR | Buffalo, Wyo. (Sioux Falls) | | 94 | Peterson, Torrea | 6-3 | 277 | DT | SO | | kas (East Central HS) |
| 19 | Brown, Justin | 6-3 | 209 | | SR | Wilmington, Del. (Penn State) | | 80 | Phillips, Jordan | 6-6 | 318 | DT | RS FR | Towanda, Kan. | |
| 89 | Buck, Chase | 6-3 | 231 | TE | JR | Edmond, Okla. (Derr Creek HS) | | 8 | Powell, Joe | 6-0 | 173 | DB | JR | Dallas, Texas (Sl | |
| 27 | Carter, Seth | 5-9 | 177 | WR | SO | Wichita Falls, Texas (Rider HS) | | 58 | Pounds, Paul | 6-2 | 220 | DE | FR | El Paso, Texas (C | |
| 84 | Caudill, Don | 6-1 | 194 | WR | JR | Muldrow, Okla. (Muldrow HS) | | 76 | Reed, Jake | 6-4 | 300 | 0L | JR | Ardmore, Okla. | |
| 24 | Clay, Brennan | 5-11 | 201 | RB | JR | San Diego, Calif. (Scripps Ranch HS) | | 16 | Reynolds, Jaz | 6-2 | 198 | WR | JR | | (Eisenhower HS) |
| 62 | Colling, Kyle | 6-4 | 275 | 0L | S0 | Arcade, N.Y. (Pioneer HS) | | 48 | Ripkowski, Aaron | 6-1 | 260 | FB | SO | Dayton, Texas (I | |
| 14 | Colvin, Aaron | 6-0 | 181 | DB | JR | Owasso, Okla. (Owasso HS) | | 28 | Ross, Alex | 6-1 | 204 | RB | FR | Jenks, Okla. (Je | |
| 56 | Darlington, Ty | 6-3 | 266 | | FR | Apopka, Fla. (Apopka HS) | | 26 | Sanchez, Zack | 5-11 | 170 | DB | FR | Keller, Texas (Ce | |
| 46 | Doughtie, Eric | 6-0 | 197 | DB | FR | Sugarland, Texas (Ft. Bend Christian Acad.) | | 18 | Saunders, Jalen | 5-9 | 160 | WR | JR | Elk Grove, Calif. | |
| 49 | Driskill, David | 6-1 | 239 | DE | S0 | Oklahoma City, Okla. (Casady HS) | | 37 | Seibert, Dylan | 6-3 | 215 | Р | RS FR | , , | oker T. Washington HS) |
| 75 | Evans, Tyler | 6-5 | 315 | 0L | SR | Strafford, Mo. (Strafford HS) | | 20 | Shannon, Frank | 6-1 | 230 | LB | RS FR | Dallas, Texas (Sl | • |
| 23 | Everett, Kass | 5-10 | 180 | | JR | Philadelphia, Pa. (Pierce College) | | 74 | Shead, Adam | 6-4 | 307 | 0L | S0 | Cedar Hill, Texas | , |
| 72 | Farniok, Derek | 6-9 | 319 | 0L | RS FR | Sioux Falls, S.D. (Washington HS) | | 3 | Shepard, Sterling | 5-10 | 188 | WR | FR | | Okla. (Heritage Hall HS) |
| 10 | Favors, Rashod | 6-1 | 250 | DE | S0 | Fort Worth, Texas (Dunbar HS) | | 27 | Simon, Gary | 6-1 | 180 | DB | FR | St. Petersburg, I | |
| 22 | Finch, Roy | 5-7 | 175 | RB | JR | Niceville, Fla. (Niceville HS) | | 25 | Smith, David | 5-10 | 193 | RB | FR | | |
| 25 | Franklin, Aaron | 6-1 | 212 | | SO CD | Marshall, Texas (Marshall HS) | | 38 | Steed, Jack | 6-5 | 200 | K | FR | Katy, Texas (Cinco Ranch HS) | |
| 31 | Franklin, Daniel | 6-2 | 224 | LB | SR | Mount Airy, Ga. (Habersham Central HS) 4 Stills, Kenny 6-1 190 WR JR | | | (La Costa Canyon HS) | | | | | | |
| 24 | Franks, Trey | 5-10 | 184 | DB | JR | Orange, Texas (West Organe-Stark HS) 41 Striker, Eric 6-0 198 LB FR | | Seffner, Fla. (Ar | | | | | | | |
| 45 | Gastelum, Caleb | 6-1 | 196 | LB | SO FD | | laremore, Okla. (Home School) 91 Tapper, Charles 6-4 265 | | | DE | FR | | Baltimore, Md. (City College HS) Bartlesville, Okla. (Bartlesville HS) | | |
| 81 | Grant, Sam | 6-7 | 234 | TE TE | FR | | | 96 51 | Tate, Mitch | 6-4 | 238 | DE | RS FR | | |
| 82 | Green, Brannon | 6-2 | 250 | TE | JR | | | | Thompson, Kaleb | 5-11 | 200 | LB | FR | Moore, Okla. (So | |
| 85 | Grissom, Geneo Harris, Javon | 6-4 5-11 | 247 | DB | SO SR | Hutchinson, Kan. (Hutchinson HS) Lawton, Okla. (MacArthur HS) | | 11 71 | Thompson, Kendal | 6-1 | 184 | QB | RS FR | | Okla. (Southmoore HS) |
| 30 15 | Harris, Javon Harris, Lamar | 6-1 | 206 186 | DB | SR | Gilmer, Texas (Gilmer HS) | | 71 | Thompson, Tyrus | 6-5 | 303 | 0L DT | SO ED | - | as (Pflugerville HS) |
| 73 | Hartsook, Dylan | 6-4 | 275 | 0L | FR | Midwest City, Okla. (Choctaw HS) | | 93 52 | Wade, Jordan Walker, Casey | 6-4 | 290 | DT | FR | | (as (Stony Point HS) |
| 29 | Hayes, Quentin | 6-0 | 181 | DB | SO | Lancaster, Texas (Lancaster HS) | | 53 | Walker, Casey Washington, D. J | 6-2 | 309 | DT DE | SR | Garland, Texas (| |
| 39 | Hodgson, Nick | 6-2 | 189 | | SO | N. Richland Hills, Texas (N. Richland Hills HS) | | 11 36 | Washington, R.J. Way, Tress | 6-3 6-1 | 256 215 | P | SR SR | Tulsa, Okla. (Un | as (Keller Fossil Ridge HS) |
| 67 | Hollis, Robert | 6-4 | 333 | | RS FR | Tulsa, Okla. (Edison HS) | | 8 | | | | RB | SR | Lawton, Okla. (UI | |
| 47 | Hosek, Eric | 5-10 | 150 | | RS FR | Sherman, Texas (Sherman HS) | | o 26 | Whaley, Dominique Williams, Damien | 6-0 | 204 | RB | JR | | . (Arizona Western) |
| 52 | Hughes, John-Philip | 6-4 | 250 | | RS FR | Tulsa, Okla. (Edison HS) | | 20 95 | Williams, Damon | 6-3 | 305 | DT | SO | Irving, Texas (Ni | |
| 59 | Hughes, Nathan | 6-6 | 230 | | RS FR | Spring, Texas (Klein Oak HS) | | 23 | Williams, Danzel | 5-8 | 189 | RB | RS FR | - | (James Martin HS) |
| 18 | Hunnicutt, Michael | 6-0 | 173 | K | SO | Richardson, Texas (Pearce HS) | | 25 79 | Williams, Daryl | 6-6 | 299 | OL | SO | - | as (Lake Dallas HS) |
| 6 | Hurst, Demontre | 5-10 | 183 | | SR | Lancaster, Texas (Lancaster HS) | | 2 | Wilson, Julian | 6-2 | 191 | DB | 50 S0 | Moore, Okla. (Se | |
| 5 | Ibiloye, Joseph | 6-3 | 218 | | SR | Garland, Texas (South Garland HS) | | 2 50 | Woods, Austin | 6-4 | 293 | OL | JR | | (Rockwall-Heath HS) |
| 64 | lkard, Gabe | 6-3 | 210 | | JR | Oklahoma City, Okla. (Bishop McGuinness HS) | | 80 | Woods, Austin Woods, Derrick | 0-4 6-1 | 185 | WR | FR | | f. (Inglewood HS) |
| 68 | Irwin, Bronson | 6-5 | 307 | 0L 0L | JR | Mustang, Okla. (Mustang HS) | | 21 | Wort, Tom | 6-0 | 237 | LB | JR | - | Texas (New Braunfels HS) |
| 1 | Jefferson, Tony | 5-11 | 212 | | JR | Chula Vista, Calif. (Eastlake HS) | | 38 | Young, Brandon | 5-10 | 173 | DB | SO | Frisco, Texas (Fri | |
| 22 | Johnson, Cortez | 6-2 | 191 | | SO | New Orleans, La. (Arizona) | | 50 | .cang, brandon | 5 10 | ., , | 55 | 50 | | |
| 69 | Johnson, Lane | 6-7 | 303 | OL | SR | Groveton, Texas (Kilgore College) | | | // | | | | | | |
| 12 | Jones, Landry | 6-4 | 218 | | SR | Artesia, N.M. (Artesia HS) | | | (LAHOMA | | | | | | |
| 54 | Kasitati, Nila | 6-4 | 309 | 0L | RS FR | Euless, Texas (Trinity HS) | | " | RONUNCIATION | GUI | DF | | | | |
| 90 | King, David | 6-5 | 286 | | SR | Houston, Texas (Strake Jesuit Prep) | | | : Doughtie | | D | aw-tee | | rey Metoyer | muh-TWY-er |
| 86 | Kitchens, Brandon | 5-11 | 161 | WR | FR | Jenks, Okla. (Jenks HS) | Kass Everett | | | | | Kaas | | rey Milliard | MILL-erd |
| 89 | Knight, Connor | 6-4 | 212 | | FR | San Antonio, Texas (Reagan HS) | Derek Farniok | | | | FAR-n | | <u> </u> | Marshal Musil | MUE-sill |
| 9 | Knight, Trevor | 6-1 | 197 | QB | FR | San Antonio, Texas (Reagan HS) | | | eb Gastelum | _ | Gas-te | | _ 7 | Durron Neal | der-RON |
| 40 | Lindley, P.L. | 6-2 | 240 | | RS FR | Round Rock, Texas (Stony Point HS) | | | neo Grissom | | | Gee-no | <u> </u> | huke Ndulue | CHOO-kuh en-DOO-lay |
| 9 | Lynn, Gabe | 6-0 | 199 | | JR | Tulsa, Okla. (Jenks HS) | | | on Harris | | | JH-vor | <u> </u> | Aike Onuoha | oh-NO-hah |
| 78 | Marrs, Kyle | 6-5 | 320 | | FR | San Antonio, Texas (Brandeis HS) | | Eric Hosek | | | | 0-sed | <u> </u> | oel Ossom | awesome Torrie-ah |
| 97 | McFarland, Jamarkus | | 288 | DT | SR | Lufkin, Texas (Lufkin HS) | | Demontre Hurst DUH-mon-tray Torrea Peterson | | | | Sigh-bert | | | |
| 92 | McGee, Stacy | 6-4 | 299 | DT | SR | Muskogee, Okla. (Muskogee HS) | | | | | Shed | | | | |
| 88 | McNamara, Taylor | 6-5 | 238 | | FR | San Diego, Calif. (Westview HS) | | Gabe lkard EYE-curd Adam Snead Nila Kasitati NEE-luh kah-sih-TAH-tee Adam Snead | | | Silcu | | | | |
| 17 | Metoyer, Trey | 6-1 | 190 | WR | FR | Whitehouse, Texas (Hargrave Academy) | | | a nasilali NEE | -rutt Käl | rolli-l. | | - | | |
| | | | | | | | | | | | | | | | |

Alphabetical Roster



Career Bests

#15 QB DREW ALLEN

| Completions | 4, vs. Tulsa (9/3/11) |
|--------------------|------------------------------|
| Attempts | 7, vs. Tulsa (9/3/11) |
| Yards | 42, vs. Tulsa (9/3/11) |
| Rushes | 3, Iowa State (10/16/10) |
| Rushing yards | 18, Iowa State (10/16/10) |
| Rushing touchdowns | 1, vs. Iowa State (10/16/10) |

#77 DT MARQUIS ANDERSON

| Tackles | |
|---------|------------------------------------|
| TFL | .1.0, 2x, MR: vs. Texas (10/13/12) |
| Sacks | 1.0, Florida A&M (9/8/12) |

#10 QB BLAKE BELL

| Completions | 4, Florida A&M (9/8/12) |
|--------------------|---------------------------------|
| Attempts | .5, 2x, MR: Kansas (10/20/12) |
| Passing yards | 61, Florida A&M (9/8/12) |
| Long pass | 28, Florida A&M (9/8/12) |
| | |
| Rushing yards | |
| Rushing touchdowns | 4, 2x, MR: vs. Texas (10/13/12) |
| Long rush | 3, at Oklahoma State (12/3/11) |

#81 WR LACOLTAN BESTER

| Receptions 1, 3x, MR: vs. Texas (1) | 0/13/12) |
|-------------------------------------|----------|
| Receiving yards 13, vs. Texas (1 | 0/13/12) |
| Long reception | 0/13/12) |

#44 LB JAYDAN BIRD

| Tackles | 6, vs. Texas (10/8/11) |
|----------------|----------------------------------|
| TFL | 2.0, vs. Texas (10/8/11) |
| Sacks | 1.0, vs. Texas (10/8/11) |
| PBU | 1, Texas A&M (11/5/11) |
| Fumbles forced | . 1, vs. Florida State (9/11/10) |

#19 WR JUSTIN BROWN

| Receptions | .6, 3x, MR: Kansas State (9/22/12) |
|------------------------|------------------------------------|
| Receiving yards | 106, Michigan State (11/27/10) |
| Long reception | |
| Receiving touchdowns . | 1, 5x, MR: vs. Texas (10/13/12) |
| Punt returns | 5, 2x, MR: vs. Texas (10/13/12) |
| Punt return yards | 108, Kansas (10/20/12) |
| Punt return touchdowns | 51, Kansas (10/20/12) |
| Long punt return | |

#24 RB BRENNAN CLAY

| Rushes | 15, vs. Missouri (9/24/11) |
|----------------------|---------------------------------|
| Rushing yards | |
| Rushing touchdowns | 2, Florida A&M (9/8/12) |
| Long rush | 41, Kansas (10/20/12) |
| Receptions | 4, 2x, MR: at Baylor (11/19/11) |
| Receiving yards | 41, vs. Tulsa (9/3/11) |
| Long reception | 16, vs. Tulsa (9/3/11) |
| Kickoff returns | 3, 2x, MR: vs. Texas (10/13/12) |
| Kickoff return yards | 96, vs. Texas (10/13/12) |
| Long kickoff return | 44, Notre Dame (10/27/12) |

#14 DB AARON COLVIN

| Tackles | . 13, vs. Texas Tech (10/22/11) |
|-------------------|----------------------------------|
| TFL 2.0, 2x | , MR: vs. Texas A&M (11/5/11) |
| Fumbles forced | . 1, vs. Florida State (9/11/10) |
| Fumbles recovered | 1, 2x, MR: Iowa St. (11/26/11) |
| PBU | 3, Florida A&M (9/8/12) |
| Interceptions | 1, 2x, MR: vs. Texas (10/13/12) |

#23 DB KASS EVERETT

| Tackles | .1, 2x, MR: Kansas (10/20/12) |
|----------------|-------------------------------|
| TFL | 1.0, Kansas (10/20/12) |
| Fumbles forced | 1, at UTEP (9/1/12) |

#10 DE RASHOD FAVORS

 TFL
 1.0, 2x, MR: Kansas (10/20/12)

 Sacks
 1.0, 2x, MR: Kansas (10/20/12)

#22 RB ROY FINCH

| Rushes | . Texas A&M (11/5/11) |
|----------------------------|-------------------------|
| Rushing yards | . Texas A&M (11/5/11) |
| Long rush 55, vs. | Texas Tech (10/22/11) |
| Rush touchdowns 1, 6x, MR: | : Florida A&M (9/8/12) |
| Receptions 7, at Ka | ansas State (10/29/11) |
| Receiving yards 69, at Ka | ansas State (10/29/11) |
| Long reception 4 | 7, Ball State (10/1/11) |
| Kickoff returns4, | Texas Tech (10/22/11) |
| Kickoff return yards 1 | 12, Kansas (10/20/12) |
| Long kickoff return 1 | 00, Kansas (10/20/12) |
| Kickoff return touchdowns | .1, Kansas (10/20/12) |

#25 LB AARON FRANKLIN

| Tackles | 6, Florida A&M (9/8/12) |
|---------|-----------------------------|
| TFL | . 1.0, Florida A&M (9/8/12) |
| Sacks | . 1.0, Florida A&M (9/8/12) |
| QBH | . 1, Notre Dame (10/27/12) |

#82 TE BRANNON GREEN

| Receptions1, | 3x, MR: Kansas State (9/8/12) |
|-----------------------|-------------------------------|
| Receiving yards 18, 2 | 2x, MR: Florida A&M (9/8/12) |
| Long reception 18, 2 | 2x, MR: Florida A&M (9/8/12) |
| Receiving touchdowns | 1, at UTEP (9/1/12) |

#30 DB JAVON HARRIS

| Tackles | 12, Kansas State (9/22/12) |
|-------------------------|--------------------------------|
| TFL | |
| Interceptions | 2, 2x, MR: Kansas (10/20/12) |
| Interception return TDs | 1, at Texas Tech (10/6/12) |
| QBH | 1, Iowa State (11/26/11) |
| Fumbles forced 1 | , 3x, MR: at Kansas (10/15/11) |
| PBU | 1, 5x, MR: Kansas (10/20/12) |

#15 DB LAMAR HARRIS

Tackles......5, Kansas (9/20/12)

#18 K MICHAEL HUNNICUTT

| Field goals made4 | I, 2x, MR: Iowa State (11/26/11) |
|-------------------|----------------------------------|
| Long field goal | . 53, at Kansas State (10/29/11) |
| PATs made | |

#6 DB DEMONTRE HURST

| Tackles | 8, at Oklahoma State (11/27/10) |
|----------------|------------------------------------|
| TFL | 2.0, at Cincinnati (10/25/10) |
| Sacks | 1.0, 2x, MR: Notre Dame (10/27/12) |
| Interceptions | 1, 2x, MR: vs. Texas (10/8/11) |
| PBU | |
| Fumbles forced | 1, 4x, MR: Tulsa (9/3/11) |

#5 LB JOSEPH IBILOYE

| Tackles | 6, vs. Texas A&M (11/5/11) |
|---------|---------------------------------|
| TFL1 | , at Oklahoma State (12/3/11) |
| PBU | 1, 3x, MR: Ball State (10/1/11) |
| OBH | 2, vs. Nebraska (12/4/10) |

#1 DB TONY JEFFERSON

| Tackles | 14, Kansas State (9/22/12) |
|----------------|----------------------------------|
| TFL | 3, at Florida State (9/17/11) |
| Sacks1 | , 6x, MR: Iowa State (11/26/11) |
| Interceptions | 3, vs. Ball State (10/1/11) |
| PBU | 3, vs. Florida State (9/11/10) |
| QBH1, 3x | , MR: at Florida State (9/17/11) |
| Forced fumbles | . 1, at Kansas State (10/29/11) |

#12 QB LANDRY JONES

| Completions | 37, at Oklahoma State (11/27/10) |
|-------------|----------------------------------|
| Attempts | 62, at Oklahoma State (11/27/10) |
| Yards | 505*, at Kansas State (10/29/11) |

| Touchdowns | 6*, Tulsa (9/19/09) |
|---------------|-----------------------------------|
| Interceptions | 5*, at Nebraska (11/7/09) |
| Long pass | .86, at Oklahoma State (11/27/10) |
| Rushes | 11, at Texas A&M (11/6/10) |
| Rushing yards | 11, 3x, MR: Missouri (9/24/11) |
| Long rush | |

#90 DE DAVID KING

| Tackles | 4, 5x, MR: Kansas State (9/22/12) |
|-------------------|------------------------------------|
| TFL | 1.5, at Baylor (11/19/11) |
| Sacks | 1, 4x, MR: vs. Texas (10/13/12) |
| PBU | 1, 2x, MR: Texas Tech (10/22/11) |
| QBH | . 2, 2x, MR: Notre Dame (10/27/12) |
| Fumbles forced | |
| Fumbles recovered | 1, vs. Texas (10/8/11) |

_ <u>#40 LB P.L. LINDLEY</u>

| Tackles | 20/12) |
|----------------------------------|--------|
| QBH1, 2x, MR: at Texas Tech (10, | /6/12) |

#9 DB GABE LYNN

| Tackles | 7, Texas Tech (10/22/11) |
|---------|------------------------------------|
| TFL | |
| PBU | . 1, 2x, MR: Texas Tech (10/22/11) |
| QBH | 1, Notre Dame (10/27/12) |

#97 DT JAMARKUS MCFARLAND

| Tackles | 5, 3x, MR: Kansas State (9/22/12) |
|---------------|-----------------------------------|
| TFL | 2, 3x, MR: Florida A&M (9/8/12) |
| Sacks | |
| Interceptions | |
| PBU | 1, 2x, MR: vs. Texas (10/8/11) |
| QBH | 1, 2x, MR: Florida A&M (9/8/12) |

#92 DT STACY MCGEE

| Tackles | |
|---------|-----------------------------------|
| TFL | |
| Sacks | 1.0, Texas Tech (10/22/11) |
| QBH | 1, 3x, MR: vs. Nebraska (12/4/10) |

#17 WR TREY METOYER

| Receptions | 4, at UTEP (9/1/12) |
|----------------------|----------------------------|
| Receiving yards | |
| Long reception | 27, Kansas State (9/22/12) |
| Receiving touchdowns | 1, Florida A&M (9/8/12) |

#33 FB TREY MILLARD

| Rushes | .5, 2x, MR: at Oklahoma State (12/3/11) |
|-------------------|---|
| Rushing yards | 61, at Kansas State (10/29/11) |
| Long rush | 61, at Kansas State (10/29/11) |
| Rushing touchdow | ns1, 5x, MR: at Baylor (11/19/11) |
| Receptions | 5, vs. Texas (10/13/12) |
| Receiving yards | |
| Long reception | |
| Rec. touchdowns . | |
| Tackles | 5, at Kansas (10/15/11) |

#32 FB MARSHALL MUSIL

| Rushes | 2, Texas Tech (11/13/10) |
|-----------------|---------------------------|
| Rushing yards | 11, Texas Tech (11/13/10) |
| Long rush | 7, Texas Tech (11/13/10) |
| Receptions | 1, Florida A&M (9/8/12) |
| Receiving yards | 12, Florida A&M (9/8/12) |

#98 DE CHUKA NDULUE

| .1, 3x, MR: Kansas (10/20/12) |
|-------------------------------|
| .1, 2x, MR: Kansas (10/20/12) |
| |
| 1, Notre Dame (10/27/12) |
| |

Career Bests/Special Teams Tackles

#13 WR DURRON NEAL

| Receptions | 2, Texas Tech (10/6/12) |
|-----------------|----------------------------|
| Receiving yards | . 38, Texas Tech (10/6/12) |
| Long reception | . 25, Texas Tech (10/6/12) |

#7 LB COREY NELSON

| Tackles | 9, 2x, MR: Notre Dame (10/27/12) |
|---------|----------------------------------|
| TFL | |
| Sacks | |
| PBU | 1, 6x, MR: vs. Texas (10/13/12) |
| QBH | |

#84 DE MIKE ONUOHA

| Tackles | 20/12) |
|-----------------------|--------|
| QBH 1, vs. Texas (10/ | 13/12) |

#42 DB JESSE PAULSEN

| Tackles | 3 | , Florida | A&M | (9/8/12) |
|---------|---|-----------|-----|----------|
|---------|---|-----------|-----|----------|

#94 DT TORREA PETERSON

| Tackles | 1, 3x, MR: vs. Texas (10/8/11) |
|---------|--------------------------------|
| TFL | 1.0, vs. Texas (10/8/11) |

#80 DT JORDAN PHILLIPS

| Tackles |
|---------|
|---------|

#8 DB JOE POWELL

#18 WR JALEN SAUNDERS

| Receptions | 15, Notre Dame (10/27/12) |
|-------------------------|---------------------------------|
| Receiving yards | 181, Notre Dame (10/27/12) |
| Long reception8 | 8, at San Diego State (12/3/11) |
| Touchdowns 2, 3x, MR: a | t New Mexico State (11/12/11) |

#20 LB FRANK SHANNON

| Rushes | |
|---------------|--------------------------------|
| Rushing yards | 19, at UTEP (9/1/12) |
| Tackles | 6, at Texas Tech (10/6/12) |
| TFL | . 1.0, at Texas Tech (10/6/12) |
| Sacks | . 1.0, at Texas Tech (10/6/12) |

#3 WR STERLING SHEPARD

| Receptions | 7, Kansas State (9/22/12) |
|----------------------|------------------------------|
| Receiving yards | .108, Kansas State (9/22/12) |
| Long reception | |
| Receiving touchdowns | 1, 2x, MR: Kansas (10/20/12) |

#27 DB GARY SIMON

Player

Dird Javdan

Total

Q

UA/A

5.2

#4 WR KENNY STILLS

| Receptions | 10, Florida A&M (9/8/12) |
|----------------------|-----------------------------------|
| Receiving yards | 135, vs. Texas Tech (10/22/11) |
| Long reception | 68, at UTEP (9/1/12) |
| Receiving touchdowns | 2, 2x, MR: Texas Tech (10/22/11) |
| Rushes 1 | , 3x, MR: at Texas Tech (10/6/12) |
| Rushing yards | 13, at Texas Tech (10/6/12) |
| Punt returns | |
| Punt return yards | 17, at Baylor (11/19/11) |

#41 LB ERIC STRIKER

#91 DE CHARLES TAPPER

Tackles......2, Kansas (10/20/12)

#53 DT CASEY WALKER

| Tackles | /12) |
|--|------|
| TFL2.0, vs. Texas (10/8, | /11) |
| Sacks1.0, vs. Texas (10/8, | /11) |
| Fumbles recovered1, Kansas (10/20, | /12) |
| Fumble return yards45, Kansas (10/20) | /12) |
| Fumbles forced1, 2x, MR: at Kansas State (10/29) | /11) |
| PBU1, 2x, MR: at Baylor (11/19, | /11) |
| QBH 1, 4x, MR: Notre Dame (10/27, | /12) |

<u>#11 DE R.J. WASHINGTON</u>

| Tackles | 6, at UTEP (9/1/12) |
|---------|--------------------------|
| TFL | 2.0, vs. Iowa (12/30/11) |
| Sacks | 2.0, vs. Iowa (12/30/11) |
| PBU | 2, at Kansas (10/15/11) |
| QBH | 2, vs. Texas (10/13/12) |

#36 P TRESS WAY

| Punts | 9, Texas A&M (11/5/11) |
|-------------------|------------------------------|
| Punt Yards | 398, Texas A&M (11/5/11) |
| Punt Average58.8* | *, Oklahoma State (11/28/09) |
| Long Punt | 85, Utah State (9/4/10) |

#8 RB DOMINIQUE WHALEY

| Rushes | |
|------------------------|---------------------------|
| Rushing yards | 165, at Kansas (10/15/11) |
| Long rush | 64, vs. Texas (10/8/11) |
| Rushing touchdowns | 54, Tulsa (9/3/11) |
| Receptions | 5, Missouri (9/24/11) |
| Receiving yards | 82, Missouri (9/24/11) |
| Long reception | 24, Missouri (9/24/11) |
| Kickoff returns | 2, at Kansas (10/15/11) |
| Kickoff return yards . | 35, at Kansas (10/15/11) |

SPECIAL TEAMS TACKLES

UND

1.0

ISU

BAY

WVU

OKST

TCU

#26 RB DAMIEN WILLIAMS

| Rushes | 22, vs. lexas (10/13/12) |
|--------------------|-----------------------------|
| Rushing yards | . 167, vs. Texas (10/13/12) |
| Long rush | 95, vs. Texas (10/13/12) |
| Rushing touchdowns | 4, Florida A&M (9/8/12) |
| Receptions | 6, Texas Tech (10/6/12) |
| Receiving Yards | 82, Texas Tech (10/6/12) |
| Long reception | |

#95 DT DAMON WILLIAMS

#2 DB JULIAN WILSON

| Tackles | 6, at Texas Tech (10/6/12) |
|---------|--------------------------------|
| TFL | . 1.0, at Texas Tech (10/6/12) |
| QBH | 1, Notre Dame (10/27/12) |

#21 LB TOM WORT

| Tackles | 11, vs. Iowa State (11/26/11) |
|---------------------|---------------------------------|
| TFL | 2.5, at Florida State (9/17/11) |
| Sacks | 2.0, at Kansas State (10/29/11) |
| Interceptions | 1, 2x, MR: vs. Iowa (12/30/11) |
| Fumble recoveries | 1, Ball State (10/1/11) |
| Fumble return yards | |
| Fumbles forced | 1, 2x, MR: Kansas (10/20/12) |
| PBU | 1, 3x, MR: at UTEP (9/1/12) |
| QBH | |

* Indicates school record.

UTEP FAMU KSU TT UT KU 0.1 2_1 0_1 2.0

| Bira, Jayaan | ŏ | 5-5 | 0-1 | Z-1 | - | - | 0-1 | 2-0 | 1-0 | |
|--------------------|---|-----|-----|-----|-----|-----|-----|-----|-----|--|
| Franklin, Aaron | 6 | 5-1 | - | 1-1 | - | 3-0 | - | 1-0 | - | |
| Millard, Trey | 4 | 1-3 | 0-2 | 1-1 | - | - | - | - | - | |
| Harris, Lamar | 4 | 4-0 | 1-0 | - | - | - | 1-0 | 1-0 | 1-0 | |
| Hurst, Demontre | 4 | 2-2 | 0-1 | - | 1-1 | - | - | 1-0 | - | |
| Harris, Javon | 3 | 1-2 | - | 1-1 | - | - | 0-1 | - | - | |
| Bester, Lacoltan | 2 | 1-1 | - | - | - | - | 1-0 | - | 0-1 | |
| Colvin, Aaron | 2 | 1-1 | - | - | - | - | - | 1-0 | 0-1 | |
| Hunnicutt, Michael | 2 | 2-0 | 1-0 | - | - | - | 1-0 | - | - | |
| Jefferson, Tony | 2 | 0-2 | 0-2 | - | - | - | - | - | - | |
| Paulsen, Jesse | 2 | 2-0 | - | 1-0 | - | - | - | - | 1-0 | |
| Wilson, Julian | 2 | 1-1 | 0-1 | - | - | - | 1-0 | - | - | |
| Wilson, Julian | 2 | 1-1 | - | - | - | - | - | 1-1 | - | |
| O'Hara, Patrick | 1 | - | - | - | 0-1 | - | - | - | - | |
| Shannon, Frank | 1 | 1-0 | - | - | - | - | - | 1-0 | - | |
| Way, Tress | 1 | 1-0 | 1-0 | - | - | - | - | - | - | |
| Wort, Tom | 1 | 0-1 | - | - | - | - | - | 0-1 | - | |
| | | | | | | | | | | |

Scoring Summaries

| Okla | homa | | | | | | |
|------|-----------------|--------------|--|------------------------|--------------|--------------|--------------|
| Qtr. | Opp. | Time | Scoring Play | Conversion | Play-Yards | тор | Score |
| 1 | at UTEP | 5:06 | Kenny Stills 68 yd pass from Landry Jones | Hunnicutt kick | 3-67 | 0:54 | 7-7 |
| 3 | at UTEP | 10:05 | Mike Hunnicutt 38 yd field goal | | 13-54 | 4:55 | 10-7 |
| 4 | at UTEP | 10:32 | Brannon Green 18 yd pass from Landry Jones | Hunnicutt kick | 7-41 | 3:01 | 17-7 |
| 4 | at UTEP | 2:55 | Damien Williams 65 yd run | Hunnicutt kick | 2-69 | 0:59 | 24-7 |
| 1 | Florida A&M | 7:05 | Damien Williams 3 yd run | Hunnicutt kick | 5-67 | 1:18 | 7-0 |
| 1 | Florida A&M | 5:17 | Damien Williams 4 yd run | Hunnicutt kick | 1-4 | 0:05 | 14-0 |
| 2 | Florida A&M | 9:20 | Damien Williams 15 yd run | Hunnicutt kick | 7-75 | 1:32 | 21-3 |
| 2 | Florida A&M | 5:59 | Kenny Stills 16 yd pass from Landry Jones | Hunnicutt kick | 3-8 | 1:15 | 28-10 |
| 2 | Florida A&M | 0:36 | Trey Metoyer 18 yd pass from Landry Jones | Hunnicutt kick | 11-87 | 3:43 | 35-10 |
| 3 | Florida A&M | 12:11 | Brennan Clay 3 yd run | Hunnicutt kick | 8-67 | 2:43 | 42-10 |
| 3 | Florida A&M | 10:34 | Damien Williams 89 yd run | Hunnicutt kick | 1-89 | 0:11 | 49-10 |
| 3 | Florida A&M | 6:49 | Brennan Clay 10 yd run | Hunnicutt kick | 6-74 | 2:36 | 56-10 |
| 4 | Florida A&M | 13:52 | Dominique Whaley 4 yd run | Hunnicutt kick failed | 8-54 | 3:10 | 62-13 |
| 4 | Florida A&M | 5:59 | Roy Finch 15 yd run | Hunnicutt kick | 8-71 | 4:40 | 69-13 |
| 1 | Kansas State | 6:16 | Mike Hunnicutt 28 yd field goal | | 15-80 | 3:09 | 3-0 |
| 2 | Kansas State | 0:35 | Mike Hunnicutt 34 yd field goal | | 9-58 | 1:53 | 6-10 |
| 3 | Kansas State | 5:00 | Blake Bell 3 yd run | Hunnicutt kick | 11-88 | 3:46 | 10-13 |
| 4 | Kansas State | 4:09 | Sterling Shepard 10 yd pass from Landry Jones | Pass failed | 10-65 | 3:14 | 19-24 |
| 1 | Texas Tech | 10:59 | Justin Brown 13 yd pass from Landy Jones | Hunnicutt kick | 12-75 | 4:01 | 7-0 |
| 2 | Texas Tech | 11:08 | Blake Bell 1 yd run | Hunnicutt kick | 9-66 | 3:14 | 14-10 |
| 2 | Texas Tech | 3:27 | Kenny Stills 13 yd pass from Landry Jones | Hunnicutt kick | 8-75 | 3:31 | 21-13 |
| 2 | Texas Tech | 0:31 | Mike Hunnicutt 33 yd field goal | | 6-25 | 1:07 | 24-13 |
| 3 | Texas Tech | 9:13 | Blake Bell 1 yd run | Hunnicutt kick | 6-54 | 3:08 | 31-13 |
| 3 | Texas Tech | 8:40 | Javon Harris 46 yd interception return | Hunnicutt kick | - | - | 38-13 |
| 3 | Texas Tech | 0:47 | Mike Hunnicutt 42 yd field goal | | 10-32 | 5:59 | 41-13 |
| 1 | Texas | 8:48 | Blake Bell 8 yd run | Hunnicutt kick blocked | 14-75 | 6:12 | 6-0 |
| 1 | Texas | 4:09 | Damien Williams 95 yd run | Hunnicutt kick | 2-95 | 0:20 | 13-2 |
| 2 | Texas | 12:39 | Blake Bell 1 yd run | Hunnicutt kick | 11-62 | 4:42 | 20-2 |
| 2 | Texas | 9:41 | Blake Bell 1 yd run | Hunnicutt kick | 4-77 | 1:48 | 27-2 |
| 2 | Texas | 6:28 | Team safety | | - | - | 29-2 |
| 2 | Texas | 3:28 | Blake Bell 1 yd run | Hunnicutt kick | 8-47 | 2:53 | 36-2 |
| 3 | Texas | 7:42 | Mike Hunnicutt 36 yd field goal | | 10-49 | 4:55 | 39-8 |
| 3 | Texas | 1:25 | Trey Millard 25 yd pass from Landry Jones | Hunnicutt kick | 6-79 | 2:31 | 46-8 |
| 4 | Texas | 14:02 | Mike Hunnicutt 32 yd field goal | University of the | 5-24 | 1:10 | 49-8 |
| 4 | Texas | 6:41 | Justin Brown 14 yd pass from Landry Jones | Hunnicutt kick | 7-56 | 3:02 | 56-8 |
| 4 | Texas Kansas | 2:15 7:41 | Brennan Clay 1 yd run Mike Hunnicutt 37 yd field goal | Hunnicutt kick | 6-56 8-53 | 2:22 2:56 | 63-15 3-0 |
| | Kansas | 3:49 | Kenny Stills 44 yd pass from Landry Jones | Hunnicutt kick | 6-55 4-87 | 1:04 | 5-0 10-0 |
| 2 | Kansas | 12:29 | Blake Bell 1 yd run | Hunnicutt kick | 4-87 7-28 | 3:22 | 10-0 |
| 2 | Kansas | 12:29 | Justin Brown 90 yd punt return | Hunnicutt kick | -20 | 5.22 | 24-0 |
| 2 | Kansas | 5:12 | Damien Williams 4 yd run | Hunnicutt kick | - 8-47 | 2:41 | 24-0 31-0 |
| 2 | Kansas | 1:12 | Sterling Shepard 9 yd pass from Landry Jones | Hunnicutt kick | 7-76 | 1:19 | 38-0 |
| 3 | Kansas | 1:12 | Roy Finch 100 yd kickoff return | Hunnicutt kick | /-/0 | 1:19 | 38-0 45-0 |
| 3 | Kansas | 9:53 | Trey Millard 25 yd pass from Landry Jones | Hunnicutt kick | 6-86 | 2:49 | 43-0 52-0 |
| 1 | Notre Dame | 7:12 | Mike Hunnicutt 28 yd field goal | | 9-71 | 3:04 | 3-0 |
| 2 | Notre Dame | 0:43 | Mike Hunnicutt 30 yd field goal | | 14-66 | 5:04 | 6-10 |
| 4 | Notre Dame | 0.43 9:10 | Blake Bell 1 yd run | Hunnicutt kick | 7-52 | 2:45 | 13-13 |
| | NULL DAILE | 2.10 | blake ben i yu'tun | | 1-32 | 2.TJ | CI-CI |

| 0 | n | n | ^ | n | ۵ | nt | |
|---|---|---|----------|---|---|----|--|
| υ | P | μ | U | | e | пι | |

| l ohh | onent | | | | | | |
|-------|--------------|-------|--|------------------|------------|-------|-------|
| Qtr. | Opp. | Time | Scoring Play | Conversion | Play-Yards | TOP | Score |
| 1 | at UTEP | 9:00 | Nathan Jeffery 24 yd blocked punt return | Warren kick | · - | - | 7-0 |
| 2 | Florida A&M | 10:52 | Chase Varnadore 41 yd field goal | | 4-6 | 1:30 | 3-14 |
| 2 | Florida A&M | 4:26 | Travis Harvey 75 yd pass from Damien Fleming | Varnadore kick | 3-78 | 1:28 | 10-28 |
| 3 | Florida A&M | 2:10 | Chase Varnadore 46 yd field goal | | 8-51 | 4:34 | 13-56 |
| 2 | Kansas State | 12:20 | Jarell Childs 1 yd fumble return | Cantele kick | - | - | 7-3 |
| 2 | Kansas State | 2:28 | Anthony Cantele 23 yd field goal | | 13-88 | 6:59 | 10-3 |
| 4 | Kansas State | 13:16 | Collin Klein 5 yd run | Cantele kick | 7-38 | 3:04 | 17-13 |
| 4 | Kansas State | 7:27 | John Hubert 9 yd run | Cantele kick | 8-77 | 4:32 | 24-13 |
| 1 | Texas Tech | 7:11 | Kenny Williams 7 yd run | Bustin kick | 9-71 | 3:48 | 7-7 |
| 2 | Texas Tech | 14:22 | Ryan Bustin 35 yd field goal | | 13-78 | 4:56 | 7-10 |
| 2 | Texas Tech | 6:58 | Ryan Bustin 43 yd field goal | | 9-54 | 4:10 | 13-14 |
| 4 | Texas Tech | 0:56 | SaDale Foster 3 yd run | Bustin kick | 10-86 | 4:29 | 20-41 |
| 1 | Texas | 8:48 | Quandre Diggs PAT return | | - | - | 6-2 |
| 3 | Texas | 12:43 | Carring Byndom 28 yd interception return | Fera kick failed | - | - | 36-8 |
| 4 | Texas | 4:43 | Mike Davis 44 yd pass from Case McCoy | Jordan kick | 4-75 | 1:57 | 56-15 |
| 4 | Texas | 0:00 | John Harris 19 yd pass from Case McCoy | | 9-74 | 2:10 | 63-21 |
| 4 | Kansas | 3:11 | James Sims 1 yd run | Prolago kick | 19-80 | 10:22 | 52-7 |
| 1 | Notre Dame | 6:24 | Cierre Wood 62 yd run | Brindza kick | 2-67 | 0:41 | 7-3 |
| 2 | Notre Dame | 5:58 | Kyle Brindza 34 yd field goal | | 13-64 | 5:46 | 10-3 |
| 4 | Notre Dame | 13:57 | Kyle Brindza 44 yd field goal | | 13-70 | 5:44 | 13-6 |
| 4 | Notre Dame | 5:05 | Everett Golson 1 yd run | Brindza kick | 7-73 | 4:00 | 20-13 |
| 4 | Notre Dame | 3:22 | Kyle Brindza 46 yd field goal | | 5-16 | 1:05 | 23-13 |
| 4 | Notre Dame | 1:36 | Theo Riddick 15 yd run | Brindza kick | 3-20 | 0:55 | 30-13 |
| | | | | | | | |

BIG YARDAGE GAMES

OKLAHOMA

| | Date | Opponent | Player | Rec. | Yds. | Avg. | Long | |
|------------------|-------|--------------|------------------------|------|-------|------|------|--|
| 1. | 9/1 | at UTEP | Kenny Stills | 6 | 121 | 20.2 | 68t | |
| 2. | 9/8 | Florida A&M | Kenny Stills | 10 | 120 | 12.0 | 23 | |
| 3. | 9/22 | Kansas State | Sterling Shepard | 7 | 108 | 15.4 | 24 | |
| 4. | 10/13 | vs. Texas | Trey Millard | 5 | 119 | 23.8 | 73 | |
| 5. | 10/27 | Notre Dame | Jalen Saunders | 15 | 181 | 12.1 | 35 | |
| | | | | | | | | |
| 100-Yard Rushers | | | | | | | | |
| | Date | Opponent | Player | Att. | Yds. | Avg. | Long | |
| 1. | 9/1 | at UTEP | Damien Williams | 10 | 103 | 10.3 | 65t | |
| 2. | 9/8 | Florida A&M | Damien Williams | 10 | 156 | 15.6 | 89t | |
| 3. | 10/13 | vs. Texas | Damien Williams | 22 | 167 | 7.6 | 95t | |
| | | | | | | | | |
| | | | 300-Yard Passer | ſS | | | | |
| | Date | Opponent | Player | Att. | Comp. | Yds. | Long | |
| 1. | 10/13 | vs. Texas | Landry Jones | 37 | 21 | 321 | 73 | |
| 2. | 10/20 | Kansas | Landry Jones | 29 | 20 | 300 | 44t | |
| 3. | 10/27 | Notre Dame | Landry Jones | 51 | 35 | 356 | 35 | |
| | | | | | | | | |

| <u>Date</u> 9/8 | Opponent Florida A&M | Player Travis Harvey | Rec. 4 | Yds. 118 | Avg. 29.5 | Long 75t |
|--------------------|--------------------------------|-------------------------|---------------|--------------------|------------------|-------------|
| | | 100-Yard Rush | ers | | | |
| Date | Opponent | Player | Att. | Yds. | Avg. | Long |
| 9/1 | at UTEP | Nathan Jeffery | 21 | 177 | 8.4 | 71 |
| 9/22 | Kansas State | John Hubert | 23 | 130 | 5.7 | 36 |
| 10/20 | Kansas | James Sims | 28 | 102 | 3.6 | 14 |
| | | 300-Yard Passe | ers | | | |
| Date | Opponent | Player | Att. | Comp. | Yds. | Long |
| | | | | | | |
| | | | | | | |
| | | | | | | |

GOAL-TO-GO SITUATIONS

| | | ME-BY-GAME | GAI | |
|--------------|----------------------|------------------------|---------------|-------|
| | Defense | Offense | Opponent | Date |
| Totals | None | None | at UTEP | 9/1 |
| | None | TD - Run | Florida A&M | 9/8 |
| Goal-to-Go | | TD - Run | | |
| Scores | | TD - Pass | | |
| | | TD - Run | | |
| Total Points | | TD - Run | | |
| Touchdown | TD - Run | TD - Run Field Goal | Kansas State | 0/22 |
| | TD - Run TD - Run | Field Goal Fumble | Kansas State | 9/22 |
| Field Goals | ID - Kun | TD - Run | | |
| Fumbles | | TD - Pass | | |
| | TD - Run | TD - Run | at Texas Tech | 10/6 |
| Interception | 10 Hull | TD - Run | | 10/0 |
| Missed Field | None | TD - Run | vs. Texas | 10/13 |
| Last on Day | | TD - Run | | |
| Lost on Dow | | TD - Run | | |
| End of Half/ | | TD - Run | | |
| Ran Out Clo | | TD - Pass | | |
| Kan Out Clo | | TD - Run | | |
| | TD - Run | TD - Run | Kansas | 10/20 |
| | | TD - Run | | |
| | | TD - Pass | | |
| | TD - Rush | Field Goal | Notre Dame | 10/27 |
| | | TD - Rush | | |
| | | End of Game | | |

| | SUMMAR | 1 |
|-----------------------|---------|---------|
| Totals | Offense | Defense |
| Goal-to-Go Situations | 24 | 5 |
| Scores | 22 | 5 |
| Total Points | 126 | 30 |
| Fouchdowns | 20 | 5 |
| Field Goals | 2 | 0 |
| Fumbles | 1 | 0 |
| Interceptions | 0 | 0 |
| Missed Field Goals | 0 | 0 |
| Lost on Downs | 0 | 0 |
| End of Half/Game | 1 | 0 |
| Ran Out Clock | 0 | 0 |
| | | |
| | | |
| | | |
| | | |
| | | |

TURNOVER CHART

OKLAHOMA TAKEAWAYS

| Date | Opponent | Takeaway | Qtr. | Yd-Line | Result |
|-------|---------------|--------------------|------|---------|----------|
| 9/8 | Florida A&M | J. Harris - INT | 1st | FAMU49 | Punt |
| 10/6 | at Texas Tech | J. McFarland - INT | 1st | TTU14 | Fumble |
| 10/6 | at Texas Tech | A. Colvin - INT | 2nd | TTU47 | FG |
| 10/6 | at Texas Tech | J. Harris - INT | 3rd | TTU46 | TD |
| 10/13 | vs. Texas | A. Colvin - INT | 2nd | 0U15 | Punt |
| 10/13 | vs. Texas | T. Jefferson - INT | 2nd | 0U4 | Halftime |
| 10/13 | vs. Texas | D. Hurst - FUM | 3rd | 0U36 | TD |
| 10/20 | Kansas | C. Walker - FUM | 1st | 0U27 | TD |
| 10/20 | Kansas | J. Harris - INT | 2nd | 0U38 | TD |
| 10/20 | Kansas | J. Harris - INT | 4th | 0U49 | Punt |

OKLAHOMA GIVEAWAYS

| Date | Opponent | Giveaway | Qtr. | Yd-Line | Result |
|-------|--------------|-----------------|------|---------|--------|
| 9/8 | Florida A&M | Jones - INT | 2nd | FAMU35 | Punt |
| 9/8 | Florida A&M | Whaley - Fumble | 2nd | 0U30 | FG |
| 9/22 | Kansas State | Jones - Fumble | 2nd | 0U1 | TD |
| 9/22 | Kansas State | Bell - Fumble | 2nd | KSU6 | FG |
| 9/22 | Kansas State | Jones - INT | 3rd | 0U38 | TD |
| 10/13 | vs. Texas | Jones - INT | 3rd | 0U28 | TD |
| 10/27 | Notre Dame | Jones - INT | 4th | 0U45 | FG |

| SPECIAL TEAMS | | | | | | | | | | | |
|---------------|----------|----------|------|---------|--------|----------------------|---------------------------|-----------------------------------|--------------------|------------------------|-------------------------|
| Date | Opponent | Takeaway | Qtr. | Yd-Line | Result | Date 10/20 | Opponent Kansas | Giveaway Brown - Fumble | Qtr. 1st | Yd-Line 0U11 | Result Fumble |

| | TURNOVER SUMMARY | | | | | | | | | |
|-------|------------------|-----------|------------|-----------|------------|-----------|-------------------|--|--|--|
| Date | Opponent | Takeaways | Points Off | Giveaways | Points Off | TO Margin | Points Off Margin | | | |
| 9/1 | at UTEP | 0 | 0 | 0 | 0 | 0 | 0 | | | |
| 9/8 | Florida A&M | 1 | 0 | 2 | 3 | -1 | -3 | | | |
| 9/22 | Kansas State | 0 | 0 | 3 | 17 | -3 | -17 | | | |
| 10/6 | at Texas Tech | 3 | 10 | 0 | 0 | +3 | +10 | | | |
| 10/13 | vs. Texas | 3 | 7 | 1 | 7 | 0 | 0 | | | |
| 10/20 | Kansas | 3 | 14 | 1 | 0 | +3 | +14 | | | |
| 10/27 | Notre Dame | 0 | 0 | 1 | 3 | -1 | -3 | | | |
| 11/3 | at lowa State | | | | | | | | | |
| 11/10 | Baylor | | | | | | | | | |
| 11/17 | at West Virginia | | | | | | | | | |
| 11/24 | Oklahoma State | | | | | | | | | |
| 12/1 | at TCU | | | | | | | | | |
| | Totals | 10 | 31 | 8 | 30 | +1 | +1 | | | |



RUSHES (10+ YARDS)

| | | | OFFENSE | | | |
|-----|-------|---------------|------------------|-------|-------|---------------|
| | Date | Opponent | Oklahoma Player | Yards | Date | Opponent |
| 1. | 9/1 | at UTEP | Dominique Whaley | 18 | 9/1 | at UTEP |
| 2. | 9/1 | at UTEP | Damien Williams | 12 | 9/1 | at UTEP |
| 3. | 9/1 | at UTEP | Damien Williams | 65t | 9/1 | at UTEP |
| 4. | 9/1 | at UTEP | Blake Bell | 19 | 9/1 | at UTEP |
| 5. | 9/8 | Florida A&M | Dominique Whaley | 13 | 9/1 | at UTEP |
| 6. | 9/8 | Florida A&M | Damien Williams | 15t | 9/1 | at UTEP |
| 7. | 9/8 | Florida A&M | Damien Williams | 12 | 9/8 | Florida A&M |
| 8. | 9/8 | Florida A&M | Brennan Clay | 12 | 9/8 | Florida A&N |
| 9. | 9/8 | Florida A&M | Brennan Clay | 18 | 9/8 | Florida A&N |
| 10. | 9/8 | Florida A&M | Damien Williams | 89t | 9/8 | Florida A&M |
| 11. | 9/8 | Florida A&M | Trey Millard | 15 | 9/22 | Kansas State |
| 12. | 9/8 | Florida A&M | Trey Millard | 15 | 9/22 | Kansas State |
| 13. | 9/8 | Florida A&M | Damien Williams | 18 | 9/22 | Kansas State |
| 14. | 9/8 | Florida A&M | Brennan Clay | 10t | 9/22 | Kansas State |
| 15. | 9/8 | Florida A&M | Dominique Whaley | 11 | 9/22 | Kansas State |
| 16. | 9/8 | Florida A&M | Dominique Whaley | 14 | 10/6 | at Texas Tech |
| 17. | 9/8 | Florida A&M | Blake Bell | 10 | 10/6 | at Texas Tech |
| 18. | 9/8 | Florida A&M | Roy Finch | 11 | 10/13 | vs. Texas |
| 19. | 9/8 | Florida A&M | Roy Finch | 15t | 10/13 | vs. Texas |
| 20. | 9/8 | Florida A&M | Roy Finch | 17 | 10/20 | Kansas |
| 21. | 9/22 | Kansas State | Dominique Whaley | 10 | 10/20 | Kansas |
| 22. | 9/22 | Kansas State | Roy Finch | 11 | 10/20 | Kansas |
| 23. | 9/22 | Kansas State | Dominique Whaley | 10 | 10/20 | Kansas |
| 24. | 9/22 | Kansas State | Brennan Clay | 11 | 10/27 | Notre Dame |
| 25. | 10/6 | at Texas Tech | Kenny Stills | 13 | 10/27 | Notre Dame |
| 26. | 10/6 | at Texas Tech | Dominique Whaley | 18 | 10/27 | Notre Dame |
| 27. | 10/6 | at Texas Tech | Trey Millard | 11 | 10/27 | Notre Dame |
| 28. | 10/6 | at Texas Tech | Damien Williams | 12 | 10/27 | Notre Dame |
| 29. | 10/13 | vs. Texas | Trey Millard | 10 | | |
| 30. | 10/13 | vs. Texas | Damien Williams | 95t | | |
| 31. | 10/13 | vs. Texas | Trey Millard | 15 | | |
| 32. | 10/13 | vs. Texas | Damien Williams | 10 | | |
| 33. | 10/13 | vs. Texas | Brennan Clay | 12 | | |
| 34. | 10/13 | vs. Texas | Dominique Whaley | 11 | | |
| 35. | 10/13 | vs. Texas | Damien Williams | 15 | | |
| 36. | 10/13 | vs. Texas | Dominique Whaley | 18 | | |
| 37. | 10/13 | vs. Texas | Trey Millard | 20 | | |
| 38. | 10/13 | vs. Texas | Dominique Whaley | 10 | | |
| 39. | 10/13 | vs. Texas | Brennan Clay | 21 | | |
| 40. | 10/13 | vs. Texas | Brennan Clay | 24 | | |
| 41. | 10/20 | Kansas | Brennan Clay | 41 | | |
| 42. | 10/20 | Kansas | Damien Williams | 10 | | |
| 43. | 10/20 | Kansas | Damien Williams | 17 | I | |

| DEFENSE | | | | | | |
|---------|---------------|-----------------|-------|--|--|--|
| Date | Opponent | Opponent Player | Yards | | | |
| 9/1 | at UTEP | Nathan Jeffery | 14 | | | |
| 9/1 | at UTEP | Nathan Jeffrey | 14 | | | |
| 9/1 | at UTEP | Carson Meger | 10 | | | |
| 9/1 | at UTEP | Nathan Jeffrey | 20 | | | |
| 9/1 | at UTEP | Nathan Jeffrey | 71 | | | |
| 9/1 | at UTEP | Nathan Jeffrey | 12 | | | |
| 9/8 | Florida A&M | James Owens | 14 | | | |
| 9/8 | Florida A&M | Eddie Rocker | 16 | | | |
| 9/8 | Florida A&M | Eddie Rocker | 10 | | | |
| 9/8 | Florida A&M | James Owens | 12 | | | |
| 9/22 | Kansas State | Collin Klein | 13 | | | |
| 9/22 | Kansas State | John Hubert | 10 | | | |
| 9/22 | Kansas State | John Hubert | 36 | | | |
| 9/22 | Kansas State | Collin Klein | 17 | | | |
| 9/22 | Kansas State | John Hubert | 11 | | | |
| 10/6 | at Texas Tech | Eric Stephens | 13 | | | |
| 10/6 | at Texas Tech | SaDale Foster | 14 | | | |
| 10/13 | vs. Texas | David Ash | 15 | | | |
| 10/13 | vs. Texas | Daje Johnson | 29 | | | |
| 10/20 | Kansas | James Sims | 14 | | | |
| 10/20 | Kansas | Tony Pierson | 12 | | | |
| 10/20 | Kansas | Tony Pierson | 11 | | | |
| 10/20 | Kansas | James Sims | 12 | | | |
| 10/27 | Notre Dame | Cierre Wood | 62t | | | |
| 10/27 | Notre Dame | Everett Golson | 11 | | | |
| 10/27 | Notre Dame | Everett Golson | 16 | | | |
| 10/27 | Notre Dame | Theo Riddick | 10 | | | |
| 10/27 | Notre Dame | Theo Riddick | 15t | | | |

PASS PLAYS (20+ YARDS)

| | | | OFFENSE | | I | | DEFENSE | |
|-----|-------|---------------|----------------------------------|-------|-------|---------------|-----------------------------------|-------|
| | Date | Opponent | Oklahoma Players | Yards | Date | Opponent | Opponent Players | Yards |
| 1. | 9/1 | at UTEP | Landry Jones to Kenny Stills | 68t | 9/8 | Florida A&M | Damien Fleming to Travis Harvey | 26 |
| 2. | 9/8 | Florida A&M | Landry Jones to Kenny Stills | 23 | 9/8 | Florida A&M | Damien Fleming to Travis Harvey | 75t |
| 3. | 9/8 | Florida A&M | Landry Jones to Justin Brown | 51 | 9/22 | Kansas State | Collin Klein to Chris Harper | 21 |
| 4. | 9/8 | Florida A&M | Landry Jones to Kenny Stills | 22 | 9/22 | Kansas State | Collin Klein to Travis Tannahill | 21 |
| 5. | 9/8 | Florida A&M | Landry Jones to Kenny Stills | 22 | 9/22 | Kansas State | Collin Klein to Tramaine Thompson | 26 |
| 6. | 9/8 | Florida A&M | Blake Bell to Sterling Shepard | 28 | 10/6 | at Texas Tech | Seth Doege to Darrin Moore | 35 |
| 7. | 9/22 | Kansas State | Landry Jones to Sterling Shepard | 24 | 10/6 | at Texas Tech | Seth Doege to SaDale Foster | 22 |
| 8. | 9/22 | Kansas State | Landry Jones to Sterling Shepard | 21 | 10/6 | at Texas Tech | Michael Brewer to Javon Bell | 36 |
| 9. | 9/22 | Kansas State | Landry Jones to Trey Metoyer | 27 | 10/6 | at Texas Tech | Michael Brewer to Darrin Moore | 25 |
| 10. | 10/6 | at Texas Tech | Landry Jones to Durron Neal | 25 | 10/13 | vs. Texas | David Ash to Mike Davis | 31 |
| 11. | 10/6 | at Texas Tech | Landry Jones to Damien Williams | 38 | 10/13 | vs. Texas | Case McCoy to Mike Davis | 44t |
| 12. | 10/13 | vs. Texas | Landry Jones to Trey Millard | 73 | 10/20 | Kansas | Michael Cummings to James Sims | 51 |
| 13. | 10/13 | vs. Texas | Landry Jones to Justin Brown | 28 | 10/27 | Notre Dame | Everett Golson to DaVaris Daniels | 22 |
| 14. | 10/13 | vs. Texas | Landry Jones to Jalen Saunders | 32 | 10/27 | Notre Dame | Everett Golson to Chris Brown | 50 |
| 15. | 10/13 | vs. Texas | Landry Jones to Jalen Saunders | 22 | | | | |
| 16. | 10/13 | vs. Texas | Landry Jones to Trey Millard | 25 | | | | |
| 17. | 10/20 | Kansas | Landry Jones to Jalen Saunders | 28 | | | | |
| 18. | 10/20 | Kansas | Landry Jones to Kenny Stills | 44t | | | | |
| 19. | 10/20 | Kansas | Landry Jones to Sterling Shepard | 31 | | | | |
| 20. | 10/20 | Kansas | Landry Jones to Justin Brown | 39 | | | | |
| 21. | 10/20 | Kansas | Landry Jones to Trey Millard | 25t | | | | |
| 22. | 10/27 | Notre Dame | Landry Jones to Damien Williams | 21 | | | | |
| 23. | 10/27 | Notre Dame | Landry Jones to Jalen Saunders | 35 | | | | |
| 24. | 10/27 | Notre Dame | Landry Jones to Kenny Stills | 33 | | | | |



INDIVIDUAL

Rushed 30 times OU: 30, Dominique Whaley at Kansas (10/15/11) Opp.: 32, Jordan Todman, Connecticut (1/1/11) **Rushed 40 times** OU: 55, Steve Owens at Oklahoma State (11/29/69) Opp.: 40, Ricky Williams, Texas (10/11/97) **Rushed 50 times** OU: 55, Steve Owens at Oklahoma State (11/29/69) Opp.: Under research **Rushed for 100 yards** OU: 167, Damien Williams, vs. Texas (10/13/12) Opp.: 102, James Sims, Kansas (10/20/12) **Rushed for 200 yards** OU: 208, DeMarco Murray vs. Utah State (9/4/10) Opp.: 213, Brad Smith, Missouri (10/5/02) **Rushed for 250 yards** OU: 291, De'Mond Parker vs. Texas (10/11/97) **Opp.:** Never Two 100-yard rushers OU: 122, Chris Brown and 114, Mossis Madu vs. Missouri (12/6/08) Opp.: 151, Joseph Randle and 119, Jeremy Smith, Oklahoma State (12/3/11) Three 100-yard rushers OU: 122, Kenyon Rasheed, 110, Ike Lewis and 107, Dewell Brewster vs. Pittsburgh (9/15/90) Opp.: Under research Quarterback rushed for 100 yards OU: 117, Jason White at Kansas (10/13/01) Opp.: 103, James Franklin, Missouri (9/24/11) Had a 70-yard run from scrimmage OU: 95, Damien Williams, vs. Texas, (10/13/12) Opp.: 71, Nathan Jeffery at UTEP (9/1/12) **Rushed for three touchdowns** OU: 4, Blake Bell, vs. Texas (10/13/12) Opp.: 3, Ell Roberson, Kansas State (9/29/01) **Rushed for four touchdowns** OU: 4, Blake Bell, vs. Texas (10/13/12) Opp.: Under research **Rushed for five touchdowns** OU: 5, DeMarco Murray vs. North Texas (9/1/07) **Opp.: Under research Rushed for six touchdowns** OU: 6, Quentin Griffin vs. Texas (10/7/00) Opp.: Under research Passed for 300 yards OU: 356, Landry Jones, Notre Dame (10/27/12) Opp.: 479, Robert Griffin III, Baylor (11/19/11) Passed for 400 yards OU: 447, Landry Jones at Baylor (11/19/11) Opp.: 479, Robert Griffin III, Baylor (11/19/11) Passed for 500 yards OU: 505, Landry Jones at Kansas State (10/29/11) Opp.: Under research Attempted 40 passes OU: 51, Landry Jones, Notre Dame (10/27/12) Opp.: 44, James Vandenberg, Iowa (12/30/11) Attempted 50 passes OU: 51, Landry Jones, Notre Dame (10/27/12) Opp.: 64, Ryan Tannehill, Texas A&M (11/5/11) Attempted 60 passes OU: 62, Landry Jones at Oklahoma State (11/27/10) Opp.: 64, Ryan Tannehill, Texas A&M (11/5/11)

Threw three touchdown passes OU: 3, Landry Jones, Kansas (10/20/12) Opp.: 4, Robert Griffin III, Baylor (11/19/11) Threw four touchdown passes OU: 5, Landry Jones at Kansas State (10/29/11) Opp.: 4, Robert Griffin III, Baylor (11/19/11) Threw five touchdown passes OU: 5, Landry Jones at Kansas State (10/29/11) Opp.: 5, Matt Leinart, USC (1/4/05) Threw six touchdown passes OU: 6, Landry Jones vs. Tulsa (9/19/09) **Opp.: Under research** Non-quarterback touchdown pass OU: 17, Mark Bradley to Mark Clayton vs. Oklahoma State (11/1/03) Opp.: 5, Rex Burkhead to Kyler Reed, Nebraska (12/4/10) Caught 10 passes OU: 15, Jalen Saunders, Notre Dame (10/27/12) Opp.: 10, Justin Blackmon, Oklahoma State (12/3/11) Had 100 yards receiving OU: 181, Jalen Saunders, Notre Dame (10/27/12) Opp.: 118, Travis Harvey, Florida A&M (9/8/12) Had 150 yards receiving OU: 181, Jalen Saunders, Notre Dame (10/27/12) Opp.: 208, Kendall Wright, Baylor (11/19/2011) Had 200 yards receiving OU: 217, Ryan Broyles at Kansas (10/15/11) Opp.: 208, Kendall Wright, Baylor (11/19/11) Had a 70-yard pass completion OU: 73, Landry Jones to Trey Millard vs. Texas (10/13/12) Opp.: 75, Damien Fleming to Travis Harvey, Florida A&M (9/8/12) Caught two touchdown passes OU: 2, Jaz Reynolds at Kansas State (10/29/11) Opp.: 3, Alex Torres, Texas Tech (10/22/11) Caught three touchdown passes OU: 3, Ryan Broyles vs. Missouri (9/24/11) Opp.: 3, Alex Torres, Texas Tech (10/22/11) Caught four touchdown passes OU: 4, Jermaine Gresham vs. Texas A&M (11/3/07) **Opp.: Under research Two 100-yard receivers** OU: 171, Ryan Broyles and 101, Kenny Stills at Kansas State (10/29/11) Opp.: 176, Ernie Pierce and 145, Brandon Banks, Kansas State (10/25/08) 100-yard rusher and 100-yard receiver OU: 167 (rush) Damien Williams & 119 (rec.) Trey Millard vs. Texas (10/13/12) Opp.: 133 (rush), Henry Josey, 103 (rush), James Franklin and 119 (rec.), T.J. Moe, Missouri (9/24/11) Returned a punt for a touchdown OU: 90, Justin Brown, Kansas (10/20/12) Opp.: 80, Jeremy Bloom, Colorado (12/7/02) Returned a kickoff for a touchdown OU: 100, Roy Finch, Kansas (10/20/12) Opp.: 100, Fozzy Whittaker, Texas (10/8/11) Returned an interception for a touchdown OU: 46, Javon Harris vs. Texas Tech (10/6/12) Opp.: 28, Carring Byndom vs. Texas (10/13/12) Returned a fumble for a touchdown OU: 56, Jamell Fleming and 19, David King vs. Texas (10/8/11) Opp.: 1, Jarell Childs, Kansas State (9/22/12)

Returned a blocked field goal for a touchdown OU: 48, Darryl Bright vs. Texas Tech (11/21/98) Opp.: Under research

Returned a blocked punt for a touchdown OU: 0, Will Peoples vs. Texas Tech (11/23/02) Opp.: 24, Nathan Jeffery at UTEP (9/1/12) Had 10 tackles OU: 11, Tony Jefferson & 10, Aaron Colvin, Notre Dame (10/27/12) Opp.: 11, Manti Te'o, Notre Dame (10/27/12) Had 15 tackles OU: 17, Quinton Carter vs. Texas Tech (11/13/10) Opp.: 16, Sam Holl, Baylor (11/19/11) Had 20 tackles OU: 22, Rocky Calmus at Colorado (10/30/99) Opp.: Under research **Blocked** a punt OU: Corey Nelson vs. Texas A&M (11/6/10) Opp.: Richard Spencer at UTEP (9/1/12) **Blocked a field goal** OU: Brodney Pool vs. Oregon (9/18/04) Opp.: Horace Miller at UTEP (9/1/12) Blocked an extra point attempt OU: Adrian Taylor vs. Kansas State (10/31/09) Opp.: Chris Whaley vs. Texas (10/13/12) **Recorded** a safety OU: Team vs. Texas (10/13/12) (Tackled runner) Opp.: Team, Texas A&M (11/6/10) (Bad snap thru end zone) **Kicked three field goals** OU: 4, Michael Hunnicutt vs. Iowa State (11/26/11) Opp.: 3, Kyle Brindza, Notre Dame (10/27/12) Had 50-yard field goal OU: 53, Michael Hunnicutt at Kansas State (10/29/11) Opp.: 54, Anthony Cantele, Kansas State (10/29/11) Had a 70-yard punt OU: 71, Tress Way, Texas Tech (10/6/12) Opp.: 73, Mike Brandtner, Iowa State (10/14/06) **Converted a two-point PAT** OU: Paul Thompson to Juaquin Iglesias vs. Boise State (1/1/07) Opp.: Ryan Tannehill to Malcome Kennedy, Texas A&M (11/5/11) TEAM **Scored 40 points** OU: 52-7, Kansas (10/20/12) Opp.: 44-10, Oklahoma State (12/3/11) **Scored 50 points** OU: 52-7, Kansas (10/20/12) Opp.: 55-19, USC (1/4/05) **Scored 60 points** OU: 63-21, vs. Texas (10/13/12) Opp.: 69-7, Nebraska (11/1/97) **Scored 70 points** 0U: 79 vs. North Texas (9/1/07) Opp.: 73-21, Nebraska (11/2/96) Posted a shutout OU: 52-0 vs. Iowa State (10/16/10)

Opp.: 29-0, at Texas A&M (11/7/98)

Opp.: 213, Kansas State (9/22/12)

OU: 343, vs. Texas (10/13/12)

OU: 343, vs. Texas (10/13/12)

Opp.: 351, Air Force (9/18/10)

OU: 411 vs. Louisville (9/27/97)

Opp.: 409, Nebraska (11/1/97)

Rushed for 200 yards

Rushed for 300 yards

Rushed for 400 yards

Rushed for 500 yards OU: Under research Opp.: Under research Rushed for 600 yards OU: 768 vs. Kansas State (10/15/88) **Opp.: Under research Rushed for 700 yards** OU: 768 vs. Kansas State (10/15/88) Opp.: Under research Rushed for less than 100 yards OU: 15, Notre Dame (10/27/12) Opp.: 74, vs. Texas (10/13/12) **Rushed for five touchdowns** OU: 6, vs. Texas (10/13/12) Opp.: 5, Texas A&M (11/15/97) **Rushed for six touchdowns** OU: 6, vs. Texas (10/13/12) Opp.: 8, Nebraska (11/1/97) **Rushed for seven touchdowns** OU: 8, Florida A&M (9/8/12) Opp.: 8, Nebraska (11/1/97) **Rushed for eight touchdowns** OU: 8, Florida A&M (9/8/12) Opp.: 8, Nebraska (11/1/97) Passed for 300 yards OU: 364, Notre Dame (10/27/12) Opp.: 485, Baylor (11/19/11) Passed for 400 yards OU: 447 at Baylor (11/19/11) Opp.: 485, Baylor (11/19/11) Passed for 500 yards OU: 520 at Kansas State (10/29/11) **Opp.: Under research** Passed for less than 100 yards 0U: 77 at Oklahoma State (11/25/06) Opp.: 48 at UTEP (9/1/12) Passed for five touchdowns OU: 5 at Kansas State (10/29/11) Opp.: 5, USC, (1/4/05) Passed for six touchdowns OU: 6 vs. Miami (9/8/07) **Opp.: Under research** Gained 500 yards total offense OU: 677, vs. Texas (10/13/12) Opp.: 616, Baylor (11/19/11) Gained 600 yards total offense OU: 677, vs. Texas (10/13/12) Opp.: 616, Baylor (11/19/11) Gained 700 yards total offense OU: 829 vs. Kansas State (10/15/88) Opp.: Under research Gained 800 yards total offense OU: 829 vs. Kansas State (10/15/88) **Opp.: Under research** Held under 100 total yards **OU: Under research** Opp.: 44, Idaho State (9/12/09) Held under 200 total yards OU: 183 vs. Iowa State (10/16/10) Opp.: 171, Texas (10/8/05) **Gained 30 first downs** OU: 30, vs. Texas (10/13/12) Opp.: 32, Texas Tech (11/21/09)

9.1.12 • Sun Bowl (51,500) • El Paso, Texas



EL PASO, Texas -- Riding its defense all night and scoring a pair of touchdowns in the fourth quarter, No. 4 Oklahoma survived a scare by slogging out a 24-7 win over Texas-El Paso on Saturday night. Oklahoma labored from the start of its opener, unable to generate much of a running game or get

anything going downfield.

Tied at halftime and up just 10-7 after three quarters, the Sooners finally created a gap from the gritty Miners by stuffing UTEP on a fake punt to set up an 18-yard touchdown pass to Brannon Green midway through the fourth quarter.

They finally sealed it in the closing minutes, when Damien Williams burst through the right side and ran to the left pylon for a 65-yard touchdown run.

Jones threw for 222 yards and a pair of touchdowns on 21 of 36 passing while Williams had 103 yards on 10 carries, giving the Sooners a respectable 204 yards on the ground with his big run late. Nathan Jeffery ran for 177 yards and returned a blocked punt 24 yards for a touchdown for UTEP,

which also blocked a field goal to remain tied with Oklahoma at the half.

| Score by Quarters | 1 | 2 | 3 | 4 | | Score | |
|-------------------|---|---|---|----|---|-------|---------------|
| | | | | | | | |
| Oklahoma | 7 | 0 | 3 | 14 | - | 24 | Record: (1-0) |
| UTEP | 7 | 0 | 0 | 0 | - | 7 | Record: (0-1) |

Scoring Summary

1st 09:00 UTEP - Jeffery, Nathan 24 yd blocked punt return (Warren, Dakota kick)

- 05:06 OU Stills, Kenny 68 yd pass from Jones, Landry (Hunnicutt, Mike kick), 3-67 0:54
- 3rd 10:05 OU Hunnicutt, Mike 38 yd field goal, 13-54 4:55
- 4th 10:32 OU Green, Brannon 18 yd pass from Jones, Landry (Hunnicutt, Mike kick), 7-41 3:01 02:55 OU - Williams, Damien 65 yd run (Hunnicutt, Mike kick), 2-69 0:59

| FIRST DOWNS | UTEP 19 | OU 12 |
|----------------------------|-------------------|-----------------|
| RUSHES-YARDS (NET) | 37-205 | 36-207 |
| PASSING YDS (NET) | 222 | 48 |
| Passes Att-Comp-Int | 36-21-0 | 26-7-0 |
| TOTAL OFFENSE PLAYS-YARDS | 73-427 | 62-255 |
| Fumble Returns-Yards | 0-0 | 0-0 |
| Punt Returns-Yards | 3-30 | 5-66 |
| Kickoff Returns-Yards | 0-0 | 4-66 |
| Interception Returns-Yards | 0-0 | 0-0 |
| Punts (Number-Avg) | 8-40.6 | 8-45.9 |
| Fumbles-Lost | 3-0 | 2-0 |
| Penalties-Yards | 7-55 | 6-28 |
| Possession Time | 31:37 | 28:23 |
| Third-Down Conversions | 5 of 16 | 3 of 16 |
| Fourth-Down Conversions | 1 of 1 | 0 of 2 |
| Red-Zone Scores-Chances | 1-1 | 0-1 |
| Sacks By: Number-Yards | 2-5 | 3-19 |

RUSHING: Oklahoma-Williams, Damie 10-103; Whaley,Dom 11-54; Clay,Brennan 6-26; Shannon, Frank 1-19; Stills,Kenny 1-9; Bell,Blake 3-7; Millard,Trey 2-6; Jones,Landry 3-minus 19. UTEP-JEFFERY, Nathan 21-177; WILLIAMS, Xay 5-16; MEGER, Carson 1-10; DOWELL, L. 3-7; GOLDEN, Autrey 1-3; BELL, Josh 1-3; LESLIE, Jordan 1-minus 4; LAMAISON, Nick 3-minus 5.

PASSING: Oklahoma-Jones, Landry 21-36-0-222. UTEP-LAMAISON, Nick 6-23-0-39; MEGER, Carson 1-3-0-9.

RECEIVING: Oklahoma-Stills,Kenny 6-121; Brown, Justin 4-32; Metoyer, Trey 4-21; Whaley,Dom 3-1; Millard,Trey 2-19; Green, Brannon 1-18; Clay,Brennan 1-10. UTEP-PERRY, Kevin 1-13; TOMLINSON, Eric 1-11; TRAIL, Malcolm 1-9; WENRICK, Craig 1-7; LESLIE, Jordan 1-6; HAMILTON, Ian 1-4; JEFFERY, Nathan 1-minus 2.

INTERCEPTIONS: Oklahoma-None. UTEP-None.

FUMBLES: Oklahoma-Brown, Justin 1-0; Metoyer, Trey 1-0; Whaley, Dom 1-0. UTEP-WILLIAMS, Xay 1-0; EDWARDS, M. 1-0.

SACKS (UA-A): Oklahoma-Ndulue, Chuka 0-1; King, David 1-0; Favors, Rashod 1-0. UTEP-LITTLE, DeAndre 1-0; REED, Germard 1-0; ROBERTSON, Roy 1-0.

TACKLES (UA-A): Oklahoma-Jefferson, Tony 8-2; Harris, Javon 5-3; Ndulue, Chuka 6-1; Wort, Tom 4-3; Colvin, Aaron 4-2; Washington, R.J. 3-3; Favors, Rashod 3-1; Nelson, Corey 2-2; King, David 1-3; Hurst, Demontre 2-1; Lynn, Gabe 2-1; Bird, Jaydan 2-1; McFarland, Jama 1-2; Millard, Trey 1-1; Wilson, Julian 1-1; Harris, Lamar 1-0; Way, Tress 1-0; Hunnicutt, Mike 1-0; Everett, Kass 1-0; Ibiloye, Joseph 0-1. UTEP-FELY, Josh 4-8; GRAYSON, D. 4-5; ALEXIUS, Aubrey 4-3; BAGLEY, Marcus 3-4; ROPATI, A.J. 4-2; SHARP, Gage 5-0; THOMAS, Drew 4-1; SPENCER, R. 4-1; REED, Germard 4-1; LITTLE, DeAndre 3-1; PUENTE, Anthony 2-2; WOODARD, Darren 3-0; MORGAN, Derrick 3-0; DAVIDSON, James 2-1; MARK, Terr'l 1-2; WATKINS, Greg 2-0; ROBERTSON, Roy 1-1; MUNOZ, Ruben 0-2; CORDOVA, Justin 0-2; MILLER, Wesley 1-0; HUHN, Shane 1-0; JAMES, Adrian 1-0; JEFFERY, Nathan 1-0; CAMPBELL, Ian 0-1; MILLER, Horace 0-1.

9.8.12 • Gaylord Family - Oklahoma Mem. Stadium (84,852) • Norman, Okla.

| FLORIDA A&M | 13 |
|-------------|----|
| #5 OKLAHOMA | 69 |

NORMAN, Okla. -- Running back Damien Williams ran for 156 yards and four touchdowns in a recordsetting Owen Field debut, Kenny Stills added 120 yards receiving and a score, and No. 5 Oklahoma beat Florida A&M 69-13 on Saturday night.

Williams' rushing total was the most for a player in his first game at the Sooners' home field, and he became only the fourth player at the school to eclipse 100 yards rushing in each of his first two games. Williams surpassed the record set just last year by Dominique Whaley in his Owen Field debut,

running for 136 yards in last season's opener against Tulsa.

He had the clinching 65-yard touchdown run in the fourth quarter of last week at UTEP, and one-upped that by dashing 89 yards untouched for a score in the third quarter. That tied for the seventhlongest run in Oklahoma history.

| Score by Quarters | 1 | 2 | 3 | 4 | | Score | |
|-------------------|----|----|----|----|---|-------|---------------|
| | | | | | | | |
| Florida A&M | 0 | 10 | 3 | 0 | - | 13 | Record: (0-2) |
| Oklahoma | 14 | 21 | 21 | 13 | - | 69 | Record: (2-0) |

Scoring Summary

- 1st 07:05 OU Williams, Damien 3 yd run (Hunnicutt, Mike kick), 5-67 1:18 05:17 OU - Williams, Damien 4 yd run (Hunnicutt, Mike kick), 1-4 0:05
- 2nd 10:52 FAMU VARNADORE, Chase 41 yd field goal, 4-6 1:30
 09:20 OU Williams, Damien 15 yd run (Hunnicutt, Mike kick), 7-75 1:32
 05:59 OU Stills, Kenny 16 yd pass from Jones, Landry (Hunnicutt, Mike kick), 3-8 1:15
 04:26 FAMU HARVEY, Travis 75 yd pass from FLEMING, Damien (VARNADORE, Chase kick), 3-78 1:28
 00:36 OU Metoyer, Trey 18 yd pass from Jones, Landry (Hunnicutt, Mike kick), 11-87 3:43
- 3rd
 12:11 OU Clay, Brennan 3 yd run (Hunnicutt, Mike kick), 8-67 2:43

 10:34 OU Williams, Damien 89 yd run (Hunnicutt, Mike kick), 1-89 0:11

 06:49 OU Clay, Brennan 10 yd run (Hunnicutt, Mike kick), 6-74 2:36

 02:10 FAMU VARNADORE, Chase 46 yd field goal, 8-51 4:34
- 4th 13:52 0U Whaley,Dom 4 yd run (Hunnicutt,Mike kick failed), 8-54 3:10 05:59 0U - Finch,Roy 15 yd run (Hunnicutt,Mike kick), 8-71 4:40

| | FAMU | 00 |
|----------------------------|---------|---------|
| FIRST DOWNS | 9 | 33 |
| RUSHES-YARDS (NET) | 28-61 | 41-349 |
| PASSING YDS (NET) | 174 | 313 |
| Passes Att-Comp-Int | 28-17-1 | 33-23-1 |
| TOTAL OFFENSE PLAYS-YARDS | 56-235 | 74-662 |
| Fumble Returns-Yards | 0-0 | 0-0 |
| Punt Returns-Yards | 14 | 3-102 |
| Kickoff Returns-Yards | 7-132 | 3-87 |
| Interception Returns-Yards | 11 | 1-1 |
| Punts (Number-Avg) | 10-36.0 | 2-38.5 |
| Fumbles-Lost | 0-0 | 1-1 |
| Penalties-Yards | 6-50 | 8-80 |
| Possession Time | 31:23 | 28:37 |
| Third-Down Conversions | 3 of 16 | 7 of 10 |
| Fourth-Down Conversions | 0 of 0 | 0 of 0 |
| Red-Zone Scores-Chances | 0-0 | 9-9 |
| Sacks By: Number-Yards | 3-24 | 5-22 |

RUSHING: FLORIDA A&M-OWENS, James 6-35; ROCKER, Eddie 8-34; STANLEY, JORDON 4-7; WILLIAMS, Lee 2-2; TEAM 1-minus 2; BASS, Tyler 2-minus 2; FLEMING, Damien 5-minus 13. OKLAHOMA-Williams, Damie 10-156; Whaley, Dom 10-63; Clay, Brennan 8-62; Finch, Roy 5-50; Millard, Trey 2-30; Bell, Blake 5-minus 2; Jones, Landry 1-minus 10.

PASSING: FLORIDA A&M-FLEMING, Damien 11-21-1-133; BASS, Tyler 6-7-0-41. OKLAHOMA-Jones, Landry 19-28-1-252; Bell, Blake 4-5-0-61.

RECEIVING: FLORIDA A&M-FELIX, Admasen 5-19; HARVEY, Travis 4-118; ETHERIDGE, Micha 2-19; OWENS, James 2-8; WILLIAMS, Anthon 2-4; ROCKER, Eddie 1-7; MORRIS, Michael 1-minus 1. OKLAHOMA-Stills, Kenny 10-120; Shepard, S. 3-48; Metoyer, Trey 3-30; Brown, Justin 2-55; Green, Brannon 1-18; Whaley, Dom 1-13; Musil, Marshall 1-12; Clay, Brennan 1-11; Bester, L. 1-6.

INTERCEPTIONS: FLORIDA A&M-ROBERTS, Devan 1-minus 1. OKLAHOMA-Harris, Javon 1-1.

FUMBLES: FLORIDA A&M-None. OKLAHOMA-Whaley, Dom 1-1.

SACKS (UA-A): FLORIDA A&M-MAYES, Frances 1-0; SCOTT, Padric 1-0; JACKSON, Bobby 1-0. OKLAHOMA-McFarland, Jama 2-0; Ndulue, Chuka 1-0; Franklin, Aaron 1-0; Anderson, M. 1-0.

TACKLES (UA-A): FLORIDA A&M-PILLOW, Jonathan 10-3; DENMARK, Brandon 1-5. OKLAHOMA-Franklin, Aaron 5-1; Wort, Tom 3-2; Harris, Javon 3-1; Hurst, Demontre 3-0; Anderson, M. 3-0; Phillips, J. 3-0; Paulsen, Jesse 3-0; Nelson, Corey 2-1; McFarland, Jama 2-1; Bird, Jaydan 2-1; Shannon, Frank 1-2; Washington, R.J. 0-3; Colvin, Aaron 1-1; Millard, Trey 1-1; Harris, Lamar 1-1; Ndulue, Chuka 1-1; Simon, Gary 1-0; King, David 1-0; Stills, Kenny 1-0; Lynn, Gabe 1-0; Favors, Rashod 0-1; Jefferson, Tony 0-1; Wilson, Julian 0-1; Onuoha, Mike 0-1.



9.22.12 • Gaylord Family - Oklahoma Mem. Stadium (85,276) • Norman, Okla.



NORMAN, Okla. --- John Hubert ran for 130 yards and a touchdown, Jarell Childs scooped up a fumble and returned it for a score and No. 15 Kansas State beat No. 6 Oklahoma 24-19.

Oklahoma held a 3-0 lead with the ball in the second quarter when a one-yard fumble return by Kansas State's Jarell Childs put the Wildcats ahead, 7-3. OU appeared poised to retake the lead, but fumbled on the Kansas State one-yard line, setting up a K-State field goal. In total, three Oklahoma turnovers led to 17 Kansas State points.

Sooner quarterback Blake Bell put Oklahoma back on top 13-10 with five minutes remaining in the third quarter on a three-yard run for a touchdown, but 14-unanswered points by K-State were enough to hold on for the win.

Collin Klein picked up 228 yards of total offense and ran for the go-ahead touchdown early in the fourth quarter in a solid performance.

Landry Jones threw for 298 yards and a late touchdown to get Oklahoma (2-1, 0-1 Big 12) within five but Kansas State (4-0, 1-0) was able to run out the clock to pull out the victory.

| Score by Quarters | 1 | 2 | 3 | 4 | | Score | |
|-------------------|---|----|---|----|---|-------|--------------------|
| | | | | | | | |
| Kansas State | 0 | 10 | 0 | 14 | - | 24 | Record: (4-0, 1-0) |
| Oklahoma | 3 | 3 | 7 | 6 | - | 19 | Record: (2-1, 0-1) |

Scoring Summary

- 1st 06:16 OU Hunnicutt, Mike 28 yd field goal, 15-80 5:35
- 2nd 12:20 KSU Childs, Jarell 1 yd fumble recovery (Cantele, A. kick)
 - 02:28 KSU Cantele, A. 23 yd field goal, 13-88 6:59
 - 00:35 OU Hunnicutt, Mike 34 yd field goal, 9-58 1:53
- 3rd
 05:00 OU Bell,Blake 3 yd run (Hunnicutt,Mike kick), 11-88 3:46

 4th
 13:16 KSU Klein, Collin 5 yd run (Cantele, A. kick), 7-38 3:04

 07:27 KSU Hubert, John 9 yd run (Cantele, A. kick), 8-77 4:32
 - 04:09 OU Shepard, S. 10 yd pass from Jones,Landry (Jones,Landry pass failed), 10-65 3:14

| | 00 | KSU |
|----------------------------|---------|---------|
| FIRST DOWNS | 19 | 24 |
| RUSHES-YARDS (NET) | 44-213 | 27-88 |
| PASSING YDS (NET) | 149 | 298 |
| Passes Att-Comp-Int | 21-13-0 | 43-28-1 |
| TOTAL OFFENSE PLAYS-YARDS | 65-362 | 70-386 |
| Fumble Returns-Yards | 1-1 | 0-0 |
| Punt Returns-Yards | 0-0 | 0-0 |
| Kickoff Returns-Yards | 2-50 | 3-82 |
| Interception Returns-Yards | 1-0 | 0-0 |
| Punts (Number-Avg) | 5-37.0 | 3-37.7 |
| Fumbles-Lost | 0-0 | 3-2 |
| Penalties-Yards | 3-24 | 4-25 |
| Possession Time | 34:47 | 25:13 |
| Third-Down Conversions | 7 of 14 | 4 of 10 |
| Fourth-Down Conversions | 1 of 1 | 0 of 0 |
| Red-Zone Scores-Chances | 3-3 | 4-5 |
| Sacks By: Number-Yards | 1-11 | 0-0 |

RUSHING: Kansas State-Hubert, John 23-130; Klein, Collin 17-79; Thompson, T. 1-5; Lockett, Tyler 1-3; TEAM 2-minus 4. OKLAHOMA-Whaley,Dom 9-51; Williams, Damie 10-34; Clay,Brennan 2-15; Finch,Roy 1-11; Millard,Trey 1-minus 1; Bell,Blake 2-minus 2; Jones,Landry 2-minus 20.

PASSING: Kansas State-Klein, Collin 13-21-0-149. OKLAHOMA-Jones, Landry 28-43-1-298.

RECEIVING: Kansas State-Lockett, Tyler 4-37; Thompson, T. 3-49; Tannahill, T. 2-34; Harper, Chris 2-23; Hubert, John 1-5; Wilson, Braden 1-1. OKLAHOMA-Shepard, S. 7-108; Stills, Kenny 6-60; Brown, Justin 6-48; Metoyer, Trey 3-39; Williams, Damie 2-19; Millard, Trey 2-1; Clay, Brennan 1-14; Green, Brannon 1-9.

INTERCEPTIONS: Kansas State-Zimmerman, Ty 1-0. OKLAHOMA-None.

FUMBLES: Kansas State-None. OKLAHOMA-Jones, Landry 2-1; Bell, Blake 1-1.

SACKS (UA-A): Kansas State-Tuggle, Justin 1-0. OKLAHOMA-None.

TACKLES (UA-A): Kansas State-Brown, Arthur 3-5; Chapman, Allen 5-2; Milo, Jarard 4-2; Evans, Randall 4-2; Malone, Nigel 3-3; Childs, Jarell 2-3; Davis, Adam 2-2; Mueller, Ryan 3-0; Zimmerman, Ty 2-1; Lutui, Vai 2-0; Tuggle, Justin 1-1; Walker, Tre 1-1; Williams, M. 1-0; Truman, J. 1-0; Britz, Travis 1-0; Boyd, Javonta 1-0; Burns, Morgan 1-0; Barnett, Dante 0-1; Cantele, A. 0-1; Sua, John 0-1. 0KLAHOMA-Jefferson, Tony 8-6; Harris, Javon 7-5; Colvin, Aaron 5-1; Hurst, Demontre 4-1; McFarland, Jama 3-2; Nelson, Corey 3-1; King, David 2-2; Wort, Tom 1-3; Ndulue, Chuka 1-3; Lynn, Gabe 3-0; Washington, R.J. 1-1; Franklin, Aaron 1-1; Walker, Casey 0-2; Wilson, Julian 0-2; Stills, Kenny 1-0; O'Hara, Patrick 0-1.

10.6.12 • Jones AT&T Stadium (60,800) • Lubbock, Texas

| #17 OKLAHOMA | 41 |
|--------------|----|
| TEXAS TECH | 20 |
| | |

LUBBOCK, Texas -- Landry Jones passed for two touchdowns, Blake Bell ran for two more and No. 17 Oklahoma beat Texas Tech 41-20, avenging a home loss to the Red Raiders last season.

Both of Jones' touchdown passes went for 13 yards -- one each to Justin Brown and Kenny Stills. Bell, in at quarterback, scored his touchdowns from a yard out.

Javon Harris put the game out of reach midway through the third quarter when he returned an interception 46 yards for a TD to put the Sooners (3-1, 1-1) up 38-13.

The Red Raiders had their worst defensive performance this year, giving up 380 total yards after coming in ranked No. 1 in the nation.

The win was sweet for the Sooners, who lost 41-38 to the Red Raiders last season -- a defeat that broke Oklahoma's 39-game win streak in Norman. It was the first time the Sooners won in Lubbock since 2003.

It also upped the Sooners' record to 19-0 in games following a loss going back to 2004. They lost at home 24-19 to Kansas State (9/22). OU has never lost back-to-back Big 12 games under head coach Bob Stoops.

| Score by Quarters | 1 | 2 | 3 | 4 | | Score | |
|------------------------|---|---------|---------|--------|---|----------|--|
| | | | | | | | |
| Oklahoma Texas Tech | ' | 17 6 | 17 0 | 0 7 | - | 41 20 | Record: (3-1, 1-1) Record: (4-1, 1-1) |

Scoring Summary

- 1st 10:59 OU Brown, Justin 13 yd pass from Jones, Landry (Hunnicutt, Mike kick), 12-75 4:01 07:11 TTU - Williams, Kenny 7 yd run (Bustin, Ryan kick), 9-71 3:48
- 2nd 14:22 TTU Bustin, Ryan 35 yd field goal, 13-78 4:56 11:08 OU - Bell,Blake 1 yd run (Hunnicutt,Mike kick), 9-66 3:14 06:58 TTU - Bustin, Ryan 43 yd field goal, 9-54 4:10 03:27 OU - Stills,Kenny 13 yd pass from Jones,Landry (Hunnicutt,Mike kick), 8-75 3:31 00:31 OU - Hunnicutt,Mike 33 yd field goal, 6-25 1:07
- 3rd
 09:13 OU Bell,Blake 1 yd run (Hunnicutt,Mike kick), 6-54 3:08
 08:40 OU Harris,Javon 46 yd interception return (Hunnicutt,Mike kick)

 00:47 OU Hunnicutt,Mike 42 yd field goal, 10-32 5:59
- 4th 00:56 TTU Foster, SaDale 3 yd run (Bustin, Ryan kick), 10-86 4:29

| | OU | TTU |
|----------------------------|---------|---------|
| FIRST DOWNS | 22 | 21 |
| RUSHES-YARDS (NET) | 29-121 | 32-89 |
| PASSING YDS (NET) | 259 | 271 |
| Passes Att-Comp-Int | 40-25-0 | 41-26-3 |
| TOTAL OFFENSE PLAYS-YARDS | 69-380 | 73-360 |
| Fumble Returns-Yards | 0-0 | 0-0 |
| Punt Returns-Yards | 13 | 0-0 |
| Kickoff Returns-Yards | 2-28 | 3-63 |
| Interception Returns-Yards | 3-65 | 0-0 |
| Punts (Number-Avg) | 4-45.2 | 4-41.0 |
| Fumbles-Lost | 2-1 | 1-0 |
| Penalties-Yards | 5-42 | 4-33 |
| Possession Time | 29:38 | 30:22 |
| Third-Down Conversions | 8 of 14 | 9 of 15 |
| Fourth-Down Conversions | 0 of 0 | 0 of 1 |
| Red-Zone Scores-Chances | 6-6 | 3-3 |
| Sacks By: Number-Yards | 2-18 | 0-0 |

RUSHING: Oklahoma-Williams, Damie 14-48; Whaley,Dom 2-22; Millard,Trey 4-19; Bell,Blake 7-17; Stills,Kenny 1-13; Clay,Brennan 1-2. Texas Tech-Foster, SaDale 11-44; Stephens, Eric 11-39; Williams, Kenny 7-24; Ward, Eric 1-0; Doege, Seth 2-minus 18.

PASSING: Oklahoma-Jones, Landry 25-40-0-259. TTU-Doege, Seth 22-36-3-203; Brewer, Michael 4-5-0-68.

RECEIVING: Oklahoma-Stills, Kenny 7-43; Williams, Damie 6-82; Shepard, S. 4-41; Brown, Justin 3-19; Neal, Durron 2-38; Millard, Trey 2-26; Bester, L. 1-10. Texas Tech-Moore, Darrin 5-80; Bell, Javon 3-55; Amaro, Jace 3-29; Foster, SaDale 3-26; Ward, Eric 3-20; Stephens, Eric 3-6; Williams, Tyson 2-15; Ontiveros, Omar 1-19; Williams, Kenny 1-10; Marquez, Brad 1-7; Torres, Alex 1-4.

INTERCEPTIONS: Oklahoma-Harris, Javon 1-46; McFarland, Jama 1-13; Colvin, Aaron 1-6. TTU-None.

FUMBLES: Oklahoma-Shepard, S. 1-0; McFarland, Jama 1-1. Texas Tech-Ontiveros, Omar 1-0.

SACKS (UA-A): Oklahoma-Shannon, Frank 1-0; Nelson, Corey 1-0. Texas Tech-None.

TACKLES (UA-A): Oklahoma-Nelson, Corey 6-0; Colvin, Aaron 6-0; Shannon, Frank 5-1; Wilson, Julian 5-1; Washington, R.J. 5-0; Jefferson, Tony 4-1; Ndulue, Chuka 4-0; Franklin, Aaron 3-1; Hurst, Demontre 3-0; Lynn, Gabe 2-1; Harris, Javon 2-0; Lindley, PLL 2-0; Harris, Lamar 1-0; Paulsen, Jesse 1-0; Anderson, M. 1-0; Simon, Gary 1-0; Walker, Casey 1-0; Finch, Roy 1-0; Wort, Tom 1-0; Ibiloye, Joseph 0-1. Texas Tech-Johnson, D.J. 9-1; Davis, Cody 9-0; Douglas, Corne. 7-0; Smith, Will 1-2; Wesley, Dennell 2-0; Bullitt, Terr. 2-0; Porter, Tre' 2-0; Hyder, Kerry 2-0; Phillips, Jav. 2-0; Neboh, Eugene 2-0; Simmons, Delvon 1-1; Awe, Micah 1-0.





DALLAS, Texas (AP) -- Damien Williams broke off a 95-yard touchdown run for the longest rush in Red River Rivalry history, Blake Bell powered his way in for four TDs and No. 13 Oklahoma beat No. 15 Texas 63-21 for its third straight victory in the series.

Landry Jones threw for 321 yards and two touchdowns, and fullback Trey Millard had a career-best 119 yards receiving as the Sooners (4-1, 2-1 Big 12) added another rout to Bob Stoops' impressive rivalry resume.

Oklahoma ended up with a 677-289 advantage in total yardage, with 343 yards on the ground. Williams and Millard delivered the back-breaking plays. After Texas' second of four straight threeand-outs to start the game, Williams zipped through a hole on the right side of the line and got a smashing block from receiver Kenny Stills against Quandre Diggs to clear the way for the longest run in the rivalry's 107 games. Millard then went hurdling over safety Mykkele Thompson to turn a short pass into a 73-yard gain and set up Bell's third score as the Sooners reeled off 23 straight points in the second quarter.

| Score by Quarters | 1 | 2 | 3 | 4 | | Score | |
|-------------------|----|----|----|----|---|-------|--------------------|
| | | | | | | | |
| Texas | 2 | 0 | 6 | 13 | - | 21 | Record: (4-2, 1-2) |
| Oklahoma | 13 | 23 | 10 | 17 | - | 63 | Record: (4-1, 2-1) |

Scoring Summary

- 1st 08:48 OU Bell,Blake 8 yd run (Hunnicutt,Mike kick blockd), 14-75 6:12 08:48 UT - Diggs, Quandre PAT return
- 04:09 OU Williams, Damie 95 yd run (Hunnicutt, Mike kick), 2-95 0:20
- 2nd 12:39 OU Bell,Blake 1 yd run (Hunnicutt,Mike kick), 11-62 4:42
- 09:41 OU Bell,Blake 1 yd run (Hunnicutt,Mike kick), 4-77 1:48
 - 06:28 OU team safety
- 03:28 OU Bell,Blake 1 yd run (Hunnicutt,Mike kick), 8-47 2:53
- 3rd 12:43 UT Byndom, Carring 28 yd interception return (Fera, Anthony kick failed) 07:42 OU - Hunnicutt, Mike 36 yd field goal, 10-49 4:55
- 01:25 OU Millard, Trey 25 yd pass from Jones, Landry (Hunnicutt, Mike kick), 6-79 2:31 4th 14:02 OU - Hunnicutt, Mike 32 yd field goal, 5-24 1:10
 - 06:41 OU Brown, Justin 14 yd pass from Jones,Landry (Hunnicutt,Mike kick), 7-56 3:02 04:43 UT - Davis, Mike 44 yd pass from McCoy, Case (Jordan, Nick kick), 4-75 1:57 02:15 OU - Clay,Brennan 1 yd run (Hunnicutt,Mike kick), 6-56 2:22
 - 00:00 UT Harris, John 19 yd pass from McCoy, Case, 9-74 2:10

| | UT | OU |
|----------------------------|---------|----------|
| FIRST DOWNS | 13 | 30 |
| RUSHES-YARDS (NET) | 23-74 | 51-343 |
| PASSING YDS (NET) | 215 | 334 |
| Passes Att-Comp-Int | 37-18-2 | 39-22-1 |
| TOTAL OFFENSE PLAYS-YARDS | 60-289 | 90-677 |
| Fumble Returns-Yards | 0-0 | 0-0 |
| Punt Returns-Yards | 0-0 | 5-67 |
| Kickoff Returns-Yards | 6-125 | 3-96 |
| Interception Returns-Yards | 1-28 | 2-14 |
| Punts (Number-Avg) | 8-49.6 | 4-38.5 |
| Fumbles-Lost | 1-1 | 1-0 |
| Penalties-Yards | 5-37 | 8-60 |
| Possession Time | 22:58 | 37:02 |
| Third-Down Conversions | 4 of 13 | 11 of 18 |
| Fourth-Down Conversions | 0 of 1 | 1 of 1 |
| Red-Zone Scores-Chances | 1-1 | 8-8 |
| Sacks By: Number-Yards | 1-10 | 1-5 |

RUSHING: Texas-Johnson, Daje 4-41. Oklahoma-Williams, Damie 22-167; Clay,Brennan 8-59; Whaley, Dom 6-51; Millard,Trey 3-45; Bell,Blake 11-31; Jones,Landry 1-minus 10.

PASSING: Texas-Ash, David 13-29-2-113; McCoy, Case 5-8-0-102. Oklahoma-Jones, Landry 21-37-1-321; Bell, Blake 1-2-0-13.

RECEIVING: Texas-Davis, Mike 5-89. Oklahoma-Millard, Trey 5-119; Brown, Justin 5-73; Stills, Kenny 3-37; Saunders, Jalen 2-54; Metoyer, Trey 2-14; Shepard, S. 2-9; Bester, L. 1-13; Williams, Damien 1-10; Finch, Roy 1-5.

INTERCEPTIONS: Texas-Byndom, Carring 1-28. Oklahoma-Jefferson, Tony 1-14; Colvin, Aaron 1-0.

FUMBLES: Texas-Ash, David 1-1. Oklahoma-Millard, Trey 1-0.

SACKS (UA-A): Texas-Moore, Brandon 1-0. Oklahoma-King, David 1-0.

TACKLES (UA-A): Texas-Thompson, Mykke 5-7. Oklahoma-Jefferson,Tony 5-2; Hurst,Demontre 1-3; Harris, Javon 1-3; Paulsen,Jesse 2-1; McFarland,Jama 2-1; Lynn,Gabe 2-1; Bird,Jaydan 1-2; Wort, Tom 2-0; Harris,Lamar 2-0; Wilson,Julian 2-0; Nelson,Corey 2-0; Walker,Casey 1-1; Franklin, Aaron 1-1; Hunnicutt,Mike 1-0; Shannon, Frank 1-0; Anderson, M. 1-0; Onuoha, Mike 1-0; Bester, Lacoltan 1-0; Ndulue,Chuka 1-0; Favors,Rashod 1-0; King,David 1-0; Washington,R.J. 0-1.

10.20.12 • Gaylord Family - Oklahoma Mem. Stadium (84,532) • Norman, Okla.

| KANSAS #10 OKLAHOMA | KANSAS | 7 |
|------------------------|--------------|----|
| | #10 OKLAHOMA | 52 |

NORMAN, Okla. (AP) -- Landry Jones threw for 291 yards and three touchdowns and No. 10 Oklahoma scored on a kickoff return and a punt return in the same game for the first time in school history while clobbering Kansas 52-7.

Justin Brown made up for a lost fumble on his previous punt return by running his next chance back 90 yards and diving at the pylon for the score. Roy Finch then opened the second half with a 100-yard runback to stretch the lead to 45-0. The Brown-Finch combo marked the first time the Sooners (5-1, 3-1 Big 12) have had two plays at least 90 yards long in the same game.

Brown and Finch helped that total with their unique double dip. Brown provided the Sooners' first punt-return score since Ryan Broyles did it in 2009, and it had been an even longer drought on kickoff returns -- since DeMarco Murray's score against Baylor in 2007.

Jones and the first-team offense scored on their first six possessions -- settling for Michael Hunnicutt's 37-yard field goal on their first drive and then scoring touchdowns on the next five.

| Score by Quarters | 1 | 2 | 3 | 4 | | Score | |
|-------------------|----|----|----|---|---|-------|--------------------|
| | | | | | | | |
| Kansas | 0 | 0 | 0 | 7 | - | 7 | Record: (1-6, 0-4) |
| Oklahoma | 10 | 28 | 14 | 0 | - | 52 | Record: (5-1, 3-1) |

Scoring Summary

1st 07:41 OU - Hunnicutt, Mike 37 yd field goal, 8-53 2:50

03:49 0U - Stills,Kenny 44 yd pass from Jones,Landry (Hunnicutt,Mike kick), 4-87 0:58 2nd 12:29 0U - Bell,Blake 1 yd run (Hunnicutt,Mike kick), 7-28 3:17

10:04 OU - Brown, Justin 90 yd punt return (Hunnicutt, Mike kick)

05:12 OU - Williams, Damie 4 yd run (Hunnicutt, Mike kick), 8-47 2:36

01:12 OU - Shepard, S. 9 yd pass from Jones, Landry (Hunnicutt, Mike kick), 7-76 1:13

3rd 14:47 0U - Finch,Roy 100 yd kickoff return (Hunnicutt,Mike kick) 09:53 0U - Millard,Trey 25 yd pass from Jones,Landry (Hunnicutt,Mike kick), 6-86 2:43

4th 03:11 KU - Sims, James 1 yd run (Prolago, Nick kick), 19-80 10:22

| | KU | 00 |
|----------------------------|----------|---------|
| FIRST DOWNS | 20 | 18 |
| RUSHES-YARDS (NET) | 58-185 | 18-93 |
| PASSING YDS (NET) | 124 | 313 |
| Passes Att-Comp-Int | 28-13-2 | 34-22-0 |
| TOTAL OFFENSE PLAYS-YARDS | 86-309 | 52-406 |
| Fumble Returns-Yards | 0-0 | 1-45 |
| Punt Returns-Yards | 1-12 | 5-108 |
| Kickoff Returns-Yards | 8-130 | 2-112 |
| Interception Returns-Yards | 0-0 | 2-15 |
| Punts (Number-Avg) | 7-46.3 | 4-46.8 |
| Fumbles-Lost | 1-1 | 1-1 |
| Penalties-Yards | 4-36 | 3-15 |
| Possession Time | 40:11 | 19:49 |
| Third-Down Conversions | 12 of 24 | 5 of 10 |
| Fourth-Down Conversions | 0 of 0 | 0 of 0 |
| Red-Zone Scores-Chances | 1-3 | 4-4 |
| Sacks By: Number-Yards | 1-16 | 3-21 |

RUSHING: Kansas-Sims, James 28-102; Pierson, Tony 14-67; Cummings, Micha 12-21; Cox, Taylor 3-11; Crist, Dayne 1-minus 16. Oklahoma-Clay, Brennan 4-47; Williams, Damie 8-44; Millard, Trey 2-10; Bell, Blake 3-8; Jones, Landry 1-minus 16.

PASSING: Kansas-Cummings, Micha 10-21-2-111; Crist, Dayne 3-6-0-13; Cox, Taylor 0-1-0-0. Oklahoma-Jones, Landry 20-29-0-300; Bell, Blake 2-5-0-13.

RECEIVING: Kansas-Bourbon, Brando 3-21; Pick, Kale 3-18; Sims, James 2-56; Parmalee, Tre' 2-7; Omigie, Chris 1-9; Mundine, Jimmay 1-9; Turzilli, Andre 1-4. Oklahoma-Stills,Kenny 6-90; Brown, Justin 4-72; Shepard, S. 3-46; Saunders, Jalen 3-34; Millard,Trey 2-36; Williams, Damie 2-22; Clay,Brennan 1-9; Metoyer, Trey 1-4.

INTERCEPTIONS: Kansas-None. Oklahoma-Harris, Javon 2-15.

FUMBLES: Kansas-Crist, Dayne 1-1. Oklahoma-Brown, Justin 1-1.

SACKS (UA-A): Kansas-Goodman, Ben 1-0. Oklahoma-Favors, Rashod 1-0; Ndulue, Chuka 1-0; Wort, Tom 1-0.

TACKLES (UA-A): Kansas-McDougald, Brad 7-1; Heeney, Ben 3-2; Smith, Lubbock 1-3; Tharp, Huldon 1-3; Love, Jake 0-4; Patmon, Tyler 3-0; Brown, Greg 2-1; Williams, Josh 0-2; Agostinho, Keba 1-0; Pick, Kale 1-0; Sizemore, Nick 1-0; Carnes, Justin 1-0; Goodman, Ben 1-0; Ragone, Mike 1-0; Bourbon, Brando 1-0; Bakare, Tunde 1-0; Williams, John 0-1; Willis, Darius 0-1; Miles, Schyler 0-1; McDonald, Antho 0-1. Oklahoma-Jefferson, Tony 7-4; Wort, Tom 2-5; Walker, Casey 3-3; Striker, Fric 3-3; Ndulue, Chuka 3-3; Franklin, Aaron 4-1; Harris, Lamar 3-2; Washington, R.J. 2-3; Bird, Jaydan 2-3; Favors, Rashod 3-1; Hurst, Demontre 3-1; Colvin, Aaron 3-1; Harris, Javon 2-2; Phillips, J. 2-2; Shannon, Frank 2-2; Nelson, Corey 0-4; Wilson, Julian 2-1; McFarland, Jama 1-2; King, David 0-3; Lindley, P.L. 1-1; Williams, Damon 1-1; Onuoha, Mike 0-2; Tapper, Charles 0-2; Lynn, Gabe 1-0; Everett, Kass 1-0; Paulsen, Jesse 0-1; Ibiloye, Joseph 0-1.



10.27.12 • Gaylord Family - Oklahoma Mem. Stadium (86,031) • Norman, Okla.



NORMAN, Okla. (AP) -- Everett Golson threw for 177 yards and plunged in for the decisive 1-yard touchdown in the fourth quarter, Manti Te'o registered a late interception and No. 5 Notre Dame beat No. 8 Oklahoma 30-13 to remain undefeated.

Landry Jones threw for 356 yards for the Sooners (5-2), who were still clinging to hope they could get back in the national title race before the loss. Saunders tied a single-game school record with 15 receptions, registering a career-high 181 yards.

Te'o and the second-ranked Irish defense frequently gave up underneath passes but prevented them from turning into big gains, making the Sooners snap the ball over and over while the Irish waited for a mistake that would snuff out the drive. Oklahoma's first two red zone possessions ended with field goals, and the Sooners turned to backup quarterback Blake Bell and their "Belldozer" short-yardage run package to finally punch one in and tie it at 13 with 9:10 remaining.

An Owen Field record crowd of 86,031, the most fans to ever witness a sporting event in Oklahoma state history, responded to the university's request to "stripe the stadium," with a candy-cane look of alternating red and white sections -- appropriately so with a cold snap running through Norman.

| Score by Quarters | 1 | 2 | 3 | 4 | | Score | |
|------------------------|---|--------|---|---------|---|----------|-------------------------------------|
| | | | | | | | |
| Notre Dame Oklahoma | ' | 3 3 | • | 20 7 | - | 30 13 | Record: (8-0) Record: (5-2, 3-1) |

Scoring Summary

- 1st 07:12 0U Hunnicutt, Mike 28 yd field goal, 9-71 3:04
- 06:24 ND WOOD, C. 62 yd run (BRINDZA kick), 2-67 0:41
- 2nd 05:58 ND BRINDZA 34 yd field goal, 13-64 5:46
- 00:43 OU Hunnicutt, Mike 30 yd field goal, 14-66 5:07 4th 13:57 ND - BRINDZA 44 yd field goal, 13-70 5:44
- 4th 13:57 ND BRINDZA 44 yd field goal, 13-70 5:44 09:10 OU - Bell,Blake 1 yd run (Hunnicutt,Mike kick), 7-52 2:45 05:05 ND - GOLSON 1 yd run (BRINDZA kick), 7-73 4:00 03:22 ND - BRINDZA 46 yd field goal, 5-16 1:05
 - 01:36 ND RIDDICK 15 yd run (BRINDZA kick), 3-20 0:55

| | ND | 00 |
|----------------------------|---------|---------|
| FIRST DOWNS | 18 | 22 |
| RUSHES-YARDS (NET) | 39-215 | 24-15 |
| PASSING YDS (NET) | 188 | 364 |
| Passes Att-Comp-Int | 27-14-0 | 52-36-1 |
| TOTAL OFFENSE PLAYS-YARDS | 66-403 | 76-379 |
| Fumble Returns-Yards | 0-0 | 0-0 |
| Punt Returns-Yards | 0-0 | 0-0 |
| Kickoff Returns-Yards | 4-77 | 4-89 |
| Interception Returns-Yards | 1-0 | 0-0 |
| Punts (Number-Avg) | 4-40.8 | 6-42.0 |
| Fumbles-Lost | 1-0 | 1-0 |
| Penalties-Yards | 1-5 | 5-39 |
| Possession Time | 32:28 | 27:32 |
| Third-Down Conversions | 7 of 15 | 4 of 14 |
| Fourth-Down Conversions | 0 of 0 | 1 of 2 |
| Red-Zone Scores-Chances | 3-4 | 3-4 |
| Sacks By: Number-Yards | 2-16 | 1-2 |

RUSHING: Notre Dame-RIDDICK 19-74; WOOD, C. 7-74; GOLSON 11-64; TOMA 1-5; TEAM 1-minus 2. Oklahoma-Williams, Damie 13-29; Millard, Trey 3-11; Bell, Blake 4-6; Clay, Brennan 1-4; Jones, Landry 2-minus 16; team 1-minus 19.

PASSING: Notre Dame-GOLSON 13-25-0-177; REES 1-1-0-11; GOODMAN 0-1-0-0. Oklahoma-Jones,Landry 35-51-1-356; Bell,Blake 1-1-0-8.

RECEIVING: Notre Dame-JONES, TJ 5-55; EIFERT 3-22; DANIELS 2-36; TOMA 2-13; BROWN, C. 1-50; RID-DICK 1-12. Oklahoma-Saunders, Jalen 15-181; Stills,Kenny 7-86; Williams, Damie 5-38; Brown, Justin 4-48; Millard,Trey 2-8; Clay,Brennan 2-minus 12; Shepard, S. 1-15.

INTERCEPTIONS: Notre Dame-TE'0 1-0. Oklahoma-None.

FUMBLES: Notre Dame-TOMA 1-0. Oklahoma-Williams, Damie 1-0.

SACKS (UA-A): Notre Dame-SHEMBO 1-0; TE'O 1-0. Oklahoma-Hurst, Demontre 1-0.

TACKLES (UA-A): Notre Dame-TE'0 6-5; RUSSELL 6-3; JACKSON 7-1; FOX 3-2; SPOND 2-3; CALABRESE 2-3; FARLEY 1-4; NIX 1-3; SHEMBO 2-1; LEWIS-MOORE 2-1; WILLIAMS, Ish. 1-2; MOTTA 2-0; MOORE 0-2; SPRINGMANN 0-2; MCDANIEL 1-0; OKWARA 1-0; TUITT 1-0; BARATTI 1-0; SCHWENKE 0-1; SCHMIDT, J. 0-1. Oklahoma-Jefferson, Tony 9-2; Colvin, Aaron 6-4; Nelson, Corey 3-6; Hurst, Demontre 6-1; Wort, Tom 3-3; Walker, Casey 0-4; Lynn, Gabe 2-1; King, David 1-2; Washington, R.J. 1-2; Harris, Javon 2-0; Ndulue, Chuka 1-1; Harris, Lamar 1-0; Bird, Jaydan 1-0; Paulsen, Jesse 1-0; McGee, Stacy 0-1; Bester, L. 0-1.



BIG 12 TELECONFERENCE

This call is available to media only each Monday. To receive the media dial-in number, please email Joni Lehmann at joni@big12sports.com. Here is the order of participants ...

9:50 a.m. – Mack Brown, Texas 10:00 a.m. – Charlie Weis, Kansas **10:10 a.m. – Bob Stoops, Oklahoma** 10:20 a.m. – Mike Gundy, Oklahoma State 10:30 a.m. – Bill Snyder, Kansas State 10:40 a.m. – Dana Holgorsen, West Virginia 10:50 a.m. – Tommy Tuberville, Texas Tech 11:00 a.m. – Art Briles, Baylor 11:10 a.m. – Paul Rhoads, Iowa State 11:20 a.m. – Gary Patterson, TCU

The call will be available live and archived on www. Big12Sports.com. A replay will also be provided for 48 hours, beginning at 4 p.m. CT on Mondays at 866-243-0021.



BIG 12 MEDIA PRESEASON POLL

| 1. Oklahoma (32) | . 396 |
|----------------------|-------|
| 2. West Virginia (7) | 339 |
| 3. Texas | 291 |
| 4. Oklahoma State | 267 |
| 5. TCU (1) | 260 |
| 6. Kansas State (1) | 257 |
| 7. Baylor | 162 |
| 8. Iowa State | 121 |
| 9. Texas Tech | 116 |
| 10. Kansas | 46 |
| | |

BIG 12 NEWS AND NOTES

- The Big 12's quick-strike offenses have 127 touchdown drives that took five-or-less plays and lead the nation in TDs per game (4.8).
- The Conference has 68 scoring drives that took less than a minute through Oct. 27 games.
- The Big 12 has 36 scoring plays of 50-plus yards and 15 of 80-plus yards.
- The Big 12 leads FBS conferences in total yards (463.4) and points (36.9) per game.
- Big 12 teams have scored non-offensive points
 on 27 occasions this season. (4 Kick Return, 1 PAT
 Return, 3 Punt Return, 11 Interception Return, 6
 Fumble Return, 2 Safeties)
- The Big 12 has four of the top six passing offenses and five of the top 20 in total offense.
- Seven of the top 13 scoring offenses reside in the Big 12.

COVERING THE SOONERS

CREDENTIALS

Requests for credentials are accepted online. To receive the link to the web site, e-mail Karl Anderson at karl.anderson@ou.edu. Requests must be submitted by a sports director/editor at least eight days prior to the contest. Media must show government issued photo identification upon entering the stadium. If the name on the credential and the photo ID do not match, the credential is void.

FOR MEDIA ONLY

The University of Oklahoma Communicatoins office has opened a media-only website to assist in covering Sooner sports. The site is valuable for reporters, but also to desk personnel needing stock photographs or similar support. For information on accessing the site, contact Karl Anderson.

PRACTICE

All practice sessions are closed to media and public unless otherwise posted.

On days when post-practice interviews are conducted, media should gather outside the practice site 10-15 minutes before the workout is complete. Members of the athletics communications staff will escort media into the practice facility at the appropriate time.

ON THE INTERNET - SOONERSPORTS.COM

- Live audio of Bob Stoops' Monday media conference (Live air at 12:05 p.m.).
- Live/archived audio of Sooner Sports Talk with Bob Stoops (Tuesday nights starting at 7 p.m. CT).
- Live/archived audio of Coaches' Corner radio show (Thursday nights, starting at 7 p.m. CT).
 - Live in-game stats, blog and audio from the Sooner Radio Network.
 - Live/archived video of Bob Stoops' postgame press conference.
 - Archived full-game video and Bob Stoops' review TV show (Taped on Sunday each week).
 - Roster, schedules, media guides, game notes, depth chart and more at Sooner Gameday Central.

DAILY MEDIA AVAILABILITY (SUBJECT TO CHANGE)

Monday - Bob Stoops participates on the Big 12's weekly teleconference at 10:10 a.m. A weekly media luncheon will begin at 11:30 a.m. at the east-side stadium club on the third floor. Select players will be available at media tables at approximately 11:15 a.m. Coach Stoops' comments at the podium will begin at 12:05 p.m. QB Landry Jones will follow Coach Stoops at the podium. Defensive coaches and players are available following practice at approximately 5:40 p.m. Please wait at the SW corner of the stadium to be escorted to the Adrian Peterson Team Meeting Room for interviews.**

Tuesday - Offensive players and coaches will be available for post-practice interviews at approximately 5:40 p.m. Please wait at the SW corner of the stadium to be escorted to the Adrian Peterson Team Meeting Room for interviews.**

Wednesday - Head coach Bob Stoops will be available for a five-minute, off-camera media briefing immediately following practice at approximately 5:40 p.m. Media wishing to utilize this opportunity should advise Pete Moris on Wednesdays if they have a need to participate.

Thursday, Friday - No availability

Saturday - Postgame availability only. Members of the OU Athletics Communications staff will escort media representatives to the appropriate postgame interview areas with five minutes remaining in the game. The Oklahoma locker room, home or away, is closed to the media at all times. Coach Stoops and several Sooner players will be brought to a designated interview area; for home games that area is the Adrian Peterson Team Meeting Room.

*Coaches and players available at the luncheon will be unavailable the remainder of the week.

**Some players may have evening classes and will not available. Coach Stoops' radio show is Tuesday evenings and he may not be available after practice that evening.

The communications office extends a special thank you to **Mike Brooks**. The Blanchard, Okla., resident possesses what is likely the most comprehensive statistical database on OU football. His assistance and tireless research on game day and numerous other research projects is greatly appreciated.

2012 Oklahoma Football Oklahoma Combined Team Statistics (as of Oct 27, 2012) All games

| Date Sept 1, 2012 Sep 08, 2012 * Sep 22, 2012 * Oct 06, 2012 | Opponent at UTEP FLORIDA A&M #15 KANSAS STATE at #24 Texas Tech | Score W 24-7 W 69-13 L 19-24 W 41-20 | Att. 40137 84852 85276 60800 | Record: All games Conference Non-Conference | Overall 5-2 3-1 2-1 | Home 2-2 1-1 1-1 | Away 2-0 1-0 1-0 | Neutral 1-0 1-0 0-0 |
|---|---|---|---|--|---------------------------------|---|--|--|
| * Oct 13, 2012 * Oct 20, 2012 Oct 27, 2012 | vs #15 Texas KANSAS #5 NOTRE DAME | W 63-21 W 52-7 L 13-30 | 92500 84532 86031 | Team Statistics FIRST DOWNS Rushing Passing | | | OU 168 60 104 | OPP 112 48 57 |
| Rushing Williams, Damie Whaley,Dom Clay,Brennan Millard,Trey Bell,Blake | gp att gain loss 7 87 604 23 5 38 241 0 7 30 220 5 7 17 121 1 7 36 104 20 | $\begin{array}{ccccc} 241 & 6.3 & 1 \\ 215 & 7.2 & 3 \\ 120 & 7.1 & 0 \\ 84 & 2.3 & 9 \end{array}$ | lg avg/g 95 83.0 18 48.2 41 30.7 20 17.1 19 12.0 | Penalty RUSHING YARDAG Rushing Attempts Average Per Rush Average Per Game TDs Rushing | | | 4 1213 227 5.3 173.3 21 | 7 1044 260 4.0 149.1 8 |
| Finch,Roy Stills,Kenny team Jones,Landry Total Opponents | $\begin{array}{rrrrrrrrrrrrrrrrrrrrrrrrrrrrrrrrrrrr$ | 22 11.0 0 -19 -19.0 0 -92 -9.2 0 | 17 8.7 13 3.1 0 -6.3 0 -13.1 95 173.3 71 149.1 | PASSING YARDAG Comp-Att-Int Average Per Pass Average Per Catch Average Per Game TDs Passing | | 177 | 2104 -277-4 7.6 11.9 300.6 12 | 1169 108-208-8 5.6 10.8 167.0 3 |
| Passing Jones,Landry Bell,Blake Total Opponents | gp effic comp-att 7 139.91 169-264 7 122.92 8-13-0 7 139.11 177-277 7 96.20 108-208 | -4 64.0 2009) 61.5 95 -4 63.9 2104 | td lg avg/g 12 73 287.0 0 28 13.6 12 73 300.6 3 75 167.0 | TOTAL OFFÊNSE Average Per Play Average Per Game KICK RETURNS: #- PUNT RETURNS: #- INT RETURNS: #-Ya FUMBLES-LOST | Yards -Yards | | 3317 6.6 473.9 17-494 17-304 8-95 12-5 | 2213 4.7 316.1 34-643 7-74 4-27 6-2 |
| Receiving Stills,Kenny Brown, Justin Saunders, Jalen Shepard, S. | gp no. yds av 7 45 557 12 7 28 347 12 3 20 269 13 7 20 267 13 7 20 267 13 | 4 68 79. 4 2 46 49. 4 0 35 89. 4 2 31 38. | 6 6 7 1 | PENALTIES-Yards PUNTS-AVG TIME OF POSSESS 3RD-DOWN Conver 4TH-DOWN Convers | sions | | 40-316 1-41.3 28:30 44/92 3/4 | 29-213 46-42.6 31:30 45/113 1/5 |
| Williams, Damie Millard, Trey Metoyer, Trey Clay, Brennan Whaley, Dom Green, Brannon Bester, L. | $\begin{array}{cccccccccccccccccccccccccccccccccccc$ | 9 2 73 29. 3 1 27 18. 3 0 14 4. 5 0 13 2. 0 1 18 6. 7 0 13 4. | 9 0 6 8 4 1 | Interceptions Harris,Javon Colvin,Aaron McFarland,Jama Jefferson,Tony | no. 4 2 1 1 | yds avg 62 15.5 6 3.0 13 13.0 14 14.0 | td lg 1 46 0 6 0 13 0 14 | |
| Neal, Durron Musil,Marshall Finch,Roy Total Opponents | 5 2 38 19 2 1 12 12 7 1 5 5 7 177 2104 11. 7 108 1169 10 | 0 0 12 6. 0 0 5 0. 9 12 73 300. | 0 7 6 | Punting Way,Tress team Punt Returns | no. 12 30 12 1 no. | yds avg l <u>o</u> 280 42.7 71 0 0.0 0 yds avg | Í29 | i20 50+ blk 14 6 1 0 0 0 |
| Field Goals Hunnicutt,Mike | | 20-29 30-39 40-49 2-2 7-7 1-2 PAT | | Brown, Justin Saunders, Jalen Total Opponents | 16 1 17 7 | 304 19.0 0 0.0 304 17.9 74 10.6 | 1 90 0 0 1 90 1 26 | |
| Scoring Hunnicutt,Mike Bell,Blake Williams, Damie Stills,Kenny Clay,Brennan Brown, Justin | td fg kick - 10-11 33-35 9 7 4 3 3 | | dxp saf pts 63 54 42 24 - 18 - 18 | Kick Returns Clay,Brennan Finch,Roy Millard,Trey Total Opponents | no. 10 6 1 17 34 | yds avg 267 26.7 214 35.7 13 13.0 494 29.1 643 18.9 | td lg 0 44 1 100 0 13 1 100 0 34 | |
| Millard, Trey Finch, Roy Shepard, S. Metoyer, Trey Whaley, Dom Green, Brannon | $\begin{array}{c ccccccccccccccccccccccccccccccccccc$ | | 12 - 12 - 12 - 12 - 6 - 6 - 6 - 6 - 6 - 6 - 6 | Brown, Justin Stills,Kenny Total | | | kr ir 0 0 0 0 494 95 643 27 | total avg/g 753 107.6 651 93.0 579 82.7 4210 601.4 2957 422.4 |
| Harris,Javon team Jones,Landry Total Opponents Score by Quarter | 36 10-11 33-35 14 8-13 12-13 'S 1st 2nd 3rc | 0-1 0-1 | - 1 2 0 - 1 281 1 - 122 | Total Offense Jones,Landry Williams, Damie Whaley,Dom Total Opponents | g r 7 5 7 7 7 | blaysrush274-92875813824150412134681044 | 2009 1 0 2104 3 | otal avg/g 917 273.9 581 83.0 241 48.2 317 473.9 213 316.1 |
| Oklahoma Opponents | 57 95 72 23 29 9 | 57 0 2 | 281 122 | | | | | |
| ## Defensive Le 1 Jefferson, To 30 Harris, Javon 14 Colvin Aaron | ny 7 3 7 2 | Tackles a <u>a tot</u> 6 23 59 1 15 36 2 12 34 | tfl/yds 2.0-3 1.0-4 0.5-1 | Sacks Pass defe no-yds int-yds b . 1-14 . . 4-62 . . 2-6 . | ense rup qbh 1 . 2 . | Fumble rcv-yds | ff | blkd kick saf |

| | | | | Та | ackles | | Sacks | Pass | defense | | Fumbles | | blkd | |
|----|-------------------|----|-----|-----|--------|---------|--------|---------|---------|-----|---------|----|------|----------|
| ## | Defensive Leaders | gp | ua | а | tot | tfl/yds | no-yds | int-yds | brup | qbh | rcv-yds | ff | kick | saf |
| 1 | Jefferson, Tony | 7 | 36 | 23 | 59 | 2.0-3 | | 1-14 | 1 | | | | | <u> </u> |
| 30 | Harris, Javon | 7 | 21 | 15 | 36 | 1.0-4 | | 4-62 | 2 | | | | | |
| 14 | Colvin, Aaron | 7 | 22 | 12 | 34 | 0.5-1 | | 2-6 | 6 | | | | | |
| | Total | 7 | 272 | 212 | 484 | 33-119 | 14-73 | 8-95 | 17 | 24 | 2-45 | 4 | | 1 |
| | Onnonanto | 7 | 257 | 242 | F00 | 27 1/5 | 10 100 | 4 07 | 20 | 11 | Г 1 | 0 | 2 | |

2012 Oklahoma Football Oklahoma Overall Team Statistics (as of Oct 27, 2012) All games

| Team Statistics | | | | | OU | OPP |
|-----------------------|----|-----|-----|-------|--------------|--------------|
| SCORING | | | | | 281 | 122 |
| Points Per Game | | | | | 40.1 | 17.4 |
| FIRST DOWNS | | | | | 168 | 112 |
| Rushing | | | | | 60 | 48 |
| Passing | | | | | 104 | 57 |
| Penalty | | | | | 4 | 7 |
| RUSHING YARDAGE | | | | | 1213 | 1044 |
| Yards gained rushing | | | | | 1373 | 1165 |
| Yards lost rushing | | | | | 160 | 121 |
| Rushing Attempts | | | | | 227 | 260 |
| Average Per Rush | | | | | 5.3 | 4.0 |
| Average Per Game | | | | | 173.3 | 149.1 |
| TDs Rushing | | | | | 21 | 8 |
| PASSING YARDAGE | | | | | 2104 | 1169 |
| Comp-Att-Int | | | | 1// | -277-4 | 108-208-8 |
| Average Per Pass | | | | | 7.6 | 5.6 |
| Average Per Catch | | | | | 11.9 | 10.8 |
| Average Per Game | | | | | 300.6 | 167.0 |
| TDs Passing | | | | | 12 | 3 |
| TOTAL OFFENSE | | | | | 3317 | 2213 |
| Total Plays | | | | | 504 | 468 |
| Average Per Play | | | | | 6.6 | 4.7 |
| Average Per Game | | | | | 473.9 | 316.1 |
| KICK RETURNS: #-Yards | | | | | 17-494 | 34-643 |
| PUNT RETURNS: #-Yards | | | | | 17-304 | 7-74 |
| INT RETURNS: #-Yards | | | | | 8-95 | 4-27 |
| KICK RETURN AVERAGE | | | | | 29.1 17.9 | 18.9 10.6 |
| INT RETURN AVERAGE | | | | | 11.9 | 6.8 |
| FUMBLES-LOST | | | | | 12-5 | 6-2 |
| PENALTIES-Yards | | | | | 40-316 | 29-213 |
| Average Per Game | | | | - | 45.1 | 30.4 |
| PUNTS-Yards | | | | 31 | 1-1280 | 46-1960 |
| Average Per Punt | | | | 5 | 41.3 | 42.6 |
| Net punt average | | | | | 37.6 | 35.6 |
| TIME OF POSSESSION/Ga | me | | | | 28:30 | 31:30 |
| 3RD-DOWN Conversions | | | | | 44/92 | 45/113 |
| 3rd-Down Pct | | | | | 48% | 40% |
| 4TH-DOWN Conversions | | | | | 3/4 | 1/5 |
| 4th-Down Pct | | | | | 75% | 20% |
| SACKS BY-Yards | | | | | 14-73 | 12-105 |
| MISC YARDS | | | | | 0 | 24 |
| TOUCHDOWNS SCORED | | | | | 36 | 14 |
| FIELD GOALS-ATTEMPTS | | | | | 10-11 | 8-13 |
| ON-SIDE KICKS | | | | | 0-0 | 0-0 |
| RED-ZONE SCORES | | | (3 | 35-37 | ') 95% | (11-15) 73% |
| RED-ZONE TOUCHDOWNS | 5 | | | | ') 70% | (8-15) 53% |
| PAT-ATTEMPTS | | | (3 | | 5) 94% | (12-13) 92% |
| ATTENDANCE | | | | | 40691 | 100937 |
| Games/Avg Per Game | | | | 4/ | ′85173 | 2/50468 |
| Neutral Site Games | | | | | | 1/92500 |
| Score by Quarters 1st | | 3rd | 4th | - | Total | |
| Oklahoma 57 | | 72 | 57 | 0 | 281 | |
| Opponents 23 | 29 | 9 | 61 | 0 | 122 | |

2012 Oklahoma Football Oklahoma Overall Individual Statistics (as of Oct 27, 2012) All games

| Rushing | gp | att | gain | loss | net | avg | td | lg | avg | |
|---|--------|--------|---------|-------------|--------|---------|-----|-----------------|------|-------|
| Williams, Damie | 7 | 87 | 604 | 23 | 581 | 6.7 | 7 | 95 | 83. | 0 |
| Whaley,Dom | 5 | 38 | 241 | 0 | 241 | 6.3 | 1 | 18 | 48. | 2 |
| Clay,Brennan | 7 | 30 | 220 | 5 | 215 | 7.2 | 3 | 41 | 30. | |
| Millard, Trey | 7 | 17 | 121 | 1 | 120 | 7.1 | 0 | 20 | 17. | .1 |
| Bell,Blake | 7 | 36 | 104 | 20 | 84 | 2.3 | 9 | 19 | 12. | 0 |
| Finch,Roy | 7 | 6 | 61 | 0 | 61 | 10.2 | 1 | 17 | 8. | 7 |
| Stills,Kenny | 7 | 2 | 22 | 0 | 22 | 11.0 | 0 | 13 | 3. | .1 |
| team | 3 | 1 | 0 | 19 | -19 | -19.0 | 0 | 0 | -6. | 3 |
| Jones,Landry | 7 | 10 | 0 | 92 | -92 | -9.2 | 0 | 0 | -13. | 1 |
| Total | 7 | 227 | 1373 | 160 | 1213 | 5.3 | 21 | 95 | 173. | 3 |
| Opponents | 7 | 260 | 1165 | 121 | 1044 | 4.0 | 8 | 71 | 149. | 1 |
| | | | | | | | | | | |
| Passing | gp | effi | ic com | p-att-ir | nt p | oct | yds | td | lg | avg/g |
| Jones,Landry | 7 | 139.9 | | 9-264-4 | | .0 20 | 009 | 12 | 73 | 287.0 |
| Bell,Blake | 7 | 122.9 | 2 8 | -13-0 | 61 | .5 | 95 | 0 | 28 | 13.6 |
| Total | 7 | 139.1 | 1 177 | 7-277-4 | 1 63 | .9 2 | 104 | 12 | 73 | 300.6 |
| Opponents | 7 | 96.2 | 0 108 | 3-208-8 | 3 51 | .9 1 | 169 | 3 | 75 | 167.0 |
| | | | | | | | | | | |
| Receiving | gp | no. | yds | avg | td | lg | avg | /g | | |
| Stills,Kenny | 7 | 45 | 557 | 12.4 | 4 | 68 | 79 | .6 | | |
| Brown, Justin | 7 | 28 | 347 | 12.4 | 2 | 46 | 49 | .6 | | |
| Saunders, Jalen | 3 | 20 | 269 | 13.4 | 0 | 35 | 89 | .7 | | |
| Shepard, S. | 7 | 20 | 267 | 13.4 | 2 | 31 | 38 | .1 | | |
| Williams, Damie | 7 | 16 | 172 | 10.8 | 0 | 38 | 24 | .6 | | |
| Millard, Trey | 7 | 15 | 209 | 13.9 | 2 | 73 | 29 | .9 | | |
| Metoyer, Trey | 6 | 13 | 108 | 8.3 | 1 | 27 | 18 | .0 | | |
| Clay, Brennan | 7 | 6 | 32 | 5.3 | 0 | 14 | 4 | .6 | | |
| Whaley, Dom | 5 | 4 | 14 | 3.5 | 0 | 13 | 2 | .8 | | |
| Green, Brannon | 7 | 3 | 45 | 15.0 | 1 | 18 | 6 | .4 | | |
| Bester, L. | 7 | 3 | 29 | 9.7 | 0 | 13 | 4 | .1 | | |
| Neal, Durron | _ | 2 | 38 | 19.0 | 0 | 25 | 7 | .6 | | |
| | 5 | | 50 | 17.0 | | | | | | |
| Musil, Marshall | 5 2 | 2 | 12 | 12.0 | | 12 | 6 | .0 | | |
| Musil,Marshall Finch,Roy | | | | | 0 | | | .0 .7 | | |
| Musil,Marshall <u>Finch,Roy</u> Total | 2 | 1 | 12 | 12.0 | 0 0 | 12 | | .7 | | |
| Finch,Roy | 2 7 | 1 1 | 12 5 | 12.0 5.0 | 0 0 | 12 5 | 0 | <u>.7</u> .6 | | |

| Punt Returns | no. | yds | avg | td | lg |
|-----------------|-----|-----|------|----|-----|
| Brown, Justin | 16 | 304 | 19.0 | 1 | 90 |
| Saunders, Jalen | 1 | 0 | 0.0 | 0 | 0 |
| Total | 17 | 304 | 17.9 | 1 | 90 |
| Opponents | 7 | 74 | 10.6 | 1 | 26 |
| | | | | | |
| Interceptions | no. | yds | avg | td | lg |
| Harris, Javon | 4 | 62 | 15.5 | 1 | 46 |
| Colvin,Aaron | 2 | 6 | 3.0 | 0 | 6 |
| McFarland, Jama | 1 | 13 | 13.0 | 0 | 13 |
| Jefferson, Tony | 1 | 14 | 14.0 | 0 | 14 |
| Total | 8 | 95 | 11.9 | 1 | 46 |
| Opponents | 4 | 27 | 6.8 | 1 | 28 |
| | | | | | |
| Kick Returns | no. | yds | avg | td | lg |
| Clay,Brennan | 10 | 267 | 26.7 | 0 | 44 |
| Finch,Roy | 6 | 214 | 35.7 | 1 | 100 |
| Millard, Trey | 1 | 13 | 13.0 | 0 | 13 |
| Total | 17 | 494 | 29.1 | 1 | 100 |
| Opponents | 34 | 643 | 18.9 | 0 | 34 |
| | | | | | |
| Fumble Returns | no. | yds | avg | td | lg |
| Walker,Casey | 1 | 45 | 45.0 | 0 | 45 |
| Total | 1 | 45 | 45.0 | 0 | 45 |
| Opponents | 1 | 1 | 1.0 | 1 | 1 |
| | | | | | |

2012 Oklahoma Football Oklahoma Overall Individual Statistics (as of Oct 27, 2012) All games

| | | | | PAT | | | | | |
|-----------------|----|-------|-------|------|-----|------|-----|-----|-----|
| Scoring | td | fg | kick | rush | rcv | pass | dxp | saf | pts |
| Hunnicutt,Mike | - | 10-11 | 33-35 | - | - | - | - | - | 63 |
| Bell,Blake | 9 | - | - | - | - | - | - | - | 54 |
| Williams, Damie | 7 | - | - | - | - | - | - | - | 42 |
| Stills,Kenny | 4 | - | - | - | - | - | - | - | 24 |
| Clay,Brennan | 3 | - | - | - | - | - | - | - | 18 |
| Brown, Justin | 3 | - | - | - | - | - | - | - | 18 |
| Finch,Roy | 2 | - | - | - | - | - | - | - | 12 |
| Millard, Trey | 2 | - | - | - | - | - | - | - | 12 |
| Shepard, S. | 2 | - | - | - | - | - | - | - | 12 |
| Whaley,Dom | 1 | - | - | - | - | - | - | - | 6 |
| Green, Brannon | 1 | - | - | - | - | - | - | - | 6 |
| Harris, Javon | 1 | - | - | - | - | - | - | - | 6 |
| Metoyer, Trey | 1 | - | - | - | - | - | - | - | 6 |
| team | - | - | - | - | - | - | - | 1 | 2 |
| Jones,Landry | - | - | - | - | - | 0-1 | - | - | 0 |
| Total | 36 | 10-11 | 33-35 | - | - | 0-1 | - | 1 | 281 |
| Opponents | 14 | 8-13 | 12-13 | - | - | - | 1 | - | 122 |

| Total Offense | q | plays | rush | pass | total | avg/g |
|-----------------|---|-------|------|------|-------|-------|
| Jones, Landry | 7 | 274 | -92 | 2009 | 1917 | 273.9 |
| Williams, Damie | 7 | 87 | 581 | 0 | 581 | 83.0 |
| Whaley,Dom | 5 | 38 | 241 | 0 | 241 | 48.2 |
| Clay, Brennan | 7 | 30 | 215 | 0 | 215 | 30.7 |
| Bell, Blake | 7 | 49 | 84 | 95 | 179 | 25.6 |
| Millard, Trey | 7 | 17 | 120 | 0 | 120 | 17.1 |
| Finch,Roy | 7 | 6 | 61 | 0 | 61 | 8.7 |
| Stills,Kenny | 7 | 2 | 22 | 0 | 22 | 3.1 |
| team | 3 | 1 | -19 | 0 | -19 | -6.3 |
| Total | 7 | 504 | 1213 | 2104 | 3317 | 473.9 |
| Opponents | 7 | 468 | 1044 | 1169 | 2213 | 316.1 |
| | | | | | | |

| Field Goals | fg pct. 01-19 20 | -29 30-39 40-49 50-99 lg blk | Punting | no. yds avg lg tb fc i20 50+ blk |
|----------------|------------------|------------------------------|-----------------|----------------------------------|
| Hunnicutt,Mike | 10-11 90.9 0-0 2 | -2 7-7 1-2 0-0 42 1 | Way, Tress | 30 1280 42.7 71 2 9 14 6 1 |
| | | | team | 1 0 0.0 0 0 0 0 0 0 |
| FG Sequence | Oklahoma | Opponents | Total | 31 1280 41.3 71 2 9 14 6 1 |
| UTEP | 44,(38) | 45,31,41 | Opponents | 46 1960 42.6 67 1 17 12 10 0 |
| FLORIDA A&M | - | (41),(46) | | |
| Kansas State | (28),(34) | (23) | Kickoffs | no. yds avg tb ob retn net ydln |
| Texas Tech | (33),(42) | (35),(43) | O'Hara, Patrick | 28 1785 63.8 13 0 |
| Texas | (36),(32) | - | Hunnicutt,Mike | 22 1362 61.9 6 0 |
| Kansas | (37) | 30 | Hodgson, Nick | 2 128 64.0 0 0 |
| Notre Dame | (28),(30) | (34),35,(44),(46) | Way, Tress | 1 56 56.0 0 0 |
| | | | Total | 53 3331 62 8 19 0 18 9 / 3 5 21 |

Numbers in (parentheses) indicate field goal was made.

| Way, Tress | 30 | 1280 | 42.7 | 71 | 2 | 9 | 14 | 6 | 1 |
|-----------------|-----|------|------|----|----|------|------|------|------|
| team | 1 | 0 | 0.0 | 0 | 0 | 0 | 0 | 0 | 0 |
| Total | 31 | 1280 | 41.3 | 71 | 2 | 9 | 14 | 6 | 1 |
| Opponents | 46 | 1960 | 42.6 | 67 | 1 | 17 | 12 | 10 | 0 |
| | | | | | | | | | |
| Kickoffs | no. | yds | avg | tb | ob | retr | ו n | et y | ydln |
| O'Hara, Patrick | 28 | 1785 | 63.8 | 13 | 0 | | | | |
| Hunnicutt,Mike | 22 | 1362 | 61.9 | 6 | 0 | | | | |
| Hodgson, Nick | 2 | 128 | 64.0 | 0 | 0 | | | | |
| Way, Tress | 1 | 56 | 56.0 | 0 | 0 | | | | |
| Total | 53 | 3331 | 62.8 | 19 | 0 | 18.9 | 9 43 | .5 | 21 |
| Opponents | 29 | 1797 | 62.0 | 12 | 0 | 29.1 | I 36 | .7 | 28 |

2012 Oklahoma Football Oklahoma Overall Individual Statistics (as of Oct 27, 2012) All games

| All Purpose | g | rush | rcv | pr | kr | ir | total | avg/g |
|-----------------|---|------|------|-----|-----|----|-------|-------|
| Williams, Damie | 7 | 581 | 172 | 0 | 0 | 0 | 753 | 107.6 |
| Brown, Justin | 7 | 0 | 347 | 304 | 0 | 0 | 651 | 93.0 |
| Stills,Kenny | 7 | 22 | 557 | 0 | 0 | 0 | 579 | 82.7 |
| Clay,Brennan | 7 | 215 | 32 | 0 | 267 | 0 | 514 | 73.4 |
| Millard, Trey | 7 | 120 | 209 | 0 | 13 | 0 | 342 | 48.9 |
| Finch,Roy | 7 | 61 | 5 | 0 | 214 | 0 | 280 | 40.0 |
| Saunders, Jalen | 3 | 0 | 269 | 0 | 0 | 0 | 269 | 89.7 |
| Shepard, S. | 7 | 0 | 267 | 0 | 0 | 0 | 267 | 38.1 |
| Whaley,Dom | 5 | 241 | 14 | 0 | 0 | 0 | 255 | 51.0 |
| Metoyer, Trey | 6 | 0 | 108 | 0 | 0 | 0 | 108 | 18.0 |
| Bell,Blake | 7 | 84 | 0 | 0 | 0 | 0 | 84 | 12.0 |
| Harris, Javon | 7 | 0 | 0 | 0 | 0 | 62 | 62 | 8.9 |
| Green, Brannon | 7 | 0 | 45 | 0 | 0 | 0 | 45 | 6.4 |
| Neal, Durron | 5 | 0 | 38 | 0 | 0 | 0 | 38 | 7.6 |
| Bester, L. | 7 | 0 | 29 | 0 | 0 | 0 | 29 | 4.1 |
| Jefferson,Tony | 7 | 0 | 0 | 0 | 0 | 14 | 14 | 2.0 |
| McFarland, Jama | 7 | 0 | 0 | 0 | 0 | 13 | 13 | 1.9 |
| Musil,Marshall | 2 | 0 | 12 | 0 | 0 | 0 | 12 | 6.0 |
| Colvin,Aaron | 7 | 0 | 0 | 0 | 0 | 6 | 6 | 0.9 |
| team | 3 | -19 | 0 | 0 | 0 | 0 | -19 | -6.3 |
| Jones,Landry | 7 | -92 | 0 | 0 | 0 | 0 | -92 | -13.1 |
| Total | 7 | 1213 | 2104 | 304 | 494 | 95 | 4210 | 601.4 |
| Opponents | 7 | 1044 | 1169 | 74 | 643 | 27 | 2957 | 422.4 |

2012 Oklahoma Football Oklahoma Overall Defensive Statistics (as of Oct 27, 2012) All games

| | | | Ta | ickles | | Sacks | Pass of | defens | e | Fumbles | | blkd | |
|---------------------|----|-----|-----|--------|---------|--------|---------|--------|-----|---------|----|------|-----|
| # Defensive Leaders | gp | ua | а | tot | tfl/yds | no-yds | int-yds | brup | qbh | rcv-yds | ff | kick | saf |
| 1 Jefferson, Tony | 7 | 36 | 23 | 59 | 2.0-3 | | 1-14 | 1 | | | | | |
| 30 Harris, Javon | 7 | 21 | 15 | 36 | 1.0-4 | | 4-62 | 2 | | | | | |
| 14 Colvin, Aaron | 7 | 22 | 12 | 34 | 0.5-1 | | 2-6 | 6 | | | | | |
| 21 Wort,Tom | 7 | 13 | 19 | 32 | 3.5-19 | 1.0-11 | | 1 | 2 | | 2 | | |
| 7 Nelson,Corey | 7 | 16 | 16 | 32 | 3.5-13 | 1.0-8 | | 2 | 2 | | | | |
| 6 Hurst, Demontre | 7 | 21 | 8 | 29 | 1.0-2 | 1.0-2 | | 4 | | 1-0 | | | |
| 98 Ndulue,Chuka | 7 | 13 | 13 | 26 | 3.5-6 | 2.5-5 | | | 3 | | 1 | | |
| 11 Washington, R.J. | 7 | 11 | 14 | 25 | 1.5-6 | | | 1 | 3 | | | | |
| 25 Franklin,Aaron | 7 | 14 | 5 | 19 | 1.0-8 | 1.0-8 | | | 1 | | | | |
| 97 McFarland, Jama | 7 | 7 | 10 | 17 | 4.0-13 | 2.0-9 | 1-13 | | 1 | | | | |
| 9 Lynn,Gabe | 7 | 12 | 5 | 17 | 1.5-2 | | | | 1 | | | | |
| 90 King, David | 7 | 6 | 10 | 16 | 1.5-6 | 2.0-5 | | | 4 | | | | |
| 2 Wilson, Julian | 7 | 10 | 6 | 16 | 1.0-2 | | | | 1 | | | | |
| 44 Bird, Jaydan | 7 | 6 | 9 | 15 | 0.5-1 | | | | | | | | |
| 53 Walker, Casey | 5 | 5 | 10 | 15 | 1.5-5 | | | | 2 | 1-45 | | | |
| 20 Shannon, Frank | 6 | 9 | 5 | 14 | 1.0-10 | 1.0-10 | | | | | | | |
| 1H Harris,Lamar | 7 | 9 | 3 | 12 | | | | | | | | | |
| 1F Favors, Rashod | 6 | 4 | 6 | 10 | 1.5-11 | 1.5-11 | | | 1 | | | | |
| 42 Paulsen, Jesse | 7 | 7 | 2 | 9 | | | | | | | | | |
| 80 Phillips, J. | 6 | 5 | 2 | 7 | | | | | | | | | |
| 41 Striker, Eric | 7 | 3 | 3 | 6 | | | | | | | | | |
| 77 Anderson, M. | 4 | 5 | | 5 | 2.0-5 | 1.0-4 | | | | | | | |
| 33 Millard, Trey | 7 | 1 | 3 | 4 | | | | | | | | | |
| 84 Onuoha, Mike | 4 | 1 | 3 | 4 | | | | | 1 | | | | |
| 40 Lindley, P.L. | 5 | 3 | 1 | 4 | | | | | 2 | | | | |
| 5 Ibiloye,Joseph | 7 | | 3 | 3 | | | | | | | | | |
| 23 Everett, Kass | 5 | 2 | | 2 | 1.0-2 | | | | | | 1 | | |
| 91 Tapper, Charles | 5 | | 2 | 2 | | | | | | | | | |
| 27 Simon, Gary | 3 | 2 | | 2 | | | | | | | | | |
| 18 Hunnicutt, Mike | 7 | 2 | | 2 | | | | | | | | | |
| 95 Williams, Damon | 1 | 1 | 1 | 2 | | | | | | | | | |
| 81 Bester, L. | 7 | 1 | 1 | 2 | | | | | | | | | |
| 4 Stills,Kenny | 7 | 2 | | 2 | | | | | | | | | |
| 92 McGee,Stacy | 1 | | 1 | 1 | | | | | | | | | |
| 22 Finch,Roy | 7 | 1 | | 1 | | | | | | | | | |
| 43 O'Hara, Patrick | 4 | | 1 | 1 | | | | | | | | | |
| 36 Way, Tress | 7 | 1 | | 1 | | | | | | | | | |
| TM team | 3 | | | | | | | | | | | | 1 |
| Total | 7 | 272 | 212 | 484 | 33-119 | 14-73 | 8-95 | 17 | 24 | 2-45 | 4 | | 1 |
| Opponents | 7 | 257 | 243 | 500 | 37-165 | 12-105 | 4-27 | 28 | 11 | 5-1 | 8 | 3 | |

2012 Oklahoma Football Oklahoma Team Game-by-Game (as of Oct 27, 2012) All games

TEAM STATISTICS

| | | | | | | | , | 0.7.1 | | • | | | | | | | | | | | |
|------------|--------------------|-----|-----|---------|------|---------|-----------|-------|-------|-----------|---------|-----------|-------|--------|------|-------|--------|----------|------|-----|----------|
| | | | | Rushing | | 1 | Receivinc | 1 | 1 | Pas | ssing | | Kic | k Retu | ırns | | Punt | t Returr | ıs İ | to | ot |
| Date | Opponent | | no. | 5 | td | g no. | | td lo | i cmi | o-att-int | yds | td Ig | no. | yds | td | Ig | | | d Ig | | off |
| Sept 1 | at UTEP | | 37 | 205 | 1 6 | | 222 | 2 68 | | 21-36-0 | 222 | 2 68 | 0 | 0 | 0 | 0 | 3 | | 0 26 | 42 | |
| Sep 08 | FLORIDA A&M | | 41 | 349 | 8 8 | | 313 | 2 46 | | 23-33-1 | 313 | 2 46 | 3 | 87 | 0 | 39 | 3 | | 0 62 | 66 | |
| Sep 22 | KANSAS STATE | | 27 | 87 | 1 1 | | 299 | 1 27 | | 28-43-1 | 299 | 1 27 | 3 | 82 | 0 | | 0 | | 0 0 | 38 | |
| Oct 06 | at Texas Tech | | 29 | 121 | 2 1 | | 259 | 2 38 | | 25-40-0 | 259 | 2 38 | 2 | 28 | 0 | 15 | 1 | | 0 0 | 38 | |
| Oct 13 | vs Texas | | 51 | 343 | 69 | | 334 | 2 73 | | 2-39-1 | 334 | 2 73 | 3 | 96 | 0 | | 5 | | 0 44 | 67 | 7 |
| Oct 20 | KANSAS | | 18 | 93 | 2 4 | 1 22 | 313 | 3 44 | 1 2 | 22-34-0 | 313 | 3 44 | 2 | 112 | 1 | 100 | 5 | 108 | 1 90 | 40 |)6 |
| Oct 27 | NOTRE DAME | | 24 | 15 | 1 | 7 36 | 364 | 0 35 | 5 3 | 86-52-1 | 364 | 0 35 | 4 | 89 | 0 | 44 | 0 | 0 | 0 0 | 37 | 9 |
| | | | 227 | 1213 | 21 9 | 5 177 | 2104 | 12 73 | 3 177 | 7-277-4 | 2104 | 12 73 | 17 | 494 | 1 | 100 | 17 | 304 | 1 90 | 331 | 7 |
| Opponent | S | | 260 | 1044 | 8 7 | 1 108 | 1169 | 3 75 | 5 108 | 3-208-8 | 1169 | 3 75 | 34 | 643 | 0 | 34 | 7 | 74 | 1 26 | 221 | 3 |
| | | | | | | | | | | | | | | | | | | | | | |
| Games p | | | | | | | | | | | | | | | | | | | | | |
| Avg per r | | | | | | | | | | | | | | | | | | | | | |
| | atch: 11.9 | | | | | | | | | | | | | | | | | | | | |
| | ciency: 139.11 | | | | | | | | | | | | | | | | | | | | |
| Kick ret a | | | | | | | | | | | | | | | | | | | | | |
| Punt ret a | ivg: 17.9 | | | | | | | | | | | | | | | | | | | | |
| All purpos | se avg/game: 601.4 | | | | | | | | | | | | | | | | | | | | |
| Total offe | nse avg/gm: 473.9 | | | | | | | | | | | | | | | | | | | | |
| | | | | Tackles | | | Sac | | Fumb | e | Pass | s Defense | ; | Blk | | PAT | Attem | ipts | | | |
| | Opponent | ua | | | | tfl-yds | no-y | | | fr-yds | int-yds | | brup | | _ | | k rusł | | saf | pt | |
| | it UTEP | 21 | 56 | | | 5.0-17 | 2.0 | | 1 | 0-0 | 0-0 | | 6 | | 0 | 3-3 | |) O | 0 | | 24 |
| | LORIDA A&M | 38 | | | | 6.0-23 | 5.0-2 | | 0 | 0-0 | 1-1 | | 3 | | 0 | 9-1(| |) O | 0 | | 59 |
| | ANSAS STATE | 39 | | | | 2.0-2 | 0.0 | | 0 | 0-0 | 0-0 | - | 2 | | 0 | 1-1 | | | 0 | | 9 |
| | it Texas Tech | 54 | | | | 5.0-27 | 2.0-2 | 18 | 0 | 0-0 | 3-65 | | 2 | | 0 | 5-5 | |) O | 0 | 4 | 11 |
| | rs Texas | 32 | | | | 7.0-18 | 1.0 | | 1 | 1-0 | 2-14 | | 1 | | 0 | 7-8 | | | 1 | | 53 |
| | CANSAS | 51 | 54 | | | 6.0-28 | 3.0-2 | | 1 | 1-45 | 2-15 | | 1 | | 0 | 7-7 | |) O | 0 | | 52 |
| Oct 27 | NOTRE DAME | 37 | 28 | | | 2.0-4 | 1.0 | | 1 | 0-0 | 0-0 | | 2 | | 0 | 1-1 | |) (| 0 | | 3 |
| | | 272 | | | | 3.0-119 | 14.0-7 | | 4 | 2-45 | 8-95 | | 17 | | 0 | 33-35 | | 0 C | 1 | 28 | |
| Opponent | S | 257 | 243 | 3 500 |) 3 | 7.5-165 | 12.0-10 | 05 | 8 | 5-1 | 4-27 | 11 | 28 | | 3 | 12-13 | 3 (| 0 0 | 0 | 12 | :2 |
| | | 1 | | | | | | | | | | | | | | | | | | | |
| | | | | | | Pun | 0 | | | 50 | | | d Goa | | | | | lickoffs | | | |
| | Dpponent | no. | | | vg | long | blkd | tb | fc | 50+ | i20 | md-att | | | _ | no. | yds | av | | | <u>b</u> |
| | | 8 | | | | 54 | 1 | 1 | 2 | 3 | 4 | 1-2 | | 8 | 1 | 5 | 324 | 64. | | • | 0 |
| | LORIDA A&M | 2 | | 77 38 | | 45 | 0 | 0 | 0 | 0 | 2 | 0-0 | | | 0 | 11 | 698 | 63. | | | 0 |
| | CANSAS STATE | 3 | | | | 44 | 0 | 0 | 0 | 0 | 0 | 2-2 | | | 0 | 5 | 308 | 61. | | | 0 |
| | it Texas Tech | 4 | | | | 71 | 0 | 0 | 3 | 1 | 2 | 2-2 | | | 0 | 8 | 511 | 63. | | | 0 |
| | rs Texas | 4 | | | | 49 | 0 | 0 | 0 | 0 | 1 | 2-2 | | | 0 | 11 | 690 | 62. | | | 0 |
| | (ANSAS | 4 | | | | 52 | 0 | 1 | 0 | 1 | 0 | 1-1 | | | 0 | 9 | 564 | 62. | | | 0 |
| Oct 27 N | NOTRE DAME | 6 | | | | 60 | 0 | 0 | 4 | 1 | 5 | 2-2 | | | 0 | 4 | 236 | 59. | | | 0 |
| 0 | | 31 | | | | 71 | 1 | 2 | 9 | 6 | 14 | 10-11 | | | 1 | | 3331 | 62. | | | 0 |
| Opponent | S | 46 | 196 | 60 42 | .6 | 67 | 0 | 1 | 17 | 10 | 12 | 8-13 | 4 | 6 | 0 | 29 | 1797 | 62. | 0 12 | 2 | 0 |
| | | | | | | | | | | | | | | | | | | | | | |

2012 Oklahoma Football Oklahoma Opponent Game-by-Game (as of Oct 27, 2012) All games

OPPONENT STATISTICS

| | | | | | | | 1 01 | ////0// | 00 | | | | | | | | | | | |
|------------|--------------------|-----|-----|---------|----------|-----------|------|---------|----------|---------|---------|-------|----------|------|------|-------|----------|-------|-----|-----|
| | | 1 | F | Rushing | | Receiving | | 1 | Pas | sing | 1 | Kic | k Ret | urns | . | Pur | nt Retur | ns | I | tot |
| Date | Opponent | | no. | yds td | | yds td | lq | cmp | -att-int | yds | td Ig | no. | yds | td | | no. | | td Ig | | off |
| Sept 1 | at UTEP | | 36 | 207 0 | 71 7 | 48 0 | U | | 7-26-0 | 48 | 0 13 | 4 | 66 | 0 | | 5 | | 1 26 | | 255 |
| Sep 08 | FLORIDA A&M | | 28 | 61 0 | | 174 1 | | | 7-28-1 | 174 | 1 75 | 7 | 132 | 0 | | 1 | -4 | 0 0 | | 235 |
| Sep 22 | KANSAS STATE | | 44 | | 36 13 | 149 0 | | | 3-21-0 | 149 | 0 26 | 2 | 50 | 0 | | 0 | 0 | 0 0 | | 362 |
| Oct 06 | at Texas Tech | | 32 | | 14 26 | 271 0 | | | 6-41-3 | 271 | 0 36 | 3 | 63 | 0 | | 0 | 0 | 0 0 | | 360 |
| Oct 13 | vs Texas | | 23 | 74 0 | | 215 2 | | | 3-37-2 | 215 | 2 44 | 6 | 125 | 0 | | 0 | 0 | 0 0 | | 289 |
| Oct 20 | KANSAS | | 58 | 185 1 | 14 13 | 124 0 | | | 3-28-2 | 124 | 0 51 | 8 | 130 | 0 | | 1 | 12 | 0 12 | | 309 |
| Oct 27 | NOTRE DAME | | 39 | 215 3 | | 188 0 | | | 4-27-0 | 188 | 0 50 | 4 | 77 | 0 | | 0 | 0 | 0 0 | | 403 |
| | | | | 1044 8 | | 1169 3 | | | 208-8 | 1169 | 3 75 | 34 | 643 | 0 | | 7 | 74 | 1 26 | | 213 |
| Oklahoma | а | | | 1213 21 | | | 73 | | 277-4 | | 12 73 | | 494 | | 100 | 17 | 304 | 1 90 | | 317 |
| | | | | | • | | | | | | | | | | ' | | | | • | |
| Games p | olayed: 7 | | | | | | | | | | | | | | | | | | | |
| Avg per r | rush: 4.0 | | | | | | | | | | | | | | | | | | | |
| | catch: 10.8 | | | | | | | | | | | | | | | | | | | |
| Pass effi | ciency: 96.20 | | | | | | | | | | | | | | | | | | | |
| Kick ret a | avg: 18.9 | | | | | | | | | | | | | | | | | | | |
| Punt ret a | avg: 10.6 | | | | | | | | | | | | | | | | | | | |
| All purpo | se avg/game: 422.4 | | | | | | | | | | | | | | | | | | | |
| Total offe | ense avg/gm: 316.1 | | | | | | | | | | | | | | | | | | | |
| | | | Т | ackles | | Sacks | | Fumble | | Pass | Defense | ; | BII | kd | PAT | Atten | npts | | | |
| | Opponent | ua | а | total | tfl-yds | no-yds | | ff fi | r-yds | int-yds | qbh | brup | | ck | kic | k rus | h rc∖ | saf | F | pts |
| Sept 1 a | at UTEP | 19 | 76 | 95 | 6.0-26 | 3.0-19 | | 2 | 0-0 | 0-0 | 8 | 5 | 5 | 2 | 1- | 1 | 0 0 | 0 |) | 7 |
| Sep 08 | FLORIDA A&M | 43 | 23 | 66 | 5.0-28 | 3.0-24 | | 1 | 1-0 | 11 | 0 | 4 | ŀ | 0 | 1- | 1 | 0 0 | 0 |) | 13 |
| Sep 22 | KANSAS STATE | 37 | 26 | 63 | 4.0-23 | 2.0-20 | | 2 | 2-1 | 1-0 | 2 | 2 | | 0 | 3- | 3 | 0 0 | 0 |) | 24 |
| Oct 06 | at Texas Tech | 51 | 4 | 55 | 7.0-16 | 0.0-0 | | 1 | 1-0 | 0-0 | 0 | 7 | ' | 0 | 2-2 | 2 | 0 0 | 0 |) | 20 |
| Oct 13 | vs Texas | 43 | 58 | 101 | 6.5-22 | 1.0-10 | | 1 | 0-0 | 1-28 | 0 | 3 | 8 | 1 | 1- | 2 | 0 0 | |) | 21 |
| Oct 20 | KANSAS | 25 | 22 | 47 | 2.0-18 | 1.0-16 | | 0 | 1-0 | 0-0 | 0 | 4 | ŀ | 0 | 1- | 1 | 0 0 | 0 |) | 7 |
| Oct 27 | NOTRE DAME | 39 | 34 | 73 | 7.0-32 | 2.0-16 | | 1 | 0-0 | 1-0 | 1 | 3 | | 0 | 3- | | 0 0 | | | 30 |
| | | 257 | 243 | 500 | 37.5-165 | 12.0-105 | | 8 | 5-1 | 4-27 | 11 | 28 | | 3 | 12-1 | | 0 0 | 0 |) 1 | 122 |
| Oklahoma | а | 272 | 212 | 484 | 33.0-119 | 14.0-73 | | 4 | 2-45 | 8-95 | 24 | 17 | ' | 0 | 33-3 | 5 | 0 0 | 1 | 2 | 281 |
| | | | | | | | | | | | | | | | | | | | | |
| | . . | | | | Pun | • | | | | | | d Goa | | | | | Kickoff | | | |
| | Opponent | no. | yd | | long | blkd | tb | fc | 50+ | i20 | md-att | | <u> </u> | _ | no. | yds | a\ | | tb | ob |
| | at UTEP | 8 | 36 | | 67 | 0 | 1 | 1 | 3 | 1 | 0-3 | | 0 | 0 | 2 | 130 | 65 | | 2 | 0 |
| | FLORIDA A&M | 10 | 360 | | 45 | 0 | 0 | 4 | 0 | 0 | 2-2 | | 16 | 0 | 4 | 245 | 61 | | 1 | 0 |
| | KANSAS STATE | 5 | 18 | | 49 | 0 | 0 | 3 | 0 | 5 | 1-1 | | 23 | 0 | 5 | 302 | 60 | | 2 | 0 |
| | at Texas Tech | 4 | 16 | | 47 | 0 | 0 | 3 | 0 | 0 | 2-2 | | 13 | 0 | 5 | 304 | 60 | | 3 | 0 |
| | vs Texas | 8 | 39 | | 65 | 0 | 0 | 2 | 3 | 2 | 0-0 | | 0 | 0 | 4 | 257 | 64 | | 1 | 0 |
| | KANSAS | 7 | 324 | | 60 | 0 | 0 | 1 | 3 | 3 | 0-1 | | 0 | 0 | 2 | 114 | 57 | | 0 | 0 |
| Oct 27 | NOTRE DAME | 4 | 16 | | 51 | 0 | 0 | 3 | 1 | 1 | 3-4 | | 16 | 0 | 7 | 445 | 63 | | 3 | 0 |
| | | 46 | 196 | | 67 | 0 | 1 | 17 | 10 | 12 | 8-13 | | 16 | 0 | 29 | 1797 | 62 | | 2 | 0 |
| | | | | | | | | | | | | | | | | | | | | |
| Oklahoma | а | 31 | 128 | 0 41.3 | 71 | 1 | 2 | 9 | 6 | 14 | 10-11 | 4 | 12 | 1 | 53 | 3331 | 62 | .8 1 | 9 | 0 |

INDIVIDUAL GAME HIGHS

| Yards Rushing167Williams, Damie vs Texas (Oct 13, 2012)TD Rushes4Williams, Damie vs FLORIDA A&M (Sep 08, 2012)Long Rush95Williams, Damie vs Texas (Oct 13, 2012)Pass attempts51Jones, Landry vs Notre Dame (Oct 27, 2012)Pass completions355Jones, Landry vs Notre Dame (Oct 27, 2012)Yards Passing356Jones, Landry vs Notre Dame (Oct 27, 2012)TD Passes3Jones, Landry vs Kansas (Oct 13, 2012)Receptions15Saunders, Jalen vs Notre Dame (Oct 27, 2012)Yards Receiving181Saunders, Jalen vs Notre Dame (Oct 27, 2012)TD Receptions15Saunders, Jalen vs Notre Dame (Oct 27, 2012)TD Receptions15Saunders, Jalen vs Notre Dame (Oct 27, 2012)TD Receptions1Stills, Kenny at UTEP (Sept 1, 2012)1Green, Brannon at UTEP (Sept 1, 2012)1Metoyer, Trey vs FLORIDA A&M (Sep 08, 2012)1Metoyer, Trey vs FLORIDA A&M (Sep 08, 2012)1Shepard, S. vs Kansas State (Sep 22, 2012)1Brown, Justin at Texas Tech (Oct 06, 2012)1Shepard, S. vs Kansas (Oct 20, 2012)1Shepard, S. vs Kansas (Oct 20, 2012)1Shepard, S. vs Kansas (Oct 13, 2012)1Shepard, Trey vs Texas (Oct 13, 2012)2Hunnicutt, Mike vs Texas (Oct 13, 2012) </th <th>Rushes</th> <th>22</th> <th>Williams, Damie vs Texas (Oct 13, 2012)</th> | Rushes | 22 | Williams, Damie vs Texas (Oct 13, 2012) |
|---|---------------------|------|---|
| TD Rushes4Williams, Damie vs FLORIDA A&M (Sep 08, 2012)Long Rush95Williams, Damie vs Texas (Oct 13, 2012)Pass attempts51Jones, Landry vs Notre Dame (Oct 27, 2012)Pass completions35Jones, Landry vs Notre Dame (Oct 27, 2012)Pass socompletions35Jones, Landry vs Notre Dame (Oct 27, 2012)Yards Passing356Jones, Landry vs Notre Dame (Oct 27, 2012)TD Passes3Jones, Landry vs Texas (Oct 13, 2012)Receptions15Saunders, Jalen vs Notre Dame (Oct 27, 2012)Yards Passing181Saunders, Jalen vs Notre Dame (Oct 27, 2012)Yards Receiving181Saunders, Jalen vs Notre Dame (Oct 27, 2012)Yards Receiving181Saunders, Jalen vs Notre Dame (Oct 27, 2012)Yards Receiving181Saunders, Jalen vs Notre Dame (Oct 27, 2012)Yards Receiving11Stills, Kenny at UTEP (Sept 1, 2012)1Stills, Kenny vs FLORIDA A&M (Sep 08, 2012)1Metoyer, Trey vs FLORIDA A&M (Sep 08, 2012)1Stills, Kenny at Texas Tech (Oct 06, 2012)1Stills, Kenny vs Kansas (Oct 13, 2012)1Millard, Trey vs Texas (Oct 13, 2012)1Stills, Kenny vs Kansas (Oct 20, 2012)1Stills, Kenny vs Kansas (Oct 20, 2012)< | Yards Rushing | | |
| 4Bell, Blake vs Texas (Oct 13, 2012)Long Rush95Williams, Damie vs Texas (Oct 13, 2012)Pass attempts51Jones, Landry vs Notre Dame (Oct 27, 2012)Yards Passing356Jones, Landry vs Notre Dame (Oct 27, 2012)TD Passes3Jones, Landry vs Notre Dame (Oct 27, 2012)TD Passes3Jones, Landry vs Texas (Oct 13, 2012)Receptions15Saunders, Jalen vs Notre Dame (Oct 27, 2012)Yards Receiving181Saunders, Jalen vs Notre Dame (Oct 27, 2012)Yards Receiving185Saunders, Jalen vs Notre Dame (Oct 27, 2012)1Stills, Kenny at Texas Tech (Oct 06, 2012)1Brown, Justin vs Texas (Oct 13, 2012)1Stills, Kenny vs Kansas (Oct 20, 2012)1Stills, Kenny vs Kansas (Oct 20, 2012)1Stills, Kenny vs Kansas (Oct 1 | TD Rushes | | |
| Long Rush95Williams, Damie vs Texas (Oct 13, 2012)Pass attempts51Jones, Landry vs Notre Dame (Oct 27, 2012)Pass completions35Jones, Landry vs Notre Dame (Oct 27, 2012)Yards Passing356Jones, Landry vs Kansas (Oct 20, 2012)Long Pass73Jones, Landry vs Kansas (Oct 27, 2012)Long Pass73Jones, Landry vs Texas (Oct 13, 2012)Receptions15Saunders, Jalen vs Notre Dame (Oct 27, 2012)Yards Receiving181Saunders, Jalen vs Notre Dame (Oct 27, 2012)Yards Receiving181Saunders, Jalen vs Notre Dame (Oct 27, 2012)TD Receptions1Stills, Kenny at UTEP (Sept 1, 2012)1Green, Brannon at UTEP (Sept 1, 2012)1Stills, Kenny vs FLORIDA &&M (Sep 08, 2012)1Stills, Kenny vs FLORIDA &&M (Sep 08, 2012)1Stills, Kenny at Texas Tech (Oct 06, 2012)1Stills, Kenny at Texas Tech (Oct 06, 2012)1Brown, Justin vs Texas (Oct 13, 2012)1Shepard, S. vs Kansas (Oct 20, 2012)1Shepard, S. vs Kansas (Oct 20, 2012)1Shills, Kenny vs Kansas (Oct 20, 2012)1Shills, Kenny vs Kansas (Oct 13, 2012)2Hunnicutt, Mike vs Texas (Oct 13, 2012)213Shills, Kenny vs Kansas (Oct 20, 2012)213Millard, Trey vs Texas (Oct 13, 2012)424Hunnicutt, Mike vs Texas (Oct 13, 2012)244Way, Tress at UTEP (Sept 1, 2012)4 <t< td=""><td></td><td>4</td><td>· · · ·</td></t<> | | 4 | · · · · |
| Pass attempts51Jones,Landry vs Notre Dame (Oct 27, 2012)Pass completions35Jones,Landry vs Notre Dame (Oct 27, 2012)Yards Passing356Jones,Landry vs Kansas (Oct 20, 2012)Long Pass73Jones,Landry vs Texas (Oct 13, 2012)Receptions15Saunders, Jalen vs Notre Dame (Oct 27, 2012)Yards Receiving181Saunders, Jalen vs Notre Dame (Oct 27, 2012)TD Receptions1Stills,Kenny at UTEP (Sept 1, 2012)TD Receptions1Stills,Kenny vs FLORIDA A&M (Sep 08, 2012)1Green, Brannon at UTEP (Sept 1, 2012)1Stills,Kenny vs FLORIDA A&M (Sep 08, 2012)1Stills,Kenny at Texas Tech (Oct 06, 2012)1Stills,Kenny at Texas Tech (Oct 06, 2012)1Brown, Justin at Texas Tech (Oct 06, 2012)1Brown, Justin vs Texas (Oct 13, 2012)1Shepard, S. vs Kansas (Oct 20, 2012)213Millard, Trey vs Texas (Oct 13, 2012)2Hunnicutt, Mike vs Kansas (Oct 20, 2012)2Hunnicutt, Mike vs Texas (Oct 13, 2012)2Hunni | Long Rush | 95 | |
| Pass completions35Jones,Landry vs Notre Dame (Oct 27, 2012)Yards Passing356Jones,Landry vs Notre Dame (Oct 27, 2012)TD Passes3Jones,Landry vs Kansas (Oct 13, 2012)Receptions15Saunders, Jalen vs Notre Dame (Oct 27, 2012)Yards Receiving181Saunders, Jalen vs Notre Dame (Oct 27, 2012)TD Receptions1Stills,Kenny at UTEP (Sept 1, 2012)TD Receptions1Stills,Kenny st FLORIDA A&M (Sep 08, 2012)1Green, Brannon at UTEP (Sept 1, 2012)1Stills,Kenny vs FLORIDA A&M (Sep 08, 2012)1Stills,Kenny vs FLORIDA A&M (Sep 08, 2012)1Stills,Kenny vs FLORIDA A&M (Sep 08, 2012)1Stills,Kenny at Texas Tech (Oct 06, 2012)1Stills,Kenny at Texas Tech (Oct 06, 2012)1Brown, Justin vs Texas (Oct 13, 2012)1Millard,Trey vs Texas (Oct 13, 2012)1Shepard, S. vs Kansas (Oct 20, 2012)1Shepard, S. vs Kansas (Oct 20, 2012)1Millard,Trey vs Texas (Oct 13, 2012)1Millard,Trey vs Texas (Oct 13, 2012)2Hunnicutt,Mike vs Kansas (Oct 20, 2012)2Hunnicutt,Mike vs Texas (Oct 13, 2012) <td< td=""><td>-</td><td>51</td><td></td></td<> | - | 51 | |
| Yards Passing356Jones,Landry vs Notre Dame (Oct 27, 2012)TD Passes3Jones,Landry vs Kansas (Oct 20, 2012)Long Pass73Jones,Landry vs Texas (Oct 13, 2012)Receptions15Saunders, Jalen vs Notre Dame (Oct 27, 2012)Yards Receiving181Saunders, Jalen vs Notre Dame (Oct 27, 2012)TD Receptions1Stills,Kenny at UTEP (Sept 1, 2012)TD Receptions1Green, Brannon at UTEP (Sept 1, 2012)1Green, Brannon at UTEP (Sept 1, 2012)1Stills,Kenny vs FLORIDA A&M (Sep 08, 2012)1Shepard, S. vs Kansas State (Sep 22, 2012)1Shepard, S. vs Kansas Tech (Oct 06, 2012)1Brown, Justin vs Texas Tech (Oct 06, 2012)1Brown, Justin vs Texas (Oct 13, 2012)1Brown, Justin vs Texas (Oct 13, 2012)1Shepard, S. vs Kansas (Oct 20, 2012)1Shepard, S. vs Kansas (Oct 20, 2012)1Shepard, S. vs Kansas (Oct 20, 2012)1Shills,Kenny vs Kansas (Oct 20, 2012)1Shillard,Trey vs Texas (Oct 13, 2012)1Shillard,Trey vs Texas (Oct 13, 2012)2Hunnicutt,Mike vs Kansas State (Sep 22, 2012)2Hunnicutt,Mike vs Texas (Oct 13, 2012)2Hun | Pass completions | 35 | |
| Long Pass73Jones, Landry vs Texas (Oct 13, 2012)Receptions15Saunders, Jalen vs Notre Dame (Oct 27, 2012)Yards Receiving181Saunders, Jalen vs Notre Dame (Oct 27, 2012)TD Receptions1Stills, Kenny at UTEP (Sept 1, 2012)1Green, Brannon at UTEP (Sept 1, 2012)1Stills, Kenny vs FLORIDA A&M (Sep 08, 2012)1Metoyer, Trey vs FLORIDA A&M (Sep 08, 2012)1Shepard, S. vs Kansas State (Sep 22, 2012)1Stills, Kenny at Texas Tech (Oct 06, 2012)1Brown, Justin at Texas Tech (Oct 06, 2012)1Brown, Justin vs Texas (Oct 13, 2012)1Shepard, S. vs Kansas (Oct 20, 2012)1Shepard, S. vs Kansas (Oct 20, 2012)1Stills, Kenny vs Kansas (Oct 20, 2012)1Millard, Trey vs Texas (Oct 13, 2012)1Hunnicutt, Mike at Texas Tech (Oct 06, 2012)2Hunnicutt, Mike vs Texas (Oct 13, 2012)2Hunnicutt, Mike vs Texas (Oct 13, 2012)2Hunnicutt, Mike vs Texas (Oct 13, 2012)2Hunnicutt, Mike at Texas Tech (Oct 06, 2012)2Hunnicutt, Mike at Texas Tec | Yards Passing | 356 | Jones, Landry vs Notre Dame (Oct 27, 2012) |
| Receptions15Saunders, Jalen vs Notre Dame (Oct 27, 2012)Yards Receiving181Saunders, Jalen vs Notre Dame (Oct 27, 2012)TD Receptions1Stills, Kenny at UTEP (Sept 1, 2012)1Green, Brannon at UTEP (Sept 1, 2012)1Stills, Kenny vs FLORIDA A&M (Sep 08, 2012)1Metoyer, Trey vs FLORIDA A&M (Sep 08, 2012)1Shepard, S. vs Kansas State (Sep 22, 2012)1Stills, Kenny at Texas Tech (Oct 06, 2012)1Brown, Justin at Texas Tech (Oct 06, 2012)1Brown, Justin vs Texas (Oct 13, 2012)1Shepard, S. vs Kansas (Oct 20, 2012)1Stills, Kenny vs Texas (Oct 13, 2012)1Stills, Kenny vs Kansas (Oct 20, 2012)1Stills, Kenny vs Kansas (Oct 20, 2012)1Stills, Kenny vs Kansas (Oct 20, 2012)1Millard, Trey vs Texas (Oct 13, 2012)1Millard, Trey vs Kansas (Oct 20, 2012)1Millard, Trey vs Texas (Oct 13, 2012)1Millard, Trey vs Texas (Oct 13, 2012)1Hunnicutt, Mike vs Kansas State (Sep 22, 2012)2Hunnicutt, Mike vs Texas (Oct 13, 2012)2Hunnicutt, Mike vs Texas Tech (Oct 06, 2012)2Hunnicutt, Mike vs Notre Dame (Oct 27, 2012)2Hunnicutt, Mike vs Notre Dame | TD Passes | 3 | Jones,Landry vs Kansas (Oct 20, 2012) |
| Yards Receiving181Saunders, Jalen vs Notre Dame (Oct 27, 2012)TD Receptions1Stills, Kenny at UTEP (Sept 1, 2012)1Green, Brannon at UTEP (Sept 1, 2012)1Stills, Kenny vs FLORIDA A&M (Sep 08, 2012)1Metoyer, Trey vs FLORIDA A&M (Sep 08, 2012)1Stills, Kenny at Texas Tech (Oct 06, 2012)1Stills, Kenny at Texas Tech (Oct 06, 2012)1Brown, Justin at Texas Tech (Oct 06, 2012)1Brown, Justin vs Texas (Oct 13, 2012)1Millard, Trey vs Texas (Oct 13, 2012)1Shepard, S. vs Kansas (Oct 20, 2012)1Stills, Kenny vs Kansas (Oct 20, 2012)1Stills, Kenny vs Kansas (Oct 20, 2012)1Millard, Trey vs Texas (Oct 13, 2012)1Millard, Trey vs Texas (Oct 13, 2012)1Millard, Trey vs Texas (Oct 13, 2012)1Stills, Kenny vs Kansas (Oct 20, 2012)1Millard, Trey vs Texas (Oct 13, 2012)1Millard, Trey vs Texas (Oct 13, 2012)2Hunnicutt, Mike vs Kansas State (Sep 22, 2012)2Hunnicutt, Mike vs Kansas State (Sep 22, 2012)2Hunnicutt, Mike vs Texas Tech (Oct 06, 2012)2Hunnicutt, Mike vs Notre Dame (Oct 27, 2012)2Hunnicutt, Mike vs Texas Tech (Oct 06, 2012)2Hunnicutt, Mike vs Texas Tech (Oct 06, 2012)2Hunnicutt, Mike vs Notre Dame (Oct 27, 2012)2Long Punt7Way, Tress at UTEP (Sept 1, 2012)2Long Punt7Way, Tress at UTEP (Sept 1, 2012)2 <t< td=""><td>Long Pass</td><td>73</td><td>Jones,Landry vs Texas (Oct 13, 2012)</td></t<> | Long Pass | 73 | Jones,Landry vs Texas (Oct 13, 2012) |
| TD Receptions1Stills, Kenny at UTEP (Sept 1, 2012)1Green, Brannon at UTEP (Sept 1, 2012)1Stills, Kenny vs FLORIDA A&M (Sep 08, 2012)1Metoyer, Trey vs FLORIDA A&M (Sep 08, 2012)1Shepard, S. vs Kansas State (Sep 22, 2012)1Stills, Kenny at Texas Tech (Oct 06, 2012)1Brown, Justin at Texas Tech (Oct 06, 2012)1Brown, Justin vs Texas (Oct 13, 2012)1Brown, Justin vs Texas (Oct 13, 2012)1Shepard, S. vs Kansas (Oct 20, 2012)1Shepard, S. vs Kansas (Oct 20, 2012)1Shepard, Trey vs Texas (Oct 13, 2012)1Shepard, Trey vs Kansas (Oct 20, 2012)1Shillard, Trey vs Kansas (Oct 20, 2012)1Shillard, Trey vs Kansas (Oct 20, 2012)1Millard, Trey vs Kansas (Oct 20, 2012)2Hunnicutt, Mike vs Kansas State (Sep 22, 2012)2Hunnicutt, Mike vs Kansas State (Sep 22, 2012)2Hunnicutt, Mike vs Notre Dame (Oct 27, 2012)2Hunnicutt, Mike vs Texas Tech (Oct 06, 2012)2Hunnicutt, Mike vs Notre Dame (Oct 27, 2012)2Hunnicutt, Mike vs Texas Tech (Oct 06, 2012)2Punts7Way, Tress at Texas Tech (Oct 06, 2012)2Punting Avg46.4Way, Tress at Texas Tec | Receptions | 15 | Saunders, Jalen vs Notre Dame (Oct 27, 2012) |
| 1Green, Brannon at UTEP (Sept 1, 2012)1Stills, Kenny vs FLORIDA A&M (Sep 08, 2012)1Metoyer, Trey vs FLORIDA A&M (Sep 08, 2012)1Shepard, S. vs Kansas State (Sep 22, 2012)1Stills, Kenny at Texas Tech (Oct 06, 2012)1Brown, Justin at Texas Tech (Oct 06, 2012)1Brown, Justin vs Texas (Oct 13, 2012)1Brown, Justin vs Texas (Oct 13, 2012)1Shepard, S. vs Kansas (Oct 20, 2012)1Shepard, S. vs Kansas (Oct 20, 2012)1Shepard, S. vs Kansas (Oct 20, 2012)1Shills, Kenny vs Kansas (Oct 20, 2012)1Millard, Trey vs Texas (Oct 13, 2012)1Millard, Trey vs Texas (Oct 13, 2012)1Millard, Trey vs Kansas (Oct 20, 2012)1Millard, Trey vs Texas (Oct 13, 2012)2Hunnicutt, Mike vs Kansas State (Sep 22, 2012)2Hunnicutt, Mike vs Texas (Oct 13, 2012)2Hunnicutt, Mike vs Notre Dame (Oct 60, 2012)2Hunnicutt, Mike vs Notre Dame (Oct 27, 2012)2Hunnicutt, Mike vs Notre Dame (Oct 27, 2012)2Hunnicutt, Mike at Texas Tech (Oct 06, 2012)2May, Tress at UTEP (S | Yards Receiving | 181 | Saunders, Jalen vs Notre Dame (Oct 27, 2012) |
| 1Stills, Kenny vs FLORIDA A&M (Sep 08, 2012)1Metoyer, Trey vs FLORIDA A&M (Sep 08, 2012)1Shepard, S. vs Kansas State (Sep 22, 2012)1Stills, Kenny at Texas Tech (Oct 06, 2012)1Brown, Justin at Texas Tech (Oct 06, 2012)1Brown, Justin vs Texas (Oct 13, 2012)1Millard, Trey vs Texas (Oct 13, 2012)1Shepard, S. vs Kansas (Oct 20, 2012)1Shills, Kenny vs Kansas (Oct 20, 2012)1Stills, Kenny vs Kansas (Oct 20, 2012)1Stills, Kenny vs Kansas (Oct 20, 2012)1Millard, Trey vs Texas (Oct 13, 2012)1Millard, Trey vs Kansas (Oct 20, 2012)2Hunnicutt, Mike vs Kansas (Oct 20, 2012)2Hunnicutt, Mike vs Kansas State (Sep 22, 2012)2Hunnicutt, Mike vs Kansas State (Sep 22, 2012)2Hunnicutt, Mike vs Kansas State (Sep 22, 2012)2Hunnicutt, Mike vs Kansas Coct 13, 2012)2Hunnicutt, Mike vs Texas (Oct 13, 2012)2Hunnicutt, Mike vs Texas (Oct 13, 2012)2Hunnicutt, Mike vs Texas (Oct 13, 2012)2Hunnicutt, Mike vs Texas Tech (Oct 06, 2012)2Punting Avg4Way, Tress at UTEP (Sept 1, 2012)2Long Punt7Way, Tress at Texas Tech (Oct 06, 2012)2Punting Avg4Way, Tress vs Notre Dame (Oct 27, 2012) <t< td=""><td>TD Receptions</td><td>1</td><td>Stills,Kenny at UTEP (Sept 1, 2012)</td></t<> | TD Receptions | 1 | Stills,Kenny at UTEP (Sept 1, 2012) |
| 1Metoyer, Trey vs FLORIDA A&M (Sep 08, 2012)1Shepard, S. vs Kansas State (Sep 22, 2012)1Stills, Kenny at Texas Tech (Oct 06, 2012)1Brown, Justin at Texas Tech (Oct 06, 2012)1Brown, Justin at Texas Tech (Oct 06, 2012)1Brown, Justin vs Texas (Oct 13, 2012)1Millard, Trey vs Texas (Oct 13, 2012)1Shepard, S. vs Kansas (Oct 20, 2012)1Stills, Kenny vs Kansas (Oct 20, 2012)1Millard, Trey vs Texas (Oct 13, 2012)1Millard, Trey vs Kansas (Oct 20, 2012)1Millard, Trey vs Kansas (Oct 20, 2012)1Millard, Trey vs Kansas (Oct 20, 2012)2Hunnicutt, Mike vs Kansas State (Sep 22, 2012)2Hunnicutt, Mike vs Kansas State (Sep 22, 2012)2Hunnicutt, Mike vs Texas (Oct 13, 2012)2Hunnicutt, Mike vs Texas (Oct 13, 2012)2Hunnicutt, Mike vs Texas (Oct 13, 2012)2Hunnicutt, Mike vs Notre Dame (Oct 27, 2012)2Hunnicutt, Mike vs Notre Dame (Oct 27, 2012)2Hunnicutt, Mike at Texas Tech (Oct 06, 2012)2Hunnicutt, Mike at Texas Tech (Oct 06, 2012)2Punts7Way, Tress at UTEP (Sept 1, 2012)2Long Punt71Way, Tress at Texas Tech (Oct 06, 2012)2Punts inside 205Way, Tress at Texas Tech (Oct 06, 2012)2Punts inside 205Way, Tress at Texas Tech (Oct 27, 2012)2Long Punt90Brown, Justin vs Kansas (Oct 20, 2012) | | 1 | Green, Brannon at UTEP (Sept 1, 2012) |
| 1Shepard, S. vs Kansas State (Sep 22, 2012)1Stills, Kenny at Texas Tech (Oct 06, 2012)1Brown, Justin at Texas Tech (Oct 06, 2012)1Brown, Justin vs Texas (Oct 13, 2012)1Millard, Trey vs Texas (Oct 13, 2012)1Shepard, S. vs Kansas (Oct 20, 2012)1Stills, Kenny vs Kansas (Oct 20, 2012)1Millard, Trey vs Texas (Oct 13, 2012)2Hunnicutt, Mike vs Kansas State (Sep 22, 2012)2Hunnicutt, Mike vs Texas (Oct 13, 2012)2Hunnicutt, Mike vs Texas (Oct 13, 2012)2Hunnicutt, Mike vs Texas Tech (Oct 06, 2012)2Hunnicutt, Mike vs Notre Dame (Oct 27, 2012)2Hunnicutt, Mike vs Notre Dame (Oct 27, 2012)2Punts7Way, Tress at UTEP (Sept 1, 2012)2Punting Avg46.4Way, Tress at Texas Tech (Oct 06, 2012)2Punting Avg46.4Way, Tress at Texas Tech (Oct 06, 2012)2Punts inside 205Way, Tress vs Notre Dame (Oct 27, 2012)2Long Punt Return90Brown, Justin vs Kansas (Oct 20, 2012)1Gakes14Jefferson, Tony vs Kansas (Oct 20, 2012)1Tackles14Jefferson, Tony vs Kansas (Oct 20, 2012)1< | | 1 | Stills,Kenny vs FLORIDA A&M (Sep 08, 2012) |
| 1Stills, Kenny at Texas Tech (Oct 06, 2012)1Brown, Justin at Texas Tech (Oct 06, 2012)1Brown, Justin vs Texas (Oct 13, 2012)1Millard, Trey vs Texas (Oct 13, 2012)1Shepard, S. vs Kansas (Oct 20, 2012)1Stills, Kenny vs Kansas (Oct 20, 2012)1Millard, Trey vs Texas (Oct 13, 2012)1Stills, Kenny vs Kansas (Oct 20, 2012)1Millard, Trey vs Kansas (Oct 20, 2012)1Millard, Trey vs Texas (Oct 13, 2012)1Millard, Trey vs Kansas (Oct 20, 2012)1Millard, Trey vs Texas (Oct 13, 2012)2Hunnicutt, Mike vs Kansas State (Sep 22, 2012)2Hunnicutt, Mike vs Kansas State (Sep 22, 2012)2Hunnicutt, Mike vs Texas (Oct 13, 2012)2Hunnicutt, Mike vs Texas (Oct 13, 2012)2Hunnicutt, Mike vs Texas Tech (Oct 06, 2012)2Hunnicutt, Mike vs Notre Dame (Oct 27, 2012)2Hunnicutt, Mike at Texas Tech (Oct 06, 2012)2Hunnicutt, Mike at Texas Tech (Oct 06, 2012)2Hunnicutt, Mike at Texas Tech (Oct 06, 2012)2Punting Avg46.4Way, Tress at UTEP (Sept 1, 2012)2Long Punt7Way, Tress at Texas Tech (Oct 06, 2012)2Punting Avg46.4Way, Tress at Texas Tech (Oct 06, 2012)2Punting Avg46.4Way, Tress at Texas Tech (Oct 06, 2012)2Punting Avg46.4Way, Tress at Texas Tech (Oct 06, 2012)2Dong Punt Return90Brown, | | 1 | Metoyer, Trey vs FLORIDA A&M (Sep 08, 2012) |
| 1Brown, Justin at Texas Tech (Oct 06, 2012)1Brown, Justin vs Texas (Oct 13, 2012)1Millard, Trey vs Texas (Oct 13, 2012)1Shepard, S. vs Kansas (Oct 20, 2012)1Stills, Kenny vs Kansas (Oct 20, 2012)1Millard, Trey vs Kansas (Oct 20, 2012)1Millard, Trey vs Kansas (Oct 13, 2012)Long Reception7373Millard, Trey vs Texas (Oct 13, 2012)Field Goals22Hunnicutt, Mike vs Kansas State (Sep 22, 2012)2Hunnicutt, Mike vs Texas (Oct 13, 2012)2Hunnicutt, Mike vs Texas Tech (Oct 06, 2012)2Hunnicutt, Mike vs Texas Tech (Oct 06, 2012)2Hunnicutt, Mike at Texas Tech (Oct 06, 2012)2Hunnicutt, Mike at Texas Tech (Oct 06, 2012)2Hunnicutt, Mike at Texas Tech (Oct 06, 2012)2Punting Avg46.4Way, Tress at UTEP (Sept 1, 2012)2Punting Avg46.4Way, Tress at Texas Tech (Oct 06, 2012)2Punting Avg46.4Way, Tress at Texas Tech (Oct 06, 2012)2Punting Avg46.4Way, Tress vs Notre Dame (Oct 27, 2012)2Dog Punt7Way, Tress vs Notre Dame (Oct 27, 2012)2Dog Punt Return90< | | 1 | Shepard, S. vs Kansas State (Sep 22, 2012) |
| 1Brown, Justin vs Texas (Oct 13, 2012)1Millard, Trey vs Texas (Oct 13, 2012)1Shepard, S. vs Kansas (Oct 20, 2012)1Stills, Kenny vs Kansas (Oct 20, 2012)1Millard, Trey vs Kansas (Oct 20, 2012)1Millard, Trey vs Kansas (Oct 13, 2012)Long Reception7373Millard, Trey vs Texas (Oct 13, 2012)Field Goals22Hunnicutt, Mike vs Kansas State (Sep 22, 2012)2Hunnicutt, Mike at Texas Tech (Oct 06, 2012)2Hunnicutt, Mike vs Texas (Oct 13, 2012)2Hunnicutt, Mike vs Texas Tech (Oct 06, 2012)2Hunnicutt, Mike vs Notre Dame (Oct 27, 2012)2Hunnicutt, Mike at Texas Tech (Oct 06, 2012)2Punts7Way, Tress at UTEP (Sept 1, 2012)2Punting Avg46.4Way, Tress at Texas Tech (Oct 06, 2012)2Punts inside 205Way, Tress vs Notre Dame (Oct 27, 2012)2Long Fleid Keturn90Brown, Justin vs Kansas (Oct 20, 2012)1Long Kickoff Return100Finch, Roy vs Kansas (Oct 20, 2012)1Ackles14Jefferson, Tony vs Kansas State (Sep 22, 2012)2Sacks2.0McFarland, Jama vs FLORIDA A&M (Sep 08, 2012)2Long Kickoff Return | | 1 | Stills,Kenny at Texas Tech (Oct 06, 2012) |
| 1Millard, Trey vs Texas (Oct 13, 2012)1Shepard, S. vs Kansas (Oct 20, 2012)1Stills, Kenny vs Kansas (Oct 20, 2012)1Millard, Trey vs Kansas (Oct 20, 2012)1Millard, Trey vs Kansas (Oct 20, 2012)Long Reception7373Millard, Trey vs Texas (Oct 13, 2012)Field Goals22Hunnicutt, Mike vs Kansas State (Sep 22, 2012)2Hunnicutt, Mike at Texas Tech (Oct 06, 2012)2Hunnicutt, Mike vs Texas (Oct 13, 2012)2Hunnicutt, Mike vs Texas (Oct 13, 2012)2Hunnicutt, Mike vs Notre Dame (Oct 27, 2012)2Hunnicutt, Mike at Texas Tech (Oct 06, 2012)2Punts7Way, Tress at UTEP (Sept 1, 2012)2Long Punt4Way, Tress at Texas Tech (Oct 06, 2012)2Punts inside 205Way, Tress vs Notre Dame (Oct 27, 2012)2Long Punt Return90Brown, Justin vs Kansas (Oct 20, 2012)2Long Kickoff Return100Finch, Roy vs Kansas (Oct 20, 2012)3Sacks2.0McFarland, Jama vs FLORIDA A&M (Sep 08, 2012)22.02Nelson, Corey vs Texas (Oct 13, 2012) | | 1 | Brown, Justin at Texas Tech (Oct 06, 2012) |
| 1Shepard, S. vs Kansas (Oct 20, 2012)1Stills, Kenny vs Kansas (Oct 20, 2012)1Millard, Trey vs Kansas (Oct 20, 2012)Long Reception7373Millard, Trey vs Texas (Oct 13, 2012)Field Goals22Hunnicutt, Mike vs Kansas State (Sep 22, 2012)2Hunnicutt, Mike at Texas Tech (Oct 06, 2012)2Hunnicutt, Mike vs Texas (Oct 13, 2012)2Hunnicutt, Mike vs Texas (Oct 13, 2012)2Hunnicutt, Mike vs Notre Dame (Oct 27, 2012)2Hunnicutt, Mike at Texas Tech (Oct 06, 2012)2Hunnicutt, Mike at Texas Tech (Oct 06, 2012)2Hunnicutt, Mike at Texas Tech (Oct 06, 2012)2Punting Avg46.4Way, Tress at UTEP (Sept 1, 2012)2Long Punt7Way, Tress at Texas Tech (Oct 06, 2012)2Punts inside 205Way, Tress vs Notre Dame (Oct 27, 2012)2Long Punt Return90Brown, Justin vs Kansas (Oct 20, 2012)2Long Kickoff Return100Finch, Roy vs Kansas (Oct 20, 2012)3Sacks2.0McFarland, Jama vs FLORIDA A&M (Sep 08, 2012)3Ackles For Loss2.0Nelson, Corey vs Texas (Oct 13, 2012) | | 1 | Brown, Justin vs Texas (Oct 13, 2012) |
| 1Stills,Kenny vs Kansas (Oct 20, 2012)1Millard,Trey vs Kansas (Oct 20, 2012)Long Reception7373Millard,Trey vs Texas (Oct 13, 2012)Field Goals22Hunnicutt,Mike vs Kansas State (Sep 22, 2012)2Hunnicutt,Mike at Texas Tech (Oct 06, 2012)2Hunnicutt,Mike vs Texas (Oct 13, 2012)2Hunnicutt,Mike vs Texas (Oct 13, 2012)2Hunnicutt,Mike vs Notre Dame (Oct 27, 2012)2Hunnicutt,Mike at Texas Tech (Oct 06, 2012)2Hunnicutt,Mike at Texas Tech (Oct 06, 2012)Punts77Way,Tress at UTEP (Sept 1, 2012)Punting Avg46.446.4Way,Tress at Texas Tech (Oct 06, 2012)Punts inside 2055Way,Tress vs Notre Dame (Oct 27, 2012)Long Punt Return909Brown, Justin vs Kansas (Oct 20, 2012)10Finch,Roy vs Kansas (Oct 20, 2012)11Jefferson,Tony vs Kansas State (Sep 22, 2012)12Sacks2.02.0Nelson,Corey vs Texas (Oct 13, 2012) | | 1 | Millard,Trey vs Texas (Oct 13, 2012) |
| 1Millard, Trey vs Kansas (Oct 20, 2012)Long Reception73Millard, Trey vs Texas (Oct 13, 2012)Field Goals2Hunnicutt, Mike vs Kansas State (Sep 22, 2012)2Hunnicutt, Mike at Texas Tech (Oct 06, 2012)2Hunnicutt, Mike vs Texas (Oct 13, 2012)2Hunnicutt, Mike vs Texas (Oct 13, 2012)2Hunnicutt, Mike vs Notre Dame (Oct 27, 2012)Long Field Goal4242Hunnicutt, Mike at Texas Tech (Oct 06, 2012)Punts77Way, Tress at UTEP (Sept 1, 2012)Punting Avg46.446.4Way, Tress at UTEP (Sept 1, 2012)Long Punt717Way, Tress at Texas Tech (Oct 06, 2012)Punts inside 2055Way, Tress vs Notre Dame (Oct 27, 2012)Long Punt Return909Brown, Justin vs Kansas (Oct 20, 2012)Long Kickoff Return100100Finch, Roy vs Kansas (Oct 20, 2012)Tackles1414Jefferson, Tony vs Kansas State (Sep 22, 2012)Sacks2.02.0Nelson, Corey vs Texas (Oct 13, 2012) | | 1 | Shepard, S. vs Kansas (Oct 20, 2012) |
| Long Reception73Millard, Trey vs Texas (Oct 13, 2012)Field Goals2Hunnicutt, Mike vs Kansas State (Sep 22, 2012)2Hunnicutt, Mike at Texas Tech (Oct 06, 2012)2Hunnicutt, Mike vs Texas (Oct 13, 2012)2Hunnicutt, Mike vs Texas (Oct 13, 2012)2Hunnicutt, Mike vs Notre Dame (Oct 27, 2012)Long Field Goal4242Hunnicutt, Mike at Texas Tech (Oct 06, 2012)Punts77Way, Tress at UTEP (Sept 1, 2012)Punting Avg46.446.4Way, Tress at Texas Tech (Oct 06, 2012)Punts inside 2055Way, Tress at Texas Tech (Oct 06, 2012)Punts inside 2056Way, Tress vs Notre Dame (Oct 27, 2012)Long Punt Return9090Brown, Justin vs Kansas (Oct 20, 2012)Long Kickoff Return100100Finch, Roy vs Kansas (Oct 20, 2012)Tackles1414Jefferson, Tony vs Kansas State (Sep 22, 2012)Sacks2.02.0Nelson, Corey vs Texas (Oct 13, 2012) | | 1 | Stills,Kenny vs Kansas (Oct 20, 2012) |
| Field Goals2Hunnicutt,Mike vs Kansas State (Sep 22, 2012)2Hunnicutt,Mike at Texas Tech (Oct 06, 2012)2Hunnicutt,Mike vs Texas (Oct 13, 2012)2Hunnicutt,Mike vs Notre Dame (Oct 27, 2012)Long Field Goal4242Hunnicutt,Mike at Texas Tech (Oct 06, 2012)Punts77Way,Tress at UTEP (Sept 1, 2012)Punting Avg46.444Way,Tress at UTEP (Sept 1, 2012)Long Punt7171Way,Tress at Texas Tech (Oct 06, 2012)Punts inside 2055Way,Tress vs Notre Dame (Oct 27, 2012)Long Punt Return9090Brown, Justin vs Kansas (Oct 20, 2012)Long Kickoff Return100100Finch,Roy vs Kansas (Oct 20, 2012)11Jefferson,Tony vs Kansas State (Sep 22, 2012)12Sacks2.0McFarland,Jama vs FLORIDA A&M (Sep 08, 2012)2.0Nelson,Corey vs Texas (Oct 13, 2012) | | 1 | Millard,Trey vs Kansas (Oct 20, 2012) |
| 2Hunnicutt,Mike at Texas Tech (Oct 06, 2012)2Hunnicutt,Mike vs Texas (Oct 13, 2012)2Hunnicutt,Mike vs Notre Dame (Oct 27, 2012)Long Field Goal4242Hunnicutt,Mike at Texas Tech (Oct 06, 2012)Punts77Way,Tress at UTEP (Sept 1, 2012)Punting Avg46.446.4Way,Tress at UTEP (Sept 1, 2012)Long Punt717Way,Tress at Texas Tech (Oct 06, 2012)Punts inside 2055Way,Tress vs Notre Dame (Oct 27, 2012)Long Punt Return9090Brown, Justin vs Kansas (Oct 20, 2012)Long Kickoff Return100100Finch,Roy vs Kansas (Oct 20, 2012)Tackles1414Jefferson,Tony vs Kansas State (Sep 22, 2012)Sacks2.02.0Nelson,Corey vs Texas (Oct 13, 2012) | Long Reception | 73 | Millard,Trey vs Texas (Oct 13, 2012) |
| 2Hunnicutt, Mike vs Texas (Oct 13, 2012)2Hunnicutt, Mike vs Notre Dame (Oct 27, 2012)Long Field Goal42Hunnicutt, Mike at Texas Tech (Oct 06, 2012)Punts7Way, Tress at UTEP (Sept 1, 2012)Punting Avg46.4Way, Tress at UTEP (Sept 1, 2012)Long Punt71Way, Tress at Texas Tech (Oct 06, 2012)Punts inside 205Way, Tress vs Notre Dame (Oct 27, 2012)Long Punt Return90Brown, Justin vs Kansas (Oct 20, 2012)Long Kickoff Return100Finch, Roy vs Kansas (Oct 20, 2012)Tackles14Jefferson, Tony vs Kansas State (Sep 22, 2012)Sacks2.0McFarland, Jama vs FLORIDA A&M (Sep 08, 2012)Long Nelson, Corey vs Texas (Oct 13, 2012) | Field Goals | 2 | Hunnicutt,Mike vs Kansas State (Sep 22, 2012) |
| 2Hunnicutt, Mike vs Notre Dame (Oct 27, 2012)Long Field Goal42Hunnicutt, Mike at Texas Tech (Oct 06, 2012)Punts7Way, Tress at UTEP (Sept 1, 2012)Punting Avg46.4Way, Tress at UTEP (Sept 1, 2012)Long Punt71Way, Tress at Texas Tech (Oct 06, 2012)Punts inside 205Way, Tress vs Notre Dame (Oct 27, 2012)Long Punt Return90Brown, Justin vs Kansas (Oct 20, 2012)Long Kickoff Return100Finch, Roy vs Kansas (Oct 20, 2012)Tackles14Jefferson, Tony vs Kansas State (Sep 22, 2012)Sacks2.0McFarland, Jama vs FLORIDA A&M (Sep 08, 2012)Long Kickoff For Loss2.0Nelson, Corey vs Texas (Oct 13, 2012) | | | Hunnicutt, Mike at Texas Tech (Oct 06, 2012) |
| Long Field Goal42Hunnicutt, Mike at Texas Tech (Oct 06, 2012)Punts7Way, Tress at UTEP (Sept 1, 2012)Punting Avg46.4Way, Tress at UTEP (Sept 1, 2012)Long Punt71Way, Tress at Texas Tech (Oct 06, 2012)Punts inside 205Way, Tress vs Notre Dame (Oct 27, 2012)Long Punt Return90Brown, Justin vs Kansas (Oct 20, 2012)Long Kickoff Return100Finch, Roy vs Kansas (Oct 20, 2012)Tackles14Jefferson, Tony vs Kansas State (Sep 22, 2012)Sacks2.0McFarland, Jama vs FLORIDA A&M (Sep 08, 2012)Tackles For Loss2.0Nelson, Corey vs Texas (Oct 13, 2012) | | 2 | Hunnicutt,Mike vs Texas (Oct 13, 2012) |
| Punts7Way,Tress at UTEP (Sept 1, 2012)Punting Avg46.4Way,Tress at UTEP (Sept 1, 2012)Long Punt71Way,Tress at Texas Tech (Oct 06, 2012)Punts inside 205Way,Tress vs Notre Dame (Oct 27, 2012)Long Punt Return90Brown, Justin vs Kansas (Oct 20, 2012)Long Kickoff Return100Finch,Roy vs Kansas (Oct 20, 2012)Tackles14Jefferson,Tony vs Kansas State (Sep 22, 2012)Sacks2.0McFarland,Jama vs FLORIDA A&M (Sep 08, 2012)Tackles For Loss2.0Nelson,Corey vs Texas (Oct 13, 2012) | | 2 | Hunnicutt, Mike vs Notre Dame (Oct 27, 2012) |
| Punting Avg46.4Way,Tress at UTEP (Sept 1, 2012)Long Punt71Way,Tress at Texas Tech (Oct 06, 2012)Punts inside 205Way,Tress vs Notre Dame (Oct 27, 2012)Long Punt Return90Brown, Justin vs Kansas (Oct 20, 2012)Long Kickoff Return100Finch,Roy vs Kansas (Oct 20, 2012)Tackles14Jefferson,Tony vs Kansas State (Sep 22, 2012)Sacks2.0McFarland,Jama vs FLORIDA A&M (Sep 08, 2012)Tackles For Loss2.0Nelson,Corey vs Texas (Oct 13, 2012) | Long Field Goal | 42 | |
| Long Punt71Way, Tress at Texas Tech (Oct 06, 2012)Punts inside 205Way, Tress vs Notre Dame (Oct 27, 2012)Long Punt Return90Brown, Justin vs Kansas (Oct 20, 2012)Long Kickoff Return100Finch, Roy vs Kansas (Oct 20, 2012)Tackles14Jefferson, Tony vs Kansas State (Sep 22, 2012)Sacks2.0McFarland, Jama vs FLORIDA A&M (Sep 08, 2012)Tackles For Loss2.0McFarland, Jama vs FLORIDA A&M (Sep 08, 2012)2.0Nelson, Corey vs Texas (Oct 13, 2012) | Punts | 7 | |
| Punts inside 205Way,Tress vs Notre Dame (Oct 27, 2012)Long Punt Return90Brown, Justin vs Kansas (Oct 20, 2012)Long Kickoff Return100Finch,Roy vs Kansas (Oct 20, 2012)Tackles14Jefferson,Tony vs Kansas State (Sep 22, 2012)Sacks2.0McFarland,Jama vs FLORIDA A&M (Sep 08, 2012)Tackles For Loss2.0McFarland,Jama vs FLORIDA A&M (Sep 08, 2012)2.0Nelson,Corey vs Texas (Oct 13, 2012) | Punting Avg | 46.4 | |
| Long Punt Return90Brown, Justin vs Kansas (Oct 20, 2012)Long Kickoff Return100Finch,Roy vs Kansas (Oct 20, 2012)Tackles14Jefferson,Tony vs Kansas State (Sep 22, 2012)Sacks2.0McFarland,Jama vs FLORIDA A&M (Sep 08, 2012)Tackles For Loss2.0McFarland,Jama vs FLORIDA A&M (Sep 08, 2012)2.0Nelson,Corey vs Texas (Oct 13, 2012) | Long Punt | 71 | 3 |
| Long Kickoff Return100Finch, Roy vs Kansas (Oct 20, 2012)Tackles14Jefferson, Tony vs Kansas State (Sep 22, 2012)Sacks2.0McFarland, Jama vs FLORIDA A&M (Sep 08, 2012)Tackles For Loss2.0McFarland, Jama vs FLORIDA A&M (Sep 08, 2012)2.0Nelson, Corey vs Texas (Oct 13, 2012) | Punts inside 20 | | 5 . . . |
| Tackles14Jefferson, Tony vs Kansas State (Sep 22, 2012)Sacks2.0McFarland, Jama vs FLORIDA A&M (Sep 08, 2012)Tackles For Loss2.0McFarland, Jama vs FLORIDA A&M (Sep 08, 2012)2.0Nelson, Corey vs Texas (Oct 13, 2012) | 5 | | |
| Sacks2.0McFarland, Jama vs FLORIDA A&M (Sep 08, 2012)Tackles For Loss2.0McFarland, Jama vs FLORIDA A&M (Sep 08, 2012)2.0Nelson, Corey vs Texas (Oct 13, 2012) | Long Kickoff Return | 100 | |
| Tackles For Loss2.0McFarland, Jama vs FLORIDA A&M (Sep 08, 2012)2.0Nelson, Corey vs Texas (Oct 13, 2012) | Tackles | | Jefferson,Tony vs Kansas State (Sep 22, 2012) |
| 2.0 Nelson, Corey vs Texas (Oct 13, 2012) | | | McFarland, Jama vs FLORIDA A&M (Sep 08, 2012) |
| | Tackles For Loss | | |
| 2.0 Wort.Tom vs Kansas (Oct 20, 2012) | | | |
| · · | | 2.0 | Wort,Tom vs Kansas (Oct 20, 2012) |
| Interceptions 2 Harris, Javon vs Kansas (Oct 20, 2012) | Interceptions | 2 | Harris, Javon vs Kansas (Oct 20, 2012) |

TEAM GAME HIGHS

| Rushes | 51 | vs Texas (Oct 13, 2012) |
|------------------|------|--------------------------------|
| Yards Rushing | 349 | vs FLORIDA A&M (Sep 08, 2012) |
| Yards Per Rush | 8.5 | vs FLORIDA A&M (Sep 08, 2012) |
| TD Rushes | 8 | vs FLORIDA A&M (Sep 08, 2012) |
| Pass attempts | 52 | vs Notre Dame (Oct 27, 2012) |
| Pass completions | 36 | vs Notre Dame (Oct 27, 2012) |
| Yards Passing | 364 | vs Notre Dame (Oct 27, 2012) |
| Yards Per Pass | 9.5 | vs FLORIDA A&M (Sep 08, 2012) |
| TD Passes | 3 | vs Kansas (Oct 20, 2012) |
| Total Plays | 90 | vs Texas (Oct 13, 2012) |
| Total Offense | 677 | vs Texas (Oct 13, 2012) |
| Yards Per Play | 8.9 | vs FLORIDA A&M (Sep 08, 2012) |
| Points | 69 | vs FLORIDA A&M (Sep 08, 2012) |
| Sacks By | 5 | vs FLORIDA A&M (Sep 08, 2012) |
| First Downs | 33 | vs FLORIDA A&M (Sep 08, 2012) |
| Penalties | 8 | vs FLORIDA A&M (Sep 08, 2012) |
| | 8 | vs Texas (Oct 13, 2012) |
| Penalty Yards | 80 | vs FLORIDA A&M (Sep 08, 2012) |
| Turnovers | 3 | vs Kansas State (Sep 22, 2012) |
| Interceptions By | 3 | at Texas Tech (Oct 06, 2012) |
| Punts | 8 | at UTEP (Sept 1, 2012) |
| Punting Avg | 45.2 | at Texas Tech (Oct 06, 2012) |
| Long Punt | 71 | at Texas Tech (Oct 06, 2012) |
| Punts inside 20 | 5 | vs Notre Dame (Oct 27, 2012) |
| Long Punt Return | 90 | vs Kansas (Oct 20, 2012) |

OPPONENT INDIVIDUAL GAME HIGHS

| Rushes | 28 | Sims, James, vs Kansas (Oct 20, 2012) |
|---------------------|------|---|
| Yards Rushing | 177 | JEFFERY, Nathan, at UTEP (Sept 1, 2012) |
| TD Rushes | 1 | Klein, Collin, vs Kansas State (Sep 22, 2012) |
| TD Rushes | 1 | Hubert, John, vs Kansas State (Sep 22, 2012) |
| | 1 | Foster, SaDale, at Texas Tech (Oct 06, 2012) |
| | 1 | Williams, Kenny, at Texas Tech (Oct 06, 2012) |
| | | |
| | 1 | Sims, James, vs Kansas (Oct 20, 2012) |
| | 1 | GOLSON, vs Notre Dame (Oct 27, 2012) |
| | 1 | RIDDICK, vs Notre Dame (Oct 27, 2012) |
| Long Duch | 1 | WOOD, C., vs Notre Dame (Oct 27, 2012) |
| Long Rush | 71 | JEFFERY, Nathan, at UTEP (Sept 1, 2012) |
| Pass attempts | 36 | Doege, Seth, at Texas Tech (Oct 06, 2012) |
| Pass completions | 22 | Doege, Seth, at Texas Tech (Oct 06, 2012) |
| Yards Passing | 203 | Doege, Seth, at Texas Tech (Oct 06, 2012) |
| TD Passes | 2 | McCoy, Case, vs Texas (Oct 13, 2012) |
| Long Pass | 75 | FLEMING, Damien, vs FLORIDA A&M (Sep 08, 2012) |
| Receptions | 5 | FELIX, Admasen, vs FLORIDA A&M (Sep 08, 2012) |
| | 5 | Moore, Darrin, at Texas Tech (Oct 06, 2012) |
| | 5 | Davis, Mike, vs Texas (Oct 13, 2012) |
| | 5 | JONES, TJ, vs Notre Dame (Oct 27, 2012) |
| Yards Receiving | 118 | HARVEY, Travis, vs FLORIDA A&M (Sep 08, 2012) |
| TD Receptions | 1 | HARVEY,Travis, vs FLORIDA A&M (Sep 08, 2012) |
| | 1 | Davis, Mike, vs Texas (Oct 13, 2012) |
| | 1 | Harris, John, vs Texas (Oct 13, 2012) |
| Long Reception | 75 | HARVEY,Travis, vs FLORIDA A&M (Sep 08, 2012) |
| Field Goals | 3 | BRINDZA, vs Notre Dame (Oct 27, 2012) |
| Long Field Goal | 46 | VARNADORE, Chase, vs FLORIDA A&M (Sep 08, 2012) |
| | 46 | BRINDZA, vs Notre Dame (Oct 27, 2012) |
| Punts | 10 | HOLDREN,Branden, vs FLORIDA A&M (Sep 08, 2012) |
| Punting Avg | 49.6 | King, Alex, vs Texas (Oct 13, 2012) |
| Long Punt | 67 | CAMPBELL, Ian, at UTEP (Sept 1, 2012) |
| Punts inside 20 | 5 | Doerr, Ryan, vs Kansas State (Sep 22, 2012) |
| Long Punt Return | 26 | EDWARDS, M., at UTEP (Sept 1, 2012) |
| Long Kickoff Return | 34 | Goodwin, Marqui, vs Texas (Oct 13, 2012) |
| Tackles | 13 | PILLOW, Jonathan, vs FLORIDA A&M (Sep 08, 2012) |
| Sacks | 1.0 | ROBERTSON, Roy, at UTEP (Sept 1, 2012) |
| | 1.0 | LITTLE, DeAndre, at UTEP (Sept 1, 2012) |
| | 1.0 | REED, Germard, at UTEP (Sept 1, 2012) |
| | 1.0 | JACKSON,Bobby, vs FLORIDA A&M (Sep 08, 2012) |
| | 1.0 | MAYES, Frances, vs FLORIDA A&M (Sep 08, 2012) |
| | 1.0 | SCOTT, Padric, vs FLORIDA A&M (Sep 08, 2012) |
| | 1.0 | Tuggle, Justin, vs Kansas State (Sep 22, 2012) |
| | 1.0 | Boyd, Javonta, vs Kansas State (Sep 22, 2012) |
| | 1.0 | Moore, Brandon, vs Texas (Oct 13, 2012) |
| | 1.0 | Goodman, Ben, vs Kansas (Oct 20, 2012) |
| | 1.0 | TE'O, vs Notre Dame (Oct 27, 2012) |
| | 1.0 | SHEMBO, vs Notre Dame (Oct 27, 2012) |
| Tackles For Loss | 3.0 | Douglas, Corne., at Texas Tech (Oct 06, 2012) |
| Interceptions | 1 | ROBERTS, Devan, vs FLORIDA A&M (Sep 08, 2012) |
| | 1 | Zimmerman, Ty, vs Kansas State (Sep 22, 2012) |
| | 1 | Byndom, Carring, vs Texas (Oct 13, 2012) |
| | 1 | TE'O, vs Notre Dame (Oct 27, 2012) |
| | | |

OPPONENT TEAM GAME HIGHS

| Rushes | 58 | vs Kansas (Oct 20, 2012) |
|------------------|------|--------------------------------|
| Yards Rushing | 215 | vs Notre Dame (Oct 27, 2012) |
| Yards Per Rush | 5.8 | at UTEP (Sept 1, 2012) |
| TD Rushes | 3 | vs Notre Dame (Oct 27, 2012) |
| Pass attempts | 41 | at Texas Tech (Oct 06, 2012) |
| Pass completions | 26 | at Texas Tech (Oct 06, 2012) |
| Yards Passing | 271 | at Texas Tech (Oct 06, 2012) |
| Yards Per Pass | 7.1 | vs Kansas State (Sep 22, 2012) |
| TD Passes | 2 | vs Texas (Oct 13, 2012) |
| Total Plays | 86 | vs Kansas (Oct 20, 2012) |
| Total Offense | 403 | vs Notre Dame (Oct 27, 2012) |
| Yards Per Play | 6.1 | vs Notre Dame (Oct 27, 2012) |
| Points | 30 | vs Notre Dame (Oct 27, 2012) |
| Sacks By | 3 | at UTEP (Sept 1, 2012) |
| | 3 | vs FLORIDA A&M (Sep 08, 2012) |
| First Downs | 21 | at Texas Tech (Oct 06, 2012) |
| Penalties | 6 | at UTEP (Sept 1, 2012) |
| | 6 | vs FLORIDA A&M (Sep 08, 2012) |
| Penalty Yards | 50 | vs FLORIDA A&M (Sep 08, 2012) |
| Turnovers | 3 | at Texas Tech (Oct 06, 2012) |
| | 3 | vs Texas (Oct 13, 2012) |
| | 3 | vs Kansas (Oct 20, 2012) |
| Interceptions By | 1 | vs FLORIDA A&M (Sep 08, 2012) |
| | 1 | vs Kansas State (Sep 22, 2012) |
| | 1 | vs Texas (Oct 13, 2012) |
| | 1 | vs Notre Dame (Oct 27, 2012) |
| Punts | 10 | vs FLORIDA A&M (Sep 08, 2012) |
| Punting Avg | 49.6 | vs Texas (Oct 13, 2012) |
| Long Punt | 67 | at UTEP (Sept 1, 2012) |
| Punts inside 20 | 5 | vs Kansas State (Sep 22, 2012) |
| Long Punt Return | 26 | at UTEP (Sept 1, 2012) |

2012 Oklahoma Football Oklahoma Rushing/Receiving Game-by-Game (as of Oct 27, 2012) All games

| RUSHING | No-Yds/TD | UTEP | FAMU | KSU | TTU | UT | KU | ND |
|-----------------|-----------|----------|----------|---------|---------|----------|--------|----------|
| Williams, Damie | 87-581/7 | 10-103/1 | 10-156/4 | 10-34/0 | 14-48/0 | 22-167/1 | 8-44/1 | 13-29/0 |
| Whaley,Dom | 38-241/1 | 11-54/0 | 10-63/1 | 9-51/0 | 2-22/0 | 6-51/0 | DNP | DNP |
| Clay, Brennan | 30-215/3 | 6-26/0 | 8-62/2 | 2-15/0 | 1-2/0 | 8-59/1 | 4-47/0 | 1-4/0 |
| Millard, Trey | 17-120/0 | 2-6/0 | 2-30/0 | 11/0 | 4-19/0 | 3-45/0 | 2-10/0 | 3-11/0 |
| Bell,Blake | 36-84/9 | 4-26/0 | 52/0 | 22/1 | 7-17/2 | 11-31/4 | 3-8/1 | 4-6/1 |
| Finch,Roy | 6-61/1 | - | 5-50/1 | 1-11/0 | - | - | - | - |
| Stills,Kenny | 2-22/0 | 1-9/0 | - | - | 1-13/0 | - | - | - |
| team | 119/0 | - | DNP | DNP | DNP | - | DNP | 119/0 |
| Jones,Landry | 1092/0 | 319/0 | 110/0 | 221/0 | - | 110/0 | 116/0 | 216/0 |
| | | | | | | | | |
| RECEIVING | No-Yds/TD | UTEP | FAMU | KSU | TTU | UT | KU | ND |
| Stills,Kenny | 45-557/4 | 6-121/1 | 10-120/1 | 6-60/0 | 7-43/1 | 3-37/0 | 6-90/1 | 7-86/0 |
| Brown, Justin | 28-347/2 | 4-32/0 | 2-55/0 | 6-48/0 | 3-19/1 | 5-73/1 | 4-72/0 | 4-48/0 |
| Saunders, Jalen | 20-269/0 | DNP | DNP | DNP | DNP | 2-54/0 | 3-34/0 | 15-181/0 |
| Shepard, S. | 20-267/2 | - | 3-48/0 | 7-108/1 | 4-41/0 | 2-9/0 | 3-46/1 | 1-15/0 |
| Millard, Trey | 15-209/2 | 2-19/0 | - | 2-1/0 | 2-26/0 | 5-119/1 | 2-36/1 | 2-8/0 |
| Williams, Damie | 16-172/0 | - | - | 2-20/0 | 6-82/0 | 1-10/0 | 2-22/0 | 5-38/0 |
| Metoyer, Trey | 13-108/1 | 4-21/0 | 3-30/1 | 3-39/0 | - | 2-14/0 | 1-4/0 | DNP |
| Green, Brannon | 3-45/1 | 1-18/1 | 1-18/0 | 1-9/0 | - | - | - | - |
| Neal, Durron | 2-38/0 | - | - | DNP | 2-38/0 | - | - | DNP |
| Clay,Brennan | 6-32/0 | 1-10/0 | 1-11/0 | 1-14/0 | - | - | 1-9/0 | 212/0 |
| Bester, L. | 3-29/0 | - | 1-6/0 | - | 1-10/0 | 1-13/0 | - | - |
| Whaley,Dom | 4-14/0 | 3-1/0 | 1-13/0 | - | - | - | DNP | DNP |
| Musil,Marshall | 1-12/0 | - | 1-12/0 | DNP | DNP | DNP | DNP | DNP |
| Finch,Roy | 1-5/0 | - | - | - | - | 1-5/0 | - | - |
| | | | | | | | | |

2012 Oklahoma Football Oklahoma Passing Game-by-Game (as of Oct 27, 2012) All games

| #12 Jones,Landry | Comp | Att | Int | Pct | Yards | TD I | ong | Sacked | Effic |
|------------------|------|-----|-----|-------|-------|------|------|--------|--------|
| UTEP | 21 | 36 | 0 | 58.3 | 222 | 2 | 68 | 3-19 | 128.47 |
| FLORIDA A&M | 19 | 28 | 1 | 67.9 | 252 | 2 | 46 | 1-10 | 159.89 |
| Kansas State | 28 | 43 | 1 | 65.1 | 299 | 1 | 27 | 2-20 | 126.55 |
| Texas Tech | 25 | 40 | 0 | 62.5 | 259 | 2 | 38 | 0-0 | 133.39 |
| Texas | 21 | 37 | 1 | 56.8 | 321 | 2 | 73 | 1-10 | 142.06 |
| Kansas | 20 | 29 | 0 | 69.0 | 300 | 3 | 44 | 1-16 | 190.00 |
| Notre Dame | 35 | 51 | 1 | 68.6 | 356 | 0 | 35 | 2-16 | 123.34 |
| TOTALS | 169 | 264 | 4 | 64.0 | 2009 | 12 | 73 | 10-91 | 139.91 |
| | | | | | | | | | |
| #10 Bell,Blake | Comp | Att | Int | Pct | Yards | TD I | _ong | Sacked | Effic |
| FLORIDA A&M | 4 | 5 | 0 | 80.0 | 61 | 0 | 28 | 2-14 | 182.48 |
| Texas | 1 | 2 | 0 | 50.0 | 13 | 0 | 13 | 0-0 | 104.60 |
| Kansas | 2 | 5 | 0 | 40.0 | 13 | 0 | 9 | 0-0 | 61.84 |
| Notre Dame | 1 | 1 | 0 | 100.0 | 8 | 0 | 8 | 0-0 | 167.20 |
| TOTALS | 8 | 13 | 0 | 61.5 | 95 | 0 | 28 | 2-14 | 122.92 |

2012 Oklahoma Football Oklahoma Total Tackles Game-by-Game (as of Oct 27, 2012) All games

| Total Tackles | UA-A | Total | UTEP | FAMU | KSU | TTU | UT | KU | ND |
|---------------------------------------|-------|-------|------|------|-----|-----|-----|-----|-----|
| Jefferson, Tony | 36-23 | 59 | 3-7 | 0-1 | 8-6 | 4-1 | 5-2 | 7-4 | 9-2 |
| Harris, Javon | 21-15 | 36 | 4-4 | 3-1 | 7-5 | 2-0 | 1-3 | 2-2 | 2-0 |
| Colvin, Aaron | 22-12 | 34 | 1-5 | 1-1 | 5-1 | 6-0 | - | 3-1 | 6-4 |
| Nelson,Corey | 16-16 | 32 | 0-4 | 2-1 | 3-1 | 6-0 | 2-0 | 0-4 | 3-6 |
| Wort,Tom | 13-19 | 32 | 1-6 | 3-2 | 1-3 | 1-0 | 2-0 | 2-5 | 3-3 |
| Hurst, Demontre | 21-8 | 29 | 1-2 | 3-0 | 4-1 | 3-0 | 1-3 | 3-1 | 6-1 |
| Ndulue,Chuka | 13-13 | 26 | 2-5 | 1-1 | 1-3 | 4-0 | 1-0 | 3-3 | 1-1 |
| Washington, R.J. | 11-14 | 25 | 2-4 | 0-3 | 1-1 | 5-0 | 0-1 | 2-3 | 1-2 |
| Franklin, Aaron | 14-5 | 19 | - | 5-1 | 1-1 | 3-1 | 1-1 | 4-1 | - |
| McFarland, Jama | 7-10 | 17 | 0-3 | 2-1 | 2-3 | - | 2-1 | 1-2 | - |
| Lynn,Gabe | 12-5 | 17 | 1-2 | 1-0 | 3-0 | 2-1 | 2-1 | 1-0 | 2-1 |
| King,David | 6-10 | 16 | 1-3 | 1-0 | 2-2 | - | 1-0 | 0-3 | 1-2 |
| Wilson, Julian | 10-6 | 16 | 1-1 | 0-1 | 0-2 | 5-1 | 2-0 | 2-1 | - |
| Walker,Casey | 5-10 | 15 | DNP | DNP | 0-2 | 1-0 | 1-1 | 3-3 | 0-4 |
| Bird, Jaydan | 6-9 | 15 | 0-3 | 2-1 | - | - | 1-2 | 2-3 | 1-0 |
| Shannon, Frank | 9-5 | 14 | - | 1-2 | DNP | 5-1 | 1-0 | 2-2 | - |
| Harris,Lamar | 9-3 | 12 | 1-0 | 1-1 | - | 1-0 | 2-0 | 3-2 | 1-0 |
| Favors, Rashod | 4-6 | 10 | 0-4 | 0-1 | - | - | 1-0 | 3-1 | DNP |
| Paulsen, Jesse | 7-2 | 9 | - | 3-0 | - | 1-0 | 2-1 | 0-1 | 1-0 |
| Phillips, J. | 5-2 | 7 | - | 3-0 | - | - | - | 2-2 | DNP |
| Striker, Eric | 3-3 | 6 | - | - | - | - | - | 3-3 | |
| Anderson, M. | 5-0 | 5 | - | 3-0 | DNP | 1-0 | 1-0 | DNP | DNP |
| Onuoha, Mike | 1-3 | 4 | DNP | 0-1 | DNP | - | 1-0 | 0-2 | DNP |
| Millard, Trey | 1-3 | 4 | 0-2 | 1-1 | - | - | - | - | - |
| Lindley, P.L. | 3-1 | 4 | DNP | - | DNP | 2-0 | - | 1-1 | - |
| Ibiloye, Joseph | 0-3 | 3 | 0-1 | - | - | 0-1 | - | 0-1 | - |
| Williams, Damon | 1-1 | 2 | DNP | DNP | DNP | DNP | DNP | 1-1 | DNP |
| Bester, L. | 1-1 | 2 | - | - | - | - | 1-0 | - | 0-1 |
| Stills,Kenny | 2-0 | 2 | - | 1-0 | 1-0 | - | - | - | - |
| Everett, Kass | 2-0 | 2 | 1-0 | - | DNP | - | - | 1-0 | DNP |
| Simon, Gary | 2-0 | 2 | DNP | 1-0 | DNP | 1-0 | | DNP | DNP |
| Hunnicutt,Mike | 2-0 | 2 | 1-0 | - | - | - | 1-0 | - | - |
| Tapper, Charles | 0-2 | 2 | - | | DNP | - | - | 0-2 | DNP |
| O'Hara, Patrick | 0-1 | 1 | - | - | 0-1 | - | DNP | DNP | DNP |
| Way, Tress | 1-0 | 1 | 1-0 | | - | | - | - | |
| Finch, Roy | 1-0 | 1 | - | - | - | 1-0 | - | - | - |
| McGee,Stacy | 0-1 | 1 | DNP | DNP | DNP | DNP | DNP | DNP | 0-1 |
| · · · · · · · · · · · · · · · · · · · | - | - | | | | | | | - |

2012 Oklahoma Football Oklahoma Sacks Game-by-Game (as of Oct 27, 2012) All games

| SACKS | UA-A | Total | UTEP | FAMU | KSU | TTU | UT | KU | ND |
|-----------------|------|-------|-------|-------|-----|--------|-------|--------|-------|
| Ndulue,Chuka | 2-1 | 2.5 | 0.5-2 | 1.0-1 | - | - | - | 1.0-2 | - |
| McFarland, Jama | 2-0 | 2.0 | - | 2.0-9 | - | - | - | - | - |
| King,David | 2-0 | 2.0 | 1.0-0 | - | - | - | 1.0-5 | - | - |
| Favors, Rashod | 1-1 | 1.5 | 0.5-3 | - | - | - | - | 1.0-8 | DNP |
| Anderson, M. | 1-0 | 1.0 | - | 1.0-4 | DNP | - | - | DNP | DNP |
| Franklin, Aaron | 1-0 | 1.0 | - | 1.0-8 | - | - | - | - | - |
| Shannon, Frank | 1-0 | 1.0 | - | - | DNP | 1.0-10 | - | - | - |
| Wort,Tom | 1-0 | 1.0 | - | - | - | - | - | 1.0-11 | - |
| Nelson,Corey | 1-0 | 1.0 | - | - | - | 1.0-8 | - | - | - |
| Hurst, Demontre | 1-0 | 1.0 | - | - | - | - | - | - | 1.0-2 |
| | | | | | | | | | |

2012 Oklahoma Football Oklahoma Tackle For Loss Game-by-Game (as of Oct 27, 2012) All games

| TACKLES FOR LOSS | UA-A | Total | UTEP | FAMU | KSU | TTU | UT | KU | ND |
|------------------|------|-------|-------|-------|-------|--------|-------|--------|-------|
| McFarland, Jama | 4-0 | 4.0 | - | 2.0-9 | 1.0-1 | - | - | 1.0-3 | - |
| Ndulue,Chuka | 3-1 | 3.5 | 0.5-2 | 1.0-1 | - | 1.0-1 | - | 1.0-2 | - |
| Nelson,Corey | 3-1 | 3.5 | - | - | 0.5-1 | 1.0-8 | 2.0-4 | - | - |
| Wort,Tom | 3-1 | 3.5 | 1.0-5 | 0.5-1 | - | - | - | 2.0-13 | - |
| Anderson, M. | 2-0 | 2.0 | - | 1.0-4 | DNP | - | 1.0-1 | DNP | DNP |
| Jefferson, Tony | 1-2 | 2.0 | - | - | 0.5-0 | - | 1.5-3 | - | - |
| Walker,Casey | 1-1 | 1.5 | DNP | DNP | - | - | 1.0-4 | - | 0.5-1 |
| Lynn,Gabe | 1-1 | 1.5 | 1.5-2 | - | - | - | - | - | - |
| Favors, Rashod | 1-1 | 1.5 | 0.5-3 | - | - | - | - | 1.0-8 | DNP |
| Washington, R.J. | 1-1 | 1.5 | - | 0.5-0 | - | 1.0-6 | - | - | - |
| King,David | 1-1 | 1.5 | 0.5-1 | - | - | - | 1.0-5 | - | - |
| Hurst, Demontre | 1-0 | 1.0 | - | - | - | - | - | - | 1.0-2 |
| Everett, Kass | 1-0 | 1.0 | - | - | DNP | - | - | 1.0-2 | DNP |
| Wilson, Julian | 1-0 | 1.0 | - | - | - | 1.0-2 | - | - | - |
| Harris, Javon | 1-0 | 1.0 | 1.0-4 | - | - | - | - | - | - |
| Franklin,Aaron | 1-0 | 1.0 | - | 1.0-8 | - | - | - | - | - |
| Shannon, Frank | 1-0 | 1.0 | - | - | DNP | 1.0-10 | - | - | - |
| Colvin, Aaron | 0-1 | 0.5 | - | - | - | - | - | - | 0.5-1 |
| Bird, Jaydan | 0-1 | 0.5 | - | - | - | - | 0.5-1 | - | - |

2012 Oklahoma Football Oklahoma Return Stats Game-by-Game (as of Oct 27, 2012) All games

| No-Yds | UTEP | FAMU | KSU | TTU | UT | KU | ND |
|--------|---|--|---|--|--|---|--|
| 16-304 | 3-30 | 3-102 | - | 13 | 5-67 | 4-108 | - |
| 1-0 | DNP | DNP | DNP | DNP | - | 1-0 | - |
| | | | | | | | |
| | | | KOLL | ** 11 | | | |
| No-Yds | UIEP | FAMU | KSU | 110 | UI | KU | ND |
| 10-267 | - | - | 2-69 | 1-13 | 3-96 | - | 4-89 |
| 6-214 | - | 3-87 | - | 1-15 | - | 2-112 | - |
| 1-13 | - | - | 1-13 | - | - | - | - |
| | | | | | | | |
| No-Yds | UTFP | FAMU | KSU | ттн | IJТ | КIJ | ND |
| | - | - | - | - | - | - | - |
| 2-6 | - | - | - | 1-6 | 1-0 | - | - |
| 1-13 | | | | 1-13 | - | - | |
| 1-14 | - | - | - | - | 1-14 | - | - |
| | | | | | | | |
| No-Yds | UTEP | FAMU | KSU | TTU | UT | КU | ND |
| | 16-304 1-0 No-Yds 10-267 6-214 1-13 No-Yds 4-62 2-6 1-13 1-14 | 16-304 3-30 1-0 DNP No-Yds UTEP 10-267 - 6-214 - 1-13 - No-Yds UTEP 4-62 - 2-6 - 1-13 - 1-13 - | 16-304 3-30 3-102 1-0 DNP DNP No-Yds UTEP FAMU 10-267 - - 6-214 - 3-87 1-13 - - No-Yds UTEP FAMU 4-62 - 1-1 2-6 - - 1-13 - - 1-14 - - | 16-304 3-30 3-102 - 1-0 DNP DNP DNP No-Yds UTEP FAMU KSU 10-267 - - 2-69 6-214 - 3-87 - 1-13 - - 1-13 No-Yds UTEP FAMU KSU 4-62 - 1-1 2-6 - - - 1-13 - - - 1-13 - - - 1-14 - - - | 16-304 3-30 3-102 - 13 1-0 DNP DNP DNP DNP No-Yds UTEP FAMU KSU TTU 10-267 - - 2-69 1-13 6-214 - 3-87 - 1-15 1-13 - - 1-13 - No-Yds UTEP FAMU KSU TTU 4-62 - 1-1 - 1-46 2-6 - - 1-6 1-13 - 1-13 - - 1-13 - - | 16-304 3-30 3-102 - 13 5-67 1-0 DNP DNP DNP DNP DNP - No-Yds UTEP FAMU KSU TTU UT 10-267 - - 2-69 1-13 3-96 6-214 - 3-87 - 1-15 - 1-13 - - 1-13 - - No-Yds UTEP FAMU KSU TTU UT 4-62 - 1-1 - 1-46 - 2-6 - - 1-16 1-0 1-13 - 1-13 - - 1-13 - 1-14 - 1-14 | 16-304 3-30 3-102 - 13 5-67 4-108 1-0 DNP DNP DNP DNP DNP - 1-0 No-Yds UTEP FAMU KSU TTU UT KU 10-267 - - 2-69 1-13 3-96 - 6-214 - 3-87 - 1-15 - 2-112 1-13 - - 1-13 - - - No-Yds UTEP FAMU KSU TTU UT KU 4-62 - 1-1 - 1-46 - 2-15 2-6 - - 1-6 1-0 - 1-13 - - 1-13 - - 1-14 - - - 1-14 - |

Walker,Casey 1-45 DNP DNP - - - 1-45 -

| ## | PLAYER | GP-GS | UTEP | FAMU | KSU | TTU | UT | KU | ND |
|----|-----------------|-------|-------|-------|-------|-------|-------|-------|-------|
| 15 | Allen,Drew | 2/- | | XXX | | | | XXX | |
| 77 | Anderson, M. | 4/- | XXX | XXX | | XXX | XXX | | |
| 10 | Bell,Blake | 7/- | XXX |
| 1B | Bester, L. | 7/- | XXX |
| 44 | Bird, Jaydan | 7/- | XXX |
| 87 | Bradley, Derric | 1/- | | XXX | | | | | |
| 19 | Brown, Justin | 7/7 | START |
| 2E | Carter, Seth | 1/- | | XXX | | | | | |
| 8D | Caudill, Don | 1/- | | XXX | | | | | |
| 24 | Clay,Brennan | 7/- | XXX |
| 14 | Colvin, Aaron | 7/7 | START |
| 56 | Darlington, Ty | 4/- | | XXX | | XXX | XXX | XXX | |
| 23 | Everett, Kass | 5/- | XXX | XXX | | XXX | XXX | XXX | |
| 72 | Farniok, Derek | 5/- | | XXX | | XXX | XXX | XXX | XXX |
| 1F | Favors,Rashod | 6/- | XXX | XXX | XXX | XXX | XXX | XXX | |
| 22 | Finch,Roy | 7/- | XXX |
| 25 | Franklin, Aaron | 7/- | XXX |
| 31 | Franklin, Dan | 7/- | XXX |
| 45 | Gastelum, Caleb | 3/- | XXX | XXX | | | | | XXX |
| 82 | Green, Brannon | 7/- | XXX |
| 85 | Grissom,Geneo | 6/- | | XXX | XXX | XXX | XXX | XXX | XXX |
| 30 | Harris, Javon | 7/7 | START |
| 1H | Harris,Lamar | 7/- | XXX |
| 39 | Hodgson, Nick | 1/- | | | | | | XXX | |
| 52 | Hughes, JP | 2/- | | XXX | | | XXX | | |
| 59 | Hughes, Nathan | 3/- | | XXX | | | XXX | | XXX |
| 18 | Hunnicutt,Mike | 7/- | XXX |
| 6 | Hurst, Demontre | 7/7 | START |
| 5 | Ibiloye,Joseph | 7/1 | START | XXX | XXX | XXX | XXX | XXX | XXX |
| 64 | Ikard,Gabe | 7/7 | START |
| 68 | Irwin, Bronson | 7/7 | START |
| 1 | Jefferson, Tony | 7/7 | START |
| 69 | Johnson, Lane | 7/7 | START |
| 12 | Jones,Landry | 7/7 | START |
| 54 | Kasitati, Nila | 4/- | XXX | XXX | XXX | XXX | | | |
| 90 | King, David | 7/7 | START |
| 40 | Lindley, P.L. | 5/- | | XXX | | XXX | XXX | XXX | XXX |
| 9 | Lynn,Gabe | 7/6 | XXX | START | START | START | START | START | START |
| 97 | McFarland, Jama | 7/7 | START |
| 92 | McGee,Stacy | 1/- | | | | | | | XXX |
| 88 | McNamara, T. | 2/1 | XXX | START | | | | | |
| 17 | Metoyer, Trey | 6/4 | START | START | START | START | XXX | XXX | |
| 33 | Millard, Trey | 7/3 | START | XXX | XXX | START | START | XXX | XXX |
| 32 | Musil, Marshall | 2/- | XXX | XXX | | | | | |
| 98 | Ndulue,Chuka | 7/5 | START | START | START | START | START | XXX | XXX |
| 13 | Neal, Durron | 5/- | XXX | XXX | | XXX | XXX | XXX | |
| 7 | Nelson,Corey | 7/6 | START | START | START | XXX | START | START | START |
| • | | | 0 | 0 | 0 | | 0 | 0 | 0 |

| ## | PLAYER | GP-GS | UTEP | FAMU | KSU | TTU | UT | KU | ND |
|----|------------------|-------|-------|-------|-------|-------|-------|-------|-------|
| 43 | O'Hara,Patrick | 4/- | XXX | XXX | XXX | XXX | | | |
| 84 | Onuoha, Mike | 4/- | | XXX | | XXX | XXX | XXX | |
| 42 | Paulsen, Jesse | 7/- | XXX |
| 94 | Peterson,T. | 1/- | | | | | | XXX | |
| 80 | Phillips, J. | 6/- | XXX | XXX | XXX | XXX | XXX | XXX | |
| 76 | Reed, Jake | 1/- | | | | | | XXX | |
| 48 | Ripkowski, A. | 6/1 | XXX | XXX | XXX | XXX | START | XXX | |
| 1A | Saunders, Jalen | 3/2 | | | | | XXX | START | START |
| 20 | Shannon, Frank | 6/- | XXX | XXX | | XXX | XXX | XXX | XXX |
| 74 | Shead,Adam | 7/7 | START |
| 3 | Shepard, S. | 7/3 | XXX | XXX | START | XXX | XXX | START | START |
| 27 | Simon, Gary | 3/- | | XXX | | XXX | XXX | | |
| 4 | Stills,Kenny | 7/7 | START |
| 41 | Striker, Eric | 7/- | XXX |
| 91 | Tapper, Charles | 5/- | XXX | XXX | | XXX | XXX | XXX | |
| 71 | Thompson, Tyrus | 7/- | XXX |
| 53 | Walker,Casey | 5/4 | | | START | XXX | START | START | START |
| 11 | Washington, R.J. | 7/5 | START | START | XXX | START | XXX | START | START |
| 36 | Way, Tress | 7/- | XXX |
| 8 | Whaley,Dom | 5/3 | START | START | START | XXX | XXX | | |
| 2W | Williams, Damie | 7/4 | XXX | XXX | XXX | START | START | START | START |
| 95 | Williams, Damon | 1/- | | | | | | XXX | |
| 79 | Williams, Daryl | 7/7 | START |
| 2 | Wilson, Julian | 7/1 | XXX | XXX | XXX | START | XXX | XXX | XXX |
| 50 | Woods,Austin | 7/- | XXX |
| 21 | Wort,Tom | 7/7 | START |

2012 Oklahoma Football Oklahoma By-Quarter Statistics (as of Oct 27, 2012) All games

3rd-Down Conversions

| Date | Opponent | | Score | Over | all | 1st Q | tr | 2nd (| Qtr | 3rd (| 2tr | 4th C | 0tr | Overtin | ne |
|--------------|---------------|---|-------|--------|------|-------|------|-------|-------|-------|-------|-------|-------|---------|-----|
| Sept 1, 2012 | at UTEP | W | 24-7 | 5-16 | 31.2 | 1-4 | 25.0 | 1-4 | 25.0 | 0-4 | 0.0 | 3-4 | 75.0 | | |
| Sep 08, 2012 | FLORIDA A&M | W | 69-13 | 7-10 | 70.0 | 0-2 | 0.0 | 4-5 | 80.0 | 1-1 | 100.0 | 2-2 | 100.0 | | |
| Sep 22, 2012 | KANSAS STATE | L | 19-24 | 4-10 | 40.0 | 1-3 | 33.3 | 1-3 | 33.3 | 0-1 | 0.0 | 2-3 | 66.7 | | |
| Oct 06, 2012 | at Texas Tech | W | 41-20 | 8-14 | 57.1 | 3-4 | 75.0 | 2-3 | 66.7 | 2-3 | 66.7 | 1-4 | 25.0 | | |
| Oct 13, 2012 | vs Texas | W | 63-21 | 11-18 | 61.1 | 2-4 | 50.0 | 5-6 | 83.3 | 2-5 | 40.0 | 2-3 | 66.7 | | |
| Oct 20, 2012 | KANSAS | W | 52-7 | 5-10 | 50.0 | 0-1 | 0.0 | 4-4 | 100.0 | 1-3 | 33.3 | 0-2 | 0.0 | | |
| Oct 27, 2012 | NOTRE DAME | L | 13-30 | 4-14 | 28.6 | 2-6 | 33.3 | 0-2 | 0.0 | 0-1 | 0.0 | 2-5 | 40.0 | | |
| | Oklahoma | | | 44-92 | 47.8 | 9-24 | 37.5 | 17-27 | 63.0 | 6-18 | 33.3 | 12-23 | 52.2 | 0-0 | 0.0 |
| | Opponents | | | 45-113 | 39.8 | 8-27 | 29.6 | 11-28 | 39.3 | 7-25 | 28.0 | 19-33 | 57.6 | 0-0 | 0.0 |

4th-Down Conversions

| Date | Opponent | | Score | Over | all | 1st (| 2tr | 2nd (| 2tr | 3rd (| Qtr | 4th Q | tr | Overtim | ne |
|--------------|---------------|---|-------|------|-------|-------|-------|-------|-----|-------|-------|-------|------|---------|-----|
| Sept 1, 2012 | at UTEP | W | 24-7 | 1-1 | 100.0 | 0-0 | 0.0 | 0-0 | 0.0 | 1-1 | 100.0 | 0-0 | 0.0 | | |
| Sep 08, 2012 | FLORIDA A&M | W | 69-13 | 0-0 | 0.0 | 0-0 | 0.0 | 0-0 | 0.0 | 0-0 | 0.0 | 0-0 | 0.0 | | |
| Sep 22, 2012 | KANSAS STATE | L | 19-24 | 0-0 | 0.0 | 0-0 | 0.0 | 0-0 | 0.0 | 0-0 | 0.0 | 0-0 | 0.0 | | |
| Oct 06, 2012 | at Texas Tech | W | 41-20 | 0-0 | 0.0 | 0-0 | 0.0 | 0-0 | 0.0 | 0-0 | 0.0 | 0-0 | 0.0 | | |
| Oct 13, 2012 | vs Texas | W | 63-21 | 1-1 | 100.0 | 1-1 | 100.0 | 0-0 | 0.0 | 0-0 | 0.0 | 0-0 | 0.0 | | |
| Oct 20, 2012 | KANSAS | W | 52-7 | 0-0 | 0.0 | 0-0 | 0.0 | 0-0 | 0.0 | 0-0 | 0.0 | 0-0 | 0.0 | | |
| Oct 27, 2012 | NOTRE DAME | L | 13-30 | 1-2 | 50.0 | 0-0 | 0.0 | 0-0 | 0.0 | 0-0 | 0.0 | 1-2 | 50.0 | | |
| | Oklahoma | | | 3-4 | 75.0 | 1-1 | 100.0 | 0-0 | 0.0 | 1-1 | 100.0 | 1-2 | 50.0 | 0-0 | 0.0 |
| | Opponents | | | 1-5 | 20.0 | 0-0 | 0.0 | 0-1 | 0.0 | 1-2 | 50.0 | 0-2 | 0.0 | 0-0 | 0.0 |

Time of Possession

| Date | Opponent | | Score | Overall | 1st Qtr | 2nd Qtr | 3rd Qtr | 4th Qtr | Overtime |
|--------------|---------------|---|-------|---------|---------|---------|---------|---------|----------|
| Sept 1, 2012 | at UTEP | W | 24-7 | 31:37 | 6:36 | 6:56 | 8:49 | 9:16 | |
| Sep 08, 2012 | FLORIDA A&M | W | 69-13 | 28:37 | 4:46 | 7:42 | 7:46 | 8:23 | |
| Sep 22, 2012 | KANSAS STATE | L | 19-24 | 25:13 | 7:32 | 5:44 | 7:22 | 4:35 | |
| Oct 06, 2012 | at Texas Tech | W | 41-20 | 29:38 | 5:07 | 7:52 | 9:07 | 7:32 | |
| Oct 13, 2012 | vs Texas | W | 63-21 | 37:02 | 10:22 | 10:44 | 9:28 | 6:28 | |
| Oct 20, 2012 | KANSAS | W | 52-7 | 19:49 | 4:34 | 6:20 | 5:54 | 3:01 | |
| Oct 27, 2012 | NOTRE DAME | L | 13-30 | 27:32 | 10:06 | 7:23 | 3:25 | 6:38 | |
| | Oklahoma | | Total | 199:28 | 49:03 | 52:41 | 51:51 | 45:53 | 0:00 |
| | | | Avg. | 28:29 | 7:00 | 7:31 | 7:24 | 6:33 | 0:00 |
| | Opponents | | Total | 220:32 | 55:57 | 52:19 | 53:09 | 59:07 | 0:00 |
| | | | Avg. | 31:30 | 7:59 | 7:28 | 7:35 | 8:26 | 0:00 |

2012 Oklahoma Football Oklahoma Red-Zone Results (as of Oct 27, 2012) All games

Oklahoma Inside Opponent Red-Zone

| | | | | Times | Times | Total | | Rush | Pass | FGs | | Failed | to sco | re inside | RZ | |
|--------------|---------------|---|-------|-------|--------|-------|-----|------|------|------|-----|--------|--------|-----------|------|------|
| Date | Opponent | | Score | In RZ | Scored | Pts | TDs | TDs | TDs | Made | FGA | Down | Int | Fumb | Half | Game |
| Sept 1, 2012 | at UTEP | W | 24-7 | 1 | 1 | 7 | 1 | 0 | 1 | 0 | 0 | 0 | 0 | 0 | 0 | 0 |
| Sep 08, 2012 | FLORIDA A&M | W | 69-13 | 9 | 9 | 62 | 9 | 7 | 2 | 0 | 0 | 0 | 0 | 0 | 0 | 0 |
| Sep 22, 2012 | KANSAS STATE | L | 19-24 | 5 | 4 | 19 | 2 | 1 | 1 | 2 | 0 | 0 | 0 | 1 | 0 | 0 |
| Oct 06, 2012 | at Texas Tech | W | 41-20 | 6 | 6 | 34 | 4 | 2 | 2 | 2 | 0 | 0 | 0 | 0 | 0 | 0 |
| Oct 13, 2012 | vs Texas | W | 63-21 | 8 | 8 | 47 | 6 | 5 | 1 | 2 | 0 | 0 | 0 | 0 | 0 | 0 |
| Oct 20, 2012 | KANSAS | W | 52-7 | 4 | 4 | 24 | 3 | 2 | 1 | 1 | 0 | 0 | 0 | 0 | 0 | 0 |
| Oct 27, 2012 | NOTRE DAME | L | 13-30 | 4 | 3 | 13 | 1 | 1 | 0 | 2 | 0 | 0 | 0 | 0 | 1 | 0 |
| | Totals | | | 37 | 35 | 206 | 26 | 18 | 8 | 9 | 0 | 0 | 0 | 1 | 1 | 0 |

35 of 37 (94.6%)

Opponents Inside Oklahoma Red-Zone

| | | | | Times | Times | Total | | Rush | Pass | FGs | | Failed | to sco | re inside | RZ | |
|--------------|----------------------------------|---|-------|-------|--------|-------|-----|------|------|------|-----|--------|--------|-----------|------|------|
| Date | Opponent | | Score | In RZ | Scored | Pts | TDs | TDs | TDs | Made | FGA | Down | Int | Fumb | Half | Game |
| Sept 1, 2012 | at UTEP | W | 24-7 | 1 | 0 | 0 | 0 | 0 | 0 | 0 | 1 | 0 | 0 | 0 | 0 | 0 |
| Sep 08, 2012 | FLORIDA A&M | W | 69-13 | 0 | 0 | 0 | 0 | 0 | 0 | 0 | 0 | 0 | 0 | 0 | 0 | 0 |
| Sep 22, 2012 | KANSAS STATE | L | 19-24 | 3 | 3 | 17 | 2 | 2 | 0 | 1 | 0 | 0 | 0 | 0 | 0 | 0 |
| Oct 06, 2012 | at Texas Tech | W | 41-20 | 3 | 3 | 17 | 2 | 2 | 0 | 1 | 0 | 0 | 0 | 0 | 0 | 0 |
| Oct 13, 2012 | vs Texas | W | 63-21 | 1 | 1 | 6 | 1 | 0 | 1 | 0 | 0 | 0 | 0 | 0 | 0 | 0 |
| Oct 20, 2012 | KANSAS | W | 52-7 | 3 | 1 | 7 | 1 | 1 | 0 | 0 | 1 | 0 | 0 | 1 | 0 | 0 |
| Oct 27, 2012 | NOTRE DAME | L | 13-30 | 4 | 3 | 17 | 2 | 2 | 0 | 1 | 1 | 0 | 0 | 0 | 0 | 0 |
| | Totals | | | 15 | 11 | 64 | 8 | 7 | 1 | 3 | 3 | 0 | 0 | 1 | 0 | 0 |
| | $11 \text{ of } 1\Gamma (72.20)$ | | | | | | | | | | | | | | | |

11 of 15 (73.3%)

Oklahoma (5 - 2 - 0)

Thru: 10/27/2012 - Week 9

T-100

T-55

4.71

1.71

2012 SCHEDULE AND RESULTS 5-2 L-1

Big 12 Conference Record: 3-1 @ UTEP * Sat 09/01/2012 24 - 7 W Sat 09/08/2012 FLORIDA A&M 69 - 13 W Sat 09/22/2012 KANSAS ST. 19 - 24 L Sat 10/06/2012 @ Texas Tech 41 - 20 W Sat 10/13/2012 TEXAS ^ 63 - 21 W Sat 10/20/2012 KANSAS W 52 - 7 NOTRE DAME Sat 10/27/2012 13 - 30 L Sat 11/03/2012 @ Iowa St. Sat 11/10/2012 BAYLOR Sat 11/17/2012 @ West Virginia Sat 11/24/2012 OKLAHOMA ST. Sat 12/01/2012 @ TCU * Night Game HOME GAME IN CAPS ^ Neutral Site

| Category | National Rank | Actual | National Leader | Actual | Conf Rank | Big 12 Conference Leader | Actual |
|-------------------------|------------------|--------|--------------------|--------|--------------|-----------------------------|--------|
| Rushing Offense | 50 | 173.29 | Army | 383.13 | 6 | Oklahoma St. | 239.00 |
| Passing Offense | 20 | 300.57 | Baylor | 395.71 | 5 | Baylor | 395.71 |
| Total Offense | 20 | 473.86 | Oklahoma St. | 586.14 | 5 | Oklahoma St. | 586.14 |
| Scoring Offense | 13 | 40.14 | Oregon | 53.38 | 7 | Kansas St. | 44.38 |
| Rushing Defense | 53 | 149.14 | Alabama | 57.25 | 7 | TCU | 98.88 |
| Pass Efficiency Defense | 5 | 96.18 | Alabama | 86.62 | 1 | Oklahoma | 96.18 |
| Total Defense | 17 | 316.14 | Alabama | 203.13 | 2 | Texas Tech | 300.00 |
| Scoring Defense | 16 | 17.43 | Alabama | 8.13 | 2 | Kansas St. | 17.13 |
| Net Punting | 50 | 37.61 | Florida | 44.48 | 5 | Oklahoma St. | 43.55 |
| Punt Returns | 5 | 17.88 | Boston College | 29.43 | 3 | Kansas St. | 26.25 |
| Kickoff Returns | 3 | 29.06 | Utah | 30.71 | 1 | Oklahoma | 29.06 |
| Turnover Margin | 53 | .14 | Kent St. | 2.38 | 5 | Kansas St. | 1.88 |
| Pass Defense | 11 | 167.00 | Alabama | 145.88 | 1 | Oklahoma | 167.00 |
| Passing Efficiency | 43 | 139.11 | Air Force | 186.71 | 8 | Kansas St. | 173.39 |
| Sacks | 66 | 1.86 | Tulsa | 4.38 | 6 | Kansas St. | 2.50 |

Stanford

Air Force

9.50

.00

8

7

Texas

Oklahoma St.

7.88

.43

OT Overtime Game

Sacks Allowed T=tied at this ranking

Tackles For Loss

PLAYER RANKINGS Player must have played in 75% of team's games Summary of the top 100 national leaders and top 25 conference leaders 15 categories ranked

| Category | Player | National Rank | Actual | National Leader | Actual | Conf Rank | Big 12 Conference Leader | Actual |
|--|--------------------|------------------|--------|--------------------------|--------|--------------|-----------------------------|--------|
| Rushing | Damien Williams | 54 | 83.00 | Jefferson (Nevada) | 149.00 | 3 | Randle (Oklahoma St.) | 127.29 |
| | Brennan Clay | | 30.71 | | | 25 | | |
| Passing Efficiency (Min. 15 Att./Game) | Landry Jones | 43 | 139.91 | McCarron (Alabama) | 182.40 | 7 | Klein (Kansas St.) | 175.47 |
| Total Offense | Landry Jones | 36 | 273.86 | Florence (Baylor) | 414.14 | 6 | Florence (Baylor) | 414.14 |
| | Damien Williams | | 83.00 | | | 14 | | |
| Receptions Per Game | Kenny Stills | 29 | 6.43 | Austin (West Virginia) | 10.57 | 5 | Austin (West Virginia) | 10.57 |
| | Justin Brown | | 4.00 | | | T-14 | | |
| Receiving Yards Per Game | Kenny Stills | 43 | 79.57 | Williams (Baylor) | 171.86 | 6 | Williams (Baylor) | 171.86 |
| | Justin Brown | | 49.57 | | | 19 | | 1 |
| Interceptions | Javon Harris | T-5 | .57 | Thomas (Fresno St.) | .78 | 1 | Harris (Oklahoma) | .57 |
| | Aaron Colvin | T-64 | .29 | | | T-9 | | ĺ |
| | Tony Jefferson | | .14 | | | T-25 | | 1 |
| | Jamarkus McFarland | | .14 | | | T-25 | | 1 |
| Punting (Min. 3.6 Punts/Game) | Tress Way | 30 | 42.67 | Allen (Louisiana Tech) | 47.97 | 3 | Perry (TCU) | 47.21 |
| Punt Returns (Min. 1.2 Ret./Game) | Justin Brown | 2 | 19.00 | Bernard (North Carolina) | 20.75 | 1 | Brown (Oklahoma) | 19.00 |
| Kickoff Returns (Min. 1.2 Ret./Game) | Brennan Clay | 26 | 26.70 | Archer (Kent St.) | 42.08 | 5 | Austin (West Virginia) | 32.80 |
| Field Goals | Mike Hunnicutt | T-26 | 1.43 | Schott (Ball St.) | 2.22 | 3 | Sharp (Oklahoma St.) | 2.14 |
| Scoring | Mike Hunnicutt | T-30 | 9.00 | Bernard (North Carolina) | 12.86 | 7 | Bailey (West Virginia) | 12.00 |
| | Blake Bell | T-66 | 7.71 | | | T-12 | | |
| | Damien Williams | | 6.00 | | | 18 | | |
| All-Purpose Runners | Damien Williams | T-81 | 107.57 | Bernard (North Carolina) | 214.00 | 8 | Austin (West Virginia) | 201.86 |
| | Justin Brown | | 93.00 | | | 10 | | |
| | Kenny Stills | | 82.71 | | | 15 | | 1 |
| | Brennan Clay | | 73.43 | | | 20 | | 1 |
| Sacks | Chuka Ndulue | | .36 | Smith (Western Ky.) | 1.64 | T-11 | Fields (TCU) | 1.00 |
| | Jamarkus McFarland | | .29 | | | T-15 | | |
| | Rashod Favors | | .25 | | | T-19 | | |
| Tackles | Tony Jefferson | T-69 | 8.43 | Burdette (UAB) | 13.00 | 6 | Hager (Baylor) | 10.00 |
| Tackles For Loss | | | | Jones (Georgia) | 2.33 | | Jeffcoat (Texas) | 1.75 |

T=tied at this ranking

TEAM RANKINGS 120 teams ranked in Football Bowl Subdivision 10 teams ranked in the Big 12 Conference National